Book Built Issue



K.P.R. AGROCHEM LIMITED

Our Company was incorporated as "K.P.R. Fertilisers Private Limited" on January 2, 2007 as a private limited company under the Companies Act, 1956 with the Registrar of Companies, Andhra Pradesh. Our Company was converted into a public limited company and the name of our Company was changed to "K.P.R. Fertilisers Limited" pursuant to a fresh certificate of incorporation consequent upon change of name on conversion to public limited company dated December 19, 2008 issued by the Registrar of Companies, Andhra Pradesh. The name of our Company was then changed to "K.P.R. Agrochem Limited" vide a Certificate of Incorporation pursuant to change of name dated September 21, 2015 issued by Registrar of Companies, Hyderabad. For details of change in name and registered office of our Company, please refer to the chapter titled "History and Certain Corporate Matters" on page 214 of this Red Herring Prospectus.

Registered Office: Door No. 8-256, Tata Nagar, Balabhadrapuram – 533 343, Andhra Pradesh, India

Contact Person: Narayana Rao Poluri, Company Secretary and Compliance Officer;

Telephone: +91 8857 237 367/236 767; Fax: +91 8857 237 333 | E-mail: jpo@kprgroup.net; Website: www.kpragrochem.com
Corporate Identity Number: U24129AP2007PLC052216

OUR PROMOTERS: PAPA REDDY KOVVURI, VENKATA MUKUNDI KARRI, RAJASEKHAR REDDY KOVVURI, SATYANARAYANA REI VEERARAGHAVA REDDY KOVVURI), SATYANARAYANA REDDY KOVVURI (S/O. RAMACHANDRA REDDY KOVVURI) AND CRESCO TECHNOLOGY LLP KOVVURI

PUBLIC ISSUE OF [♠] EQUITY SHARES OF FACE VALUE OF ₹ 10 EACH ("EQUITY SHARES") OF K.P.R. AGROCHEM LIMITED (OUR "COMPANY" OR "ISSUER") FOR CASH AT A PRICE OF ₹ [•] PER EQUITY SHARE INCLUDING A SHARE PREMIUM OF ₹ [•] PER EQUITY SHARE, AGGREGATING UP TO ₹ [•] MILLION (THE "ISSUE") COMPRISING OF A FRESH ISSUE OF [•] EQUITY SHARES BY OUR COMPANY AGGREGATING UP TO ₹ 2,100 MILLION (THE "FRESH ISSUE") AND AN OFFER FOR SALE OF UP TO 12,000,000 A PRESILISATE OF [♠] EQUITY SHARES BY OUR COMPANY AGGREGATING UP TO ₹ (♠) MILLION (THE "RESILISSUE") AND AN OFFER FOR SALE. OF UP 10 L2,000,0ND INCLUDING MEMBERS OF THE SELLING SHARES BY THE SELLING SHAREHOLDERS (AS DEFINED IN "DEFINITIONS AND ABBREVIATIONS" ON PAGE 3 OF THIS RED HERRING PROSPECTUS AND INCLUDING MEMBERS OF THE PROMOTER GROUP OF OUR COMPANY) AGGREGATING UP TO ₹ (♠) MILLION (THE "OFFER FOR SALE"), THE ISSUE COMPRISES A NET ISSUE TO THE PUBLIC OF [♠] EQUITY SHARES AGGREGATING UP TO ₹ (♠) MILLION FOR SUBSCRIPTION EQUITY SHARE CAPITAL (THE "EMPLOYEE RESERVATION PORTION"). THE ISSUE AND THE NET ISSUE TO THE PUBLIC WOULD CONSTITUTE [•]% AND [•]% RESPECTIVELY, OF OUR POST-ISSUE PAID-UP EQUITY SHARE CAPITAL.

THE FACE VALUE OF THE EQUITY SHARES IS ₹ 10 EACH AND THE ISSUE PRICE IS [•] TIMES THE FACE VALUE OF THE EQUITY SHARES. THE PRICE BAND AND THE MINIMUM BID LOT SIZE AND RUPEE AMOUNT OF THE DISCOUNT, IF ANY, TO THE RETAIL INDIVIDUAL BIDDERS AND ELIGIBLE EMPLOYEES, WILL BE DECIDED BY OUR COMPANY AND THE SELLING SHAREHOLDERS IN CONSULTATION WITH THE BOOK RUNNING LEAD MANAGER AND WILL BE ADVERTISED IN ALL EDITIONS OF ENGLISH NATIONAL DAILY NEWSPAPER, FINANCIAL EXPRESS, ALL EDITIONS OF HINDI NATIONAL DAILY NEWSPAPER, JANSATTA AND KAKINADA EDITIONS OF TELUGU DAILY NEWSPAPER, NETI ANDHRA, (TELUGU BEING THE REGIONAL LANGUAGE OF ANDHRA PRADESH, WHERE OUR REGISTERED OFFICE IS LOCATED), EACH WITH WIDE CIRCULATION, AT LEAST TWO (2) WORKING DAYS PRIOR TO THE BID/ ISSUE OPENING DATE AND SHALL BE MADE AVAILABLE TO BSE LIMITED ("BSE") AND NATIONAL STOCK EXCHANGE OF INDIA LIMITED ("NSE", AND TOGETHER WITH BSE, THE "STOCK EXCHANGES") FOR THE PURPOSE OF UPLOADING ON THEIR RESPECTIVE WEBSITES.

*Discount of ₹ [•] per Equity Share on the Issue Price may be offered to Retail Individual Bidders ("Retail Discount") and a discount of ₹ [•] per Equity Share on the Issue Price may be offered to the Eligible Employees bidding in the Employee Reservation Portion ("Employee Discount").

In case of any revision to the Price Band, the Bidding Period shall be extended for at least three (3) additional Working Days after such revision of the Price Band, subject to the total Bidding Period not exceeding ten (10) Working Days. Any revision in the Price Band, and the revised Bidding Period, if applicable, shall be widely disseminated by notification to the Stock Exchanges, by issuing a press release, and also by indicating the change on the website of the Book Running Lead Manager ("BRLM") and on the terminals of the Syndicate Members and by intimation to Self Certified Syndicate Banks ("SCSBs"), the Sponsor Bank, and other Designated Intermediaries, as applicable.

Pursuant to Rule 19(2)(b)(i) of the Securities Contracts (Regulation) Rules, 1957, as amended (the "SCRR"), this Issue is being made for at least 25% of the post-Issue paid-up Equity Share capital of our Company. This Issue is being made through the Book Building Process in compliance with provision of Regulation 26(1) of the Securities and Exchange Board of India (Issue of Capital and Disclosure Requirements) Regulations, 2009, as amended (the "SEBI ICDR Regulations"), wherein upto 25% of the Net Issue shall be allotted on a proportionate basis to Qualified Institutional Buyers ("QIBs"). Our Company and the Selling Shareholders, in consultation with the BRLM may allocate up to 60% of the QIB Portion to Anchor Investors at the Anchor Investor Issue Price, on a discretionary basis, out of which at least one-third will be available for allocation to domestic Mutual Funds subject to valid bids being received at or above the Anchor Investor Issue Price. Such number of Equity Shares representing 5% of the QIB Portion (excluding Anchor Investor Portion) shall be available for allocation on a proportionate basis to Mutual Funds only, and the remaining QIB Portion shall be available for allocation on a proportionate basis to all QIBs, including Mutual Funds, subject to valid Bids being received at or above the Issue Price. Further, not less than 35% of the Net Issue shall be available for allocation on a proportionate basis to Non Institutional Investors and not less than 40% of the Net Issue shall be available for allocation to Retail Individual Bidders, subject to valid Bids being received from them at or above the Issue Price, subject to availability of Equity Shares. Under-subscription, if any, in any category, except the QIB Portion, would be met with spill-over from any other category or categories, as applicable, on a proportionate basis, subject to applicable law. All potential investors, other than Anchor Investors, are required to mandatorily utilise the Application Supported by Blocked Amount ("ASBA") process providing details of their respective bank account (including UPI ID in case of RIBs) which will be blocked by the Self Certified Syndicate Banks ("SCSBs") to participate in the Issue. Anchor Investors are not permitted to participate in the Anchor Investor Portion through the ASBA process. For details, please see the chapter titled "Issue Procedure" beginning on page 536 of this Red Herring Prospectus.

RISKS IN RELATION TO THE FIRST ISSUE

This being the first issue of the Issuer, there has been no formal market for the Equity Shares of our Company. The face value of the Equity Shares is ₹ 10 each and the Floor Price is [•] times of the face value and the Cap Price is [•] times of the face value. The Issue Price (as determined and justified by our Company and the Selling Shareholders, in consultation with the BRLM), as stated in the chapter titled "Basis for Issue Price" on page 126 of this Red Herring Prospectus should not be taken to be indicative of the market price of the Equity Shares after such Equity Shares are listed. No assurance can be given regarding an active and/or sustained trading in the Equity Shares or regarding the price at which the Equity Shares will be traded after listing.

GENERAL RISKS

Investments in equity and equity-related securities involve a degree of risk and investors should not invest any funds in this Issue unless they can afford to take the risk of losing their entire investment Investors are advised to read the risk factors carefully before taking an investment decision in this Issue. For taking an investment decision, investors must rely on their own examination of the Issuer and this Issue, including the risks involved. The Equity Shares offered in the Issue have not been recommended or approved by the Securities and Exchange Board of India ("SEBI"), nor does SEBI guarantee the accuracy or adequacy of the contents of this Red Herring Prospectus. Specific attention of the investors is invited to the section titled "Risk Factors" on page 18 of this Red Herring Prospectus.

OUR COMPANY'S AND SELLING SHAREHOLDERS' ABSOLUTE RESPONSIBILITY

Our Company, having made all reasonable inquiries, accepts responsibility for and confirms that this Red Herring Prospectus contains all information with regard to our Company and this Issue, which is material in the context of this Issue, that the information contained in this Red Herring Prospectus is true and correct in all material aspects and is not misleading in any material respect, that the opinions and intentions expressed herein are honestly held and that there are no other facts, the omission of which makes this Red Herring Prospectus as a whole or any of such information or the expression of any such opinions or intentions, misleading, in any material respect. Each Selling Shareholder, severally and not jointly, accepts responsibility only for the statements made by such Selling Shareholder in relation to itself in this Red Herring Prospectus and the Equity Shares being sold by it through the Offer for Sale.

The Equity Shares offered through this Red Herring Prospectus are proposed to be listed on BSE and the NSE. Our Company has received in-principle approvals from BSE and the NSE for listing of the Equity Shares pursuant to their letters dated April 25, 2018 and May 4, 2018, respectively. For the purposes of this Issue, BSE shall be the Designated Stock Exchange.

BOOK RUNNING LEAD MANAGER

REGISTRAR TO THE IS



PL CAPITAL MARKETS PRIVATE LIMITED

3rd Floor, Sadhana House, 570, P. B. Marg, Worli, Mumbai - 400 018, India.

Telephone: +91 22 6632 2222 Facsimile: +91 226632 2229 Email:kpripo@plindia.com Website:www.plindia.com

Investor Grievance ID: grievance-mbd@plindia.com Contact Person: Sahana Raghunathan/ Rohan Menon SEBI Registration Number: INM000011237

KARVY | FINTECH

KARVY FINTECH PRIVATE LIMITED

Karvy Selenium Tower B, Plot No - 31 & 32, Financial District, Nanakramguda Serilingampally, Hyderabad Rangareddi - 500 032, Telangana, India.

Telephone: +91 40 6716 2222 **Facsimile:** +91 40 23431551 Email: kpragrochem.ipo@karvy.com Website: www.karvyfintech.com Investor Grievance ID: einward.ris@karvy.com Contact Person: Murali Krishna M SEBI Registration Number: INR000000221

BID/ISSUE PROGRAMME

BID/ISSUE OPENING DATE: FRIDAY, JUNE 28, 2019*/*

BID/ISSUE CLOSING DATE***: TUESDAY, JULY 2, 2019

- * Our Company and the Selling Shareholders, may in consultation with the BRLM offer a discount of ₹ [•] on the Issue Price to Retail Individual Bidder and Eligible Employees
- **Our Company and the Selling Shareholders may, in consultation with the BRLM, consider participation by Anchor Investors in accordance with the SEBI ICDR Regulations. The Anchor Investor Bid/Issue Period shall be one Working Day prior to the Bid / Issue Opening Date, i.e., Thursday, June 27, 2019.
- *** Our Company and the Selling Shareholders, in consultation with the BRLM, may consider closing the Bid/Issue Period for QIBs one Working Day prior to the Bid/Issue Closing Date in accordance with SEBI ICDR Regulations.




TABLE OF CONTENTS

| SECTION I – GENERAL | |
|--|-----|
| DEFINITIONS AND ABBREVIATIONS | |
| PRESENTATION OF FINANCIAL, INDUSTRY AND MARKET DATA | 15 |
| FORWARD-LOOKING STATEMENTS | 17 |
| SECTION II: RISK FACTORS | 18 |
| SECTION III: INTRODUCTION | 50 |
| SUMMARY OF INDUSTRY | 50 |
| SUMMARY OF OUR BUSINESS | 71 |
| SUMMARY OF FINANCIAL INFORMATION | 75 |
| THE ISSUE | |
| GENERAL INFORMATION | 88 |
| CAPITAL STRUCTURE | 97 |
| SECTION IV: PARTICULARS OF THE ISSUE | |
| OBJECTS OF THE ISSUE | |
| BASIS FOR ISSUE PRICE | |
| STATEMENT OF TAX BENEFITS | 130 |
| SECTION V: ABOUT THE COMPANY | 133 |
| INDUSTRY OVERVIEW | 133 |
| OUR BUSINESS | |
| KEY REGULATIONS AND POLICIES | |
| HISTORY AND CERTAIN CORPORATE MATTERS | |
| OUR SUBSIDIARY | |
| OUR MANAGEMENT | |
| OUR PROMOTERS, PROMOTER GROUP AND GROUP ENTITIES | |
| RELATED PARTY TRANSACTIONS | 254 |
| DIVIDEND POLICY | 255 |
| SECTION VI: FINANCIAL INFORMATION | |
| FINANCIAL STATEMENTS | |
| MANAGEMENT'S DISCUSSION AND ANALYSIS OF FINANCIAL CONDITION AND RESULTS OF OPERATION | |
| FINANCIAL INDEBTEDNESS | 429 |
| SECTION VII: LEGAL AND OTHER INFORMATION | |
| OUTSTANDING LITIGATIONS AND MATERIAL DEVELOPMENTS | |
| GOVERNMENT AND OTHER APPROVALS | |
| OTHER REGULATORY AND STATUTORY DISCLOSURES | 514 |
| SECTION VIII – ISSUE RELATED INFORMATION | |
| TERMS OF THE ISSUE | |
| ISSUE STRUCTURE | |
| ISSUE PROCEDURE | |
| RESTRICTION ON FOREIGN OWNERSHIP OF INDIAN SECURITIES | 593 |
| SECTION IX – MAIN PROVISIONS OF THE ARTICLES OF ASSOCIATION | 594 |
| SECTION X: OTHER INFORMATION | |
| MATERIAL CONTRACTS AND DOCUMENTS FOR INSPECTION | 616 |
| | |

SECTION I – GENERAL

DEFINITIONS AND ABBREVIATIONS

Unless the context otherwise indicates, requires or implies, the following terms shall have the following meanings in this Red Herring Prospectus. References to statutes, rules, regulations, guidelines and policies will be deemed to include all amendments and modifications notified thereto from time to time.

Company and Business Related Terms

| Term | Description |
|--|---|
| "Articles" or "Articles of Association" or "AoA" | The Articles of Association of our Company, as amended. |
| "Auditor" or "Statutory Auditor" | The statutory auditors of our Company, being M/s. MM REDDY & Co., Chartered Accountants. |
| "Board" or "Board of Directors" or "our Board" | The Board of Directors of our Company, as duly constituted from time to time including any committees thereof. |
| CFO | Chief financial officer of our Company |
| Corporate Promoter | Cresco Technology LLP |
| COO | Chief operating officer of our Company |
| Director(s) | Unless the context requires otherwise, the director(s) of our Company |
| Equity Shares | Equity Shares of our Company of ₹ 10 each, fully paid up |
| Restated Consolidated Financial Statements | The audited consolidated financial statements of our Company, which comprises, in each case the restated consolidated statement of assets and liabilities, the restated consolidated statement of profit and loss, restated consolidated statement of changes in equity and the restated consolidated statement of cash flows as at and for the nine month period ended on December 31, 2018 and the financial year ended March 31, 2018, March 31, 2017, March 31, 2016, March 31, 2015 and March 31, 2014, and the related notes, schedules and annexures thereto included in this Red Herring Prospectus presented in accordance with Ind AS and Companies Act, and rules made thereunder and restated in accordance with the SEBI ICDR Regulations and the Guidance Note on Reports in Company Prospectuses (Revised) issued by the ICAI. |
| Restated Financial Statements | Together, the Restated Consolidated Financial Statements and the Restated Standalone Financial Statements. |
| Restated Standalone Financial | The audited standalone financial statements of our Company, which comprises, in |
| Statements. | each case the restated standalone statement of assets and liabilities, the restated standalone statement of profit and loss, restated standalone statement of changes in equity and the restated standalone statement of cash flows as at and for the nine month period ended on December 31, 2018 and the financial year ended March 31, 2018, March 31, 2017, March 31, 2016, March 31, 2015 and March 31, 2014, and the related notes, schedules and annexures thereto included in this Red Herring Prospectus presented in accordance with Ind AS and Companies Act, and rules made thereunder and restated in accordance with the SEBI ICDR Regulations and the Guidance Note on Reports in Company Prospectuses (Revised) issued by the ICAI. |
| Group Companies/ Group Entities | The companies, firms, ventures, etc. covered under the applicable accounting standards (i.e. Ind AS 24 issued by the Ministry of Corporate Affairs) on a consolidated basis, or other companies as considered material by our Board, as described in the paragraph titled "Our Promoter, Promoter Group and Group Entities" on page 237 of this Red Herring Prospectus. |
| "Key Managerial Personnel" or KMP | Key management personnel of our Company in terms of Regulation 2(1)(s) of the SEBI ICDR Regulations and Section 2(51) of the Companies Act, 2013 and as disclosed in the chapter titled "Our Management" on page 222 of this Red Herring Prospectus. |
| "Memorandum" or "Memorandum of Association" or "MoA" | The Memorandum of Association of our Company, as amended. |
| "Our Company" or "the Company" or "K.P.R. Agrochem" | K.P.R. Agrochem Limited, a public limited company incorporated under the Companies Act, 1956. |
| Promoter(s) | Papa Reddy Kovvuri, Venkata Mukunda Reddy Karri, Rajasekhar Reddy Kovvuri, Satyanarayana Reddy Kovvuri (S/o. Veera Raghava Reddy Kovvuri), Satyanarayana Reddy Kovvuri (S/o. Ramachandra Reddy Kovvuri) and Cresco Technology LLP. |
| Promoter Group | The persons and entities constituting our promoter group pursuant to Regulation 2(1) (zb) of the SEBI ICDR Regulations. |
| Registered Office | The registered office of our Company located at Door No. 8-256, Tata Nagar, Balabhadrapuram – 533 343, Andhra Pradesh, India. |
| Registrar of Companies/ RoC | Registrar of Companies, Andhra Pradesh located at 29-7-33, Vishnu Vardhana Rao |

| Term | Description |
|----------------------------|---|
| | Street, Suryaraopeta, Vijayawada – 500 002, Andhra Pradesh, India. |
| Selling Shareholders | Naveen Reddy Tetala |
| | Vanaja Tetala (forming part of the Promoter Group) |
| | Venkata Dhana Reddy Karri |
| | Venkata Dhanasekhar Reddy Karri |
| | Mahalakshmi Kovvuri (forming part of the Promoter Group) |
| | Sridevi Kovvuri |
| | Basivi Reddy Gudimetla |
| | Vijaya Bhaskara Reddy Gudimetla |
| | Sudhakar Reddy Karri |
| | Adi Reddy Karri |
| | Bhaskara Raghu Rama Reddy Kovvuri |
| | Venkata Lakshmi Sathi (forming part of the Promoter Group) |
| | Rama Reddy Sathi |
| | Vijaya Reddy Kovvuri (forming part of the Promoter Group) |
| | (For details of the Equity Shares offered by the Selling Shareholders under the Offer |
| | for Sale, please refer to chapter titled "The Issue" on page 86 of this Red Herring |
| | Prospectus.) |
| Subsidiary or "SSSSPL" | Sri Sai Swarupa Seeds Private Limited, a private limited company incorporated under |
| | the Companies Act, 1956. |
| "We" or "us" or "our", the | Unless the context otherwise indicates or implies, refers to K.P.R. Agrochem Limited. |
| "Issuer" | |

Issue Related Terms

| Term | Description |
|-----------------------------------|--|
| Allot or Allotment or Allotted | The allotment of Equity Shares pursuant to the Fresh Issue and transfer of the Equity Shares offered by the Selling Shareholders pursuant to the Offer for Sale. |
| Allotment Advice | The note or advice or intimation of Allotment of the Equity Shares sent to the Bidders |
| | except Anchor Investors who have been or are to be allotted the Equity Shares after |
| | the Basis of Allotment has been approved by the Designated Stock Exchange. |
| Allottee | A successful Bidder to whom Allotment is made. |
| Anchor Investor | A Qualified Institutional Buyer, applying under the Anchor Investor Portion, who has |
| | Bid for an amount of at least ₹ 100 million. |
| Anchor Investor Bid/ Issue Period | The day, one Working Day prior to the Bid/Issue Opening Date, on which Bids by Anchor Investors shall be submitted and allocation to Anchor Investor shall be completed |
| Anchor Investor Issue Price | The price at which Allotment will be made to Anchor Investors in terms of the Red Herring Prospectus and Prospectus, which will be a price equal to or higher than the Issue Price but not higher than the Cap Price. The Anchor Investor Issue Price will be decided by our Company and the Selling Shareholders in consultation with the BRLM |
| Anchor Investor Portion | Up to 60% of the QIB Portion which, may be allocated by our Company and the Selling Shareholders in consultation with the BRLM, to Anchor Investors, on a discretionary basis. One third of the Anchor Investor Portion is reserved for domestic Mutual Funds, subject to valid Bids being received from domestic Mutual Funds at or above the Anchor Investor Issue Price |
| ASBA or Application Supported by | An application, whether physical or electronic, used by a Bidder (except Anchor |
| Blocked Amount | Investors), to make a Bid and authorize a SCSB to block the Bid Amount in the |
| | specified bank account maintained with such SCSB and will include amounts blocked by RIBs using the UPI Mechanism |
| ASBA Account | Account maintained with an SCSB which may be blocked by such SCSB or the account of the RIB blocked upon acceptance of UPI Mandate Request by RIBs using the UPI Mechanism to the extent of the Bid Amount of the Bidder/Applicant. |
| ASBA Bidder | A Bidder, other than Anchor Investors in this Issue, who Bids through ASBA process. |
| Bankers to the Issue/Escrow | Banks which are clearing members and registered with SEBI under Securities and |
| Collection Bank/ Public Issue | Exchange Board of India (Bankers to an Offer) Regulations, 1994 as banker to an |
| Account Bank | issue with whom the Escrow Account will be opened, in this case being ICICI Bank Limited. |
| Basis of Allotment | Basis on which the Equity Shares will be Allotted to successful Bidders under the Issue and which is described in the chapter titled "Issue Procedure" on page 536 of this Red Herring Prospectus. |
| Bid | An indication to make an offer during the Bidding Period by a Bidder (other than an |
| | Anchor Investor), or on the Anchor Investor Bid/Issue Period by an Anchor Investor, |
| | to subscribe or purchase the Equity Shares of our Company at a price within the Price |

| Term | Description |
|-------------------------------|--|
| | Band, including all revisions and modifications thereto. |
| Bidder | Any prospective investor who makes a Bid pursuant to the terms of the Red Herring |
| | Prospectus and the Bid-cum-Application Form, including an Anchor Investor unless stated or implied otherwise |
| Bidding | The process of making a Bid. |
| Bid Amount | The highest value of optional Bids indicated in the Bid-cum-Application Form and |
| | payable by the Bidder/ blocked in the ASBA Account on submission of a Bid in the |
| | Issue, which shall be net of Employee Discount and Retail Discount for Eligible |
| | Employees and Retail Individual Bidders, as applicable. |
| Bid cum Application Form | The form used by a Bidder(with and without the use of UPI, as may be applicable), |
| | including an ASBA Bidder, to make a Bid and which will be considered as an |
| D. ID . | application for Allotment in terms of the Red Herring Prospectus and the Prospectus. |
| Bid Price | The prices indicated against each optional Bid in the Bid cum Application Form. |
| Bid/Issue Closing Date | Except in relation to any Bids received from the Anchor Investors, the date after |
| | which the Designated Intermediaries will not accept any Bids, which shall be notified in all editions of English national daily newspaper, Financial Express, all editions of |
| | Hindi national daily newspaper, Jansatta, and Kakinada editions of Telugu daily |
| | newspaper, Neti Andhra, (Telugu being the regional language of Andhra Pradesh, |
| | where our Registered Office is located), each with wide circulation and in case of any |
| | revision, the extended Bid Closing Date also to be notified on the website and |
| | terminals of the Syndicate and SCSBs, as required under the SEBI ICDR Regulations. |
| | Further, our Company and the Selling Shareholders, in consultation with the BRLM, |
| | may decide to close Bidding by QIBs one day prior to the Issue Closing Date which |
| | shall also be notified in an advertisement in same newspapers in which the Issue Opening Date was published. |
| Bid/ Issue Opening Date | Except in relation to any Bids received from the Anchor Investors, the date on which |
| Bid Issue opening Bute | the Designated Intermediaries shall start accepting Bids, which shall be notified in all |
| | editions of English national daily newspaper, Financial Express, all editions of Hindi |
| | national daily newspaper, Jansatta, and Kakinada editions of Telugu daily newspaper, |
| | Neti Andhra, (Telugu being the regional language of Andhra Pradesh, where our |
| Dilli C + /B 1 C + | Registered Office is located), each with wide circulation. |
| Bidding Centre/ Broker Centre | Broker centres notified by the Stock Exchanges, where Bidders can submit the Bid |
| | cum Application Forms to a Registered Broker. The details of such Broker Centres, along with the names and contact details of the Registered Brokers are available on |
| | the websites of the Stock Exchanges. |
| Bid/ Issue Period | Except in relation to Anchor Investors, the period between the Bid/Issue Opening |
| | Date and the Bid/Issue Closing Date (inclusive of such date and the Bid Opening |
| | Date) during which prospective Bidders, other than Anchor Investors, can submit |
| | their Bids, inclusive of any revision thereof. Provided however that the Bidding shall |
| | be kept open for a minimum of three Working Days for all categories of Bidders, |
| | other than Anchor Investors. |
| | Our Company and the Selling Shareholders, in consultation with the BRLM, may |
| | decide to close Bidding by QIBs one day prior to the Bid Closing Date which shall |
| | also be notified in an advertisement in same newspapers in which the Bid Opening |
| | Date was published. |
| Bid Lot | [•] Equity Shares |
| Book Building Process/ Method | The book building route as provided under Schedule XI of the SEBI ICDR |
| Book Running Lead Manager or | Regulations. Book Running Lead Manager to this Issue, being PL Capital Markets Private Limited. |
| BRLM | Book Running Lead Manager to this issue, being I L Capital Markets I IIvate Limited. |
| Cap Price | The higher end of the Price Band, in this case being ₹ [•], and any revisions thereof, |
| Сартнес | above which the Issue Price will not be finalized and above which no Bids will be |
| | accepted. |
| Client ID | Client identification number of the Bidder's beneficiary demat account |
| Collecting Depository | A depository participant as defined under the Depositories Act, 1996, registered with |
| Participant or CDP | SEBI and who is eligible to procure Bids at the Designated CDP Locations in terms of |
| | SEBI circular number CIR/CFD/POLICYCELL/11/2015 dated November 10, 2015 issued by SEBI as per the list available on the websites of BSE and NSE. |
| Controlling Branches | Such branches of the SCSBs which co-ordinate Bids under this Issue by the ASBA |
| - Internet | Bidders with the Registrar to the Issue and the Stock Exchanges, a list of which is |
| | available on the website of SEBI at |
| | http://www.sebi.gov.in/sebiweb/home/list/5/33/0/0/Recognised Intermediaries or at |
| | such other website as may be prescribed by SEBI from time to time |
| Cut-Off Price | Issue Price, as finalised by our Company and the Selling Shareholders, in consultation |
| | |

| Term | Description |
|---|--|
| | with the BRLM. Only Retail Individual Bidders and Eligible Employees are entitled to Bid at the Cut-off Price. QIBs and Non-Institutional Bidders are not entitled to Bid at the Cut-off Price. |
| Demographic Details | Details of the Bidders including the Bidder's address, name of the Bidder's father/husband, investor status, occupation and bank account details and UPI ID wherever applicable. |
| Depository | NSDL and CDSL or any other depository registered with the SEBI under Securities and Exchange Board of India (Depositories and Participants) Regulations, 1996 as amended from time to time read with the Depositories Act, 1996. |
| Depositories Act | The Depositories Act, 1996, as amended from time to time. |
| Depository Participant or DP | A depository participant registered with the SEBI under the Depositories Act. |
| Designated Branches | Such branches of the SCSBs, which shall collect the Bid cum Application Form from ASBA Bidders, a list of which is available on the website of SEBI at http://www.sebi.gov.in/sebiweb/home/list/5/33/0/0/Recognised-Intermediaries or at such other website as may be prescribed by SEBI from, time to time. |
| Designated Date | The date on which funds are transferred by the Escrow Collection Bank(s) from the Escrow Account, or the amounts blocked by the SCSBs are transferred from the ASBA Accounts, as the case may be, to the Public Issue Account or the Refund Account, as appropriate, or the amount blocked by the SCSB is transferred from the bank account of the ASBA Bidder to the Public Issue Account, as the case may be, after the Prospectus is filed with RoC, following which the Board of Directors shall Allot the Equity Shares to successful Bidders in the Fresh Issue and the Selling Shareholders shall give delivery instructions for the transfer of the Equity Shares constituting the Offer for Sale. |
| Designated CDP Locations | Such locations of the CDPs where Bidders can submit the ASBA Forms. The details of such Designated CDP Locations, along with names and contact details of the CDPs eligible to accept ASBA Forms are available on the websites of the Stock Exchanges (www.bseindia.com and www.nseindia.com) |
| Designated Intermediaries | The members of the Syndicate, sub-syndicate/agents, SCSBs, Registered Brokers, CDPs and RTAs, who are authorised to collect Bid cum Application Forms from the Bidders, in relation to the Issue. |
| Designated RTA Locations | Such locations of the RTAs where Bidders can submit the ASBA Forms to RTAs. The details of such Designated RTA Locations, along with names and contact details of the RTAs eligible to accept ASBA Forms are available on the websites of the Stock Exchanges (www.bseindia.com and www.nseindia.com) |
| Designated Stock Exchange | BSE Limited |
| Draft Red Herring Prospectus or DRHP | The draft red herring prospectus dated March 23, 2018 filed with SEBI, prepared and issued by our Company in accordance with the SEBI ICDR Regulations, which does not contain complete particulars, including of the price at which the Equity Shares will be Allotted and the size of the Issue, including any addenda or corrigenda thereto. |
| Eligible Employees | All or any of the following: (a) a permanent and full time employee of our Company or of our Subsidiary (excluding such employee not eligible to invest in the Issue under applicable laws, rules, regulations and guidelines) as of the date of filing of the Red Herring Prospectus with the RoC and who continues to be an employee of our Company, until the submission of the Bid cum Application Form and is based, working and present in India as on the date of submission of the Bid cum Application Form; and |
| | (b) a Director of our Company, whether a whole time Director or otherwise, (excluding such Directors not eligible to invest in the Issue under applicable laws, rules, regulations and guidelines) as of the date of filing the Red Herring Prospectus with the RoC and who continues to be a Director of our Company until the submission of the Bid cum Application Form and is based and present in India as on the date of submission of the Bid cum Application Form. |
| | An employee of our Company, who is recruited against a regular vacancy but is on probation as on the date of submission of the Bid cum Application Form will also be deemed a 'permanent and a full time employee'. |
| | Eligible Employees may be given a discount at the discretion of our Companyand the Selling Shareholders in consultation with the BRLM in accordance with Regulation 29 of the SEBI ICDR Regulations |

| Term | Dogovintion |
|----------------------------------|---|
| Employee Discount | Description A discount of ₹ [•] to the Issue Price to Eligible Employees in accordance with the |
| Employee Discount | SEBI ICDR Regulations |
| Eligible NRIs | NRIs eligible to invest under Schedule 3 and Schedule 4 of the FEMA Regulations, |
| | from such a jurisdiction outside India where it is not unlawful to make an offer or |
| | invitation under this Issue and in relation to whom the Red Herring Prospectus |
| | constitutes an invitation to subscribe to or purchase the Equity Shares. |
| Eligible QFIs | Qualified Foreign Investors from such jurisdictions outside India where it is not |
| | unlawful to make an invitation under the Issue and in relation to whom the Red |
| | Herring Prospectus constitutes an invitation to subscribe to or purchase the Equity |
| | Shares issued thereby, and who have opened dematerialized accounts with SEBI registered qualified depositary participants, and are deemed as FPIs under the SEBI |
| | FPI Regulations |
| Employee Reservation Portion | Portion of the Issue being [•] Equity Shares aggregating up to ₹ [•] million available |
| Zimproyee reservation residen | for allocation to Eligible Employees, on a proportionate basis, not exceeding 5% of |
| | our post-Issue paid-up Equity Share capital |
| Escrow Account(s) | 'No-lien' and 'non-interest bearing' account opened with the Escrow Collection |
| | Bank(s) and in whose favour the Bidders (excluding the ASBA Bidders) will transfer |
| | money through direct credit/NEFT/RTGS/NACH in respect of the Bid Amount when |
| _ | submitting a Bid. |
| Escrow Agreement | An agreement dated May 20, 2019 entered among our Company, the Selling |
| | Shareholders, the Registrar to the Issue, the Escrow Collection Bank(s), Sponsor |
| | Bank, Refund Bank(s), and the BRLM for the collection of Bid Amounts and where applicable, for remitting refunds, if any, to the Anchor Investor Bidders on the terms |
| | and conditions thereof. |
| First Bidder | Bidder whose name appears first in the Bid cum Application Form in case of a joint |
| | bid and whose name shall also appear as the first holder of the beneficiary account |
| | held in joint names or any revisions thereof. |
| Floor Price | The lower end of the Price Band, and any revisions thereof, below which the Issue |
| | Price will not be finalized and below which no Bids will be accepted and which shall |
| | not be less than the face value of the Equity Shares |
| Fresh Issue | The issue of [•] Equity Shares aggregating up to ₹ 2,100 million offered by our |
| C | Company for subscription pursuant to the terms of this Red Herring Prospectus |
| General Information Document/GID | The General Information Document for investing in public issues prepared and issued in accordance with the circular (CIR/CFD/DIL/12/2013) dated October 23,2013, |
| Document/GID | notified by SEBI and updated pursuant to the circular |
| | (CIR/CFD/POLICYCELL/11/2015) dated November 10, 2015, the circular |
| | (CIR/CFD/DIL/1/2016) dated January 1, 2016, and the circular |
| | (SEBI/HO/CFD/CIR/P/2016/26) dated January 21, 2016, and the circular |
| | (SEBI/HO/CFD/DIL2/CIR/P/2018/22) dated February 15, 2018, the circular |
| | (SEBI/HO/CFD/DIL2/CIR/P/2018/138) dated November 1, 2018 and the circular |
| | (SEBI/HO/CFD/DIL2/CIR/P/2019/50) dated April 3, 2019 suitably modified and |
| | included in the chapter titled "Issue Procedure" on page 536 of this Red Herring |
| Issue | Prospectus. The Fresh Issue and the Offer for Sale are together referred to as the Issue. |
| issue | The Issue comprises of Net Issue to the public aggregating up to ₹ [•] million and |
| | Employee Reservation Portion. |
| Issue Agreement | The agreement entered into on March 15, 2018 amongst our Company, the Selling |
| | Shareholders and the BRLM, pursuant to which certain arrangements are agreed to in |
| | relation to the Issue. |
| Issue Expenses | Expenses in connection with the Issue which (other than listing fees), will be shared |
| | between each of the Selling Shareholders and our Company, in the proportion to the |
| | Equity Shares offered for sale by the Selling Shareholders and issued by our |
| T D: | Company in the Fresh Issue |
| Issue Price | Final price at which Equity Shares will be Allotted in terms of the Red Herring |
| | Prospectus. |
| | Issue price will be determined by our Company and the Selling Shareholders in |
| | consultation with the BRLM on the Pricing Date. |
| | |
| | A discount of ₹ [•] per Equity Share on the Issue Price may be offered to Retail |
| | Individual Bidders and Eligible Employees |
| Issue Proceeds | The proceeds of this Issue available to our Company and the Selling Shareholders. |
| Listing Agreement | The listing agreement(s) to be entered into by our Company with the Stock Exchanges |
| Monitoring Agency | A public financial institution or one of the scheduled commercial banks appointed to |
| | monitor the use of Issue proceeds, in terms of regulation 16(1) of SEBI ICDR |
| | |

| Term | Description Description |
|--|--|
| Mutual Fund Portion | Regulations, being HDFC Bank Limited. [•] Equity Shares or 5% of the Net QIB Portion (excluding the Anchor Investor |
| Mutual Fulid Foltion | Portion), available for allocation to Mutual Funds only. |
| Net Issue | The Issue, less the Employee Reservation Portion. |
| Net Proceeds | The proceeds of the Fresh Issue, less our Company's share of the Issue related |
| N CORD P. C | expenses. |
| Net QIB Portion Non-Institutional Bidders | QIB Portion less the Anchor Investor Portion. |
| Non-institutional bidders | All Bidders that are not Qualified Institutional Buyers or Retail Individual Bidders and who have Bid for Equity Shares for a cumulative amount more than ₹ 200,000.(but not including NRIs other than Eligible NRIs) |
| Non-Institutional Portion / Non- | The portion of the Issue being not less than 35% of the Net Issue consisting of [●] |
| Institutional Category | Equity Shares, available for allocation on a proportionate basis to Non-Institutional Bidders subject to valid bids received at or above the Issue Price. |
| Non Syndicate Broker Centre | All the locations as mentioned by SEBI in the circular no. CIR/CFD/14/2012 dated |
| | October 4, 2012 and consequently uploaded by Stock Exchanges on their respective |
| | websites at www.bseindia.com and www.nseindia.com, where the Bids can be submitted to a Non Syndicate Stock Broker. |
| Non Syndicate Stock Broker | A stock broker registered as a member of a Stock Exchange who has not entered into |
| Non Syndicate Stock Broker | a Sub-Syndicate Agreement with the Syndicate Member and is not a part of the |
| | Syndicate |
| Non Syndicate Stock Broker | The process of investors applying through Non Syndicate Stock Broker at a Non |
| Mechanism | Syndicate Broker Centre pursuant to SEBI circular no. CIR/CFD/14/2012 dated |
| | October 4, 2012. |
| Offer for Sale | The offer for sale of up to 12,000,000 Equity Shares by the Selling Shareholders at the Issue Price, pursuant to the terms of this Red Herring Prospectus. |
| Price Band | Price Band of a minimum price of ₹ [•] per Equity Share (Floor Price) and the |
| Thee Band | maximum price of ₹ [•] per Equity Share (Cap Price), including any revisions thereof. The Price Band, the Retail Discount, the Employee Discount and the minimum Bid Lot for the Issue will be decided by our Company and the Selling Shareholders in consultation with the BRLM and advertised, at least two (2) Working Days prior to the Bid/Issue Opening Date, in all editions of English national daily newspaper, Financial Express, all editions of Hindi national daily newspaper, Jansatta, and Kakinada editions of Telugu daily newspaper, Neti Andhra, (Telugu being the regional language of Andhra Pradesh, where our Registered Office is located), each |
| Pricing Date | with wide circulation. The date on which the Issue Price is finalised by our Company and the Selling |
| D | Shareholders, in consultation with the BRLM. |
| Prospectus | The prospectus of our Company to be filed with the RoC for this Issue after the Pricing Date, within the provisions of Section 26 of the Companies Act, 2013 and the SEBI ICDR Regulations containing, <i>inter alia</i> , the Issue Price that is determined at the end of the Book Building Process, the size of the Issue and certain other information. |
| Public Issue Account | A 'no-lien' and 'non-interest bearing' account opened with the Bankers to the Issue |
| | by our Companyand the Selling Shareholders, under Section 40(3) of the Companies Act, 2013 to receive money from the Escrow Accounts on the Designated Date, and into which the funds shall be transferred by the SCSBs from the ASBA Accounts. |
| Qualified Foreign Investors or QFIs | A qualified foreign investor as defined in the SEBI FPI Regulations. |
| QIBs or Qualified Institutional Buyers | Qualified Institutional Buyers as defined under Regulation 2(1)(zd) of the SEBI ICDR Regulations. |
| QIB Portion /QIB Category | The portion of the Net Issue (including the Anchor Investor Portion) being [●] Equity Shares which shall be available for allocation to QIBs (including the Anchor Investor Portion). |
| Red Herring Prospectus or RHP | This red herring prospectus dated June 11, 2019 to be issued in accordance with Section 32 of the Companies Act, 2013 and the SEBI ICDR Regulations, which does not have complete particulars of the price at which the Equity Shares shall be offered and the size of the Issue. This Red Herring Prospectus will be filed with the RoC at least three Working Days before the Bid/ Issue Opening Date and will become the Prospectus upon filing with the RoC after the Pricing Date. |
| Refund Account(s) | 'No-lien' and 'non-interest bearing' account(s) opened by our Company, from which refunds of the whole or part of the Bid Amount to the Anchor Investor shall be made. |
| Refunds through electronic transfer | Refunds through NECS, NEFT, direct credit, NACH or RTGS, as applicable. |
| of funds | |
| Refund Bank | Escrow Collection Bank with whom Refund Accounts will be opened and from which a refund of the whole or part of the Bid Amount, if any, shall be made, in this case being, ICICI Bank Limited. |

| Registered Brokers | Stock brokers registered with the stock exchanges having nationwide terminals, other |
|--|---|
| | than the members of the Syndicateand eligible to procure Bids in terms of SEBI circular number CIR/CFD/14/2012 dated October 4, 2012 issued by SEBI |
| Registrar or Registrar to the Issue | Karvy Fintech Private Limited |
| Registrar Agreement | The agreement dated February 23, 2018, entered into between our Company, the Selling Shareholders and the Registrar to the Issue, in relation to the responsibilities and obligations of the Registrar to the Issue pertaining to the Issue |
| Retail Discount | Discount of ₹ [•] to the Issue Price given to Retail Individual Bidders |
| Retail Individual Bidders/ RIBs | Bidders other than Eligible Employees bidding in the Employee Reservation Portion, whose Bid Amount for Equity Shares in the Issue is not more than ₹ 200,000 in any of the Bidding options in the Issue (including HUFs applying through their karta, Eligible NRIs and Resident Retail Individual Bidders). |
| Retail Portion | The portion of the Issue being not less than 40% of the Net Issue, consisting of [●] Equity Shares, available for allocation on a proportionate basis to Retail Individual Bidders. |
| Revision Form | The form used by the Bidders to modify the quantity of Equity Shares or the Bid Amount in any of their Bid cum Application Forms or any previous Revision Form(s). QIB Bidders and Non-Institutional Bidders are not allowed to lower their Bids (in terms of quantity of Equity Shares or the Bid Amount) at any stage. Retail Individual Bidders can revise their Bids during the Bid/Issue Period and withdraw their Bids until Bid/Issue Closing Date. |
| RTAs / Registrar and Share Transfer Agents | The registrar and share transfer agents registered with SEBI and eligible to procure Bids at the Designated RTA Locations in terms of SEBI circular number CIR/CFD/POLICYCELL/11/2015 dated November 10, 2015 issued by SEBI |
| SEBI (Alternative Investment Funds) Regulations/SEBI AIF Regulations | Securities and Exchange Board of India (Alternative Investment Funds) Regulations, 2012. |
| Self Certified Syndicate Banks or SCSBs | The banks which are registered with SEBI under the Securities and Exchange Board of India (Bankers to an Issue) Regulations, 1994 and offer services in relation to ASBA a list of which is available on website of SEBIhttps://www.sebi.gov.in/sebiweb/other/OtherAction.do?doRecognisedFpi=yes&intmId=35 and updated from time to time |
| Share Escrow Account | Share escrow account opened with Karvy Stock Broking Limited, wherein the Offer For Sale Shares are held for transfer to the allottees under this Issue. |
| Share Escrow Agent | Share escrow agent appointed pursuant to the Share Escrow Agreement namely Karvy Fintech Private Limited. |
| Share Escrow Agreement | Agreement to be entered into between the Selling Shareholders, our Company and the Escrow Agent in connection with the transfer of the respective portion of Offered Shares by each of the Selling Shareholders and credit of such Equity Shares to the demat account of the Allottees |
| Specified Locations | Bidding centres where the Syndicate shall accept Bid cum Application Formsfrom ASBA Bidders, a list of which is available at the website of the SEBI(www.sebi.gov.in) and updated from time to time |
| Sponsor Bank | ICICI Bank Limited, being the Banker(s) to the Issue registered with SEBI which is appointed by our Company and Selling Shareholders to act as a conduit between the Stock Exchanges and the NPCI in order to push the mandate collect requests and / or payment instructions of the RIBs into the UPI, and carry out other responsibilities, in terms of the SEBI circular bearing number SEBI/HO/CFD/DIL2/CIR/P/2018/138 dated November 1, 2018 issued by SEBI. |
| Stock Exchanges | BSE and NSE. |
| Syndicate Agreement | The agreement dated May 30, 2019 entered into amongst the members of the Syndicate, our Company, and the Selling Shareholders in relation to the collection of Bids in the Issue (other than Bids directly submitted to the SCSBs under the ASBA process or to Registered Brokers at the Broker Centres) |
| Syndicate Member | An Intermediary registered with the SEBI to act as a syndicate member and who are permitted to carry out activities as an underwriter, namely Prabhudas Lilladher Private Limited |
| Syndicate / members of the Syndicate | The BRLM and the Syndicate Member |
| Underwriters | The BRLM and the Syndicate Member. |
| Underwriting Agreement | The agreement to be entered into between the Underwriters, our Company, the Selling Shareholders and the Registrar to the Issue on or after the Pricing Date, but prior to filing the Prospectus with the RoC. |
| UPI | Unified payments interface which is an instant payment mechanism, developed by NPCI |

| Term | Description |
|---------------------|--|
| UPI ID | ID created on UPI for single-window mobile payment system developed by the NPCI. |
| UPI Mandate Request | A request (intimating the RIB by way of a notification on the UPI application and by way of a SMS directing the RIB to such UPI application) to the RIB initiated by the Sponsor Bank to authorise blocking of funds on the UPI application equivalent to Bid Amount and subsequent debit of funds in case of Allotment. |
| UPI Mechanism | The bidding mechanism that may be used by a RIB to make a Bid in the Issue in accordance with SEBI circular (SEBI/HO/CFD/DIL2/CIR/P/2018/138) dated November 1, 2018 and the SEBI circular (SEBI/HO/CFD/DIL2/CIR/P/2019/50) dated April 3, 2019. |
| UPI PIN | Password to authenticate UPI transaction. |
| Wilful Defaulter | A company or person, as the case may be, categorized as a wilful defaulter by any bank or financial institution or consortium thereof, in accordance with the guidelines on wilful defaulters issued by the RBI and includes any company whose director or promoter is categorized as such. |
| Working Days | All days other than second and fourth Saturday of the month, Sunday or a public holiday, on which commercial banks in Mumbai are open for business; provided however, with reference to |
| | (a) announcement of Price Band; and Bid/Issue Period, "Working Days" shall mean all days, excluding Saturdays, Sundays and public holidays, on which commercial banks in Mumbai are open for business; and |
| | (b) the time period between the Bid/Issue Closing Date and the listing of the Equity Shares on the Stock Exchanges, "Working Days" shall mean all trading days of the Stock Exchanges, excluding Sundays and bank holidays, as per the SEBI circular number SEBI/HO/CFD/DIL/CIR/P/2016/26 dated January 21, 2016. |

Conventional and General Terms and Abbreviations/ Industry Related Terms

| Abbreviation | Full Form |
|---------------------------------|---|
| ₹ or Rs. or INR or Rupees | Indian Rupees |
| Ac | Acres |
| A/c | Account |
| AGM | Annual General Meeting |
| AIBP | Accelerated Irrigation Benefit Programme |
| AIF | Alternative Investment Funds registered pursuant to SEBI (Alternative Investment |
| | Funds) Regulations, 2012, as amended from time to time |
| APIs | Active pharmaceutical ingredients |
| AP LM Rules | Andhra Pradesh Legal Metrology (Enforcement) Rules, 2011 |
| AP Professional Tax Act and | Andhra Pradesh Tax on Profession Trade, Calling and Employment Act, 1987 and |
| Rules | Rules made thereunder |
| AP Shops and Establishment Act | Andhra Pradesh Shops and Establishment Act, 1988 |
| AP VAT Act | Andhra Pradesh Value Added Tax Act, 2005 |
| Air Act | The Air (Prevention and Control of Pollution) Act, 1981. |
| AS or Accounting Standards | Accounting Standards as notified under Companies (Accounting Standards) Rules, |
| | 2006 |
| AY | Assessment Year |
| BSE | BSE Limited |
| BHC | Benzene Hexachloride |
| Bihar VAT Act | Bihar Value Added Tax Act, 2005 |
| Boilers Act and Regulations | The Boilers Act, 1923 and Indian Boilers Regulations, 1950 |
| BMPLR | Bench Mark Prime Lending Rate. |
| BPC | Belarusian Potash Company |
| Building and Other Construction | Building and Other Construction Workers Regulation of Employment and Conditions |
| Workers Act | of Service Act, 1996 |
| CAGR | Compounded Annual Growth Rate |
| CAAQM | Continuous Ambient Air Quality Monitoring |
| CAN | Confirmation Allocation Note |
| CANPOTEX | Canadian Potash Exporters |
| CAGR | Compounded Annual Growth Rate |
| Category I AIF | AIFs who are registered as "Category I Alternative Investment Funds" under the SEBI |
| | AIF Regulations |
| Category II AIF | AIFs who are registered as "Category II Alternative Investment Funds" under the |
| | SEBI AIF Regulations |

| Abbreviation | Full Form |
|--|--|
| Category III AIF | AIFs who are registered as "Category III Alternative Investment Funds" under the SEBI AIF Regulations |
| Category I FPIs | FPIs registered as "Category I FPIs under the SEBI FPI Regulations, |
| Category II FPIs | FPIs registered as "Category II FPIs under the SEBI FPI Regulations, |
| Category III FPIs | FPIs registered as category III FPIs under the SEBI FPI Regulations, which shall include all other FPIs not eligible under category I and II foreign portfolio investors, such as endowments, charitable societies, charitable trusts, foundations, corporate bodies, trusts, individuals and family offices |
| CACP | Commission for Agricultural Costs & Prices |
| CDSL | Central Depository Services (India) Limited |
| CFCL | Chambal Fertilisers & Chemicals Limited |
| CIB&RC | Central Insecticides Board and Registration Committee |
| CIBIL | Credit Information Bureau (India) Limited |
| CIL | Coromandel International Limited |
| CIN | Corporate Identity Number |
| CIS | Commonwealth of Independent States |
| CRRI | Central Rice Research Institute, Cuttack |
| Chennai Industrial Establishments | Chennai Industrial Establishments (National and Festival Holidays) Act, 1959 |
| (N&F Holidays) Act Companies Act or Act | Companies Act, 1956, as superseded and substituted by notified provisions of the |
| ~ | Companies Act, 2013 |
| Competition Act | Competition Act, 2002 |
| CIF | Cost, Insurance and Freight |
| CPI | Consumer Price Index |
| CSO | Central Statistics Office |
| CST | Central Sales Tax Act, 1956. |
| DAP | Diammonium phosphate |
| DBT | Direct Benefit Transfer |
| DCP | Di-Calcium Phosphate |
| DFP | De Fluorinated rock Phosphates |
| DIN | Directors Identification Number. |
| DIPP | Department of Industrial Policy And Promotion |
| DME | Di-methyl-Ether |
| DMS | Dimethyl Sulphate |
| DP ID | Depository Participant's Identity |
| DSIR | Department for Scientific & Industrial Research |
| Drugs and Cosmetics Act and Rules | Drugs and Cosmetics Act, 1940 and Drugs and Cosmetics Rules, 1945 |
| DuPont | Du Pont De Nemours and Company |
| EBITDA | Earnings Before Interest, Tax, Depreciation and Amortisation |
| EGM | Extraordinary General Meeting |
| EM | Equitable mortgage |
| EPS | Earnings per share, which is the profit after tax for a fiscal year divided by the weighted average of outstanding number of equity shares at the end of the fiscal year |
| Electricity Act and Regulations | Electricity Act, 2003 and Central Electricity Authority (Measures relating to Safety and Electricity Supply) Regulations, 2010 |
| Electricity Rules | Indian Electricity Rules, 1956, as amended |
| EPF Act | Employees' Provident Fund and Miscellaneous Provisions Act, 1952 |
| ESI Act | Employees State Insurance Corporation Act, 1948 |
| FACT | Fertilizers & Chemicals Travancore Limited |
| FCO | Fertiliser (Control) Order, 1985 |
| FDI | Foreign Direct Investment |
| FEMA | Foreign Exchange Management Act, 1999, together with rules and regulations framed there under. |
| FEMA Regulations | Foreign Exchange Management (Transfer or Issue of Security by a Person Resident Outside India) Regulations, 2017. |
| FGP | Farm Gate Price |
| FII | Foreign Institutional Investors, as defined under the FII Regulations and registered |
| FII Regulations | with SEBI under applicable laws in India. Securities and Exchange Board of India (Foreign Institutional Investors) Regulations, |
| | 1995. |
| FIPB Fixed or Financial Vegr or EV | Foreign Investment Promotion Board Period of twelve months anded March 31 of that particular year unless otherwise. |
| Fiscal or Financial Year or FY | Period of twelve months ended March 31 of that particular year, unless otherwise |

| Abbreviation | Full Form |
|---|--|
| - | stated. |
| Finance Act read with Service Tax | Finance Act, 1994 read with Service Tax Rules, 1994 |
| Rules | To the Activity of the Activit |
| FLC | Foreign Letter of Credit |
| FPIs | A foreign portfolio investor who has been registered pursuant to the SEBI FPI Regulations, provided that any QFI or FII who holds a valid certificate of registration |
| | shall be deemed to be an FPI until the expiry of the block of three years for which fees |
| | have been paid as per the Securities and Exchange Board of India(Foreign Institutional |
| | Investors) Regulations, 1995 |
| FPO's | Farmer Producer Organisation |
| Foreign Trade Act | Foreign Trade (Development and Regulation) Act, 1992 |
| FVCI | Foreign Venture Capital Investor registered under the FVCI Regulations. |
| FVCI Regulations | Securities and Exchange Board of India (Foreign Venture Capital Investors) |
| | Regulations, 2000. |
| GDP | Gross Domestic Product |
| GFCE | Government Final Consumption Expenditure |
| GFCF | Gross Fixed Capital Formation |
| GM | Genetically Modified |
| GSFC | Gujarat State Fertilisers Corporation Ltd. |
| GST | Goods and Services Tax |
| GoI or Government of India or | The Government of India. |
| Central Government | |
| GVA | Gross Value Added |
| HNI | High Net worth Individual |
| HRA HUF | House Rent Allowance |
| Haryana VAT Act | Hindu Undivided Family. |
| Hazardous Waste Rules | Haryana Value Added Tax Act, 2003, as amended Hazardous Waste Management and Handling Rules, 2008 |
| IARI | Indian Agricultural Research Institute |
| ICAI | The Institute of Chartered Accountants of India |
| ICRA | ICRA Limited |
| IFA | International Fertiliser Association |
| IFRS | International Financial Reporting Standards. |
| IISS | Indian Institute of Soil Science |
| ILC | Inland Letter of Credit |
| Ind AS | Indian Accounting Standards notified under the Companies (Indian Accounting |
| | Standards) Rules, 2015 |
| Indian GAAP | Generally accepted accounting principles in India. |
| IPL | Indian Potash Ltd. |
| IPO | Initial Public Offering |
| IPM | Integrated Pest Management |
| IRDA | Insurance Regulatory and Development Authority. |
| IT | Information Technology |
| IT Act/ Income Tax Act | Income Tax Act, 1961. |
| IT Department | Income Tax Department, GoI. |
| Jharkhand VAT Act | Jharkhand Value Added Tax Act, 2005 |
| Karnataka Professional Tax Act | Karnataka Tax on Professions, Trades, Callings and Employments Act, 1976 |
| Karnataka Shops and Establishments Act | Karnataka Shops and Commercial Establishments Act, 1961 |
| Karnataka VAT Act | Karnataka Value Added Tax Act, 2003 |
| Kerala VAT Act and Rules | Kerala Value Added Tax Act, 2003 Kerala Value Added Tax Act, 2003 and Kerala Value Added Tax Rules, 2005 |
| Ltd. | Limited. |
| LAB | Linear Alkyl Benzene |
| LABSA | Linear Alkyl Benzene Sulphonic Acid |
| MCLR | Marginal cost of funds based lending rate |
| MES | Methyl Ester Sulphonate |
| Mha | Million Hectares |
| MMT | Million Metric Ton |
| MRP | Maximum Retail Price |
| MSP | Minimum Support Price |
| Mutual Funds | Mutual funds registered with the SEBI under the Securities and Exchange Board of |
| | India (Mutual Funds) Regulations, 1996. |
| MOP | Muriate of Potash |
| | |

| | Abbreviation | Full Form |
|--------------|---------------------------|--|
| MPC | | Monetary Policy Committee |
| | ps and Establishment Act, | Madhya Pradesh Shops and Establishment Act, 1958 |
| 1958 | | M. H. D. L. I.V. L. A. II. I.W. A. A. 2002 |
| MP VA | | Madhya Pradesh Value Added Tax Act, 2002 |
| MSMEI MT |) Act | Micro, Small & Medium Enterprises Development Act, 2006 Million Tones |
| MTPA | | Metric Tons Per Annum |
| MVAT | Δct | Maharashtra Value Added Tax Act, 2002 |
| NACH | rict | National Automated Clearing House |
| NAV | | Net Asset Value |
| NBS | | Nutrient Based Subsidy |
| NBS Po | licy | Nutrient Based Subsidy Policy |
| NECS | | National Electronic Clearing Services |
| NEFT | | National Electronic Funds Transfer. |
| NFCL | | Nagarjuna Fertilisers & Chemicals Ltd. |
| NIF | | National Investment Fund set up by resolution no. F. No. 2/3/2005-DDII dated |
| | | November 23, 2005 of the Government of India. |
| No. | | Number. |
| NPK | | Nitrogen, Phosphorous, and Potash (Potassium) |
| NR or N | Ion Resident | A person resident outside India, as defined under FEMA, including an Eligible NRI |
| | | and FII. |
| NRE Ac | count | Non-Resident External Account. |
| NRI | | A person resident outside India, as defined under FEMA and who is a citizen of India or a person of Indian origin, such term as defined under the Foreign Exchange |
| | | Management (Deposit) Regulations, 2016. |
| NRO Ac | count | Non-Resident Ordinary Account. |
| NSDL | count | National Securities Depository Limited |
| NSE | | The National Stock Exchange of India Limited |
| OCC | | Open Cash Credit |
| p.a. | | Per annum. |
| P/E Rati | 0 | Price/Earnings Ratio |
| PAC | | Pesticides and Agrochemicals |
| PAN | | Permanent Account Number |
| PAT | | Profit After Tax |
| PBT | | Profit Before Tax |
| PCB | | Pollution Control Board. |
| PFCE | | Private Final Consumption Expenditure |
| Petroleu | m Act and Rules | Petroleum Act, 1934 and Petroleum Rules, 2002 |
| PPL | | Paradeep Phosphates Ltd. |
| Punjab V | VAT Act | Punjab Value Added Tax Act, 2005, as amended |
| RBI | | Reserve Bank of India. |
| RTGS | | Real Time Gross Settlement |
| SARFA | ESI | Securitisation and Reconstruction of Financial Assets and Enforcement of Security Interest Act, 2002. |
| SBA | | Special Banking Arrangements |
| SCRA | | Securities Contracts (Regulation) Act, 1956. |
| | | Securities Contracts (Regulation) Act, 1750. Securities Contracts (Regulation) Rules, 1957. |
| SCRR SEBI | | Securities Contracts (Regulation) Rules, 1957. Securities and Exchange Board of India constituted under the SEBI Act |
| SEBI Ac | nt . | The Securities and Exchange Board of India Constituted under the SEBT Act The Securities and Exchange Board of India Act, 1992. |
| | CDR Regulations | The Securities and Exchange Board of India (Issue of Capital and Disclosure |
| SEDI IC | Dit regulations | Requirements) Regulations, 2009 |
| SEBI IC | DR Regulations 2018 | The Securities and Exchange Board of India (Issue of Capital and Disclosure |
| | | Requirements) Regulations, 2018, as amended |
| SEBI Li | sting Regulations | The Securities and Exchange Board of India (Listing Obligations and Disclosure |
| CEDIAI | IE Doculations | Requirements), Regulations, 2015 |
| SERI YI | IF Regulations | Securities and Exchange Board of India (Alternative Investments Funds) Regulations, 2012 |
| Securitie | es Act | U.S. Securities Act of 1933, as amended. |
| SICA | | Sick Industrial Companies (Special Provisions) Act, 1985. |
| Sq. ft./ S | Sft/ sqft | Square foot |
| Sq. mt. | 1 | Square meter. |
| SRR | | Seed Replacement Rate |
| | | - |

| Abbreviation | Full Form |
|---|---|
| SSP | Single Super Phosphate |
| Sub-Account | Sub-accounts registered with SEBI under the Securities and Exchange Board of India (Foreign Institutional Investor) Regulations, 1995, other than sub-accounts which are foreign corporates or foreign individuals. |
| Takeover Code | The Securities and Exchange Board of India (Substantial Acquisition of Shares and Takeovers) Regulations, 2011. |
| TAN | Tax Deduction Account Number allotted under the Income Tax Act, 1961. |
| TCL | Tata Chemicals Limited |
| TCP | Tri Calcium Phosphate |
| TDMS | Technical Di-Methyl Sulphate |
| TDS | Tax Deducted at Source |
| TIM | Technical Indigenous Manufacturing |
| TL | Term loan |
| TN VAT Act | Tamil Nadu Value Added Tax Act, 2006 |
| TN Industrial Establishment | Tamil Nadu Industrial Establishment (National and Festival Holidays) Act, 1958 |
| (N&F Holidays) Act | |
| TP | Term Premia |
| TPA | Tons Per Annum |
| TPD | Tons Per Day |
| Telangana Professional Tax Act | Telangana Tax on Profession Trade, Calling and Employment Act, 1987 |
| TRIPS | Trade-Related aspects of Intellectual Property Rights |
| Water and Air Rules | Water (Prevention and Control of Pollution) Rules, 1994 and Air (Prevention and Control of Pollution) Rules, 1994 |
| U.S. or US or U.S.A or United States | The United States of America, together with its territories and possessions. |
| US\$ or USD | United States Dollar, the official currency of the United States of America |
| VCFs | Venture Capital Funds as defined and registered with SEBI under the Securities and |
| | Exchange Board of India (Venture Capital Fund) Regulations, 1996. |
| Water Act | The Water (Prevention and Control of Pollution) Act, 1974. |
| WPI | Wholesale Price Index |
| WTO | World Trade Organization |
| Y-O-Y | Year-over-Year |

The words and expressions used but not defined herein shall have the same meaning as is assigned to such terms under the Companies Act, the SEBI Act, the SEBI ICDR Regulations, the SEBI ICDR Regulations 2018 (to the extent applicable), the SCRA, the Depositories Act and the rules and regulations made there under.

Notwithstanding the foregoing, capitalised terms in the section titled "Main Provisions of the Articles of Association", on page 594 and chapers titled "Statement of Tax Benefits" and "Financial Statements" on pages 130 and 256, respectively of this Red Herring Prospectus, shall have the meanings given to such terms in such section and chapters.

PRESENTATION OF FINANCIAL, INDUSTRY AND MARKET DATA

This Red Herring Prospectus has been prepared in accordance with provisions and disclosure requirements of the SEBI ICDR Regulations except that the issue procedure includingin relation to Bid/Issue Period, submission of Bid Cum Application Forms, Payment of Bid Amount, Allocation, Allotment, Refund of Bid Amount, if any and listing of the Equity Shares as described in the section "Issue Procedure" on page 536 of this Red Herring Prospectus including "Part B- General Information Document for Investing in Public Issues" (each read with "Definition and Abbreviations" on page 3 of this Red Herring Prospectus) has been prepared in accordance with SEBI ICDR Regulations, 2018. Further, the disclosure of financial data in this Red Herring Prospectus is in compliance with the SEBI circular (SEBI/HO/CFD/DIL/CIR/P/2016/47) dated March 31, 2016.

Certain Conventions

All references to "India" contained in this Red Herring Prospectus are to the Republic of India. In this Red Herring Prospectus, unless otherwise stated, our Company has presented numerical information in "million" units. One million represents 1,000,000.

Financial Data

Unless stated otherwise the financial data in this Red Herring Prospectus is derived from our consolidated and standalone restated financial statements of our Company as at and for the Fiscals 2014, 2015, 2016, 2017, 2018 and nine months period ended December 31, 2018 presented in accordance with Ind AS, the Companies Act, 2013 or the Companies Act, 1956, as applicable, and restated in accordance with the SEBI ICDR Regulations and the Guidance Note on Reports in Company Prosectuses (Revised 2019) issued by ICAI, which are included in this Red Herring Prospectus, and as set out in the section titled "Financial Information" on page 256 of this Red Herring Prospectus. Certain other financial information pertaining to our Group Entities is derived from their respective financial statements. Our Financial Year commences on April 1 and ends on March 31 of the next year. Unless stated otherwise, all references to a particular Financial Year are to the 12-month period ended on March 31 of that year.

There are significant differences between the Indian GAAP, Ind AS, the International Financial Reporting Standards ("IFRS") and the Generally Accepted Accounting Principles in the United States of America ("U.S. GAAP"). The reconciliation of the financial information to IFRS or US GAAP has not been provided. Our Company has not attempted to explain those differences or quantify their impact on the financial data included in this Red Herring Prospectus and it is urged that you consult your own advisors regarding such differences and their impact on our Company's financial data. Accordingly, the degree to which the financial information included in this Red Herring Prospectus will provide meaningful information is entirely dependent on the reader's level of familiarity with Indian accounting policies and practices, the Companies Act and the SEBI ICDR Regulations. Any reliance by persons not familiar with Indian accounting policies and practices on the financial disclosures presented in this Red Herring Prospectus should accordingly be limited.

Certain figures contained in this Red Herring Prospectus, including financial information, have been subject to rounding adjustments. All decimals have been rounded off to two decimal points. In certain instances, (i) the sum or percentage change of such numbers may not conform exactly to the total figure given; and (ii) the sum of the numbers in a column or row in certain tables may not conform exactly to the total figure given for that column or row. However, where any figures that may have been sourced from third-party industry sources are rounded off to other than two decimal points in their respective sources, such figures appear in this Red Herring Prospectus as rounded-off to such number of decimal points as provided in such respective sources.

Unless the context otherwise indicates, any percentage amounts, relating to the financial information of our Company in the section titled "Risk Factors", on page 18 and chapters titled "Our Business" and "Management's Discussion and Analysis of Financial Conditional and Results of Operations" on pages 180 and 410, respectively, and elsewhere in this Red Herring Prospectus have been calculated on the basis of our restated financial statements.

Currency and Unit of presentation

All references to "Rupees" or "₹" are to Indian Rupees, the currency of the Republic of India. All references to "US\$" or "U.S. Dollars" are to United States Dollars, the currency of the United States of America.

Our Company has presented certain numerical information in this Red Herring Prospectus in "lac", "Million" and "crores" units. One lac represents 100,000, one million represents 1,000,000 and one crore represents 10,000,000. All the numbers in the document have been presented in million or in whole numbers where the numbers have been too small to present in million.

Exchange Rates

This Red Herring Prospectus contains conversions of certain other currency amounts into Indian Rupees that have been presented solely to comply with the SEBI Regulations. These conversions should not be construed as a representation that these currency amounts could have been, or can be converted into Indian Rupees, at any particular rate or at all.

The following table sets forth, for the periods indicated, information with respect to the exchange rate between the Rupee and the US\$ (in Rupees per US\$):

| | | | | | | (in ₹) |
|----------|--------------|-----------|-----------|-----------|-----------|-----------|
| Currency | As on | As on | As on | As on | As on | As on |
| | December 31, | March 31, |
| | 2018 | 2018 | 2017 | 2016 | 2015 | 2014 |
| US\$ | 69.79 | 65.04 | 64.84 | 66.33 | 62.59 | 60.10 |

Source: RBI reference rate and www.fbil.org.in

Market and Industry Data

Unless stated otherwise, industry and market data used in this Red Herring Prospectus has been obtained and derived from the report titled "Indian Fertiliser and Agri-Inputs Sector: March 2019" prepared by ICRA.

The "Indian Fertiliser and Agri-Inputs Sector: March 2019" Report has been prepared by ICRA at the request of our Company. In relation to the "Indian Fertiliser and Agri-Inputs Sector: March 2019" Report, please see below the disclaimer specified in their consent letter dated March 28, 2019 issued to our Company:

Industry publications generally state that information contained in those publications has been obtained from sources believed to be reliable but that their accuracy and completeness are not guaranteed and their reliability cannot be assured. Accordingly, no investment decision should be made on the basis of such information. Although we believe that industry data used in this Red Herring Prospectus is reliable, it has not been independently verified by the BRLM or our Company, the Selling Shareholders or any of their affiliates or advisors. Such data involves risks, uncertainties and numerous assumptions and is subject to change based on various factors, including those discussed in the section titled "*Risk Factors*" on page 18 of this Red Herring Prospectus. Accordingly, investment decisions should not be based solely on such information.

Certain information in the chapters titled "Summary of Industry", "Summary of our Business", "Industry Overview" and "Our Business" on pages 50, 71, 133 and 180, respectively of this Red Herring Prospectus has been obtained from ICRA Report which has issued the following disclaimer:

"All the information contained in the Report has been obtained by ICRA from sources believed by ICRA to be accurate and reliable. Although reasonable care has been taken to ensure that the information therein is true, such information is provided 'as is' without any warranty of any kind, and in particular, makes no representation or warranty, express or implied, as to the accuracy, timeliness or completeness of any such information. All information contained therein must be construed solely as statements of opinion and not any recommendation for investment. ICRA shall not be liable for any losses incurred by users from any use of the Report or its contents. Also, ICRA may provide credit rating and other permissible services to the Company at arms-length basis, if any."

In accordance with the SEBI ICDR Regulations, the chapter titled "Basis for Issue Price" on page 126 of this Red Herring Prospectus includes information relating to our peer group companies. Such information has been derived from publicly available sources, and neither we, nor the BRLM have independently verified such information.

^{*}In case of March 31st or December 31st falling on a holiday, preceding working day RBI rate available has been taken.

FORWARD-LOOKING STATEMENTS

This Red Herring Prospectus contains certain "forward looking statements". All statements regarding our expected financial condition and results of operations, business, plans and prospects are forward-looking statements. These forward-looking statements include statements with respect to our business strategy, our revenue and profitability, our projects and other matters discussed in this Red Herring Prospectus regarding matters that are not historical facts. These forward looking statements can generally be identified by words or phrases such as "will", "aim", "will likely result", "believe", "expect", "will continue", "anticipate", "estimate", "intend", "plan", "contemplate", "seek to", "future", "objective", "goal", "project", "should", "will pursue" and similar expressions or variations of such expressions. Similarly, statements that describe our objectives, strategies, plans or goals are also forward looking statements. All forward looking statements are subject to risks, uncertainties and assumptions about us that could cause our actual results to differ materially from those contemplated by the relevant forward looking statement. Similarly, statements that describe our strategies, objectives, plans or goals are also forward-looking statements.

Important factors that could cause actual results to differ materially from our expectations include, among others:

- Our ability to maintain our market position;
- Significant change in the Government's economic liberalization and deregulation policies;
- Seasonal and cyclical nature of the agricultural industry and unfavourable climatic conditions;
- Introduction of alternative crop protection measures such as biotechnology products, pest resistant seeds or genetically modified crops
- Fluctuation of price of our raw materials and our reliance on third party suppliers for our raw materials and on the demand for our products;
- The impact of climate change and other environmental factors;
- Occurrence of a natural disaster like floods etc.;
- Changes in the legal, regulatory and political environment in India;
- Our inability to implement our expansion plans in a timely and efficient manner due to factors beyond our control; and
- Our ability to successfully implement our strategy.

For a further discussion of factors that could cause our actual results to differ, refer to the section titled "Risk Factors", on page 18 and chapters titled "Our Business" and "Management's Discussion and Analysis of Financial Condition and Results of Operation" on pages 180 and 410 respectively of this Red Herring Prospectus. By their nature, certain market risk disclosures are only estimates and could be materially different from what actually occurs in the future. As a result, actual future gains or losses could materially differ from those that have been estimated.

Forward looking statements reflects the current views of our Company only as of the date of this Red Herring Prospectus and are not a guarantee of future performance. Our Company shall update this Red Herring Prospectus on annual basis from the date of filing of this Red Herring Prospectus with the RoC. Except for such annual update, none of our Company, the Selling Shareholders, (in respect of its own information and information relating to the respective Equity Shares being Offered for Sale by the Selling Shareholders included in this Red Herring Prospectus), our Directors, our officers, any Underwriter, or any of their respective affiliates or associates has any obligation to update or otherwise revise any statement reflecting circumstances arising after the date hereof or to reflect the occurrence of underlying events, even if the underlying assumptions do not come to fruition. Our Company, the Selling Shareholders (in respect of its own information and information relating to the respective Equity Shares being Offered for Sale by the Selling Shareholders included in this Red Herring Prospectus) and the BRLM will ensure that investors in India are informed of material developments until the commencement of listing and trading of the Equity Shares pursuant to the Issue.

SECTION II: RISK FACTORS

An investment in Equity Shares involves a high degree of risk. You should carefully consider all the information in this Red Herring Prospectus, including the risks and uncertainties described below, before making an investment in our Equity Shares. The risks described below are not the only ones relevant to us or our Equity Shares, the industry and segments in which we currently operate or propose to operate. Additional risks and uncertainties, not presently known to us or that we currently deem immaterial may also impair our businesses, results of operations, financial condition and cash flows. If any of the following risks, or other risks that are not currently known or are currently deemed immaterial, actually occur, our businesses, results of operations, financial condition and cash flows could suffer, the trading price of our Equity Shares could decline, and you may lose all or part of your investment.

To obtain a better understanding of our business, you should read this section in conjunction with other sections of this Red Herring Prospectus, including the section titled "Financial Information", on page 256 and chapters titled "Our Business" and "Management's Discussion and Analysis of Financial Condition and Results of Operations" on pages 180 and 410 respectively of this Red Herring Prospectus, together with all other financial information contained in this Red Herring Prospectus. In making an investment decision, prospective investors must rely on their own examination of us and the terms of the Issue including the merits and risks involved.

You should consult your tax, financial and legal advisors about the particular consequences to you of an investment in our Equity Shares. Prospective investors should pay particular attention to the fact that our Company is incorporated under the laws of India and is subject to a legal and regulatory environment, which may differ in certain respects from that of other countries. This Red Herring Prospectus also contains forward-looking statements that involve risks, assumptions, estimates and uncertainties. Our actual results could differ materially from those anticipated in these forward-looking statements as a result of certain factors, including the considerations described below and elsewhere in this Red Herring Prospectus. For details, see "Forward-Looking Statements" on page 17 of the Red Herring Prospectus.

Unless specified or quantified in the relevant risk factors below, we are not in a position to quantify the financial or other implications of any of the risks described in this section. Unless the context requires otherwise, the financial information of our Company has been derived from the Restated Financial Statements.

Internal Risk Factors

1. Our Company, Promoters, Directors are involved in certain legal proceedings. An adverse outcome in such proceedings may have a material adverse effect on our business, results of operations and financial condition.

We are currently involved in a number of legal proceedings. These proceedings are pending in various courts and authorities at different levels of adjudication. The amounts claimed in these proceedings have been disclosed to the extent ascertainable, excluding contingent liabilities but including amounts claimed jointly and severally from us and other parties.

Mentioned below are the details of the total number of proceedings pending against and by our Company, Promoters, Directors, Group Entities and Subsidiary as on the date of this Red Herring Prospectus along with the amount involved, to the extent quantifiable, have been set out below:

A summary of pending legal proceedings and other material litigations involving our Company, Promoters, Directors, Group Entities and Subsidiary is provided below:

A. Litigation against our Company, Promoters, Directors, Group Entities and Subsidiary:

(₹ in million approximately)

| | | (* τιι πιτιτοπ αρριολιπατείν) |
|---------------------------------|-----------------|------------------------------------|
| Type of proceedings | Number of cases | Amount to the extent ascertainable |
| Cases filed against our Company | | |
| Criminal cases | 17 | Not ascertainable |
| Civil cases | 1 | 10.00 |
| Compounding proceedings | 3 | Not ascertainable |
| Total | 21 | 10.00 |

| Type of proceedings | Number of cases | Amount to the extent ascertainable | | |
|---|-----------------|------------------------------------|--|--|
| Cases filed against our Promoters and Directors | | | | |
| Criminal cases | 3 | 38.86 | | |
| Cases filed against our Group Entities | | | | |
| Civil Cases | 3 | 12,970.34 | | |
| Criminal Cases | 2 | 38.86 | | |
| Total | 5 | 13,009.20 | | |
| Cases filed against our Subsidiary | | | | |
| Criminal cases | 1 | Not ascertainable | | |

B. Litigation by our Company, Promoters, Directors, Group Entities and Subsidiary:

(₹ in million approximately)

| Type of proceedings | Number of cases | Amount to the extent ascertainable |
|--|-----------------|------------------------------------|
| Cases filed by our Company | | |
| Criminal cases | 244 | 100.31 |
| Civil cases | 4 | Not ascertainable |
| Total | 248 | 100.31 |
| Cases filed by our Promoters and Directors | | |
| | NIL | |
| Cases filed by our Group Entities | | |
| | NIL | |
| Cases filed by our Subsidiary | | |
| Criminal cases | 6 | 2.70 |

C. Tax Litigation involving our Company, Promoters, Directors, Group Entities and Subsidiary:

i. Direct Tax proceedings

(₹ in million approximately)

| Period | Pending before | Number of | Amount to the extent | |
|----------------|--------------------------------------|-----------|----------------------|--|
| | | cases | ascertainable | |
| Our Company | | | | |
| AY 2012-13 | Commissioner of Income Tax (Appeals) | 1 | 1.33 | |
| AY 2013-14 | Commissioner of Income Tax (Appeals) | 1 | 12.72 | |
| AY 2014-15 | Commissioner of Income Tax (Appeals) | 1 | 48.13 | |
| AY 2015-16 | Commissioner of Income Tax (Appeals) | 1 | 62.78 | |
| | Total | 4 | 124.96 | |
| Our Promoters | and Directors | | | |
| | NIL | | | |
| Our Group Enti | ities | | | |
| NIL | | | | |
| Our Subsidiary | | | | |
| | NIL | · | | |

ii. Indirect Tax proceedings

(₹ in million approximately)

| Type of proceedings | Period | Pending before | Number of cases | Amount to the extent ascertainable |
|----------------------------|-----------------------------------|--|--------------------|--|
| Our Company | | | | |
| Sales Tax | Fiscal 2012-13 and Fiscal 2013-14 | Commissioner of commercial tax Odisha, Cuttack | 1 | 1.55 |
| Total | | | 1 | 1.55 |
| Central Excise | | | | |
| Cenvat on Capital Goods | October, 2008 to April 2010 | CESTAT, Bangalore | 1 | 6.48 |

| Type of proceedings | Period | Pending before | Number of cases | Amount to the extent ascertainable |
|---|-----------------------------------|---|--------------------|------------------------------------|
| Cenvat on Capital Goods | 2009 to 2011 | CESTAT, Bangalore | 1 | 0.28 |
| Cenvat on Capital Goods | July, 2009 to April, 2012 | Customs ,Central Excise & Service Tax (Appeals), Visakhapatnam | | 0.45 |
| Misclassification of DCP | October 2009 to January, 2011 | CESTAT, Bangalore | 1 | 20.57 |
| Misclassification of DCP | February, 2011 to January, 2012 | CESTAT, Bangalore | 1 | 19.70 |
| Misclassification of DCP | February, 2012 to October, 2012 | CESTAT, Bangalore | 1 | 23.16 |
| Misclassification of DCP | November, 2012 to April, 2013 | CESTAT, Bangalore | 1 | 22.83 |
| Misclassification of DCP | May, 2013 to October, 2013 | CESTAT, Bangalore | 1 | 21.67 |
| Misclassification of DCP | November, 2013 to September, 2014 | CESTAT, Hyderabad | 1 | 40.23 |
| Duty on Micronutrients | April, 2007 to January, 2011 | CESTAT, Bangalore | 1 | 12.35 |
| Duty on Micronutrients | February, 2011 to January, 2012 | Customs ,Central Excise & Service Tax (Appeals), Visakhapatnam | 1 | 2.45 |
| Duty on Micronutrients | February, 2012 to January, 2013 | Customs ,Central Excise & Service Tax (Appeals), Visakhapatnam | | 1.94 |
| Duty on Micronutrients | February, 2013 to October, 2013 | CESTAT, Bangalore | 1 | 0.67 |
| Duty on Micronutrients | November, 2013 to September, 2014 | CESTAT, Hyderabad | 1 | 0.53 |
| Duty on Micronutrients | November, 2012 to June, 2017 | CESTAT, Visakhapatnam | 1 | 12.36 |
| Misclassification of Bio-Fertilisers | April, 2010 to February, 2011 | CESTAT, Visakhapatnam | 1 | 2.60 |
| Misclassification of Bio-Fertilisers | March, 2011 to February, 2012 | Customs ,Central Excise & Service Tax (Appeals), Visakhapatnam | 1 | 4.38 |
| Misclassification of Bio-Fertilisers | March 2012 to February 2013 | Commisioner of Central Excise,Customs & Service Tax,Visakhapatnam- II | 1 | 3.71 |
| Misclassification of Bio-Fertilisers | March, 2013 to October, 2013 | Commisioner of Central Excise,Customs & Service Tax,Visakhapatnam- II | 1 | 1.96 |
| Misclassification of Bio-Fertilisers | November, 2013 to September, 2014 | Commisioner of Central Excise,Customs & Service | 1 | 2.27 |

| Type of proceedings | Period | Pending before | Number of cases | Amount to the extent ascertainable |
|---|-------------------------------|---|--------------------|--|
| | | Tax,Visakhapatnam- II | | |
| Misclassification of Bio-Fertilisers | October, 2014 to August, 2015 | Commisioner of Central Excise& Service Tax, Kakinada | 1 | 4.39 |
| Misclassification of Bio-Fertilisers | September, 2015 to June, 2017 | Principal Commissioner of Customs and Central Tax, Vishakhapatnam | 1 | 16.15 |
| Misclassification of Bio-Fertilisers | November, 2012 to June, 2017 | Principal Commissioner of Central Tax, Vishakhapatnam | 1 | 22.07 |
| | Total | 1 | 23 | 243.17 |
| TOTAL | | | 24 | 244.72 |
| Our Group Entities | | | | |
| | NIL | | | |
| Our Subsidiary | | | | _ |
| | NIL | | | |

There can be no assurance that these legal proceedings will be decided in our favour and consequently it may divert the attention of our management and Promoters which may lead us to incur significant expenses in such proceedings. Further, we may have to make provisions in our financial statements, which could increase our expenses and liabilities and any adverse judgment in some of these proceedings could have an adverse impact on our business, financial condition and results of operations. For details in relation to certain material litigations, refer to the chapter titled "Outstanding Litigations and Material Developments" on page 434 of this Red Herring Prospectus.

2. Our Company has sought compounding of certain offences under provisions of the Companies Act. While our Company has filed the aforesaid compounding applications, the concerned authorities may not accept our application to compound the offence, may levy applicable penalty and also initiate other appropriate actions under the Companies Act.

We have filed compounding applications before the Regional Director South East, Hyderabad and National Company Law Tribunal, Hyderabad, under Section 621A of the Companies Act in connection with compounding of the following irregularity/ default under the Companies Act:

| Sr. | Violation of which the application was made | Period | Forum |
|-----|---|--------------|-----------------------|
| No. | | | |
| 1. | Contravention of sub section 2A of section 205 of the | Fiscal 2011 | - Regional Director |
| | Companies Act, 1956 for payment of dividend exceeding | 2012 | South East, Hyderabad |
| | 10% without transferring a percentage of its profit. Our | | |
| | Company has declared dividend of 25.00% aggregating to | | |
| | ₹ 35.61 million without transferring the amount to reserve. | | |
| 2. | Contravention of sub section 2A of section 205 of the | Fiscal 2012 | - Regional Director |
| | Companies Act, 1956 for payment of dividend exceeding | 2013 | South East, Hyderabad |
| | 7.50% without transferring a percentage of its profit. Our | | |
| | Company has declared dividend of 20.00% aggregating to | | |
| | ₹ 28.49 million without transferring the amount to reserve. | | |
| 3. | Contravention of section 292A of the Companies Act, | 2008 to 2015 | National Company Law |
| | 1956 for composition of Audit Committee. | | Tribunal, Hyderabad |

Our Company has sought to address abovementioned non-compliance of the Companies Act by filing the aforesaid compounding applications. However, our compounding applications are pending before the Regional Director South East and National Company Law Tribunal at Hyderabad respectively. The National Company

Law Tribunal, Hyderabad and Regional Director South East, Hyderabad may not accept our application to compound the offence and/or may levy applicable penalty and may also initiate other appropriate actions under the Companies Act. Any subsisting non – compliances by our Company may individually, or in the aggregate, have a material adverse effect on our business, financial condition or results of operations. For details in relation to certain material litigations, refer to the chapter titled "Outstanding Litigations and Material Developments" on page 434 of this Red Herring Prospectus.

3. Agrochemical business is subject to extensive regulations, environmental and health and safety laws and regulations, which may subject us to increased compliance costs. In the past, the relevant authorities have imposed certain fines on the Company and/or Company has paid compounding fees due to inspection of regulatory authorities and towards settling of deficiencies in our products. If we fail to comply with the regulations prescribed by the authorities of the jurisdictions in which we operate, our business, results of operations, cash flows and financial condition could be adversely affected.

We operate in a highly regulated industry and our operations are subject to extensive regulation in which we do business. We are required to obtain specific registration for our products from the authorities in each jurisdiction in which we manufacture our products and the procedural and regulatory requirements to obtain such registrations differ in each jurisdiction. The business of our Company is subject to compliance of various regulations including but not limited to the Fertilizer (Control) Order, 1985, the Insecticides Act, 1968 and Insecticides Rules, 1971, the Drugs and Cosmetics Act, 1940 and Drugs and Cosmetics Rules, 1945, the Essential Commodities Act, 1955, the Seeds (Control) Order, 1983, the Seeds Act, 1966, the Seeds Rules, 1968, etc. Most of the applicable regulations are stringent and they may continue to be stricter in the future. Applicable regulations have become increasingly stringent, a trend which may continue in the future. For example, certificate of registration of insecticides is subject to strict compliance of various provisions of the Insecticides Act, 1968, and the Insecticides Rules, 1971 framed thereunder and amendments, bylaws, notifications, issued from time to time. Further, in the past, the government had banned the use of certain insecticides and pesticides as these being harmful to the human life as well as not sustainable environmentally and in-viable economically. Although such products did not have a significant contribution to our revenue from operations, there can be no assurance that the Government may not from time to time ban the manufacture, trade or use of such insecticide and pesticide products which may have an adverse effect on the results of our operations.

The Department of Agriculture, for the respective states where we have our manufacturing units, have conducted inspections of the manufacturing units of our Company on regular intervals under the Insecticides Act, 1968, Fertilizer (Control) Order, 1985, Legal Metrology Act, 2009, Legal Metrology (Packaged Commodities) Rules, 2011 and has performed regular tests of the Company's products.

In the past five years pursuant to the inspections carried out by the respective authorities, certain deficiencies in the products of the Company have been noticed such as net content not declared on the package and retail sale price and month and year are not legible; short weighment; non-declaration of minimum retail price and month & year of manufacturing and retail price on the products; non Declaration of name & address of the manufacturer; non declaration of customer care number on the product; error in net quantity of the products as declared on the packages. For such deficiencies, the relevant authorities have imposed certain fines on the Company and/or Company has paid compounding fees towards settling of such deficiencies. Our Company has paid total fine and compounding fees aggregating to ₹ 0.70 million during the Fiscal 2015, 2016, 2017, 2018 and 2019 for such deficiencies and non-compliances of strict compliance of the abovementioned regulations.

For details relating to pending legal proceedings involving findings and the subsequent action taken by any government authority against our Company, please refer to the chapter titled "Outstanding Litigations and Material Developments" on page 434 of this Red Herring Prospectus. Any violation of the conditions of the registrations will attract the penal provisions under the Insecticides Act, 1968, apart from suspension, revocation and cancellation of registration. The penalties for non-compliance with these regulations can be severe, including the revocation or suspension of our business licence, imposition of fines and criminal sanctions in those jurisdictions.

As of December 31, 2018, we had 156 registrations for our pesticides formulation with the CIB from Commissioner and Director of Agriculture, Andhra Pradesh. We have, in the past, and will, in the future, continue to focus on seeking registrations for formulations. The legal and procedural requirements for seeking registration are fairly complex, stringent and time consuming. The quality of formulations is open to verification by the regulatory agencies in India. These regulatory agencies carry out quality inspections of formulations.

Further, price of the fertilisers is regulated by the Government of India. Our growth fluctuates due to a change in the policy of the Government of India – NBS Policy; under which our Company was allowed to sell fertilizers at price determined by the Government of India. Any adverse changes in the NBS Policy by the Government of India may have an adverse effect on our profitability and financial condition of our Company.

We also require environmental clearances and other approvals including under the Factories Act, 1948, Water Act and the Air Act for setting up and commencing operations. There can be no assurance that these approvals will be obtained within the scheduled time anticipated by us, or at all. Any delay or inability in obtaining these approvals could have a material adverse effect on our proposed strategies and business prospects.

4. In the past, certain survey operations were carried out by the Income Tax Department under section 133A of the IT Act against our Company, pursuant to which, certain appeals are pending before the Commissioner of Income Tax (A)-2, Visakhapatnam. Any adverse determination by the tax authorities in this matter could increase our tax liability.

Survey operations were carried out by the Income Tax Department on March 19, 2015, at various premises of our Company, under section 133A of the IT Act with respect to assessment years 2009-2010 to 2014 - 2015. During the course of the survey operations, the income tax authorities impounded the books of accounts and documents and stock inventories and other items. Our Company has filed a revised return for the assessment years 2009-2010 to 2012 - 2013 under section 143(3) read with section 147 of the IT Act, with the additional tax liability of $\stackrel{?}{\underset{?}{$\sim}}$ 48.94 million. Our Company has discharged its entire liability by paying the additional liability in various instalments.

Further, for assessment years 2013-14 and 2014-15, an additional demand of ₹ 12.72 million and ₹ 48.13 million respectively was raised by way of disallowance of depreciation, exemption under section 80IA and addition under section 14A of the IT Act. Our Company has discharged its entire liability by paying the additional demand in various instalments. However, our Company has also filed an appeal before the CIT (A)-2, Vishakhapatnam against the above disallowances and additions made for the assessment years 2013-14 and 2014-15. There can be no assurance that the appeal filed by our Company will be decided in its favour and hence there can be no assurance that no penalty will be imposed by the Tax authorities. Any adverse determination in such proceedings may have a material adverse effect on our financial condition and cash flows. For details, please see chaptertitled "Outstanding Litigations and Material Developments" on page 434 of this Red Herring Prospectus.

5. We have high working capital requirements and if we are unable to secure financing for our working capital requirements, there may be an adverse effect on our business, growth prospects and results of operations.

Our business requires a significant infusion of working capital. In certain cases, significant amounts of working capital are required to finance the purchase of raw materials, the operation of our manufacturing facility, selling and distribution and other works before payments are received from our customers. All of these factors may result in an increase in our working capital needs. As on December 31, 2018, our Company's outstanding borrowing (on consolidated basis) is $\not\equiv 4,737.71$ million, comprising of fund based borrowing of $\not\equiv 3,181.91$ million, non-fund based borrowing of $\not\equiv 1,483.26$ million, vehicle loans of $\not\equiv 3.05$ million and unsecured loans of $\not\equiv 69.49$ million.

Our accounts receivable collection cycle is relatively long as a result of the nature of our business and operations, which makes our business susceptible to market downturns and client credit risk. Our average collection period for the Fiscal 2018, Fiscal 2017 and Fiscal 2016 are 162 days, 154 days and 161 days respectively on a consolidated restated basis. This may also affect our profitability and liquidity and decrease the capital resources that are otherwise available for other uses including payables to our suppliers, which may further result in reduced availability of raw materials and/or increased raw material costs. Additionally, the failure of our clients to make timely payments could require us to write off accounts and make provisions against receivables or increase our working capital requirements, which could have a material adverse effect on our business growth and prospects, financial condition and results of operations. Further, if we are unable to provide sufficient collateral to secure the working capital facilities obtained by our Company, we may not be able to obtain the working capital facilities which may affect our business and growth prospects.

6. Any defect in our products, may result in our manufacturing license being withdrawn and we could become liable to customers, suffer adverse publicity and incur substantial costs which in turn could

adversely affect the value of our brand, and our sales could diminish if we are associated with negative publicity. Further any alleged claims relating defect in our products could materially and adversely affect our business, financial conditions and results of operations.

Any defect in our products could result in withdrawal of our license for manufacturing, storing and selling the products. Further, deficiency in our products could result in a claim against us for damages, regardless of our responsibility for such a failure or defect. We currently carry no products liability insurance with respect to our products. Although we attempt to maintain quality standards and accredited with International Quality Standards such as ISO 9001:2015, OHSAS 18001:2007, EMS 14001:2015 and licenses as per IS 5470:2002 and IS1664:2002, we cannot assure that all our products would be of uniform quality. Any defect in our products and claims by our customers against our products could adversely affect the value of our brand, and our sales could diminish. Further, our business is dependent on trust our customers have in the quality of our products. Any negative publicity regarding our Company, brand, or products, including those arising from a drop in quality of merchandise from our vendors, mishaps resulting from the use of our products, or any other unforeseen events could affect our reputation and our results from operations. In the event the products sold by us are defective or substandard for any reason, including due to human errors at any stage of manufacturing, our clients may pursue claims or actions against us, which if ruled against us could materially and adversely affect our business, financial conditions and results of operations.

7. We are subject to strict quality requirements, regular inspections and audits, and any failure to comply with quality standards may lead to cancellation of existing and future orders and could negatively impact our reputation and our business and results of operations and prospects.

We are into manufacturing of a wide array of crop yield enhancing and protection products spanning across crop protection, crop nutrients, seeds, veterinary feed supplements, sulphuric acid and sulphuric acid based products. Quality of our products is very important for our customers and the sector in which we operate. Our product goes through various quality checks at various stages including random sampling check and quality check by internal and external agencies. We supply NPK mixtures, SSP, DCP for animal feed and pharma, wide variety of pesticides which have different product specifications. Our manufacturing facilities are EMS 14001:2015, OHSAS 18001:2007 and ISO 9001:2015 certified for the manufacture and supply of pesticides, fertilisers, sulphuric acid, API's and animal nutrients. Further, our manufacturing facilities located at Balabhadrapuram and Biccavolu in East Godavari district of Andhra Pradesh are IS 5470:2002 for manufacture of di calcium phosphate animal feed grade from the Bureau of Indian Standards. Failure of our products to meet prescribed quality standards may result in rejection and reworking of product. This may lead to cancellation of our approvals for manufacturing these products and resultantly cancellation of purchase of our products by our customers.

On June 17, 2017 and June 20, 2017, during the inspection at our premises located at 146-R New Grain Market, Salem Tabri, Near Jain Eye Hospital, Jalandhar Bypass, Ludhiana, the Insecticide Inspectors drew 19 samples of pesticides. The samples were sent for analysis to the Insecticides Testing Laboratory, Bathinda and Ludhiana. As per the Analysis Reports Nos. AR No 27 dated June 20, 2017and TA No. 41 dated June 21, 2017 of ITL, Ludhiana, 17 samples were found misbranded. Further, *vide* an order dated July 6, 2017 bearing memo no. LCPP/ADO-17 /1481-1485 the Deputy Director Agri ("LCPP") cum-licensing officer, Punjab by exercising the powers conferred under section 14(1)(b) of the Insecticides Act, 1968 and the Insecticides Rules 1971, ordered the License to be cancelled for non-compliance with the IS Specifications with regards to products sold under the license and for distributing and storing misbranded products, thereby being in violations of the Insecticides Act, 1968 and Insecticides Rules, 1971. Our Company, being aggrieved by the said order dated July 6, 2017, filed an appeal before the court of Joint Agriculture (Plant Protection), SAS Nagar, Mohali, Punjab, (Appellate Authority) Insecticides Act, 1968. Subsequently *vide* an order dated February 9, 2018, the Joint Director Agriculture permitted the sale of the pesticides contained in the said License except those products and samples which were not found to be up to mark.

Based on such regular inspections and consequent/ adverse findings, the respective authorities have initiated various legal proceedings against our Company in relation to the quality and specifications of some of our products. The summary of criminal complaints filed against our Company by various State Governments and Government Authorities for manufacturing and distributing sub-standard products and deficiency in the content of the package of the products in Fiscals 2015, 2016, 2017, 2018 and 2019 are as follows:

| Action initiated by | Under the relevant statute | Number of cases |
|------------------------|--|-----------------|
| The State of Karnataka | Fertilizer (Control) Order, 1985 read along with the | 2^ |

| Action initiated by Under the relevant statute | | Number of cases | |
|--|--|-----------------|--|
| | Essential Commodities Act | | |
| The State of Andhra Pradesh | Fertilizer (Control) Order, 1985 read along with the | 12# | |
| | Essential Commodities Act | | |
| The State of Andhra Pradesh | Legal Metrology Act, 2009 | 1^ | |
| The State of Andhra Pradesh | Insecticides Act, 1968 | 1* | |
| The State of Andhra Pradesh | Seeds Act, 1966 | 1* | |
| The State of Telangana | Fertilizer (Control) Order, 1985 read along with the | 2^ | |
| | Essential Commodities Act | | |
| The State of Punjab | Insecticides Rules, 1971 | 1^ | |
| The State of Maharashtra | Fertilizer (Control) Order, 1985 | 1^ | |

^{*} The Company was acquitted in such cases.

While we have put in place quality control procedures, we cannot assure that our products will always be able to satisfy our prescribed quality standards. Our quality control procedures may fail to test for all possible conditions of use or identify all defects in the manufacturing our products. Any failure on our part to successfully maintain quality standards for our products may affect our customer demands or preference which may negatively affect our business. Further, we are subject to regular inspection and audit for some our products to check if they meet the standards. If we fail to satisfy with the quality of our products in any manner, our licenses may be terminated or the penalty may be imposed from the respective authorities. This may have an adverse impact on our business, results of operations and prospects.

As of now, there are no instances where the Quality Certificates issued to our Company have been withdrawn or cancelled. However, we cannot assure that such certification will not be cancelled or withdrawn.

- 8. Our Promoters and Directors have pecuniary or equity interests in certain of our Group Entities, which may under their constitution be allowed to enter into similar businesses as our Company, which may create a conflict of interest. Further, we do not enjoy contractual protection by way of a non-compete or other agreement or arrangement with such Group Entities.
- K. P. R. Industries (India) Limited, pursuant to its Memorandum of Association is authorised to carry out common business objects with our Company. Further, Adithya Vardhana Seeds Private Limited is also enabled by the main object clause of its memorandum of association to carry on activities which may be similar to that of our Subsidiary Company.

As these entities do not have any non-compete agreements in place amongst themselves, there is a conflict of interest between our Company and the said Group Entities. For further details, please refer to the chapter titled "Our Promoters, Promoter Group and Group Entities" on page 237 of the Red Herring Prospectus. As a result of commonality in business between our Company and the group entities stated above, there could be possibilities where business opportunities which could be available to us may be directed to these affiliated companies instead. Thus, all these may be a potential source of conflict of interest for us and may have an adverse effect on our operations.

9. We have certain contingent liabilities and our financial condition and profitability may be adversely affected if any of these contingent liabilities materialize.

As of December 31, 2018, our contingent liabilities and commitments (to the extent not provided for) as disclosed in the notes to our restated consolidated financial information is as follows:

| | | (₹ in million) |
|------|---|----------------|
| Α. | Particulars | Amount |
| I. | Unexpired guarantees issued on behalf of the company by Banks for which the | 1.07 |
| | Company has provided counter guarantee | |
| II. | Bills discounted with banks which have not matured | Nil |
| III. | Corporate Guarantees issued by Company on behalf of others to Commercial | Nil |
| | Banks & Financial Institutions | |
| IV. | Collateral Securities offered to Banks for the limit Sanctioned to others | Nil |

[#] Out of the total 12 cases, the Company has been acquitted in 3 such cases and the remaining 9 are outstanding as of March 31, 2019.

[^] The case is outstanding as of March 31, 2019.

| Α. | Particulars | Amount |
|-------|--|-------------------|
| V. | Legal Undertakings given to Customs Authorities for clearing the imports | Nil |
| VI. | Claims against the company not acknowledged as debts: | |
| i. | Excise | 95.04 |
| ii. | Sales Tax | 1.55 |
| iii. | Service Tax | Nil |
| iv. | Income Tax | 124.96 |
| v. | Civil Proceedings | 10.00 |
| vi. | Company Law Matters | Not ascertainable |
| vii. | Criminal Proceedings | Not ascertainable |
| viii. | Others | Nil |
| VII. | Estimated amounts of contracts remaining to be executed on Capital Account | Nil |
| - | and not provided for | |

In the event that any of our contingent liabilities become actual liabilities, our business, financial condition and results of operations may be adversely affected. Furthermore, there can be no assurance that we will not incur similar or increased levels of contingent liabilities in the current fiscal year or in the future.

10. We do not own our corporate logo and the trademarks for our products. We have made applications for registration of trademarks for our products and until we receive the registration, the trademarks for our products enjoy limited legal protection and our ability to use the trademarks and logo may be impaired.

We do not own our corporate logo "Z" and have obtained non-exclusive rights to use it from KPR Foundation, a trust through a Trademark License Agreement dated September 24, 2015 for a royalty of 0.05% of net sale of our Company per annum. KPR Foundation has filed the application for the registration of corporate logo before Registrar of Trademarks, Chennai and the same is approved and registered as on date of this Red Herring Prospectus. This agreement expires on September 23, 2020 and there can be no assurance that we will be able to renew this agreement on the same terms or at all. The current trustees of KPR Foundation are Papa Reddy Kovvuri, Venkata Mukunda Reddy Karri and Rajasekhar Reddy Kovvuri.

Further, our Company has made 2 applications before Registrar of Trademarks, Chennai for registration of trademarks for some of our products. We do not enjoy any statutory protection under the Trade Marks Act, 1999 for the aforesaid trademarks. Failure to protect our intellectual property rights may adversely affect our competitive business position. Our trademark application may not be allowed or competitors may challenge the validity or scope of our intellectual property.

While we endeavour to ensure that we comply with the intellectual property rights of others, there can be no assurance that we will not face any intellectual property infringement claims brought by third parties that may require us to introduce changes to our operations. Any claims of infringement, regardless of merit or resolution of such claims, could force us to incur significant costs in responding to, defending and resolving such claims, and may divert the efforts and attention of our management and technical personnel away from our business. We could be required to pay third party infringement claims, alter our business methodology, obtain licenses or cease some portions of our operations. The occurrence of any of the foregoing could result in unexpected expenses. In addition, if we are required to cease distribution of affected formulations or active ingredients, our revenue could be materially and adversely affected. Further, if our unregistered trademark is registered by a third party, we may not be able to make use of such trademark in connection with our business and consequently, we may be unable to capitalize on the brand recognition associated with our Company. Additionally, our unregistered trademark may be used by a thirdy party without our knowledge which may adversely affect our competitive business position. Until such time that we receive registered trademark, we can only seek relief against "passing off". Accordingly, we may be required to invest significant resources in developing a new brand.

11. As on the date of this Red Herring Prospectus, there are two trademark applications that are pending for registration. Our success depends on our trademarks and proprietary rights and any failure to protect our intellectual property rights may adversely affect our competitive position.

We use our intellectual property rights to promote and protect the goodwill of our brand, enhance our competitiveness and otherwise support our business goals and objectives. As on date of this Red Herring Prospectus, we have obtained eighty-four registrations for our trademark and tradename under various classes.

Further, we have made two trademark applications for registration of various tradename under various classes, before the Trade Marks Registry which are currently pending. Further, we have received a notice of opposition and objection with respect to seven trademark registration application and matters are pending before Trade Marks Registry. Further, our Company is using a number of trademarks that are not registered in its name. Failure to register trademarks in its name or a third party using a similar trademark / brand used by our Company (registered or unregistered) may adversely affect the results of our operations. For more details, please refer to the paragraph titled "Approvals in relation to intellectual property of our Company and Subsidiary" in the chapter titled "Government and Other Approvals" on page 449 of this Red Herring Prospectus.

12. We do not own certain premises used by our Company such as depots, godowns and the premises where we operate our retail chain – Kisan Seva Kendras. Disruption of our rights as licensee/ lessee or termination of the agreements with our licensors/ lessors would adversely impact our operations and, consequently, our business.

Majority of our premises from which we operate or are used by our Company for the purposes of our depots, godowns and the premises where we operate our retail chain – Kisan Seva Kendras are situated at lease hold premises. As on date of this Red Herring Prospectus, we have 126 Kisan Seva Kendras, retail chain of our products, Company operated 11 depots and also have C & F Agents in 4 locations across India for distributing our products and 2 residential premises used as a guest house, of which 125 Kisan Seva Kendras, 8 depots and 2 residential premises have been taken on the basis of short term or long term lease hold basis from third parties. In the event that we are required to vacate the lease and relocate our abovementioned premises, depots, Kisan Seva Kendras, we will be required to spend time and financial resources to locate suitable place to set up or relocate existing place of business of our Company, which may adversely impact our operations. Also, we may be unable to relocate to an appropriate location in a timely manner, or at all.

If the owner of such premises does not renew the agreement under which we occupy the premises or renew such agreements on terms and conditions that are unfavourable to us or is terminated prior to its tenure, our business may be adversely affected. In addition, any adverse impact on the title and ownership rights of the owners from whose premises we operate or any breach of the contractual terms of such lease or leave and license agreements, may adversely impact us.

13. Our pesticide business could be adversely affected by introduction of alternative pest management and crop protection measures such as bio technology products, pest resistant seeds or genetically modified crops.

We offer diversified range of formulations to protect different kind of crops in the agricultural industry. Our pesticide business may be adversely affected by increased use of biotechnology products, pest resistant seeds, genetically modified crops and other organic crop protection substitutes for agrochemicals. There are various campaigns promoting the organic manures and pesticides regarding the harm caused by chemical fertilizers and therefore the probability of the government policies promoting organic manures and restricting chemical manures may adversely affect the sales of our Company's products. Any promotion of organic manures and pesticides by the government policies may affect our results, operations and financial conditions. Further, the adoption of the products derived through biotechnology or alternative pest management and crop protection measures could have a negative impact on traditional agrochemicals. Genetically modified ("GM") crops are likely to have more resistance to pests and disease than non-GM crops and therefore require significantly less agrochemical usage than non-GM crops. The growth and acceptance of such alternative pest management and crop protection products and measures by consumers may have an adverse effect on sales of our Company's agrochemical products which thereby may affect our financial condition and results of operations.

14. Some of our Promoters have provided personal guarantees for a significant portion of our borrowings and collaterals to secure certain of our loans.

Some of our Promoters have provided personal guarantees as collateral for a significant portion of our borrowings. If any of these guarantees are revoked or if such collateral is proved insufficient, lenders may require alternative guarantees or collateral or cancellation of such facilities, entailing repayment of amounts outstanding under such facilities. If we are unable to procure alternative guarantees satisfactory to lenders, we may need to seek alternative sources of capital which may not be available to us at commercially reasonable terms or at all, or get compelled to agree to more onerous terms under such financing agreements, which may limit our operational flexibility. Accordingly, our business, financial condition, results of operations and prospects may be adversely affected.

15. In addition to our existing indebtedness for our existing operations, we may require further indebtedness during the course of business. We cannot assure that we would be able to service our existing and/or additional indebtedness. Further, fluctuations in interest rates could adversely affect our results of operations.

As on December 31, 2018, our Company's total indebtedness (on consolidated basis) is ₹ 4,737.71 million comprising of fund based borrowing of ₹ 3,181.91 million, non-fund based borrowing of ₹ 1,483.26 million, vehicle loans of ₹ 3.05 million and unsecured loans of ₹ 69.49 million. In addition to the indebtedness for our existing operations, we may require further indebtedness during the course of business. There can be no guarantee that we will be able to obtain the new facilities at favourable terms or at all. Increased borrowings, if any, may adversely affect our debt-equity ratio which was 1.65 and 1.66, on consolidated and standalone restated basis, respectively for Fiscal 2018 and our ability to further borrow at competitive rates. Increased borrowings, if any, may adversely affect our debt-equity ratio and our ability to further borrow at competitive rates. Also we cannot assure that the budgeting of our working capital requirements for a particular year will be accurate. There may be situations where we may under-budget for our working capital requirements, in which case there may be delays in arranging the additional working capital requirements which may lead to loss of reputation, levy of liquidated damages and an adverse effect on the cash flows.

Any failure to service our indebtedness or otherwise perform our obligations under our financing agreements which may be entered into with our lenders could lead to a termination of one or more of our credit facilities, trigger cross default provisions, penalties and acceleration of amounts due under such facilities which may adversely affect our business, financial condition and results of operations. For details of our indebtedness, please refer to "Financial Indebtedness" on page 429 of this Red Herring Prospectus.

Further, an increase in the interest rates on our existing or future debt will increase the cost of servicing such debt. Further, we have not entered into any interest rate hedging transactions in connection with such debt and we may not able to minimize our exposure to interest rate fluctuations. We cannot assure that we will be able to service our existing and/ or additional indebtedness on commercially reasonable terms. Any increase in interest expense may have an adverse effect on our business prospects, financial condition and results of operations.

16. We operate in a competitive business environment. Competition from existing players and new entrants and consequent pricing pressures could have a material adverse effect on our business growth and prospects, financial condition and results of operations.

The agri - input product industry is rapidly changing due to constant evaluation of agricultural sector and incentives of Government of India through various policies and is highly competitive. The fertilizer industry is evolving due to incentives of Government of India through NBS Policy and is highly competitive. We expect that competition will continue to intensify both through the entry of new players and consolidation of existing players. Our competitors may succeed in developing products that are more effective, more popular or cheaper than any we may develop, which may render our products obsolete or uncompetitive and adversely affect our business and financial results. Some of our competitors may have greater financial resources, better distribution network, technical and marketing resources and generate greater revenues, and therefore may be able to respond better to market changes than we can. We believe that our ability to compete depends on a number of factors beyond our control, including the ability of our competitors to attract, train, motivate and retain highly skilled technical employees, the price at which our competitors offer comparable products and the extent of our competitor's responsiveness to dealer needs. Our inability to adequately address competitive pressures may have a material adverse effect on our business, prospects, financial condition and results of operations.

17. One of our Group Entities K.P.R. Industries (India) Limited and some of our Promoters, being guarantors, had received notices under section 13(2) of the SARFAESI Act, 2002 and had availed certain financial assistance from its lenders and defaulted on payment obligations under the loan facilities availed from such lenders due to cost overruns, delay in implementation of the project and was consequently, declared and classified as non-performing assets.

One of our Group Entities, K.P.R. Industries (India) Limited ("**K.P.R. Industries**") had availed certain financial assistance from its lenders for implementation of a project for manufacture of caustic soda. However, due to cost overruns, delay in implementation of the aforesaid project and subsequent inability to complete the same, K.P.R. Industries was unable to service these loans availed from its lenders. Consequently, such loan accounts of K.P.R. Industries were declared as non-performing assets by the consortium of such lender banks. Thereafter,

K.P.R. Industries and its shareholders have entered into a business transfer agreement dated February 18, 2019 ("BTA") with Grasim Industries Limited ("Grasim") for transfer of the business of K.P.R. Industries as a going concern by way of a slump sale basis. Pursuant to the BTA, K.P.R. Industries has transferred certain assets and identified liabilities, rights, obligations, title, claims, demands, privileges and licenses forming part of the business undertaking more specifically provided in the BTA to Grasim for a lump-sum purchase consideration paid to the lenders of K.P.R. Industries under a one-time settlement ("OTS"). Pursuant to the OTS, the lenders have considered the payment made by Grasim under the BTA in lieu of full discharge of total outstanding dues of K.P.R. Industries. Pursuant to an email dated February 25, 2019, we have filed the 'no objection' received from Bank of India; Syndicate Bank; Indian Overseas Bank and State Bank of India (the lenders to K.P.R. Industries) who have filed their objection to the Issue, with SEBI.

18. We rely on third party and farmers for seed production of our Subsidiary and any discontinuation of services of such third party and farmers may affect our profitability.

Seed production in our Subsidiary, is generally undertaken by seed growers/ arrangers on our behalf, who are third parties, being independent contractors during every crop season. We provide these seed growers/arrangers with the biological material including parent seed and closely monitor their activities during all stages of seed production. However, our arrangements with these seed growers/ arrangers carry risks that they may have economic or other interests that are inconsistent with our interests. They may take actions that are contrary to our instructions or requests, or may be unable or unwilling to fulfil their obligations, especially those that relate to timely delivery of the produce. Any failure by us to monitor closely the activities of seed growers/ arrangers could affect the quality of our seeds. While we have had long-term relationships with several of seed growers/ arrangers, we do not have long-term contracts with seed growers/ arrangers and cannot assure that such seed growers/ arrangers will continue to work with us on expiry of the relevant contract period.

19. Any delays and/or defaults in payments from our customers could result in increase of working capital investment and/or reduction of our profits, thereby affecting our operation and financial condition. Further, our accounts receivable collection cycle is relatively long, which exposes us to higher client credit risk.

We are exposed to payment delays and/or defaults in payments by our customers and our financial position and financial performance are dependent on the creditworthiness of our customers. As per our business network model, we supply our products to our dealers/distributors without taking full payment or security deposit against the orders placed by them. Any delays in payments may require us to make a working capital investment. Further, we cannot assure that payments from all or any of our customers will be received in a timely manner or to that extent will be received at all. If a customer defaults in making his payments on an order on which we have devoted significant resources, or if an order in which we have invested significant resources is delayed, cancelled or does not proceed to completion, it could have a material adverse effect on our Company's results of operations and financial condition. Our accounts receivable collection cycle is relatively long as a result of the nature of our business and operations, which makes our business susceptible to market downturns and client credit risk. Our credit terms vary according to local market practice and typically, the credit period ranges between 120 days to 180 days. If any of our customers fail to make payments to us or become insolvent, we would suffer losses and our financial condition and results of operations could be adversely affected. For the Fiscal ending March 31, 2018, 2017, 2016, 2015 and 2014, our trade receivables were ₹ 2,759.42 million, ₹ 2,554.21 million, ₹ 2,371.70 million, ₹ 2,730.18 million and ₹ 2,444.56 million respectively and ₹ 26.47 million, ₹ 23.96 million, ₹ 21.05 million, ₹ 18.15 million and ₹ 7.32 million were provision towards doubtful debts as at Fiscals 2018, 2017, 2016, 2015 and 2014 respectively on a consolidated restated basis. Further, for Fiscals 2017, 2016, 2015 and 2014, our Company had written off ₹ 1.07 million, ₹ 0.03 million, ₹ 0.99 million and ₹ 4.42 million as bad debts respectively on a consolidated restated basis. For details with regard to trade receivables, bad debts and provision for doubtful debts, please refer to the chapter titled "Financial Statements" on page 256 of this Red Herring Prospectus.

Moreover, sales of our products are not supported by letters of credit or bank guarantee. In case of any disputes or differences or default with regard to our payments, we would have to initiate appropriate recovery proceedings which may be costly and time consuming. There is no guarantee on the timelines of all or any part of our customers' payments and whether they will be able to fulfil their obligations, which may arise from their financial difficulties, cash flow difficulties, deterioration in their business performance, or a downturn in the global economy. If such events or circumstances occur, our financial performance and our operating cash flows

may be adversely affected.

20. We primarily focus on manufacturing of agri input products catering primarily to the agricultural industry, which is seasonal and cyclical in nature. Accordingly, if the agricultural industry in the regions in which we operate is adversely affected by unfavourable climatic conditions, the demand for our products in such region could be adversely affected.

We primarily focus on manufacturing of various agri input products primarily catering to the agricultural industry. Agricultural sector is inherently seasonal and is subject to soil and climatic conditions, rainfall, seasonal and other weather factors, which make the performance of the agricultural sector as a whole or the levels of production of a particular crop relatively unpredictable. In particular, the Indian agricultural sector is dependent on monsoon, which is unpredictable.

As a result, our quarterly results of operations may fluctuate significantly due to the seasonal nature of the agricultural sector. As a result, our financial statements for consecutive quarters may not be directly comparable with each other. Moreover, any significant disruption in our operations or other factors that result in a significant shortfall compared with our expectations, may result in a significant shortfall in sales and operating cash flows for the full year. Accordingly, if the agricultural sector in the regions where we operate, and particularly the crops to which we cater to are adversely affected by unfavourable soil or climatic conditions, poor rainfall, seasonal fluctuations, commodity crop price fluctuations or any other extraneous events, the demand for our products may decrease, which may adversely affect our business, cash flows and results of operations.

Considering the seasonality of most of our products which are dependent on external factors like climatic conditions, we are required to make production decisions well in advance of sales and accordingly procure and warehouse raw materials for our production activities through the remainder of the year. The amounts of raw materials procured are based on internal management estimates for our annual production targets. We monitor our inventory levels based on internal management estimates of future demand. Further, the shortage of raw material would require purchase of additional raw materials at a comparatively higher price. In case our production varies significantly from our raw material procurement estimates, there could be a material adverse effect on our business growth and prospects, financial condition and results of operations, due to unavailability or surplus of products. Further, unavailability of our products in high demand could depress sales volumes and adversely affect customer relationships. Conversely, inaccurate forecast resulting in oversupply of products could negatively impact our cash flows, reduce the quality of our product inventory and increase inventory management costs and erode margins substantially. In the event of suppressed demand of our products due to various reasons, we may have to resort to high incentives for our marketing channels including providing higher commissions, selling of products at lower costs (which may also include selling at cost price) which may lead to further erosion of our margins.

21. We are dependent on certain suppliers and do not currently have long term contracts or exclusive supply arrangements with any of suppliers for supply of raw material. Any major disruption in the timely and adequate supplies of our raw materials or an increase in raw material costs or other input costs could adversely affect our business, results of operations and financial condition.

Our business is dependent on various suppliers for the supply of raw materials required for manufacturing our products and supply of materials for our traded goods. For Fiscals 2018, 2017 and 2016, our cost of material consumed as a percentage of total revenue was 67.65%, 50.17% and 65.24% respectively and our purchases of stock in trade as a percentage of total revenue for Fiscals 2018, 2017 and 2016 was 1.18%, 16.45% and 4.03% respectively, on restated consolidated basis. Typically, we do not enter into long term contracts with our suppliers and prices for raw materials are normally based on the quotes we receive from various suppliers. Raw materials are subject to supply disruptions and price volatility caused by various factors, including market fluctuations of urea, sulphur, rock phosphate etc., the quality and availability of supply, currency fluctuations, consumer demand, changes in government programs and regulatory sanctions. Fluctuations in the price, availability and quality of urea, sulphur, rock phosphate, granules, emulsifiers, solvents or other raw materials used in our manufactured products could have a material adverse effect on cost of sales or our ability to meet customer demands. The price and availability of the raw materials may fluctuate significantly, depending on many factors. There can be no assurance that we will always be successful in our efforts to protect our business from the volatility of the market price of raw materials, and our business can be affected by dramatic movements in prices of raw materials. Discontinuation of production by these suppliers or a failure of these suppliers to adhere to the delivery schedule or the required quality could hamper our production schedule. There can be no assurance that strong demand, capacity limitations or other problems experienced by our suppliers

will not result in occasional shortages or delays in their supply of raw materials to us.

Our top five suppliers of raw materials and traded goods accounted for 15.84%, 21.97% and 14.14% of our total expenses towards purchases for Fiscals 2018, 2017 and 2016, respectively. Although there has been no concentration of suppliers in the Fiscal 2018 and Fiscal 2016, however, during the Fiscal 2017, our Company had one (1) supplier from whom 18.24% of the total purchases came from. We cannot give any assurances that in the future our Company may not have any further concentration of suppliers. Additionally, we confirm that there is no direct/ indirect relationship, between such suppliers and our Company or any of our Promoters or Directors.

Further, we cannot assure that our suppliers will continue to be associated with us on reasonable terms, or at all. Since these suppliers are not contractually bound to deal with us exclusively, we may face the risk of our competitors offering better terms to such suppliers, which may cause them to cater to our competitors alongside, or even instead of us. In the event that we fail to secure sufficient quantities of such raw materials from our suppliers at acceptable quality and prices in a timely manner, our business, financial performance and cash flows may be adversely affected. Further should there be any significant increases in prices of the raw materials used, and we are unable to secure adequate supplies of raw materials or find alternative suppliers/ sources of direct materials who are able to supply us the raw materials at competitive prices or to pass on such increases in prices to our customers, our business and financial performance will be adversely affected.

22. We are dependent on third party transportation providers for delivery of raw materials to us from our suppliers and delivery of our products to our customers and dealers/distributors. Any failure on part of such service providers to meet their obligations could have a material adverse effect on our business and results of operation.

As a manufacturing business, our success depends on the smooth supply and transportation of the raw materials required for our manufacturing process and transportation of our products from our manufacturing units/depots to our customers and dealers/ distributors, both of which are subject to various uncertainties and risks. We use a combination of third party transportation providers and our own fleet for the said transportation purpose. Transportation strikes have had in the past, and could again in the future have, an adverse effect on our supplies and our deliveries to and from our customers and suppliers in a timely and cost efficient manner. In addition, raw materials and products may be lost or damaged in transit for various reasons including occurrence of accidents or natural disasters. Our transportation cost would be primarily consisting of outward freight and expenditure towards repairs and maintenance of vehicles which in aggregate constituted 1.98%, 2.39%, 2.47%, 2.53% and 2.28% of our total revenue from operations for Fiscals 2014, 2015, 2016, 2017 and 2018 respectively on consolidated basis. There may also be delay in delivery of raw materials and products which may also affect our business and our results of operation negatively. A failure to maintain a continuous supply of raw materials or to deliver our products to our customers in an efficient and reliable manner could have a material and adverse effect on our business, financial condition and results of operations.

23. Changes in safety, health and environmental laws and regulations may require additional costs and as such this may adversely affect our results of operations and financial condition.

We are required to comply with the safety, health and environmental laws and regulations in the areas in which we operate, which includes the disposal and storage of raw materials, air and water discharges, to manage the storage, use and disposal of the chemical used by us, employee exposure to hazardous materials and other aspects of our operations. Non-compliance with the limits prescribed by the relevant laws and regulations may lead to the suspension of our manufacturing licences, which will halt production and adversely affect our business operations. Further, compliance with any changes in these laws may increase our costs and as such adversely affect our results of operations and financial condition.

Agrichem business is subject to various Laws and rules and regulations framed by the various authorities viz. Local Authorities, State Government Authorities and Central Government Authorities. Various Laws and regulations govern the environmental and safety measures and compliance is required with the various Laws relating to the Labour and their safety too. This requires additional cost to be incurred and to that extent it will adversely affect our results of operations and financial condition.

24. Any change in the government policies vis-à-vis expenditure, subsidies and incentives etc. in agriculture sector or failure of farmers to realize expected prices for their crops could affect their ability to spend on agro input products, thereby affecting our business and profitability. Further, the government policies for the subsidies and incentives are subject to strict terms and conditions. For instance, in Fiscal 2014,

the government had disallowed the subsidy of \ge 17.87 million on the sale of SSP as our Company could not qualify for subsidy due to production criteria for the period of October, 2009 to December, 2009. Any failure to meet such terms and conditions, may disqualify us for such government subsidies and incentives. Any failure to meet such terms and conditions, may disqualify us for such government subsidies and incentives.

Any changes in government policies relating to the agriculture sector such as reduction of government expenditure, withdrawal or changes in incentives and subsidy systems, export restrictions on crops, or adverse changes in commodity prices and/or minimum support prices could have an adverse effect on the ability of farmers to spend on agri - input products. Our ability to freely set prices for pesticides may be restricted by the government and our profits may reduce. Governments and end users of our agri - input products may seek to find ways to reduce or contain agriculture related costs. We cannot predict the nature of the measures that may be adopted by governments or private organisations or their impact on our revenues.

In the event such measures result in increased costs for farmers to undertake agriculture, their demand for some or all of our products may reduce, which could reduce our sales and cash flows and affect our profitability. Also, if agriculture related legislation or due to third party players' influence, prices of our products are lowered, our overall revenues may decrease and our cash flows and profits could be adversely affected even in cases where the demand for our products increases.

Further, the government policy for the subsidies and incentives are subject to strict norms. For availing subsidies on sale of some of our products we have to comply with prescribed provisions or norms of the Government. In the event of non-compliance, we may have to forgo the subsidies provided, which may affect our financial conditions and profitability.

25. If more stringent labour laws or other industry standards in India become applicable to us, our profitability may be adversely affected. Although in the past, our Company did not obtain an insurance policy for its gratuity liability, however, now our Company has obtained an insurance policy for payment of gratuity to the employees. Non-compliance with any of the applicable laws, rules or regulations, including labour laws or other industry standards, may adversely affect our business, results of operations and financial condition.

We are subject to a number of stringent labour laws. India has stringent labour legislation that protects the interests of workers, including legislation that sets forth detailed procedures for dispute resolution and employee removal and legislation that imposes financial obligations on employers upon retrenchment. We are also subject to international, federal, state and local laws and regulations, in all jurisdictions where we have operations, governing our relationships with our employees, including those relating to minimum wage, overtime, working conditions, hiring and firing, non-discrimination, work permits and employee benefits.

Further, in order to retain flexibility and control costs, we appoint independent contractors who, in turn, engage on-site contract labour to perform certain operations. Although we do not engage these labourers directly, in the event of default by any independent contractor, we may be held responsible for any wage payments that must be made to such labourers. If we are required to pay the wages of the contracted employees, our results of operations and financial condition could be adversely affected.

If labour laws become more stringent or are more strictly enforced, it may become difficult for us to maintain flexible human resource policies, discharge employees or downsize, any of which could have an adverse effect on our business, results of operations, financial condition and cash flows.

According to the provisions of The Payment of Gratuity Act, 1972, where an employer fails to make any payment by way of premium to the insurance or by way of contribution to an approved gratuity fund, he shall be liable to pay the amount of gratuity due including interest forthwith to the controlling authority. As on December 31, 2018, our Company's gratuity liability amounted to ₹ 16.43 million. Although in the past, our Company did not obtain an insurance policy for its gratuity liability, however, now our Company has obtained an insurance policy for payment of gratuity to the employees; for the same, we have deposited an amount of ₹ 1.00 million with Life Insurance Corporation of India. As there is a gap between the amount deposited with the insurance company and the liability, we may be faced with imprisonment, for a term of six months which may extend to two years unless the Court trying the offence is of opinion that a lesser term of imprisonment or the imposition of a fine would meet the ends of justice. Non-compliance with any of the applicable laws, rules or regulations, including labour laws or other industry standards, may adversely affect our business, results of

operations and financial condition.

26. We are exposed to foreign currency exchange rate fluctuations, which may impact our results of operations and cause our results to fluctuate. Foreign Currency exchange rate fluctuations resulted in a gain/ (loss) of non-recurring nature was ₹ (2.85) million, ₹ 1.04 million, ₹ 56.76 million, ₹ (27.39) million, ₹ (13.00) million and ₹ (67.25) million for the nine months period ending December 31, 2018, Fiscal 2018, Fiscal 2017, Fiscal 2016, Fiscal 2015 and Fiscal 2014 respectively on a consolidated basis. Our inability to manage our foreign currency risk may harm our results of operations and cause our results to fluctuate and/or decline.

Our financial statements are presented in Indian Rupees. However, our expenses to some extent are influenced by the currencies of those countries from where we procure some of our raw materials. We are importing our major raw materials and technical from Jordan, Egypt, Middle East Countries and China. For Fiscal 2018, our total CIF value of imports of raw materials, traded goods and capital goods on a consolidated basis constituted ₹ 290.85 million which was 4.84% of our total revenues. Foreign Currency exchange rate fluctuations resulted in a gain/ (loss) which was of non-recurring nature amounting to ₹ (2.85) million, ₹ 1.04 million, ₹ 56.76 million, ₹ (27.39) million, ₹ (13.00) million and ₹ (67.25) million for the nine months period ending December 31, 2018, Fiscal 2018, Fiscal 2017, Fiscal 2016, Fiscal 2015 and Fiscal 2014 respectively on a consolidated basis. We cannot guarantee that we will not experience similar losses or gains of recurring nature going forward on our foreign exchange transactions and such losses may continue to have an adverse effect on our business, results of operations and financial condition. We face an exchange rate risk primarily arising from our foreign currency payables. The exchange rate between the Indian Rupee and these currencies, primarily the U.S. dollar, has fluctuated in the past and our results of operations have been impacted by such fluctuations in the past and may be impacted by such fluctuations in the future. Further, due to the time gap between the accounting of purchases and actual payments, the foreign exchange rate at which the purchase is recorded in the books of accounts may vary with the foreign exchange rate at which the payment is made, thereby benefiting or affecting us, depending on the appreciation or depreciation of Rupee.

As of March 31, 2018 and December 31, 2018, unhedged foreign exchange exposure on consolidated basis aggregated to ₹ 757.39 million and ₹ 316.42 million respectively. We may, therefore, be exposed to risks arising from exchange rate fluctuations, suffer losses on account of foreign currency fluctuations for our raw material procurement and we may not be able to pass on all losses on account of foreign currency fluctuations to our customers. As on date of this Red Herring Prospectus, we do not have any hedging policy to mitigate the losses on account of foreign currency fluctuations. There is no guarantee that we may be able to manage our foreign currency risk effectively or mitigate exchange exposures, at all times and our inability may harm our results of operations and cause our results to fluctuate and/or decline.

27. Some of our Group Entities have incurred losses in the last three financial years.

Certain Group Entities have incurred losses in the last Fiscal. The profit/ (loss) figures for the preceding three financial years of such Group Entities are as follows:

(₹ in million)

| Name of loss making Group Entities | Profit/(Loss) after tax for the Fiscal | | |
|---|--|--------|--------|
| | 2018 | 2017 | 2016 |
| K.P.R. Infraprojects Private Limited | (1.38) | (4.36) | (6.92) |
| K.P.R. Universal Holdings Private Limited | (0.06) | (0.43) | (0.54) |
| Adithya Vardhana Seeds Private Limited | (0.05) | (0.05) | = |
| K.P.R. India Private Limited | (1.35) | (6.51) | (2.14) |
| Surya Jyothi Seeds India Private Limited | (3.75) | (4.24) | 0.04 |

We cannot assure that our Group Entities will not incur losses in the future. For further details of our Group Entities, see paragraph "Our Group Entities" under chapter titled "Our Promoters, Promoter Group and Group Entities" on page 237 of this Red Herring Prospectus.

28. We have unsecured loans that may be recalled by the lenders at any time and we may not have adequate fund flows to make timely payments or at all.

We have availed unsecured loans which may be recalled by the lenders at any time. As of December 31, 2018, we have availed unsecured loans amounting to ₹ 69.49 million including ₹ 11.96 million from our Promoter,

Venkata Mukunda Reddy Karri. The rate of interest on these loans are 12% per annum. Further, as on December 31, 2018, we have advanced interest free loans of ₹ 22.44 million to Surya Jyothi Seeds Private Limited. In the event that any lender seeks a repayment of any such loan, we would need to find alternative sources of financing, which may not be available on commercially reasonable terms, or at all. As a result, any such demand may materially and adversely affect our cash flows and results of operations. For further details of unsecured loans, please see the chapter titled "Financial Statements" on page 256 of this Red Herring Prospectus.

29. Our Company's inability to maintain or obtain satisfactory credit ratings in any future periods, or any future downgrading in our Company's credit ratings may have an adverse effect on our business, results of operation and financial condition.

For the year 2016 the Company had approached and appointed ICRA Limited to assign a credit rating to the Company, wherein, ICRA Limited, *vide* its letter dated January 21, 2016 issued a credit rating of 'ICRA BBB/ outlook: stable' for the Company's long-term borrowings and 'CRISIL A3+' for the Company's short-term borrowings.

For the year 2017 the Company had approached and appointed CRISIL Limited to assign a credit rating to the Company, wherein, CRISIL Limited vide its letter dated April 13, 2017 issued a credit rating of 'CRISIL BBB/ stable' for the Company's long-term borrowings and 'CRISIL A3+' for the Company's short-term borrowings.

However, in-spite of the Company not approaching and appointing ICRA Limited for the credit rating in the year 2017, ICRA Limited has *suo motto* issued a credit rating for the Company vide their letter dated April 28, 2017, wherein they have assigned a credit rating of 'ICRA BBB-/ outlook: stable' for the Company's long-term borrowings and 'CRISIL A3' for the Company's short-term borrowings. Further, CRISIL Limited vide its letter dated June 26, 2018 issued a credit rating of 'CRISIL BB+/ stable' (downgraded from 'CRISIL BBB/ stable') for the Company's long-term borrowings and 'CRISIL A4+' (downgraded from 'CRISIL A3+) for the Company's short-term borrowings. Consequent to which, CRISIL also downgraded the rating of our Subsidiary, Sri Sai Swarupa Seeds Private Limited from CRISIL BB/Stable to CRISIL BB-/Stable. Subsequently, the said rating of our Subsidiary was withdrawn by CRISIL at the request of our Subsidiary.

Hence, based on the above, there can be no assurances that in the future certain rating agencies will not suo motto assign a rating to our Company. Further, there can also be no assurances that we will be able to maintain or obtain satisfactory credit ratings in any future periods. Further, any future downgrading in our credit ratings may have an adverse effect on our ability to borrow funds and consequently on our business, results of operation and financial condition.

30. There are entities in India with a name similar to ours that are unrelated to our Company and our group. Any failure to differentiate between our Company and other unrelated entities may have an adverse effect on our business, results of operations and financial condition.

Our Company is a part of the K.P.R. group based in the East Godavari district of Andhra Pradesh. The group has interests in agri-inputs, chemicals, rice mills and poultries. Potential investors should note that presently there are other entities which are unrelated to us and to our group in India with their corporate names having initials such as 'K.P.R.', 'KPR', etc. and hence bearing a similarity to our name. The use of the letters "KPR" or "K.P.R." in corporate and trading names of such unrelated entities who also have the right to use those letters in their names can lead to confusion amongst potential investors. Therefore, if such unrelated entities with a similar corporate and trading name as ours experience any negative publicity or reputational loss, it could have an adverse effect on our business and vice versa they can be affected from us as well. Investors are advised to conduct their diligence in identifying our Company and our Group Entities correctly.

31. Our business is dependent on our manufacturing facilities and we are subject to certain risks in our manufacturing process. A shutdown or significant disruption at any of our manufacturing facilities may adversely affect our production schedules, costs, sales and ability to meet customer demand which could have a material adverse effect on our business growth and prospects, financial condition and results of operations.

We presently operate manufacturing facilities viz one each at Balabhadrapuram and Biccavolu in East Godavari district of Andhra Pradesh, one in Koppal district, Karnataka and our seed processing unit located in Warangal district, Telangana which is operated under our wholly-owned subsidiary Sri Sai Swarupa Seeds Private

Limited. Our business involves manufacturing processes of chemicals that can be dangerous to our employees. We are into manufacturing of sulphuric acid and other sulphuric acid based chemicals like DMS, LABSA and oleum which involve complex manufacturing processes that can be dangerous to our employees. Although, we strive to employ safety procedures in the operation of our manufacturing facilities, there is a risk that an accident may occur in our manufacturing facilities. Although we employ safety procedures in the operation of our facilities and maintain what we believe to be adequate insurance, there is a risk that an accident or death may occur in one of our facilities. An accident may result in destruction of property or equipment, environmental damage, manufacturing or delivery delays, or may lead to suspension of our operations and/or imposition of liabilities. Any such accident may result in litigations, the outcome of which is difficult to assess or quantify, and the cost to defend litigations can be significant. As a result, the costs to defend any action or the potential liability resulting from any such accident or death or arising out of any other litigations, and any negative publicity associated therewith, may have a negative effect on our business, financial condition, results of operations and prospects. In preceding five years, our Company has paid aggregating to ₹ 0.80 million as workmen compensation with respect to work related injury at our manufacturing facilities.

Further, if operations at our manufacturing facilities were to be disrupted as a result of any significant workplace accident, equipment failure, natural disaster, power outage, fire, explosion, adverse weather conditions, labor dispute, obsolescence or other reasons, our financial performance may be adversely affected as a result of our inability to meet customer demand or committed delivery schedules for our products. Interruptions in production may also increase our costs and reduce our sales, and may require us to make substantial capital expenditures to remedy the situation or to defend litigations that we may become involved in as a result, which may negatively affect our profitability, business, financial condition, results of operations and prospects.

32. The loss, shutdown or slowdown of operations at any of our manufacturing facilities or underutilization of our manufacturing capacities may have a material adverse effect on our results of operations.

Our Company operates from three manufacturing facilities owned by our Company and one seed processing unit operated by our wholly-owned subsidiary Sri Sai Swarupa Seeds Private Limited for manufacturing of our products. Our manufacturing facilities and the processing unit of our Subsidiary are subject to various operating risks, including the breakdown or failure of equipment, performance below expected levels of output or efficiency, facility obsolescence or disrepair, labour disputes, natural disasters and industrial accidents.

Although, we take precautions to minimize the risk of any significant operational issues at our manufacturing facilities, the occurrence of any of these risks could adversely affect our operations by causing production at one or more of our facilities to cease or slow down.

Further, we operate three manufacturing facilities *viz* one each at Balabhadrapuram and Biccavolu in East Godavari district of Andhra Pradesh and one in Koppal district, Karnataka. Presently, our manufacturing facilities are not operating at optimum capacity utilisation. During Fiscal 2018, our capacity utilization for manufacturing of crop protection, crop nutrients, veterinary feed supplements, and chemicals were at 56.54%, 24.11%, 98.90%, and 33.84%, respectively, of the installed capacity of each segments at our manufacturing facilities. While we seek to increase the capacity utilisation levels, there can be no assurance that demand for our products will grow at the expected rates. Further, if we are unable to garner adequate demand for our products and / or arrange the required funding means for increasing our manufacturing levels, it may have an adverse impact on our business prospects, financial condition and results of operations. Further, we cannot assure you that the capacity utilisation will not further decrease from the current utilisation levels, which may further increase the cost of production in the future, as maintenance costs increase for our plant and machinery. Additionally, if we are unable to pass on this additional cost to our customers, our gross margins could decline and our revenue, results of operations and financial condition would be adversely affected.

33. Information relating to the historical utilized capacity of our processing facilities included in this RHP is based on various assumptions and estimates and future production and capacity may vary.

Information relating to the historical utilized capacity of our processing facilities included in this RHP is based on various assumptions and estimates of our management, including proposed operations, assumptions relating to availability and quality of raw materials and assumptions relating to potential utilisation levels and operational efficiencies. Actual production levels and rates may differ significantly from the estimated production capacities or historical estimated capacity information of our facilities. Undue reliance should therefore not be placed on our historical capacity information for our existing facilities included in this Red Herring Prospectus.

34. Our Company has, in the past, delayed payments of statutory dues (tax deducted at source, provident fund, professional tax, value added tax and service tax. Any concerned regulatory authority or department may take appropriate remedial action against our Company for such delays.

Our Company has, in the past, delayed payments of statutory dues, tax deducted at source, provident fund, professional tax, value added tax, and service tax. Details of the delays by our Company for the Fiscal 2018 are as follows:

| S. No. | Tax Particulars | Average period of delay (in days) |
|--------|-------------------------------------|-----------------------------------|
| | | For Fiscal 2018 |
| 1 | Income Tax (Tax Deducted at Source) | 14 |
| 2 | Provident Fund | 5 |
| 3 | Employees State Insurance | 3 |
| 4 | Professional Tax | 1 |
| 5 | Value Added Tax | - |
| 6 | Goods and Service Tax ("GST") | 7 |

Any concerned regulatory authority or department may take appropriate remedial action against our Company pursuant to such delays. There is no assurance that our Company will not make such delays in the payment of such statutory dues in the future and such delays, if any, may be construed as a default of our Company and concerned regulatory authority or department may take appropriate remedial action against our Company.

35. We require certain approvals and licenses in the ordinary course of business and are required to comply with certain rules and regulations to operate our business, and the failure to obtain, retain and renew such approvals and licences or comply with such rules and regulations, and the failure to obtain or retain them in a timely manner or at all may adversely affect our operations.

We require several statutory and regulatory permits, licenses and approvals to operate our business. Many of these approvals are granted for fixed period of time and need renewal from time to time. Non-renewal of the said permits and licenses would adversely affect our Company's operations, thereby having a material adverse effect on our business, results of operations and financial condition. There can be no assurance that the relevant authorities will issue any of such permits or approvals in the time-frame anticipated by us or at all. Further, some of our permits, licenses and approvals are subject to several conditions and we cannot provide any assurance that we will be able to continuously meet such conditions or be able to comply with such conditions, which may lead to the cancellation, revocation or suspension of relevant permits, licenses or approvals. Any failure by us to apply in time, to renew, maintain or obtain the required permits, licenses or approvals, or the cancellation, suspension or revocation of any of the permits, licenses or approvals may result in the interruption of our operations and may have a material adverse effect on the business. If we fail to comply with all applicable regulations or if the regulations governing our business change, we may incur increased costs, be subject to penalties or suffer a disruption in our business activities, any of which could adversely affect our results of operations. For details of specific licenses/approvals/registrations/consents which have been applied for and yet to be received, the ones that are pending renewal and which are required but not yet applied for, please refer to the chapter titled "Government and Other Approvals" on page 449 of this Red Herring Prospectus.

Further, the Ministry of Agriculture and Farmers Welfare, Government of India, in exercise of its power has notified the Insecticides (Amendment) Rules, 2019 on January 1, 2019 stating that companies holding a valid license to sell, stock, exhibit for sale or distribute insecticides, as on the date of the notification, shall employ a person holding notified qualifications, and such compliance shall be made within a period of 2 years from the date of the said notification.

36. Our sales and profitability could be harmed if we are unable to maintain and further build our brands.

We believe that our future success will be partially influenced by development of the brands under which we market our products, and our ability to communicate effectively about our products to our distributors and farmers through consistent and focused marketing messages. A number of factors, including adverse publicity regarding our brand ambassadors and unsuccessful product introductions, may have a negative effect on our reputation and erode our brand image.

Insufficient investments in marketing and brand building could also erode or impede the development of our

brands. Although we have expended, and expect to continue to expend resources on establishing and maintaining our brands, no assurance can be given that our brands will be effective in attracting and growing our customer base or that such efforts will be successful and cost-effective. Any impairment of our reputation or erosion of our brand or failure to optimize our brand in the marketing of our products could have a material adverse effect on our capacity to retain our current customers and attract new customers and therefore on our sales and profitability.

37. Currently, our operations and revenues are primarily concentrated in the southern regions of India and the inability to retain and grow our business in these regions and also growth in other regions/geographical areas of India may have an adverse effect on our business and prospects.

Currently, our operations and revenues are primarily concentrated in the southern regions of India, mainly in Andhra Pradesh, Telangana and Karnataka. Further, all of our manufacturing facilities are located in southern India. While our strategic objectives include geographical expansion across various states in India, in the event of a significant drop in our sales from the southern regions of India, our business, financial condition, results of operations and prospects may be adversely affected.

38. Our business is primarily dependent upon a continuing relationship with dealers/distributors for sales of our products. Any reduction or interruption in the business of these dealers/distributors, or a substantial decrease in ordersplaced by these dealers/distributors may have an adverse impact on the revenues and operations of our Company. Further, we do not have any long-term or exclusive arrangements with dealers or distributors for selling our products.

We are primarily dependent on dealers/ distributors for our business. We have over the years developed a network of distributors and dealers across India. As at December 31, 2018, our distribution network included approximately 8,000 dealers/ distributors with a pan-India presence. Further, as at December 31, 2018, we have also established 11 depots, across various states in India and also avail services of clearing and forwarding agents, for effective storage and distribution of our products. We intend to grow our business by adding new distributors both in existing as well as in new markets.

Due to the seasonal nature of our business, we do not enter into any long term contracts for the sale of our products. There is no assurance that we will be able to maintain the same levels of business from our existing dealers/distributors or that we will be able to replace our dealers/ distributor base in a timely manner or at all in the event our existing dealers/ distributors do not continue to purchase the products of our Company. The loss of or interruption of work by, a significant number of dealers may have an adverse effect on our revenues and operations.

While we believe that our relationship with these parties has been satisfactory, there are no long-term or exclusive arrangements that we have entered into with our dealers and distributors, and there is no assurance that they will not place orders with other manufacturers. In addition, our dealers and distributors could change their business practices or seek to modify the contractual terms which we have previously entered into with them, including in relation to their payment terms. Further, the dealers and distributors engaged by our Company are responsible for assessing the demand for our products in the market pursuant to their interaction with retailers and consumers, and placing orders with us subsequently. We use this information as one of the factors in our forecasting process to plan future production and sales levels, which in turn influences our financial forecasts. If we do not receive this information on a timely and accurate basis, our results of operations and financial condition may be adversely impacted. In the event our dealers and distributors are unable to accurately predict the demand for our products or if they experience delays in placing orders with us or if they do not effectively market our products or market the products of our competitors instead, there could be a material adverse effect on our business forecast, business growth and prospects, financial condition and results of operations.

In addition, our dealers and distributors could change their business practices, such as inventory levels or line of businesses. The inability of our dealers/distributors to meet our payment schedules or unexpected changes in inventory levels or other practices by our dealers/distributors could negatively impact our business, operating cash flows and financial condition. Our inability to maintain our existing distribution network of dealers and distributors or to expand it proportionately with the proposed increase in our manufacturing facilities/capacities, could have a material adverse effect on our sales, business growth and prospects, results of operation and financial condition.

39. We have experienced fluctuating operations / operating revenues and results thereof. If we continue to experience such fluctuations, we may face difficulties in executing our growth strategywhich may affect our business prospects and financials.

We have experienced fluctuating operations, due to a variety of reasons includingweather condition/monsoon in India, failure to introduce new products, increased price competition, non-availability of raw materials, non-availability of subsidy by the Government of India, increase in operating costs, foreign exchange rate, restricted distribution network, lack of management availability or a general slowdown in the economy. Failure to sustain our growth in the future may have an adverse effect on our business, results of operations and financial condition.

We believe that our strategies will place significant demands on our management and other resources and will require us to continue developing and improving operational, financial and other internal controls. We cannot assure that our future performance or growth strategy will be successful. We may face difficulties in executing our strategy in a timely manner or at all which may have an adverse effect on our business and financial condition.

40. Pests may develop immunity to our products in the long term, which may adversely affect our business and results of operation.

Over a long period of time pests develop immunity to the insecticides used and consequently, towards certain of our products. Further, we may be required to modify the chemical formula of our products and/or develop new products, which may not be as effective against pests, or may require investment in research and development. Any inability to launch new products to overcome such immunity may adversely affect our business and results of operation.

41. Our failure to identify and understand evolving industry trends and preferences and develop new products to meet our customers' demands may adversely affect our business. If we are unable to successfully launch our proposed products on account of any delay in or refusal of registration or for any other reason, we may lose out on the market opportunities and/or may fail to recover the costs incurred towards registration and other pre-launch activities.

As a part of our growth strategy, we propose to launch new agri products from time to time based on evolving industry trends and demands of our customers. Our ability to anticipate changes in agro input industry and regulatory standards and to successfully develop and introduce new and enhanced products on a timely basis is a significant factor in our ability to remain competitive. With respect to any new proposed agri input product, our Company invests time and money *inter alia* on the registration procedures and fees, data generation, trials, various brand building and pre-launch marketing activities. The launch of a product depends upon our ability to obtain registration of the product in a timely manner or at all as well as on other factors. The process for registering any new product is expensive and time consuming. The submission of an application for registration to the relevant regulatory authority does not guarantee that registration will be granted. Accordingly, if we are unable to obtain the necessary regulatory registration / approvals for our products or successfully launch our product in a timely manner or at all, we may not be able to recover the costs incurred towards registration and pre-launch activities in connection with such product. Further, in such a case we may miss out on the market opportunity with respect to such new products, which could adversely affect our growth, profitability, financial condition and market position.

42. Our success depends on our senior management and our ability to retain and attract technical personnel and various other professionals. If we are not able to retain them or recruit additional qualified personnel, we may not be able to successfully develop our business. Further, our results of operations could be adversely affected by strikes, work stoppages or increased wage demands by our employees.

Our experienced Executive Directors and Key Managerial Personnel have had significant contribution to the growth of our business, and our future success is dependent on the continued service of our senior management team. We are assisted by various technical personnel and experienced professionals skilled in several fields including management, product engineering, sales, IT and finance, for all our functions. We benefit from their experience and the loss of their association with us may significantly delay or prevent the development of our business. Competition among agrochemical companies for qualified professionals is intense and the ability to retain or associate with qualified individuals is critical to our success. Furthermore, as we expect to continue to expand our operations, we will need to continue to attract and retain such professionals. Further, as on the date

of this Red Herring Prospectus, we do not have key-man insurance policies for any of our Executive Directors and Key Managerial Personnel. In the event we are not able to attract and retain talented employees, as required for conducting our business, or we experience high attrition levels which are largely out of our control, or if we are unable to motivate and retain existing employees, our business, financial condition and operations may be adversely affected.

Further, our manufacturing activities are labour intensive, require our management to undertake significant labour interface, and expose us to the risk of industrial action. Currently, in our facilities (where we do not have any recognized trade unions), we have maintained a generally positive working environment. Although we have not faced work stoppages in the past, we cannot ensure that we will not be subject to work stoppages, strikes or other types of conflicts with our employees or contract workers in the future. Further, we cannot ensure that our employees will not unionize in the future. Any such event, at our current facilities or at any new facilities that we may commission or acquire in the future, may adversely affect our ability to operate our business and serve our customers, which may adversely impact our business and financial condition.

43. We have entered into and may in the future enter into related party transactions and there is no assurance that our future related party transactions would be on terms favourable to us when compared to similar transactions with unrelated or third parties.

We have in the past entered into transactions with related parties including purchase and sale of transactions. We have also accepted certain loans and advances from our Promoters and certain Group Entities and certain members of our Promoter Group in the preceding five fiscal years. For the Fiscal 2014, 2015, 2016, 2017 and 2018 and nine months ended December 31, 2018, the aggregate amount of related party outstanding on consolidated basis is as under:

(₹ in million)

| | | | For the Year/Period Ended | | | | | | |
|--|--------------------------------|---------------------|---------------------------|-------------------|-------------------|--|--|--|--|
| Particulars | Individual/ Entity | December 31, 2018 | March 31, 2018 | March 31, 2017 | March 31, 2016 | | | | |
| Purchases | | | | | | | | | |
| KPR India Private Limited | Entity | - | (0.04) | 5.50 | 1.37 | | | | |
| Sale of Goods | | | | | | | | | |
| Sri Lakshmi Egg Farming Private Limited | Entity | - | 3.66 | 9.37 | 1.23 | | | | |
| KPR India Private Limited | Entity | - | 0.04 | 13.73 | 1.18 | | | | |
| Rent Paid/ (Received) | | | | | | | | | |
| Aravind Seeds Private Limited | Entity | 0.36 | 0.48 | 0.48 | 0.48 | | | | |
| Surya Jyothi Seeds (India) Pvt Ltd | Entity | 0.72 | 0.96 | 0.96 | 0.96 | | | | |
| Amount Paid towards expen | ses | | | | | | | | |
| Cresco Technology LLP (Formerly known as Cresco Technology | | | | | | | | | |
| Private Limited) | Entity | - | - | - | 0.08 | | | | |
| Surya Jyothi Seeds (India) Pvt Ltd | Entity | - | 4.32 | 6.31 | | | | | |
| Advances Taken | | | | | | | | | |
| KPR India Private Limited | Entity | - | - | 7.28 | 1.16 | | | | |
| Kovvuri Raja Sekhar Reddy | Individual | | 1.55 | | | | | | |
| Amount received against sale | e of investments of M/s. K.P.R | . Industries (India | a) Limited | | | | | | |
| Kovvuri Papa Reddy | Individual | - | 24.17 | - | - | | | | |
| Karri Venkata Mukunda Reddy | Individual | - | 24.75 | - | - | | | | |
| Kovvuri Raja Sekhar Reddy | Individual | _ | 3.17 | _ | - | | | | |
| K.P.R. Universal Holding | Entity | - | 32.01 | - | - | | | | |

| | | For the Year/Period Ended | | | | | |
|---|-------------------------------------|---|-------------------|-------------------|-------------------|--|--|
| Particulars | Individual/ Entity | December 31, 2018 | March 31, 2018 | March 31, 2017 | March 31, 2016 | | |
| Pvt Ltd | | | | | | | |
| | of investments of M/s. K.P.R. Ind | ustries (India) l | Limited | | | | |
| Kovvuri Raja Sekhar Reddy | Individual | _ | 21.29 | - | - | | |
| Advances Repaid | | • | | | | | |
| | | | | | | | |
| K.P.R Universal Holdings Private Limited | Entity | - | - | - | 29.95 | | |
| Cresco Technology LLP | Entity | - | - | 152.76 | 199.91 | | |
| Interest Paid | | | | | | | |
| Kovvuri Rajasekhar Reddy | Individual | - | 2.29 | - | - | | |
| Karri Venkata Mukunda Reddy | Individual | 0.09 | - | - | _ | | |
| Royalty Paid | | | | | | | |
| K.P.R. Foundation | Entity | 2.31 | 2.86 | 2.78 | 1.43 | | |
| Remuneration | Zintey | | 2.00 | 2.70 | 11.0 | | |
| Kovvuri Papa Reddy | Individual | 4.50 | 5.40 | 4.80 | 4.80 | | |
| Karri Venkata Mukunda Reddy | Individual | 4.50 | 5.40 | 4.80 | 4.80 | | |
| Kovvuri Raja Sekhar Reddy | Individual | 4.50 | 5.40 | 4.80 | 4.80 | | |
| Loans Repaid | marviduai | 4.50 | 3.40 | 4.00 | 4.00 | | |
| Kovvuri Papa Reddy | Individual | | | | 6.86 | | |
| Karri Venkata Mukunda Reddy | | - | - | <u>-</u> _ | 6.81 | | |
| Kovvuri Raja Sekhar | Individual | - | - | - | | | |
| Reddy | Individual | - | - | - | (0.44) | | |
| Funds Borrowed Karri Venkata Mukunda | | | | | | | |
| Reddy | Individual | 11.88 | - | - | - | | |
| Kovvuri Raja Sekhar Reddy | Individual | - | - | 19.00 | - | | |
| Expenses paid on behalf of | the Company | 1 | | | | | |
| Kovvuri Raja Sekhar Reddy | Individual | _ | - | - | - | | |
| Advances paid by Compan | y | | | | | | |
| Surya Jyothi Seeds (India) | Entity | 14.11 | 4.22 | 6.31 | 0.20 | | |
| Pvt Ltd | | 14.11 | 4.32 | 0.31 | 0.30 | | |
| Outstanding Balances as at Aravind Seeds Private | | 1 | | | | | |
| Limited | Entity | • | 2.11 | . | 27.22 | | |
| Surya Jyothi Seeds (India) | Amount Receivable/(Payable) | 3.91 | 3.14 | 2.79 | 37.23 | | |
| Pvt Ltd | Entity | 22.44 | 0.07 | 7.60 | 0.24 | | |
| K.P.R Industries (India) | Amount Receivable/(Payable) | 22.44 | 9.05 | 5.68 | 0.34 | | |
| Limited | Entity | | | 10-1- | 40 | | |
| | Equity Subscribed | - | - | 105.39 | 105.39 | | |
| K.P.R Power Limited | Entity | | | | | | |
| Cresco Technology LLP | Amount Receivable/(Payable) Entity | - | - | | - | | |
| (Formerly known as Cresco Technology | Amount Receivable/(Payable) | - | - | - | (152.76) | | |

| | | | For the Year/ | Period Ended | |
|--|--|-------------------|-------------------|-------------------|-------------------|
| Particulars | Individual/ Entity | December 31, 2018 | March 31, 2018 | March 31, 2017 | March 31, 2016 |
| Private Limited) | Private Limited) | | | | |
| | Entity | | | | |
| Sri Lakshmi Egg Farming Private Limited | Amount Receivable/(Payable) for Purchase, Sales & Expenses | - | 0.98 | (2.12) | 0.81 |
| K.P.R Foundation | Entity | | | | |
| TC.1 .TC 1 oundation | Amount Receivable/(Payable) | (8.82) | (6.64) | (4.07) | (1.43) |
| | Entity | | | | |
| KPR India Private Limited | Amount Receivable/(Payable) for Purchase, Sales & Expenses | - | 0.99 | 0.94 | (0.00) |
| Kovvuri Papa Reddy | Individual | | | | |
| Kovvuii i apa Keddy | Amount Payable | 1.48 | 2.19 | - | - |
| Karri Venkata Mukunda | Individual | | | | |
| Reddy | Amount Payable | 0.07 | 2.26 | (0.05) | 0.57 |
| | Unsecured Loan Payable | 11.96 | - | - | - |
| Kovvuri Raja Sekhar | Individual | | | | |
| Reddy | Amount Payable | 0.25 | 5.37 | 1.06 | 3.97 |
| | Unsecured Loan Payable | - | - | 19.00 | - |

For further details, please refer to the chapter titled "Related Party Transactions" on page 254 of this Red Herring Prospectus.

While we believe that all related party transactions entered into are legitimate business transactions conducted on an arms' length basis, there can be no assurance that it could not have achieved more favourable terms if such transactions had not been entered into with related parties. Furthermore, it is likely that we will continue to enter into related party transactions in the future. There can be no assurance that such transactions, individually or in the aggregate, will not have an adverse effect on our business, prospects, results of operations and financial condition, including because of potential conflicts of interest or otherwise. In addition, our business and growth prospects may decline if we cannot benefit from our relationships with them in the future.

44. Our Company has experienced negative cash flows in some prior periods and may do so in the future, which could have a material adverse effect on our business, prospects, financial condition, cash flows and results of operations.

Our Company has experienced negative net cash flows (on consolidated basis) in some previous periods, the details of which are provided below:

(₹ in million)

| Particulars | | | For Fiscals | | |
|---|---------|---------|-------------|--------|----------|
| | 2018 | 2017 | 2016 | 2015 | 2014 |
| Net cash flows generated from/ (used in) operating activities | 303.61 | 769.33 | 1,177.56 | 721.35 | 797.85 |
| Net increase / (decrease) in cash and cash equivalents | (13.25) | (28.05) | 2.40 | 8.25 | (191.13) |

For details on the cash flows for the last five Fiscals, please refer to the chapter titled "Financial Statements" on page 256 of this Red Herring Prospectus. We may incur negative cash flows in the future which may have a material adverse effect on our business, prospects, results of operations and financial condition.

45. Our agreements with various lenders for financial arrangements contain restrictive covenants for certain activities and if we are unable to get their approval, it might restrict our scope of activities and impede

our growth plans.

We have entered into agreements for short term and long term borrowings with certain lenders. These borrowings include secured fund based and non-fund based facilities. These agreements include restrictive covenants which mandate certain restrictions in terms of our business operations such as change in capital structure, formulation of any scheme of amalgamation or reconstruction, declaring dividends, further expansion of business, which require our Company to obtain prior approval of the lenders for any of the above activities. We cannot assure that our lenders will provide us with these approvals in the future. For details of these restrictive covenants, please refer to chapter titled "Financial Indebtedness" on page 429 of this Red Herring Prospectus.

A default under one of these financing agreements may also result in cross-defaults under other financing agreements and result in the outstanding amounts under such financing agreements becoming due and payable immediately. Defaults under one or more of our Company's financing agreements may limit our flexibility in operating our business, which could have an adverse effect on our cash flows, results of operations and financial condition. We believe that our relationships with our lenders are good, and we have in the past obtained consents from them to undertake various actions and have informed them of our corporate activities from time to time. Compliance with the various terms of such financing arrangements, however, is subject to interpretation and there can be no assurance that we have requested or received all relevant consents from our lenders as contemplated under our financing arrangements. It may be possible for a lender to assert that we have not complied with all applicable terms under our existing financing documents. Further we cannot assure that we will have adequate funds at all times to repay these credit facilities and may also be subject to demands for the payment of penal interest.

46. We have not entered into any arrangements for alternate source of raising the funds. Any shortfall in raising/meeting the same could adversely affect our growth plans, operations and financial performance.

Our Company has not entered into any arrangement for alternate source of funding and hence any failure or delay on our part to mobilize the required resources or any shortfall in the Issue proceeds can adversely affect our growth plan and profitability. The delay/ shortfall in receiving these proceeds could result in delay in implementing the project and may require us to borrow the funds on unfavourable terms, both of which scenarios may affect the business operation and financial performance of our Company.

47. Our Company is also dependent on contract labour at our manufacturing units. If we are unable to continue to hire skilled contract labour, the quality of our products being manufactured in our units can get affected.

Our operations are significantly dependent on access to a large pool of contract labour for our manufacturing units. The number of contract labourers employed by us varies from time to time based on the nature and extent of work we are involved in. Our dependence on such contract labour may result in significant risks for our operations, relating to the availability and skill of such contract labourers, as well as contingencies affecting availability of such contract labour during peak periods. There can be no assurance that we will have adequate access to skilled workmen at reasonable rates. As a result, we may be required to incur additional costs to ensure timely execution of order of our products in a timely manner in peak season.

Our Company appoints independent contractors who in turn engage on-site contract labourers for carrying out the manufacturing process. Although our Company does not engage these labourers directly, we may be held responsible for any wage payments to be made to such labourers in the event of default by such independent contractors. Any requirement to fund their wage requirements may have an adverse impact on our results of operations and financial condition. In addition, under the Contract Labour (Regulation and Abolition) Act, 1970, as amended, we may be required to absorb a number of such contract labourers as permanent workmen. Thus, any such order from a regulatory body or court may have an adverse effect on our business, results of operations and financial condition.

Also, on an application made by contract labourers, an Industrial court or Tribunal may direct that the contract labourers are required to be regularized or absorbed by our Company. Further, the State Government may prohibit employment of contract labour. If either of the above should occur, we may be required to induct such labourers on our payroll, as employees which may result in increased expenses. Further, even though we have obtained all necessary approvals as required under the statutes there can be no assurance that we may continue to hold such permits, licenses or approvals in the time-frame anticipated by it or at all. Such non-issuance or

non-renewal may result in the interruption of our operations and may have a material adverse effect on our business, financial condition and future results of operations.

48. Our inability to procure and/or maintain adequate insurance cover in connection with our business may adversely affect our operations and profitability.

Our operations are subject to inherent risks and hazards which may adversely impact our profitability, such as breakdown, malfunctions, sub-standard performance or failures of manufacturing equipment, fire, loss-in-transit for our products, accidents and natural disasters. At present our insurance policies provide for coverage against risk including loss of money, fire, damage, worker welfare, etc. however, there can be no assurance that any claim under the insurance policies maintained by us will be honoured fully or in part or on time.

While we believe we maintain insurance coverage in amounts consistent with industry norms, there can be no assurance that our insurance policies will be adequate to cover all risks or the losses in respect of which the insurance had been availed. If we suffer a significant uninsured loss or if insurance claim in respect of the subject-matter of insurance is not accepted or any insured loss suffered by us significantly exceeds our insurance coverage, our business, financial condition and results of operations may be materially and adversely affected. We are currently not covered by insurance for any product liability claims and hence any such liability could have an adverse impact on our results of operations. Further, there is no assurance that the insurance premium payable by us will be commercially viable or justifiable.

49. We may not be able to sell our inventories through our existing distribution network or Kisan Seva Kendras and such inventory may be subject to mark downs which may impact our results of operations and financial conditions.

Since our products are based on seasons, our Company faces the risk of not being able to sell its inventory through the existing distribution network or Kisan Seva Kendras and such unsold inventory, including return of stock from its trade partners may be subject to mark downs and inventory being sold by our Company at heavily discounted rates. In case we sell any of our products at a lower price than the rates normally charged, it may impact our results of operations and financial conditions.

50. Our failure to accurately forecast demand or any cancellation of orders, could result in higher inventory, which could adversely affect our operations and profitability.

We maintain an inventory of products as well as raw materials in our manufacturing facilities based on demand trends to meet seasonal demand. We monitor such inventory levels based on our own projections of future demand. In the past, we have experienced high levels of inventory of \gtrless 2,927.96 million and \gtrless 3,237.92 million as on March 31, 2018 and March 31, 2017 respectively (on consolidated basis), to meet seasonal demand.

The volume and timing of sales to our distributors and customers may vary due to variation in demand for our products, external factors including inclement weather conditions, drought, and macroeconomic factors affecting the economy in general and our customers in particular. Our inability to forecast the level of customer demand for our products and process innovation as well as inability to accurately schedule our raw material purchases and production and manage our inventory may adversely affect our business and cash flows from operations. If we are unable to appropriately estimate the demand for our products and raw materials for any reason, it could result in surplus of inventory levels, if any, of these factors materialize, it could have an adverse effect on our operations and profitability.

51. Availability and cost of raw materials, power and fuel may adversely affect our business, financial condition, results of operations and prospects.

Our business, financial condition, results of operations and prospects are significantly impacted by the availability and cost of raw materials, particularly agrochemicals, rock phosphate, sulphur, power and fuel. While we are not significantly dependent on any single raw material supplier, raw material supply and pricing can be volatile due to a number of factors beyond our control, including global demand and supply, general economic and political conditions, transportation and labour costs, labour unrest, natural disasters, competition, import duties, tariffs and currency exchange rates, and there are uncertainties inherent in estimating such variables, regardless of the methodologies and assumptions that we may use. This volatility in commodity prices can significantly affect our raw material costs.

Further, we depend on a steady supply of power for our manufacturing operations for which we primarily rely on the state grids. India suffers from significant energy shortages and power outages, particularly during the summer months, which has resulted in increased power costs in recent years. In the event of unavailability of constant power supply, we will be dependent on our backup power supply, which may not be adequate to operate our facilities at full capacity. Further, the cost of backup power may increase in the event of such unavailability of power.

To the extent that we are unable to secure adequate supplies of raw materials and power on commercially reasonable terms or to pass on price increases to our customers, our profitability may be impaired.

52. Some agreements entered into by our Company with various parties are not adequately stamped. The said agreements may not be admissible as evidence in a court of law, until the relevant stamp duties are paid and the relevant registration, if required, is done.

Some of the leave and license and lease deeds/agreements entered into by our Company with various parties for our leasehold properties are not adequately stamped. The potential consequence of this could be that the said agreements may not be admissible as evidence in a court of law, until the relevant stamp duties are paid, if required, and the required registration is done. As on the date of this Red Herring Prospectus, our Company has not initiated / been party to any litigations in this regard. Any claim or adverse order / finding in connection with these agreements could adversely affect the operations of our Company. In case disputes arise in respect of the same which require us to approach judicial or alternative dispute resolution fora, the costs of dispute resolution could be extremely or prohibitively high.

53. A portion of the proceeds from this Issue will not be available to us.

This Issue includes an Offer for Sale of Equity Shares by the Selling Shareholders. Certain Promoter Group individuals are the Selling Shareholders and will receive proceeds from the Issue for up to 12,000,000 Equity Shares to be offered by them in the Issue. Accordingly, the proceeds from the Offer for Sale will be remitted to the respective Selling Shareholders and our Company will not benefit from such proceeds.

54. Our ability to pay dividends in the future may be affected by any material adverse effect on our future earnings, financial condition or cash flows.

We have paid ₹ 42.73 million and ₹ 42.73 million for the Fiscal 2016 and Fiscal 2015 respectively as dividend to our shareholders. The declaration and payment of dividends depends on a number of factors, including but not limited to our earnings, revenues, profit, general financial condition (including capital position), results of operations, cash flow and overall financial position, capital expenditure, Articles of Association, and other factors.

Our business is working capital intensive and we are required to obtain consents from certain of our lenders prior to the declaration of dividend as per the terms of the agreements executed with them. We may be unable to pay dividends in the near or medium term, and our future dividend policy will depend on our capital requirements and financing arrangements in respect of our operations, financial condition and results of operations. There can be no assurance that our Company will declare dividends in the future. The amounts paid as dividends in the past are not necessarily indicative of our Company's dividend policy or dividend amounts, if any, in the future. For further details, please refer to the chapter titled "Dividend Policy" on page 255, of this Red Herring Prospectus.

55. The Promoters and Promoter Group will continue to exercise control post completion of the Issue and will have considerable influence over the outcome of matters.

Upon completion of this Issue, our Promoters and Promoter Group will continue to own a majority of our Equity Shares, approximately [●] % of our Company's post Issue outstanding Equity Shares. As a result, our Promoters will have the ability to exercise significant influence over all matters requiring shareholders' approval. Accordingly, our Promoters will continue to retain a significant control, including being able to control the composition of our Board of Directors, determine decisions requiring simple or special majority voting of shareholders, relating to any sale of all or substantially all of our assets, timing and distribution of dividends and termination of appointment of our officers, and our other shareholders may be unable to affect the outcome of such voting. There can be no assurance that our Promoters will exercise their rights as shareholders to the benefit and best interests of our Company. Further, such control could delay, defer or prevent a change in

control of our Company, impede a merger, consolidation, takeover or other business combination involving our Company, or discourage a potential acquirer from making a tender offer or otherwise attempting to obtain control of our Company even if it is in our Company's best interest. The interests of our Promoters could conflict with the interests of our other equity shareholders, and the Promoters could make decisions that materially and adversely affect your investment in the Equity Shares.

56. Some of our Promoters and Directors may have interests in us other than reimbursement of expenses incurred or normal remuneration or benefits.

Some of our Promoters and Directors are interested in us to the extent of their shareholding in our Company and the dividend entitlements from it. In addition to the remuneration paid for services and reimbursement of expenses to our Directors for services rendered as our Directors, our Promoters and Directors may also be interested to the extent of any transaction entered into by us with any other company or firm or trust in which they are interested. For example, we have entered into a Trademark License Agreement dated September 24, 2015 with KPR Foundation, a trust in which our Promoters and Directors, Papa Reddy Kovvuri, Venkata Mukunda Reddy Karri and Rajasekhar Reddy Kovvuri are trustees, for use of our corporate logo for a royalty of 0.05% of net sale of our Company per annum.

57. Statutory auditors of our Company have included certain matters in their Annexure to the Auditor's report on other legal and regulatory requirements of our Company's standalone and consolidated financial statements.

Statutory auditors of our Company have included certain matters in Annexure to the Auditor's report on other legal and regulatory requirements of our Company under the Companies (Auditor's Report) Order, 2003, Companies (Auditor's Report) Order, 2015 and Companies (Auditor's Report) Order, 2016, as applicable, which are discussed in our restated standalone and consolidated financial information. Accordingly, investors should read our restated standalone and consolidated financial information mentioned in chapter titled "Financial Statements" on page 256 of this Red Herring Prospectus.

External Risks

58. Economic or other factors that are beyond our control may have an adverse impact on our business, financial condition, results of operations and prospects.

We are incorporated in India, and all of our assets and employees are located in India. As a result, we are dependent on prevailing economic conditions in India and our results of operations are significantly affected by factors influencing the Indian economy. A slowdown in the Indian economy could adversely affect our business, including our ability to grow our assets, the quality of our assets, and our ability to implement our strategy. Factors that may adversely affect the Indian economy, and hence our results of operations, may include:

- any increase in interest rates may adversely impact our access to capital and increase our borrowing costs;
- any downgrade of India's sovereign rating by international credit rating agencies;
- seasonal and cyclical nature of the agricultural industry and unfavourable climatic conditions;
- political instability, resulting from a change in government or in economic and fiscal policies;
- any natural calamities such as earthquakes, tsunamis, floods and droughts;
- any civil unrest, acts of violence, terrorist attacks, regional conflicts or situations; and
- other significant regulatory or economic developments in or affecting India

Any slowdown in the Indian economy or in the growth of the sectors we participate in or future volatility in global commodity prices could adversely affect our borrowers and contractual counterparties. This in turn could adversely affect our business and financial performance and the price of our Equity Shares.

59. The preparation requirement and presentation format of financial statements of our Company subsequent to the listing of its Equity Shares will not be in the same manner and same format as being prepared and presented for this Red Herring Prospectus.

Our historical audited financial statements have been prepared in accordance with the Companies Act and Indian GAAP, while the Restated Financial Statements included in this Red Herring Prospectus are prepared in accordance with the Companies Act, Indian GAAP, Ind AS, SEBI Regulations and the circulars issued by SEBI from time to time. In accordance with the revised roadmap for the implementation of Ind AS (on a voluntary as

well as mandatory basis) for companies other than banking companies, insurance companies and non-banking finance announced by the Ministry of Corporate Affairs, Government of India (the "MCA") through its press release dated January 2, 2015, we have prepared our audited financial statements for Fiscal 2018 in accordance with the Companies Act and Ind AS. Further, if our Equity Shares are listed successfully on the Stock Exchanges, we will be required to prepare and present our annual and interim financial information in accordance with the Companies Act, Ind AS, SEBI Listing Regulations and the circulars issued by SEBI from time to time. The preparation requirement and the presentation format prescribed under the SEBI Regulations for our Restated Financial Statements differs in certain respects from the preparation requirements and presentation formats that we will be required to comply with post-listing of the Equity Shares, being the Companies Act, Ind AS, SEBI Listing Regulations and the circulars issued by SEBI from time to time. Accordingly, the preparation and presentation of our financial statements post-listing of the Equity Shares may be not be comparable with, or may be substantially different from, the Restated Financial Statements included in this Red Herring Prospectus.

60. QIBs and Non-Institutional Investors are not permitted to withdraw or lower their Bids (in terms of quantity of Equity Shares or the Bid Amount) at any stage after submitting a Bid.

Pursuant to the SEBI ICDR Regulations, QIBs and Non-Institutional Investors are not permitted to withdraw or lower their Bids (in terms of quantity of Equity Shares or the Bid Amount) at any stage after submitting a Bid and are required to pay the Bid Amount upon submission of the Bid. Events affecting the Bidders' decision to invest in the Equity Shares, including material adverse changes in international or national monetary policy, financial, political or economic conditions, our business and results of operations or financial condition may arise between the date of submission of the Bid and Allotment. However, our Company may complete the Allotment of the Equity Shares even if such events occur, and QIBs and Non-Institutional Investors would not be able to withdraw or lower their Bids at any stage after submitting a Bid.

61. Our future fund requirements, in the form of further issue of capital or securities and/or loans taken by us, may be prejudicial to the interest of the Shareholders depending upon the terms on which they are eventually raised.

We may require additional capital from time to time depending on our business needs. Any further issue of Equity Shares or convertible securities would dilute the shareholding of the existing Shareholders and such issuance may be done on terms and conditions, which may not be favourable to the then existing Shareholders. If such funds are raised in the form of loans or debt or preference shares, then it may substantially increase our fixed interest/dividend burden and decrease our cash flows, thus adversely affecting our business, results of operations and financial condition.

62. Increases in interest rates may materially impact our results of operations.

Interest rates for borrowings have been volatile in India in recent periods. Our operations are funded to a significant extent by debt and increases in interest expense may have an adverse effect on our results of operations and financial condition. Although we may exercise any right available to us under our financing arrangements to terminate the existing debt financing arrangement on the respective reset dates and enter into new financing arrangements, there can be no assurance that we will be able to do so on commercially reasonable terms, that our counterparties will perform their obligations, or that these agreements, if entered into, will protect us adequately against interest rate risks.

Risk Factors Related to our Equity Shares

63. There is no existing market for our Equity Shares, and we do not know if one will develop to provide you with adequate liquidity. Further, an active trading market for the Equity Shares may not develop and the price of the Equity Shares may be volatile.

An active public trading market for the Equity Shares may not develop or, if it develops, may not be maintained after the Issue. Our Company and the Selling Shareholders, in consultation with the Book Running Lead Manager, will determine the Issue Price. The Issue Price may be higher than the trading price of our Equity Shares following this Issue. As a result, investors may not be able to sell their Equity Shares at or above the Issue Price or at the time that they would like to sell. The trading price of the Equity Shares after the Issue may be subject to significant fluctuations in response to factors such as, variations in our results of operations, market conditions specific to the sectors in which we operate, economic conditions of India and volatility of the BSE,

NSE and securities markets elsewhere in the world.

64. The price of the Equity Shares may be highly volatile after the Issue.

The price of the Equity Shares on the Indian stock exchanges may fluctuate after this Issue as a result of several factors, including: volatility in the Indian and global securities market; our operations and performance; performance of our competitors and the perception in the market about investments in the agro inputs industry; adverse media reports on us or the Indian agro input industry; changes in the estimates of our performance or recommendations by financial analysts; significant developments in India's economic liberalization and deregulation policies; and significant developments in India's fiscal and environmental regulations. There can be no assurance that the prices at which the Equity Shares are initially traded will correspond to the prices at which the Equity Shares will trade in the market subsequently.

65. Under Indian law, foreign investors are subject to investment restrictions that limit our ability to attract foreign investors, which may adversely impact the trading price of the Equity Shares.

Under the foreign exchange regulations currently in force in India, transfers of shares between non-residents and residents are freely permitted (subject to certain exceptions) if they comply with the valuation and reporting requirements specified by the RBI. If a transfer of shares is not in compliance with such valuation and reporting requirements or falls under any of the specified exceptions, then prior approval of the RBI will be required. In addition, shareholders who seek to convert the Rupee proceeds from a sale of shares in India into foreign currency and repatriate that foreign currency from India will require a no-objection or tax clearance certificate from the Indian income tax authority. We cannot assure that any required approval from the RBI or any other Government agency can be obtained on any particular terms or at all.

66. Rights of shareholders under Indian law may differ or may be more limited than under the laws of other jurisdictions.

The Companies Act and rules made thereunder, the rules and regulations issued by SEBI and other regulatory authorities, the Memorandum of Association, and the Articles of Association govern the corporate affairs of the Company. Indian legal principles relating to these matters and the validity of corporate procedures, directors' fiduciary duties and liabilities, and shareholders' rights may differ from those that would apply to a company in another jurisdiction. Shareholders' rights under Indian law may not be as extensive as shareholders' rights under the laws of other countries or jurisdictions. Investors may have more difficulty in asserting their rights as a shareholder in India than as a shareholder of a corporation in another jurisdiction.

67. Investors may be subject to Indian taxes arising out of capital gains on sale of Equity Shares.

Under current Indian tax laws, unless specifically exempted, capital gains arising from the sale of Equity Shares in an Indian company are generally taxable in India. As per the Finance Act, 2018, long term capital gains exceeding ₹ 100,000 arising from sale of Equity Shares on or after April 1, 2018 are taxable subject to the grandfathering provision. Accordingly, you will be subject to payment of long-term capital gains tax in India, in addition to payment of Securities Transaction Tax ("STT"), on the sale of any Equity Shares held for more than twelve (12) months. STT will be levied on and collected by a domestic stock exchange on which the Equity Shares are sold.

Further, any gain realized on the sale of listed equity shares held for a period of twelve (12) months or less will be subject to short-term capital gains tax in India. Capital gains arising from the sale of the Equity Shares may be partially exempt or exempt from taxation in India in cases where such exemption is provided under a treaty between India and the country of which the seller is resident. Generally, Indian tax treaties do not limit India's ability to impose tax on capital gains. As a result, residents of other countries may be liable for tax in India as well as in their own jurisdiction on a gain upon the sale of the Equity Shares.

Prominent Notes

Investors may contact the Book Running Lead Manager for any complaint, information or clarification
pertaining to the Issue. All grievances relating to ASBA may be addressed to the Registrar to the Issue, with
a copy to the relevant SCSBs, giving full details such as name, address of the Bidder, number of Equity
Shares for which the Bidder has applied, Bid Amounts blocked, ASBA Account number and the Designated
Branch of the SCSBs where the ASBA Form has been submitted by the ASBA Bidder. All grievances

relating to the non-ASBA process must be addressed to the Registrar to the Issue quoting the full details of the sole or First Bidder, Bid cum Application Form number, Bidders' DP ID, Client ID, PAN, number of Equity Shares applied for, date of Bid cum Application Form, name and address of the Syndicate Member or the Designated Intermediary where the Bid was submitted and payment details thereof. For contact details of the Book Running Lead Manager and the Company Secretary and Compliance Officer of our Company, please refer to the chapter titled "General Information" on page 88 of this Red Herring Prospectus

2. Our Company's net worth as at December 31, 2018, as per our restated financial information on standalone and consolidated basis was ₹ 2,412.59 million and ₹ 2,490.29 million, respectively. For further details, please refer to the section titled "Financial Information" on page 256 of this Red Herring Prospectus.

Public Issue of $[\bullet]$ Equity Shares of face value of $[\bullet]$ 10 each for cash at a price of $[\bullet]$ per Equity Share including a Share Premium of $[\bullet]$ per Equity Share, aggregating up to $[\bullet]$ million. The Issue comprising of a Fresh Issue of $[\bullet]$ Equity Shares by our Company aggregating up to $[\bullet]$ million and an Offer for Sale of up to 12,000,000 equity shares by the Selling Shareholders aggregating up to $[\bullet]$ million. The Issue comprises a Net Issue to the public of $[\bullet]$ Equity Shares and a Reservation of $[\bullet]$ Equity Shares aggregating up to $[\bullet]$ million for subscription by Eligible Employees for allocation and allotment on a proportionate basis, not exceeding 5% of our post-Issue paid-up Equity Share capital. The Issue and the Net Issue to the Public would constitute $[\bullet]$ % and $[\bullet]$ % respectively, of our post-Issue paid-up Equity Share capital.

3. The average cost of acquisition per Equity Share by our Promoters is set forth in the table below:

(In ₹)

| Sr. | Name of Promoter | Number of | Average |
|-----|--|----------------------|-------------|
| No. | | Equity Shares | cost of |
| | | held | acquisition |
| 1. | Papa Reddy Kovvuri | 336,840 | 1.90 |
| 2. | Venkata Mukunda Reddy Karri | 566,260 | 2.59 |
| 3. | Rajasekhar Reddy Kovvuri | 556,240 | 2.48 |
| 4. | Satyanarayana Reddy Kovvuri (S/o. Ramachandra Reddy Kovvuri) | 3,507,960 | 1.73 |
| 5. | Satyanarayana Reddy Kovvuri(S/o.Veera Raghava Reddy Kovvuri) | 3,321,060 | 2.67 |
| 6. | Cresco Technology LLP | 16,200,000 | 9.38 |
| | Total | 24,488,360 | |

For further details pertaining to the allotment of Equity Shares to our Promoters, please refer to the chapter titled "Capital Structure" on page 97 this Red Herring Prospectus.

- 4. Our Company was incorporated as "K.P.R. Fertilisers Private Limited" on January 2, 2007 as a private limited company under the Companies Act, 1956 with the Registrar of Companies, Andhra Pradesh. Our Company was converted into a public limited company and the name of our Company was changed to "K.P.R. Fertilisers Limited" pursuant to fresh certificate of incorporation consequent upon change of name on conversion to public limited company dated December 19, 2008 issued by the Registrar of Companies, Andhra Pradesh. The name of our Company was then changed to "K.P.R. Agrochem Limited" vide a Certificate of Incorporation pursuant to change of name dated September 21, 2015 was issued by the Registrar of Companies, Hyderabad. The changes to the name of our Company were undertaken upon conversion of our Company from a private limited company to a public limited company and subsequently to align the name of our Company with the variety of products manufactured by our Company. For further details pertaining to change in name of our Company and changes in objects clause of the Memorandum of Association of our Company, please refer to the chapter titled "History and Certain Corporate Matters" on page 214 of this Red Herring Prospectus.
- 5. For details of related party transactions entered into by our Company with our Promoters, Group Entities and Subsidiary in the last Fiscal, including nature and cumulative value of the transactions, see "*Related Party Transactions*" on page 254 of this Red Herring Prospectus.
- 6. Except as disclosed in chapters titled "Related Party Transactions", "Capital Structure" and "Our Promoters and Promoter Group and Group Entities" on pages 254, 97 and 237 respectively of this Red Herring

Prospectus, none of our Promoters, Directors, Key Managerial Personnel or Group Entities have any business or other interest, other than to the extent of Equity Shares held by them and to the extent of the benefits arising out of such shareholding.

- 7. The NAV/ book value per Equity Share as per the restated standalone and consolidated financial information as at December 31, 2018 is ₹ 28.23 and ₹ 29.14 respectively.
- 8. There has been no financing arrangement whereby the Promoter Group, our Directors and their relatives have financed the purchase of Equity Shares of our Company, by any other person, during the period of six months immediately preceding the date of the Draft Red Herring Prospectus.

SECTION III: INTRODUCTION

SUMMARY OF INDUSTRY

Unless noted otherwise, the information in this section is derived from — Industry Report on "Indian Fertiliser and Agri-Inputs Sector: March 2019" issued by ICRA Limited ("ICRA Report"). Our Company, the BRLM and any other person connected with the Issue has not independently verified this information. Industry sources and publications generally state that the information contained therein has been obtained from sources believed to be reliable, but their accuracy, completeness and underlying assumptions are not guaranteed and their reliability cannot be assured. Industry sources and publications are also prepared based on information as of specific dates and may no longer be current or reflect current trends. Accordingly, investors should not place undue reliance on, or base their investment decision on this information.

All the information contained in the Report has been obtained by ICRA from sources believed by ICRA to be accurate and reliable. Although reasonable care has been taken to ensure that the information therein is true, such information is provided 'as is' without any warranty of any kind, and in particular, makes no representation or warranty, express or implied, as to the accuracy, timeliness or completeness of any such information. All information contained therein must be construed solely as statements of opinion and not any recommendation for investment. ICRA shall not be liable for any losses incurred by users from any use of the Report or its contents. Also, ICRA may provide credit rating and other permissible services to the Company at arms-length basis, if any.

OVERVIEW OF GLOBAL & INDIAN ECONOMIES

GLOBAL ECONOMY

Subdued growth for 2019 with elevated downside risks due to trade tensions: After a strong couple of years wherein global growth stood at 3.1% in 2017 and 3.0% in 2018, global economic growth is expected to moderate to 2.9% in 2019, and is expected to further moderate to 2.8% in 2020 and 2021, as per the Global Economic Prospects published by the World Bank Group in January 2019. As per the World Bank, trade and manufacturing activity has lost steam and future outlook remains clouded due to the ongoing trade tensions among major economies. While the growth in advanced economies remained robust till 2018, mainly due to the steady performance of the United States, the rate is expected to tail off over the 2019-2021 period. The Emerging market economies have slowed down compared to the previous years and posted an aggregate growth rate of 4.2% in 2018; though, the growth rate is expected to remain the same in 2019, the World Bank estimates growth to pick up from 2020. Notably, India is forecast to expand at a faster rate than China from 2019 to 2021.

Country/ Group Real GDP Growth (%) Actual 2013 2016 2019E 2014 2015 2017 2018 2020E 2021E Brazil 1.10% 1.20% 2.70% 0.50% -3.80% -3.60% 2.20% 2.40% 2.40% China 7.30% 6.90% 6.70% 6.90% 6.50% 6.20% 7.70% 6.20% 6.00% Euro Area 2.40% 1.90% -0.40% 1.20% 2.00% 1.80% 1.60% 1.50% 1.30% India^ 6.70% 7.30% 6.90% 7.20% 7.90% 7.10% 7.50% 7.50% 7.50% Japan 1.90% 0.80% 0.30% 0.90% 1.60% 1.10% 0.60% 0.70% 0.60% United States 2.20% 2.90% 2.20% 2.40% 2.60% 1.60% 2.50% 1.70% 1.60% World 3.40% 2.80% 2.70% 2.40% 3.10% 3.00% 2.90% 2.80% 2.80%

Exhibit 2- Global GDP Growth & Forecasts

(Source: World Bank Group Global Economic Prospects (January 2019) ^For India, data and forecasts are on a fiscal year basis)

INDIAN ECONOMY

Growth of economic activity in FY2019 expected to remain in line with FY2018: ICRA expects growth in FY2019 to remain domestic consumption driven, with a moderate rise in export volumes and aggregate government consumption. A revival of private sector investments is likely only after capacity utilisation rises to healthier levels, businesses have successfully navigated the transition to the GST. At present, ICRA expects GVA growth to improve to around 7.1% in FY2019 from 6.9% in FY2018 (First Revised estimate). GDP

growth is expected to print around 7.2% in the ongoing fiscal, similar to the growth recorded in FY2018. Based on the uneven spread of monsoon rainfall and mild YoY decline in area sown under rabi crops, ICRA expects growth of agriculture, forestry and fishing to ease in FY2019. A rise in MSP for various crops, automatic stabilisers such as the rural employment guarantee scheme and crop loan waivers announced by some state governments, would bolster rural consumption. Further, ICRA expects urban sentiment and consumption demand to benefit from the staggered pay revision for state government employees and pensioners.

India's economy slowed down to 7.2% in FY2018 vis-à-vis 8.2% in FY2017: The revised estimates released by the Central Statistics Office (CSO) indicated a substantial slowdown in GDP (at constant 2011-12 prices) and GVA (at constant 2011-12 prices) growth in FY2017 to 7.2% and 6.9%, respectively, from 8.2% and 7.9%, respectively, in FY2017. The decline in GVA growth was led by a slowdown in industry (to +5.9% in FY2018 from +7.7% in FY2017) and services (to +8.1% in FY2018 from +8.4% in FY2017).

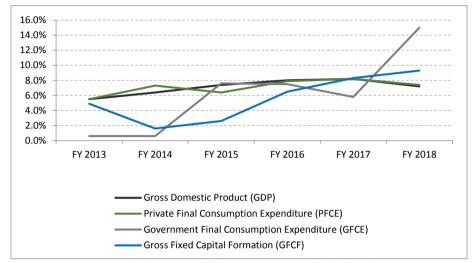


Exhibit 3 – Growth of GDP (at constant 2011-12 prices) (Source: Central Statistics Office (CSO), ICRA's Estimates)

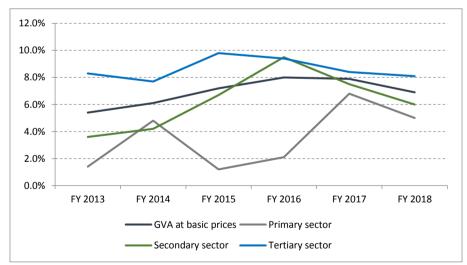


Exhibit 4 – Growth of GVA at Basic Prices (at constant 2011-12 prices) (Source: Central Statistics Office (CSO), ICRA's Estimates)

CPI Inflation to remain benign in FY 2019: The CPI inflation eased to a six-quarter low 2.6% in Q3 FY2019 from 3.9% in Q2 FY2019, mainly driven by unprecedented softening in inflation across various food sub-groups, larger than expected moderation in fuel subgroups. Moreover, core CPI inflation dipped mildly to 5.8% in Q3 FY2019 from 5.9% in Q2 FY2019. Food inflation has continued to surprise on downside because of excess supply conditions domestically as well as internationally and short-term outlook for food inflation remains benign despite adverse base effects. The outlook on crude oil prices broadly remained unchanged and inflation excluding food and fuel continues to remain elevated. The RBI survey on inflation expectations shows considerable moderation in inflation expectations of households as

well as input and output price expectations of producers. Taking these into account and assumptions of a normal monsoon, with risk balanced around the central trajectory, RBI revised its inflation downwards to 2.8% in Q4 FY2018-19, 3.2-3.4% in H1 FY2019-20 and 3.9% in Q3 FY2019-20 as against its earlier forecast of 2.7-3.2% for H2 FY2018-19 and 3.8-4.2% for H1 FY2020. The WPI inflation has also declined in the recent past printing a low of 2.8% in January 2019 as compared to 5.3% in October 2018 mainly due to the disinflation in the food prices. The benign inflation environment has prompted monetary easing from the RBI in the form a rate cut and change of monetary stance.

Union Government's fiscal deficit is expected to widen following the recent announcement of budget sops: The big themes in the Government's recent interim Budget has been income support for small farmers, the pension programme for the unorganised sector and the tax breaks for people with up to Rs 5 lakh in taxable income. However, despite the substantial 13% growth in expenditure forecast for FY2020, only a modest slippage in fiscal deficit has been projected at 3.4% as against 3.3% widely anticipated though the projected gross market borrowing programmes at Rs 7.04 lakh crore are higher than the market expectations. Further, the quality of expenditure also shows signs of deterioration with the capex rising by 6%, whereas revenue expenditure is projected to rise by 14%. The rolling targets, indicated by the GoI in the Union Budget for FY2020, aim to curtail the fiscal deficit to 3.0% of GDP in FY2021 and in FY2022.

India's Current Account Deficit expected to widen in FY2019: ICRA expects that the CAD would widen to USD 68-73 billion (2.6 per cent of GDP) in FY 2019 from USD 48.7 billion in FY2018 (1.9 per cent of GDP), if the price of the Indian basket of crude oil averages at USD 72/barrel in FY2019. Overall merchandise exports and imports are likely to rise to USD 335-340 billion and USD 525-530 billion, respectively, in FY 2019. Accordingly, the merchandise trade deficit is likely to widen to USD 187 – 192 billion in FY 2019 from USD 160 billion in FY 2018. The services trade surplus and remittances are expected to improve by ~3-4% and 10% respectively, in FY 2019 compared to their levels in FY 2018.

OVERVIEW OF GLOBAL AGRICULTURE & FOOD INDUSTRY

Worldwide cereal production in 2019 expected to surpass 2018 levels: World-wide cereal (including wheat, rice and coarse grains) production reached a record levels of 2,613 MMT in CY2018 driven by a bumper crop of coarse grains (year on year volume growth of 3%), rice (year on year volume growth of 6%). As a result of the same, and coupled with relatively lower growth in utilization, world cereal inventories increased by 4.6% in CY 2018. Accordingly, worldwide cereal prices remained lower in 2018. (Source: Food and Agriculture Organisation (FAO).

In response to the same, the area under cereal cultivation declined, which is expected to result in a decrease of \sim 2% in global cereal production to 2601 million tonnes in CY 2019. Higher rice production, is expected to be offset by lower wheat and coarse grain production. According to FAO estimates, global stock-to-use ratio for 2019 is expected to moderate to 22.0%.

| in MMT | 2014 | 2015 | 2016 | 2017 | 2018- Est |
|---------------|--------|--------|--------|--------|-----------|
| Wheat | 730.5 | 735.7 | 760.2 | 756.7 | 760.4 |
| Rice | 494.6 | 491.7 | 501 | 501.2 | 506.3 |
| Coarse Grains | 1338.2 | 1307 | 1346.3 | 1355.3 | 1391.3 |
| Total | 2563.3 | 2534.4 | 2607.5 | 2613.2 | 2658.0 |

(Source: FAO, ICRA Research)

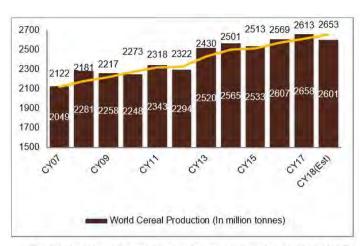


Exhibit 6 – World Cereal Production and Utilization (CY07-CY18E) (Source: Food and Agriculture Organisation (FAO) of the United Nations, ICRA Analysis)

The world cereal consumption grew at a compounded annual growth rate ("CAGR") of 2.02% during CY07-17 owing to increasing population, rising per capita income in developing countries and use of grains for industrial and feed purpose. World cereal consumption is expected to increase by 1.5% to 2653 million tonnes in CY19 with a majority of the increase driven by coarse grains. Volume of cereals for direct human consumption is expected to increase by 0.2% over CY19, which will result in a stable cereal per capita food intake of 148.7 kg per year (as against 148.0 kg per year in CY2018). (Source: FAO).

Exhibit 7 - World Cereal Consumption

| In MMT | 2014 | 2015 | 2016 | 2017 | 2018 – Est |
|---------------|--------|--------|--------|--------|---------------|
| Wheat | 703.6 | 711.1 | 732.8 | 734.5 | 737.2 |
| Rice | 491.4 | 495.3 | 497.8 | 498.3 | 503.7 |
| Coarse Grains | 1301.4 | 1306 | 1338.0 | 1339.0 | 1372.9 |
| Total | 2496.4 | 2512.4 | 2568.6 | 2571.8 | 2613.8 |

(Source: FAO, ICRA Research)

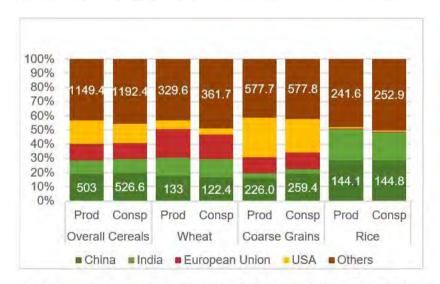


Exhibit 8 – Region-wise Production and Consumption Breakup (CY18E)-Absolute production, consumption (In million tonnes) & region wise contribution (in percentage terms)

(Source: FAO, ICRA Analysis)

Considering the region-wise production and consumption pattern, Wheat and Rice are majorly produced as well as consumed in China and India while USA remains the primary producer as well as the biggest

consumer of coarse grains. Food consumption pattern varies widely between countries and among different cultures. Global per capita food supply increased from 2 200 kcal per day in the early 1960s to more than 2800 kcal per day by 2009. According to FAO, in 2011, average calorie intake in industrialised countries, developing and least developed countries stood at 3,430, 2,640 and 2,120 kcal per person per day.

Robust economic growth in many developing countries has resulted in improvement in per capita income which has resulted in a shift in lifestyle habits and dietary structure from low-protein, starch-based foods to more animal-based protein. Worldwide per capita meat consumption has increased from ~24 kg/ annum during 1960s to ~43 Kg/ annum by 2016. Global consumption of meat in 2018 is estimated at ~335 million tonnes, ~64% of which is expected to be contributed by the developing countries. With meat consumption expected to increase in the future, driven by higher consumption in India and China, demand for feed grains will rise which will be met through higher crop productivity.

arable land distribution skewed towards few countries: According to World Bank, total arable global land in 2014 stood at ~1416 million hectares, ~38% of which is cumulatively contributed by India (156 million hectares), USA (155 million hectares), Russian Federation (123 million hectares) and China (106 million hectares). In 2014, per capita land availability was highest for Australia at 2.00 hectares however it was very low for Russian Federation, USA, India and China and stood at 0.86, 0.49, 0.12 and 0.08hectares respectively. With limited as well as skewed arable land distribution, any increase in future production levels will be achieved through improvement in agriculture productivity in the countries with high land availability through number of measures viz. balanced fertilizer and pesticide usage, better quality seed usage, higher farm mechanisation etc.

Global cereal production dominated by China, USA, European Union and India: Global production of cereals is dominated by China, USA, European Union and India, with these regions together contributing to ~57% of the overall expected production during CY2018. While production of coarse grains (maize particularly) is dominated by USA (~29% expected in CY2018) followed by China (17%) and European Union (11%), wheat is primarily produced in European Union (19%) and China (18%). China also dominates the production of rice (28% expected in CY2018) followed by India (22%).

Outlook on global food consumption and production: According to FAO, demand growth for agriculture products is expected to slow considerably compared to the previous decade. The increase in demand for agricultural products over the previous decade was primarily driven by China and growth in biodiesel production. In China, income growth led to increase in food demand, their relevance is expected to diminish over the coming decade.

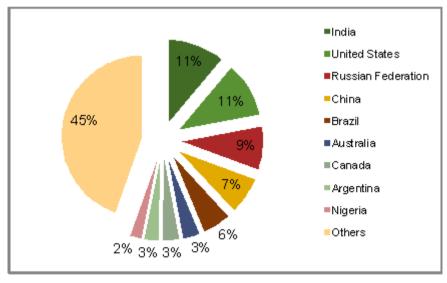


Exhibit 9 – Country-wise Arable Land (2014) Breakup (Source: The World Bank, ICRA Analysis)

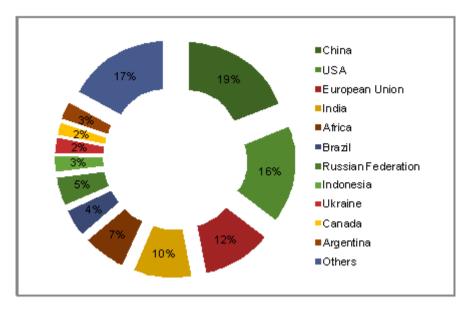


Exhibit 10 - Region-wise Global Cereal Production (FY17 Forecast)

(Source: FAO, ICRA Analysis)

Demand growth in China is slowing down, as income growth moderates and the propensity for households to spend additional income on food declines. Further, the evolution of biofuels markets is dependent on policies and crude oil prices, and hence harder to forecast based on demographic and economic trends.

Global cereal production is estimated to grow by around 1% p.a., leading to a total increase of 11% for wheat, 14% for maize, 10% for other coarse grains, and 13% for rice by 2026. The bulk of the additional production over the forecasted period is expected to be generated through crop yield improvements. The increase in wheat production is expected to be achieved through higher yields, most notably in Asia and Pacific, which will account for ~46% of additional wheat production. Globally, India will account for the biggest increase in wheat production. Growth in rice production is expected to exclusively be driven by yield growth as the total area dedicated to rice is expected to increase by only 1% from the base period, while global yields of rice will increase by 12%. Major production gains are projected for India, besides other countries like Indonesia, Thailand etc (Source: OECD-FAO Outlook 2017-2026.)

Rise in production primarily driven by yield improvement: As can be seen from the Exhibit 11, crop yield has witnessed a healthy improvement over the last 30 years which has been the driving force of rise in global production levels over the period. Among the major producing countries, yield for USA has been the highest; it was least for India; however, the same offers a great opportunity to India to increase the cereal production levels through improvement in the yields with balanced fertilizers usage, efficient seeds, better water use efficiency etc. According to FAO, the three primary reasons contributing to the increased global crop production are 1) Increased yield per unit area (~75-78% contribution), 2) Increased cropland and rangeland area (15-17% contribution) and 3) Greater cropping intensity (5-8% contribution).

Although it is difficult to determine, how much crop yield is the result of usage of commercial fertilizers, studies have been undertaken to compare yields of unfertilized crops with yields of crop treated with fertilizers. As per a study (Stewart et. al. 2005), 30-50% of crop yield can be attributed to commercial fertilizer input. As per the study, without the usage of N fertilizers, average yields in USA declined by 41%, 37%, 19% and 16% for maize, rice, barley and wheat respectively. According to the Sanborn Field study at the University of Missouri, N P and K fertilizer have contributed to almost 60% of the total yield of the crop. These studies indicate the importance of fertilizers in cereal productivity as it accounts for at least half of the crop yield.

As can be seen from the Exhibit 12, Global cereal production per tonne of fertilizer used has remained in the range of 12.5-14 tonnes. The growth in global fertilizer consumption has been accompanied with increased global foodgrain production over the years.

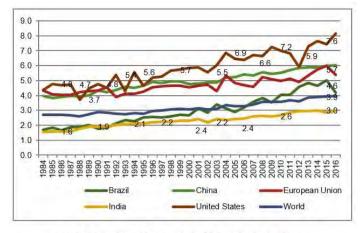


Exhibit 11 – Country-wise Cereal Yield- MT/ hectare (Source: The World Bank, ICRA Analysis)

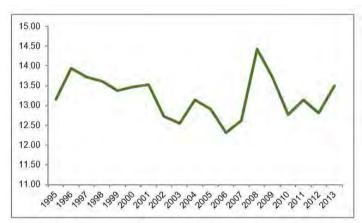


Exhibit 12 - Global Cereal Production (tonne) per tonne of Fertilizer use (Source: Earth Policy Institute, ICRA Analysis)

OVERVIEW OF THE INDIAN AGRICULTURE & FOOD INDUSTRY

Background: With only about 2.3% share in the world's total landmass and 4% of its water resources, India has to support about 17.5% of the world's human population and 15% of the livestock. Agriculture has played an important role in the economic development of India which is an agrarian society with \sim 15% of GVA and >55% of the population depending on it. In addition to providing the required food for the growing population of India, agriculture has provided income to rural areas as well as savings for investments, released labour for downstream industry and has increased demand for industrial goods. Agriculture's share in Indian economy has been significant, though the same has witnessed a declining trend as other sectors, particularly services, have grown considerably.

Robust growth in food-grain production: Despite a marginal increase in acreage (0.28% annual increase from 122.78 million hectares in 2001-02 to 128.03 million hectares in 2016-17), all India food grain production has increased by ~30% and at a CAGR of 1.73% from 212.9 million tonnes in 2001-02 to 275.1 million tonnes in 2016-17 driven by improvement in agriculture productivity. As per the first advance estimate (released in September 2018), the foodgrain production is expected to grow to 284 million tonnes in 2018-19. Rice and wheat are the primary food grain produced by the country with cumulative contribution hovering at ~75-80% over the period. India is the second largest producer of wheat and rice in the world and is the second largest producer and exporter of cotton in the world.

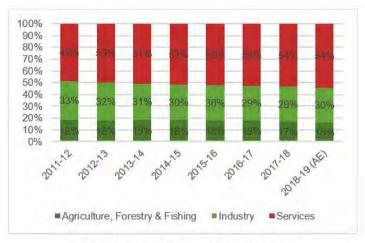


Exhibit 13 – GVA Breakup at Basic Price

(Source: Central Statistics Office (CSO), ICRA Research)

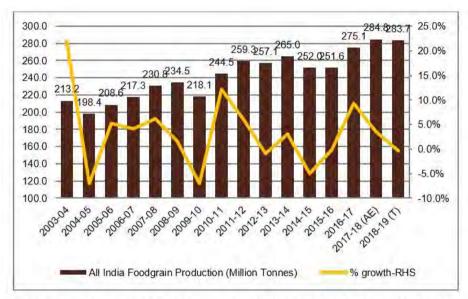


Exhibit 14 – All India Food Grain Production (FY04-FY19E) – in million tonnes (Source: Department of Agriculture Cooperation & Farmer Welfare, ICRA Research)

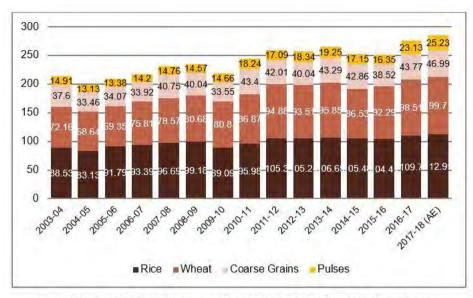


Exhibit 15 – All India Foodgrain Mix (FY04-FY18AE) – in million tonnes (Source: Govt. Of India – Department of Agriculture Cooperation & Farmer Welfare, ICRA Research)

In terms of state-wise contribution, Uttar Pradesh, Punjab, Madhya Pradesh are the top three food grain producing states of the country and cumulatively contributed to ~40% of the total domestic production in 2017, increasing from ~38% in 2015. According to the Department of Industrial Policy and Promotion (DIPP), the Indian agricultural services and agricultural machinery sectors have cumulatively attracted foreign direct investment (FDI) equity inflow of about USD 2,565 million from April 2000 to December 2018.

All India horticulture production has increased by ~108% and at a CAGR of 5.38% from 144.4 million tonnes in 2002-03 to 300.6 million tonnes in 2016-17 driven by higher acreage (16.3 million hectare in 2002-03 to 25.11 million hectare in 2015-16) and better productivity (8.9 MT/Ha in 2002-03 to 12.0 MT/Ha in 2016-17). As per the first advance estimate, the horticulture production is expected to grow by 1.0% in 2018-19 given the uneven monsoon spread. The production mix is dominated by vegetables (58%-61%) and fruits (30%-32%). India's diverse climate ensures availability of all varieties of fresh fruits & vegetables. India is the second largest producer of fruits and vegetables after China. It is the largest producer of ginger and okra amongst vegetables and ranks second in the world in production of potatoes, onions, cauliflowers, brinjal, cabbages. Amongst fruits, the country is the largest producer of mango, papaya, lemon and banana. (Source: National Horticulture Board)

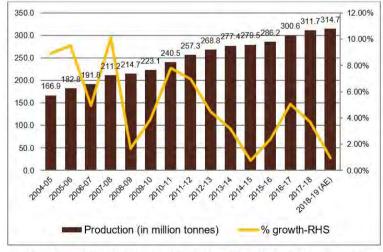


Exhibit 16 – All India Horticulture Production (FY05-FY19AE) – in million tonnes (Source: All India 2018-19 (First Advance Estimates), Department of Agriculture & Cooperation, ICRA Research)

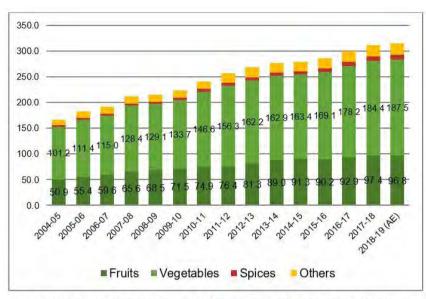


Exhibit 17 - All India Horticulture Mix (FY05-FY19AE)-in million tonnes (Source: All India 2018-19 (First Advance Estimates), Department of Agriculture & Cooperation, ICRA Research)

Exhibit 18 - Snapshot of Indian Agriculture Sector (2016-2017)

| | | | | - | | - | • | |
|------------|--|--------------------------------|---------------------------|--------------------------------------|-----------------------------|--|--------------------------------|--|
| Сгор | Area Cultivated (2016-17- AE) | Production (2016-17- AE) | Yield (2016- 17-AE) | Consumption per capita (2017E) | Exports (2016-17- AE) | Top 3 Producing States (2015-16) | % contribution of top 3 states | India's Position |
| | Million hectares | Million Tonnes | MT/ha | Kg/annum | Rs. Crore | | | |
| Rice | 43.19 | 110.15 | 2.55 | 69.3 | 38443 | West Bengal, Uttar Pradesh, Punjab | 35.48% | Second largest producer after China; largest exporter in 2014 |
| Wheat | 30.60 | 98.38 | 3.22 | 70.1 | 448 | Uttar Pradesh, Madhya Pradesh, Punjab | 65.49% | Second largest producer after China |
| Cotton | 10.85 | 5.63 | 0.52 | 23.6* | 10907 | Gujarat, Maharashtra, Telangana | 65.79% | Second largest producer after China |
| Fruits | 6.46 | 93.71 | 14.51 | ~49* | 4974 | Uttar Pradesh, Andhra Pradesh, Maharashtra | 35.00% | Second largest producer after China |
| Pulses | 29.46 | 22.95 | 0.78 | 19.9 | 1278 | Madhya Pradesh, Rajasthan, Maharashtra | 57.13% | Largest producer and importer of pulses |
| Vegetables | 10.30 | 176.18 | 17.11 | ~89* | 5791 | Uttar Pradesh, West Bengal, Madhya Pradesh | 34.00% | Second largest producer after China |
| Spices | 3.71 | 8.20 | 2.21 | ~3.39 | 19111 | Gujarat, Madhya Pradesh, Andhra Pradesh | 37.80% | World's largest producer and exporter |

**Fresh fruits and fresh vegetables (Source: Directorate of Economics and Statistics, Department of Agriculture and Cooperation, ICRA Research)

| State | Area Cultivated (2016-17) | % of total area | Production (2016-17) | % of total production | Yield (2016- 17) | Rice Production (2016-17) | Wheat Production (2016-17) | Coarse Cereals (2016-17) | Maize (2016-17) | Pulses (2016-17) | Cotton (2016-17) |
|----------------|---------------------------------|-----------------|-------------------------|--------------------------|------------------------|---------------------------------|----------------------------------|--------------------------------|--------------------|---------------------|---------------------|
| Unit | Million hectares | % | Million Tonnes | % | MT/ha | Million Tonnes | Million Tonnes | Millian Tonnes | Million Tonnes | Million Tonnes | Million Bales |
| Andhra Pradesh | 3.97 | 3.10% | 10,37 | 3.76% | 2.61 | 7.45 | 0.00 | 1.95 | 1.64 | 0.97 | 2.40 |
| Kamataka | 7.29 | 5.69% | 9.65 | 3.50% | 1.32 | 2.54 | 0.17 | 5.22 | 3.26 | 1.72 | 1.60 |
| Tamil Nadu | 2.98 | 2.33% | 6.23 | 2.26% | 2.09 | 4.04 | 0.00 | 1.75 | 1.25 | 0.44 | 0.37 |
| Telangana | 3.29 | 2.57% | 8.36 | 3.03% | 2.54 | 5.17 | 0.00 | 2.70 | 2.60 | 0.49 | 3.86 |
| Rest of India | 110.5 | 86.31% | 240.89 | 87.44% | 2.18 | 90.95 | 98.04 | 32.57 | 17.51 | 19.33 | 21.92 |

(Source: Directorate of Economics and Statistics, Department of Agriculture and Cooperation, ICRA Research)

| State | | Fruits | | | Vegetables | | Spices | | | |
|----------------|---------------------------------|-------------------------|--------------------|---------------------------------|-------------------------|--------------------|---------------------------------|-------------------------|--------------------|--|
| | Area Cultivated (2016-17) | Froduction (2016-17) | Yield (2016-17) | Area Cultivated (2016-17) | Production (2016-17) | Yield (2016-17) | Area Cultivated (2016-17) | Production (2016-17) | Yield (2016-17) | |
| Unit | Thousand hectares | Million Tonnes | MT/ha | Thousand hectares | Million Tonnes | MT/ha | Thousand hectares | Million Tonnes | MT/na | |
| Andhra Pradesh | 593 | 12.49 | 21.06 | 243 | 6.22 | 25.60 | 273 | 1.20 | 4.40 | |
| Tamil Nadu | 342 | 6.43 | 18.80 | 263 | 6.79 | 25.82 | 108 | 0.20 | 1.81 | |
| Karnataka | 409 | 6.91 | 16.89 | 469 | 8.62 | 18.38 | 225 | 0.40 | 1.77 | |
| Telangana | 272 | 3.42 | 12.57 | 178 | 3.37 | 18.93 | 184 | 0.79 | 4.28 | |
| Rest of India | 4841 | 64.46 | 13.32 | 9141 | 151.18 | 16.54 | 2915 | 5.62 | 1.93 | |

Human resources availability: India has a large labour force available to impart growth in the agriculture sector, as almost 69% of the total population resides in rural areas as compared to the global average of 49%. Around 32% of the total rural population is involved in agriculture work; 45% of which are cultivators and the rest being agricultural labourers with both cumulatively representing almost 55% of Indian work force. (Source: Registrar General of India) The share of cultivators is, however, declining over the last fifty years indicating the change in land tenure.

Huge land availability, though low on per capita basis: According to the World Bank, India has the largest area of arable and permanently cropped land in the world, estimated at 156 Mha in 2014 (~11% of the total land area), followed by the United States of America at 155 Mha. Being a highly populated country, land resources on a per capita basis in India stands at ~0.12 hectare (declined from 0.5 hectare in 1951) which is lower than the world average of ~0.20 hectare. Further, increasing urbanisation has resulted in a shift of land usage for non-agricultural purposes. So, due to the limited land availability coupled with the rising Indian population, higher aggregate production will be met through yield growth and improvement in crop intensity which can be achieved through more balanced usage of pesticides, fertilizers, high quality seeds, higher farm mechanisation etc.

Enhanced agriculture credit flows: The availability of cheap agriculture credit to farmers is one of the important drivers for improving agricultural production and productivity and mitigating farmer distress. Institutional credit available to the agri sector has grown at a healthy CAGR of 21.0% from FY2004 to FY2017 and provided financing options to the farmers at lower interest rates. To discourage distress sale of crops by farmers, the Indian Government has also provided interest subventions to small and marginal farmers having Kisan Credit Cards.

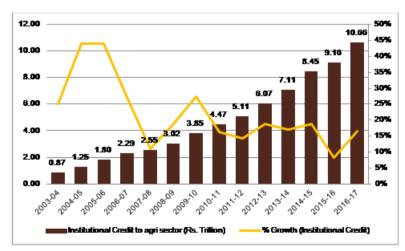


Exhibit 20 – Flow and growth of institutional credit to agriculture and allied activities (FY04-FY17)

(Source: Govt. Of India- Economic Survey, Ministry of Agriculture & Farmers Welfare, ICRA Research)

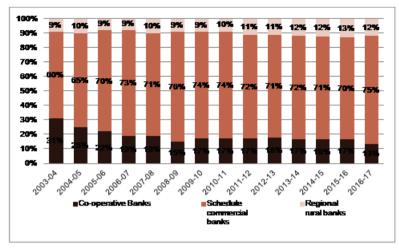


Exhibit 21 – Share of institutional credit providers (FY04-FY17) (Source: Govt. Of India- Economic Survey, Ministry of Agriculture & Farmers Welfare, ICRA Research)

Irrigation coverage increasing, albeit at a very low pace: Indian agriculture is still heavily dependent on rainfall with 52% of the total land area used for foodgrains being irrigated. Further, distribution of irrigation across states is highly skewed. Though acreage (for foodgrains) under irrigation has increased over the last fifteen years, India faces high level of inefficiency in irrigation systems which is reliant on surface water sources (efficiency of 35-40%) as well as on ground water sources (efficiency of 65-75%). (Source: OECD-FAO Agriculture Outlook). Water-use efficiency and productivity can be improved with increased focus on micro-irrigation systems like drips and sprinklers. The ultimate irrigation potential in the country is estimated at about 140 million hectares, out of which, about 58.5 million hectare is from major and medium irrigation sources while the remaining 81.5 million hectare is from minor irrigation sources (about 64.1 million hectare from groundwater irrigation and 17.4 million hectare from surface water). The central government, to complete the incomplete irrigation schemes, initiated the Accelerated Irrigation Benefit Programme (AIBP) under which Rs. 58,504 crore of central loan assistance/grant has been released up to 31 March 2017. Since its inception, ~297 projects have been funded by AIBP which has helped in creating an irrigation potential of ~24 lakh ha. Currently, work on about 99 projects identified under the AIBP program with an irrigation potential of ~76 lakh ha is underway across 18 states. However, the widening gap between irrigation potential created and that being utilized is required to be narrowed down in the near to medium term to make India less reliant on rainfall which has been highly fluctuating over the last few vears.

Growing trade surplus: India has emerged as a leading agri-exporter with a trade surplus that has grown from Rs. 18,791 crore in FY2005 to Rs. 1,77,051 crore in FY2014. However, over the past three years (FY2015, FY2016 and FY2017), the trade surplus has dropped sharply to Rs.61,925 crore due to drought that lowered output of several agri export products like sugarcane, pulses, etc. as well as increased import of products like edible oil where indigenous production remains comparatively lower. Additionally, anticipation of lower output and increase in prices of key agri-produce resulted in continuation of export restrictions and increase in import by the Government. Rice accounts for the bulk of the exports followed by meat, marine products, spices, cotton, etc. As per the World Trade Organization's (WTO) trade statistics, the share of India's agricultural exports and imports in world trade in 2015-16 was 2.1% and 1.8% respectively. Agricultural exports as a percentage of agricultural GDP increased from ~8-9% in FY2009 to ~13-14% in FY2014 before moderating to ~10-11% in FY2016. During the same period, agricultural imports as a percentage of agricultural GDP increased from ~3-4% to ~8-9% (Source: World Bank and WTO Statistics review).

Productivity growth key to increased production: With limited land availability, productivity growth has remained an important driver for India in achieving the growth in the foodgrain production. Although, India ranks first in productivity of grapes, banana, cassava, peas, and papaya, the productivity levels of Indian agriculture particularly in key food grains is way below global standards. According to The State of Indian Agricultural Report 2016-17, to improve the productivity, easy, economical and reliable access to key inputs such as, fertilizers, pesticides, quality seeds, access to suitable technology tailored for specific needs, the presence of support infrastructure and innovative marketing systems to aggregate and market the output

from large number of small holdings efficiently and effectively are necessary.

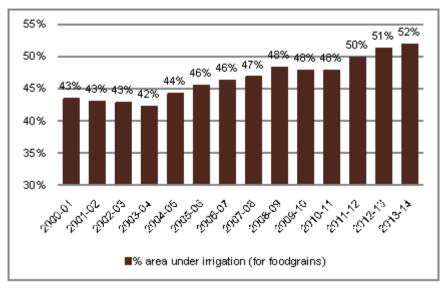


Exhibit 22 - % Area under Irrigation

(Source: Directorate of Economics and Statistics, Department of Agriculture and Cooperation, ICRA Research)

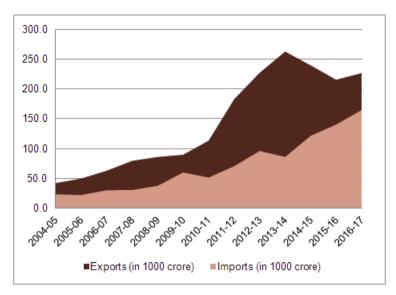


Exhibit 23 - % Agriculture Trade Balance

(Source: Directorate of Economics and Statistics, Department of Agriculture and Cooperation, ICRA Research)

Agriculture Pricing Policy and MSP: The Government fixes the Minimum Support Prices (MSPs) of various agricultural crops on the recommendations of the Commission for Agricultural Costs & Prices (CACP), the views of concerned State Governments and Central Ministries/Departments as well as other factors considered relevant for fixing MSP. MSP was introduced to protect the agricultural producers against any sharp fall in farm prices. MSPs for the major food grains has been increased at a CAGR of 6-11% over the last eight years to compensate for the rising cost of production as well as to incentivize farmers to increase the production as well as the productivity.

Exhibit 24 - Minimum Support Price (Rs. Per quintal)

| | 2010-11 | 2011-12 | 2012-13 | 2013-14 | 2014-15 | 2015-16 | 2016-17 | 2017-18 | 2018-19 | CAGR |
|------------|---------|---------|---------|---------|---------|---------|---------|---------|---------|--------|
| Paddy | 1000 | 1080 | 1250 | 1310 | 1360 | 1410 | 1470 | 1550 | 1750 | 7.25% |
| Wheat | 1120 | 1285 | 1350 | 1400 | 1450 | 1525 | 1625 | 1735 | 1840 | 6.40% |
| Maize | 880 | 980 | 1175 | 1310 | 1310 | 1325 | 1365 | 1425 | 1700 | 8.58% |
| Cotton | 2500 | 2800 | 3600 | 3700 | 3750 | 3800 | 3860 | 4020 | 5150 | 9.45% |
| Sugarcane* | 139.12 | 145 | 170 | 210 | 220 | 230 | 230 | 255 | 275 | 8.89% |
| Gram | 2100 | 2800 | 3000 | 3100 | 3175 | 3500 | 4000 | 4400 | 4620 | 10.36% |
| Bajra | 880 | 980 | 1175 | 1250 | 1250 | 1275 | 1330 | 1425 | 1950 | 10.46% |

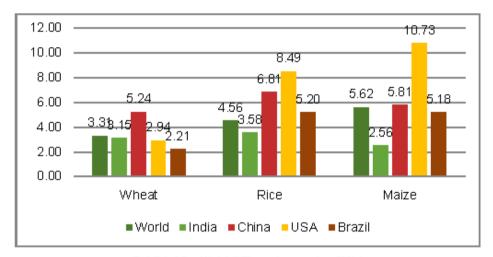
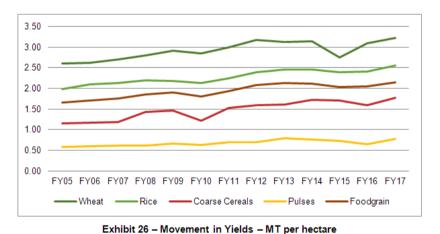


Exhibit 25 – Yield (MT per hectare) – CY14

(Source: International Fertiliser Association (IFA), FAOSTAT, ICRA Research)

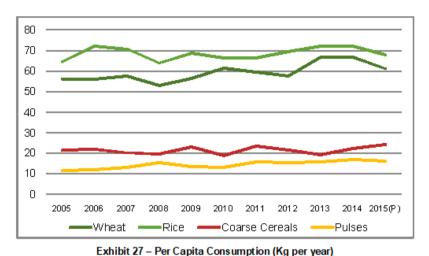


(Source: Directorate of Economics and Statistics, Department of Agriculture and Cooperation, ICRA Research)

Per Capita Consumption: Wheat has been the most consumed cereal in India with a per capita consumption of 70.1 kg/annum in 2017 followed by rice (69.3 kg/annum). The per capita consumption of coarse cereals has witnessed an improvement over the last few years while per capita consumption of pulses has remained relatively stable. In the case of fruits, vegetables, milk, egg, meat, per capita consumption has witnessed an increase due to a changing pattern in the demand of the households for high value items with increasing income levels.

Outlook on Indian food consumption and production: With acreage at similar levels, production of foodgrains is expected to grow to ~305 million tonnes by 2023. Rice will be the major contributor to the growth with production levels of 124 million tones anticipated by 2023 and will be followed by wheat (112 million tonnes), coarse grain (46 million tonnes) and pulses (23 million tonnes). Per capita cereal food consumption is expected to rise to 164 kg/person by 2023. Production growth over the period will be encouraged by rise in MSPs for rice and wheat which have witnessed a robust increase in the past and is expected to be increased in similar lines. According to the report, cereal consumption is anticipated to grow,

but greater consumption of milk and milk products, pulses, fruits, vegetables and vegetable oil will contribute to the improved intake of food nutrients. Further, owing to limited land availability, higher production is expected to be achieved through improvement in yields. (Source: OECD FAO Agriculture Outlook)



(Source: Directorate of Economics and Statistics, Department of Agriculture and Cooperation, ICRA Research)

Low yield, dependency on monsoon and modest soil healthy necessitate higher usage of fertilizers for the Indian Agriculture Industry:

- Although India has the largest area of arable and permanently cropped land in the world, India ranks third
 in the world in overall foodgrain production after China and USA. The primary reason behind the same has
 been the low crop productivity of India as compared to USA, China and other major producers. With
 fertilizers accounting for at least half of the crop yield, it has a significant importance in the Indian
 Agriculture and Food Industry.
- Being highly dependent on monsoon, drought or lack of monsoons remains the major issue faced by the
 Indian Agriculture industry. Uneven distribution of rainfall results in either excess or deficiency of water.
 Fertilizers help plants to overcome these situations by increasing their capacity to hold more water and
 improve the rooting depth.
- Growing population would result in higher foodgrain requirement in the future while on the other hand, there is limited scope to increase the gross cultivated area. Hence, the importance of fertilizers is expected to only increase going forward.
- Indian soil is deficient in not only primary nutrients (Nitrogen, Phosphorous and Potassium) but also of secondary nutrients (Sulphur, Calcium and Magnesium) and micro nutrients (Boron, Zinc, Copper and Iron etc.). In terms of soil fertility, Indian soil is moderately fertile w.r.t. phosphate nutrient and highly fertile w.r.t. potassium against low fertility in case of nitrogen nutrient. The proportion of usage of N:P:K nutrients was estimated at 8.0:2.7:1 in FY 2014, which is estimated to have improved to 7.2:2.9:1 extent in FY2016 due to better sales of P&K fertilisers vis-a-vis urea. Further, according to a study conducted by Indian Institute of Soil Science (IISS), soil of as many as 174 districts across 13 states were deficient in secondary nutrients like sulphur and micronutrients like zinc, boron, iron, manganese and copper. Deficiency of nutrients and imbalance usage of fertilizers adversely impact the average yield, which stands low at 2984 kg per hectare in 2014 for India as against world average of 3907 kg per hectare. The same can be corrected by increasing awareness of the farmers for well managed, scheduled applications of NPK fertilizers, which in turn may translate into higher usage of fertilisers in the future.

Government focus on driving farm incomes in the Union budget for FY2020 to aid agri-input sales:

GoI's intent has been to double the farmer's income by the year 2022. In the current Union budget for FY2020, the government announced several initiatives to augment the farmer incomes and also alleviate the agri-stress currently prevalent. The government has also been working to towards structural reforms like issuance and acceptance of soil health cards, improving irrigation facilities etc.

- Income support scheme for farmers positive for agri-input sectors: GoI announced a income support scheme under the Pradhan Mantri Kisan Samman Nidhi Scheme (PM-KISAN) for small and marginal farmers. Every farmer owning less than two hectare of land will receive Rs. 6,000 p.a. of income support in three instalments of Rs. 2000 each during the year. The additional cash inflow for the farmers from PM-KISAN along with other state-run farmer support schemes is expected to aid sales of farm inputs like agrochemicals, seeds, fertilisers etc.
- Budgetary allocation for crop insurance and irrigation scheme aims at structural reforms: GoI enhanced the allocation for the Pradhan Mantri Fasal Bima Yojna (PMFBY) by Rs. 1000 crore taking the total to Rs. 14,000 crore. The scheme aims to provide insurance against crop failure for the farmers. GoI has also been promoting improvement in the irrigation facilities through the Pradhan Mantri Krishi Sinchayi Yojna (PM-KSY) to reduce the reliance on monsoon rains and reduce agro-climatic risks. GoI has allocated Rs. 9,516 crore for the scheme. So far, the scheme has covered 37.49 lakh hectares of land under micro-irrigation projects.
- Interest subvention schemes to reduce interest burden on farmers: GoI announced a 2% p.a. interest subvention scheme for the farmers facing natural calamities. Additionally, another 3% p.a. interest subvention has been offered to such farmers who make timely repayment of their loans. Interest subvention will aid reduction in the interest burden on the farmers and also aid income of farmers with lower outflow.

OVERVIEW OF THE FERTILISER INDUSTRY

Background: Fertilisers are organic and inorganic materials produced through natural or chemical processes that are added to soil to supply nutrients that are essential for healthy growth and development of plants. Nutrients can be classified into three categories:

| Primary nutrients: Nitrogen (N), Phosphorus (P) and Potassium (K) – Required in high |
|---|
| proportions |
| Secondary nutrients: Calcium, Magnesium and Sulphur – Required in small amounts |
| Micro nutrients: Chlorine, Iron, Manganese, Boron, Selenium, Zinc, Copper, Molybdenum, etc. |
| - Required in trace amounts |
| |

Fertilisers are an important input for the agriculture sector. Amongst the primary nutrients, nitrogen is essential for growth and development, determines the plant's yield and is the main constituent of plant proteins; phosphorus is important for root development, improves water use efficiency and helps resist drought and is useful for ripening of the seed and fruit, while potassium is a regulator of crop nutrients and is responsible for formation of deeper root systems, regulating nitrogen absorption, reducing moisture loss and increasing protein content in plants. The ideal ratio for application of primary nutrients in the Indian soil is estimated to be N:P:K = 4:2:1.

India being an agrarian society with ~14% of GDP and >55% of the population depending on agriculture, the fertiliser industry is highly important in the Indian context. Further, the fertiliser industry plays an important role in catering to the increasing demand of food grains in India with only 2.3% of the world's total land area and ~17.5% of the population. As of CY2014, India was the second largest producer of N and third largest producer of P (Source: FAI). However, despite the same, the country is highly dependent on imports for meeting its fertiliser requirement, as can be seen in the **Exhibit-28**. Except for the western region, all the other regions have higher consumption vis-a-vis capacities, resulting in favourable outlook for existing plants as well as new capacities that would be setup in the country.

The fertiliser industry has grown over the years aided by government policies and demand growth arising from rising agricultural output. The industry has been heavily regulated for decades by the Government of India (GoI) as the products are politically sensitive in nature. The governmental regulations have covered, inter-alia, the farm gate price (FGP), types of fertilisers eligible for subsidy, distribution pattern and the extent of profitability that can be earned by the manufacturers. Nevertheless, the P&K sector was partially decontrolled during 2010, following which the players are able to alter the retail prices of the fertilisers as per their cost structure and market prices, although the GoI continues to monitor the prices of subsidised P&K fertilisers to a large extent.

Urea is the key fertiliser consumed within the nitrogenous fertilisers segment and accounts for almost 55-60% of all fertiliser consumed in India. Phosphatic fertilisers are consumed in the form of complex fertilisers with varying levels of NP [including Di Ammonium Phosphate or (DAP), which is the major phosphatic fertiliser used in India] and NPK and Single Super Phosphate (SSP). Potassic fertilisers mainly comprise of Muriate of Potash (MOP), which is not manufactured in India and is fully imported.

Among the various fertilisers, urea and DAP plants are characterised by high capital intensity, while NPK complexes and SSP plants are relatively less capital intensive. Urea plants are characterised by high value addition as compared to moderate value addition for DAP and low value addition for NPK complexes and SSP fertilisers. Consequently, operating margins also tend to remain on the lower side for the latter and at moderate levels for DAP, while they remain healthy for energy efficient urea plants. Nevertheless, the net margins for urea are weighed down by higher capital-related charges.

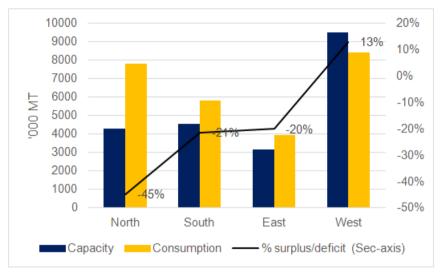


Exhibit 28 – Fertiliser Capacity vs. Consumption (FY2017)

(Source: FAI, ICRA Research)

Kev Growth Drivers for the fertilizer demand

- Growth in demand of food grains with increasing population and limited farmland availability: With only 2.3% share in world's total landmass, India has to ensure food security for 17.5% of world population. India has ~190 million hectares of gross cultivated area with limited scope of increasing the same in the future. Hence, improving the yield is critical to meet the growing demand for food-grains for the increasing population and hence, the demand of fertilizers would continue to grow going forward. Besides, other factors like higher meat consumption, increasing demand for more protein-rich diets and fruit and vegetables would further drive fertilizer demand.
- Low productivity would drive the demand for fertilizers: Growing demand for food-grains, limited scope for increasing the cultivated area and low crop yield (as can be seen in the Exhibit-29), provide high potential for increase in the fertiliser consumption going forward. Although the fertiliser consumption (per hectare of arable land & land under permanent crops) which is higher than the world average as well as higher than nations like USA & Indonesia; the productivity is low for some of the major crops. As compared to China, the fertiliser consumption is very low, which may translate into higher usage of fertilisers in the future.

| | Fertiliser Consumption/ hectare of arable land & | Yield (Kg) per hectare | | | | |
|-----------|---|------------------------|-------|-------|--|--|
| Country | land under permanent crops (Kg) | Paddy | Wheat | Maize | | |
| World | 115.3 | 4539 | 3289 | 5664 | | |
| India | 144.0 | 3622 | 3030 | 2752 | | |
| China | 421.3 | 6749 | 5048 | 5998 | | |
| USA | 138.8 | 8487 | 2944 | 10733 | | |
| Brazil | 162.3 | 5201 | 2209 | 5176 | | |
| Indonesia | 117.5 | 5135 | - | 4954 | | |

Exhibit 29 – Fertiliser Consumption & Yield Across Countries

(Source: IFA, FAOSTAT, ICRA Research)

- **Rising MSPs of various crops:** As farming is a risky business with the farmer's income dependent on the vagaries of weather and pests, as well as local and international price trends; the MSP mechanism shields farmers to an extent, from such risks, by guaranteeing a floor price for their produce. Rising MSPs of various crops boost the farmer's income and thus incentivizes the farmers to spend increasing amount on fertilizers and other agri-inputs like seeds, agrochemicals, etc. which in turn would have a positive rub off on companies in these segments.
- Improving fertilizer use efficiency would drive the demand for NPK fertilizers: The per hectare consumption of P&K fertilisers in India is low vis-a-vis urea and vis-a-vis other countries due to historical, market and regulatory reasons. Historically, farmers have preferred urea in India due to lack of awareness as well as favourable urea pricing vis-a-vis other fertilisers on account of presence of domestic capacities. Nevertheless, in terms of soil fertility, Indian soil is moderately fertile w.r.t. phosphate nutrient and highly fertile w.r.t. potassium against low fertility in case of nitrogen nutrient. The proportion of usage of N:P:K nutrients improved to 4.3:2:1 in FY2010 from 7:2.7:1 in FY2001 due to a subsidy structure that led to affordable retail prices for P&K fertilisers vis-a-vis urea. However, post the implementation of nutrientbased subsidy in FY2011, the subsidies remain capped and have largely followed a declining trend, while retail price continue to be significantly higher than urea prices. As a result of increase in retail prices the demand for P&K fertilisers has declined. Accordingly, the NPK usage ratio in FY2016 was estimated at 7.2:2.9:1. NPK usage ratio has improved to 6.8:2.7:1 in FY2017 due decline in retail price of P&K fertilisers during the year vis-a-vis urea. Nevertheless, the imbalanced usage of the fertilisers leads to lower average yield per hectare for cereal in India (2984 kg in 2014) vis-a-vis world average (3907 kg) and other countries (China 5886 kg, USA 7638 kg, Indonesia 5096 kg, Brazil 4640 kg). The yield and the soil fertility can be improved with scientific applications of fertilizers.

Overall, India's high dependence on agriculture growth, particularly in terms of yields given land scarcity, to feed a growing population, relatively low per capita consumption of fertilisers and lack of scientific application leading to low yields, increasing awareness amongst farmers, rising MSPs of various crops and increasing proportion of irrigated land would continue to support the growth of the domestic industry, going forward.

Global capacities and production: Overall, the global fertilizer sales in 2017-18 were estimated to be around 187 MMT nutrients, i.e. increase of 0.9% over 2016-17. The fertilizer demand was relatively static in Europe and East Asia, while modest growth prevailed in Latin America and Africa. The demand was subdued in North America, South Asia and West Asia. The demand is expected to grow by 0.9% CAGR 189 MMT in 2018-19 (Source: IFA).

Globally the nitrogenous fertilisers production is widespread due to easy availability of key raw material, natural gas. Consequently, the global N fertilisers industry is less consolidated vis-a-vis the P&K fertilisers industry. India is the second largest producer and consumer of N fertilisers next to China. (Source: FAI)

For phosphate and potash fertilisers, there are only a few large suppliers as rock phosphate and potash mineral reserves are available only in certain regions globally. India is the second largest consumer for phosphorous fertilisers and fourth largest consumer for the potash fertilisers. However, the production is limited for phosphorus fertilisers while there is no established source for potash reserves in India. As a result, India is dependent on imports for meeting its fertiliser requirement. Hence, the bargaining power for the importing nations like India is limited to some extent as these suppliers have historically formed cartels.

Global urea prices have softened in last four years; near to medium term outlook remains subdued: Urea prices are a function of the input energy costs and demand. Urea prices have declined significantly over past four years owing to decline in energy prices and increase in Chinese supplies as coal prices declined significantly. Global urea prices have averaged around \$250/MT for last five years (February 2014-February 2019) against \$341/MT for the five-year period before (Jan 2009-Jan 2014).

China exerts significance influence on the global urea price dynamics as ~44% of the global urea capacity is based out of the country. Majority of the Chinese urea capacity is coal based and with decline in coal price since FY2012, cost of production for Chinese players has declined significantly. As a result, the share of Chinese exports in global urea exports has been on an upward trend since FY2012 rising from 16% of global urea trade in CY2012 to ~29% in CY2015 and downward pressure on urea prices. However with recent crackdown of the Chinese government on polluting units, Chinese exports have declined in CY2018, which has provided some support to international urea prices recently. However, commissioning of capacities in low gas costs regions like U.S, Russia and Middle-East over next two-three years along with India looking at commissioning nearly 7-8 MMT of urea capacities in the next 3-4 years to achieve self sufficiency in urea production, the exportable surplus in the global markets will increase as urea consumption is expected to grow at a slower pace. Given these factors, ICRA research believes that urea prices will remain in the range of \$240-\$300/MT which would also be a reflection of expected supply increases over medium to long term.

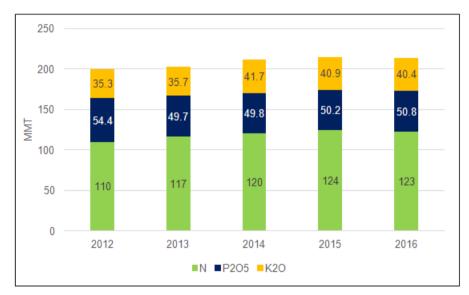


Exhibit 30 – Trends in Fertiliser Production Globally (MMT, On Nutrient Basis)
(Source: FAI, ICRA Research)

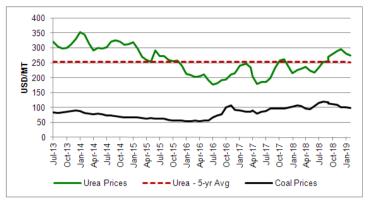


Exhibit 31 - Urea International Price Trends

DAP prices to be driven by Chinese supplies and Indian demand: Global prices have fluctuated significantly during the past decade. Prices had seen downward pressure in FY2014 owing to lower imports by India post implementation of the Nutrient Based Subsidy (NBS) scheme which led to significant increase in the retail price of phosphatic fertilisers vis-a-vis urea and thus leading to lower demand. International DAP prices have remained firm at levels near \$400/MT over the last twelve months. The prices have witnessed upward bias driven by increase in raw material prices and lower global production due to lower operating rates in China, plant shutdowns in the US and slow ramp up of some new capacities. The prices however have started moderating in the YTD CY2019 so far and are expected to moderate given the weak demand for P&K fertilisers in India given the weak monsoon and low reservoir levels in the rabi season. While few capacity additions are planned in CY2019, no further capacity additions have been announced which should help in supporting the phosphatic prices in the medium term.

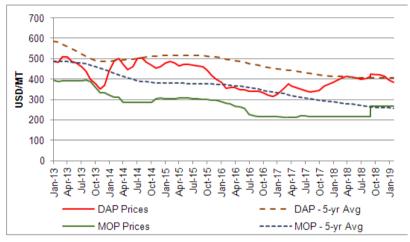


Exhibit 32 - DAP, MOP: International Price Trends

(Source: indexmundi.com, ICRA Research)

MOP prices have declined following collapse of BPC and higher supply vis-a-vis demand: Global sales and prices of potash have fluctuated over the past decade, with sales varying between 50-55 MMT in the last few years. The potash (MOP) supply is strongly concentrated as the mines are concentrated in specific regions — Canada, former CIS (Commonwealth of Independent States, primarily Russia and Belarus), Germany, Israel, Jordan, Chile, etc. Further, the suppliers have made marketing arrangements/cartels to ensure bargaining power. The industry had been largely organised, till 2013, as a duopoly between Belarusian Potash Company (BPC) and Canpotex (Canadian Potash Exporters), who had a market share of ~60-65% of the global production of potash. In July 2013, Uralkali pulled out of BPC, its marketing joint venture with Belaruskali accusing the latter of selling potash outside its marketing agreement. As BPC was the largest supplier in the international market, having a 35% market share in CY2012, the collapse of BPC, along with reduced demand from China and India, led to significantly lower prices of MOP, wherein the prices of MOP fell from US\$ 393/ MT in July 2013 to US\$ 305/ MT in July 2015. Since then potash prices have remained subdued and the Indian contract for the current season is at ~\$290/MT. Going forward, ICRA research expects MOP prices to remain stable in FY2019

and H1 FY2020 given the finalisation of the Chinese and Indian contracts and despite re-opening of the Canadian mines as global producers undertake output cuts. Possible revival of ties between Uralkali and Belaruskali may help in price recovery for MOP; however, any concrete development on this front remains to be seen.

SUMMARY OF OUR BUSINESS

Overview

We are an agri-input Company focused on manufacturing, distribution and retailing of a wide range of crop yield enhancing and protection products. Our product portfolio includes crop protection, crop nutrients, seeds, veterinary feed supplements. Further, in order to secure supply of sulphuric acid, one of our key ingredients, we also ventured into manufacturing of sulphuric acid. We produce sulphuric acid as well as other sulphuric acid based chemicals like LABSA and oleum that have wider applications across industries like agrochemicals, veterinary feed supplements, pharmaceuticals, synthetic detergents etc. Our range of product encompasses products across the agri-value chain viz., from seeds to crop nutrients products to crop protection products and also veterinary feed supplements.

Majority of our sales is from branded products like "FAST" (trademark registered), "MOTOX - 10G" (trademark registered), "SAMRAT ATRAZINE 50% WP" (trademark unregistered) and "MEGA IMIDA" (trademark unregistered) being brands for crop protection; "AJAY (14-35-14)" (trademark registered) and "AJAY (20-20-0)" (trademark registered) being brands for NPK mixture crop nutrient products; "ANNADATA SINGLE SUPER PHOSPHATE" (trademark unregistered) being brand for single super phosphate; "ABHAYA CAL MIX" (trademark registered) being brand for di-calcium phosphate and "APURVA SEEDS" (trademark registered by our Subsidiary) being brand for seeds. For complete details of brands/ trademarks registered by our Company, please refer chapter titled "Government and Other Approvals" on page 449 of this Red Herring Prospectus. To ensure timely supply and availability of our products as well as achieve last mile connectivity with the farmers, we have set-up Company operated depots at 11 locations across India that are established based on the agricultural belts and / or having ease of connectivity with our dealer network. We have also appointed C & F Agents in 4 locations. Our products are distributed from our depots / manufacturing location based warehouses/ C & F Agents to a network of approximately 8,000 dealers spread across various states in India. Further, our Company has also set-up a chain of company operated retail outlets known as Kisan Seva Kendras in the East and West Godavari, Vizianagaram, Srikakulam, Visakhapatnam and Krishna districts of Andhra Pradesh; Warangal district of Telangana; and Koppal, Raichur, Bellary and Gadag districts of Karnataka where our primary manufacturing operations are conducted as a channel of direct sales to our end customers.

Our Company is a part of the K.P.R. group based out of East Godavari district of Andhra Pradesh. The group has interests in agri-inputs, chemicals, rice mills and poultries. One of our Promoters, Rajasekhar Reddy Kovvuri along with other partners entered into business of agrochemicals and fertilisers through a partnership firm M/s. Mega Chemicals and Fertilisers on January 17, 2000. Pursuant to a Partnership Deed – Change in Constitution dated March 1, 2003, our Promoters Venkata Mukunda Reddy Karri and Papa Reddy Kovvuri also became partners amongst other partners of M/s. Mega Chemicals and Fertilisers. Post incorporation of our Company in the year 2007, the assets and liabilities of M/s. Mega Chemicals & Fertilisers were transferred to our Company. For further details, see the chapter titled "History and Certain Corporate Matters" on page 214 of this Red Herring Prospectus. Over the years, we have focused on organic growth by investing to increase our production capacities and diversify our product range from being only a crop protection product company to wide product portfolio based agri-input company.

As on March 31, 2019, we have a wide product portfolio across the agri-value chain as noted below –

- Crop Protection Products registrations of 156 formulations from CIB;
- Crop Nutrient Products single super phosphate, 11 grades of NPK mixture fertilizers, micro nutrients and bio products;
- Seeds 83 variety of seeds spanning various field and vegetable crops for which we have received centralised seed license certification for marketing and/or research and trial marketing;
- Veterinary Feed Supplements di-calcium phosphate for animal feed and also for use in pharmaceutical industry; and
- Sulphuric Acid production of sulphuric acid and sulphuric acid based chemicals like LABSA and oleum for variety of industrial applications including agrochemicals, pharmaceuticals, etc.

We operate three manufacturing facilities viz one each at Balabhadrapuram and Biccavolu in East Godavari

district of Andhra Pradesh and one in Koppal district, Karnataka and our seed processing unit is located in Warangal district, Telangana which is operated under our wholly-owned subsidiary, Sri Sai Swarupa Seeds Private Limited. We have an installed capacity of 555,000 MTPA of crop nutrient products, 21,560 MTPA of crop protection products, 34,560 MTPA for veterinary feed supplements, 175,800 MTPA for chemicals and the installed capacity of our seed processing unit is 15,000 MTPA. We have also set-up a waste heat recovery plant at our manufacturing facility at Biccavolu, East Godavari as well as Koppal, Karnataka to generate power in order to optimally use the steam produced during the manufacturing of sulphuric acid. The aggregate capacity of our waste heat recovery power plants is 2.5 MW (1.5 MW at Biccavolu, Andhra Pradesh and 1 MW at Koppal, Karnataka) which caters to our captive power requirements at our manufacturing facilities.

We have a quality control laboratory at (i) Biccavolu facility, Andhra Pradesh; (ii) Balabhadrapuram facility, Andhra Pradesh; (iii) Warangal facility, Telangana; and (iv) Koppal facility, Karnataka, which primarily monitors the quality of our major raw materials and finished goods. Further, we have received quality control certifications relating to our products and manufacturing facilities including EMS 14001:2015 certificate for operating as environmental management system for our manufacturing facilities located at Biccavolu and Balabhadrapuram, Andhra Pradesh and Koppal, Karnataka having scope of manufacturing and supply of pesticides, fertilizers, chemicals, API's and animal nutrients; OHSAS 18001:2007 certificate for operating as occupational health and safety management system for Biccavolu facility and Balabhadrapuram facility, Andhra Pradesh and Koppal facility, Karnataka having scope of manufacturing and supply of pesticides, fertilizers, chemicals, API's and animal nutrients; ISO 9001:2015 certificate for operating as quality management system for manufacturing facilities at Balabhadrapuram and Bicaavolu, Andhra Pradesh having scope of manufacturing & supply of pesticides, fertilizers, chemicals, bulk drugs and animal nutrients; license as per IS 5470:2002 for the product dicalcium phosphate animal feed grade for manufacturing facility at Biccavolu, Andhra Pradesh and license as per IS 1664:2002 for the product mineral mixture supplementing cattle feed type 1 and 2 for manufacturing facility at Biccavolu, Andhra Pradesh. For further details please refer to our chapter titled "Key Regulations and Policies" appearing on page 201 of this Red Herring Prospectus.

As on March 31, 2019, we had a total workforce of 1,332 (including 130 contract labourers).

The table below provides information regarding total revenue from operations (net of excise duty) on consolidated basis, including subsidy from the government relating to various business verticals for the last three Fiscals:

(Unless stated otherwise, ₹ in million)

| Segments | Fiscal 2016 | | Fise | cal 2017 | | Fiscal 2018 |
|--------------|-------------|--------------|-----------|--------------|----------|--------------|
| | Net Sales | % of revenue | Net Sales | % of revenue | Net | % of revenue |
| | | from | | from | Sales | from |
| | | operations | | operations | | operations |
| Fertilisers* | 4,075.05 | 70.25 | 4,102.28 | 70.28 | 3,551.57 | 59.21 |
| Chemicals | 450.97 | 7.77 | 445.55 | 7.63 | 618.42 | 10.31 |
| Pesticides | 1003.18 | 17.29 | 1,017.01 | 17.42 | 1,550.16 | 25.84 |
| Seeds | 271.66 | 4.68 | 272.54 | 4.67 | 277.98 | 4.63 |
| Total | 5,800.87 | 100.00 | 5,837.38 | 100.00 | 5,998.13 | 100.00 |

^{*}including veterinary feed supplements and trading in fertilisers

OUR STRENGTHS

We believe that the following are our key competitive strengths:

1. Wide agri-input product portfolio with presence across the agri-value chain enabling diversification of revenue risk

Over the years, we have grown significantly on account of diversification of our product range from being only a crop protection product company in the year 2007 to a wide agri-input product portfolio company. Our range of product encompasses products across the agri-value chain viz., from seeds to crop nutrients products to crop protection products and also veterinary feeds supplements. Today, we have a diversified portfolio including (i) registrations of 156 formulations in the crop protection products from CIB; (ii) Single super phosphate fertilizer, 11 grades of NPK mixture fertilizers, micro nutrients and bio products under crop nutrient products; (iii) 83 variety of seeds; (iv) Di-calcium phosphate which is used for veterinary feed supplements and also for use in the pharmaceuticals industry; and (v) sulphuric acid and sulphuric acid based chemicals like DMS, LABSA and

oleum for variety of industrial applications including agrochemicals, pharmaceuticals, etc.

Further, we believe our continued engagement with the dealers and wide reach to the farmers has helped us to understand the specific product requirements of end customers thereby enabling us to identify new product opportunities from time to time. This along with our objective of being present across the agri-value chain and meet the growing needs of farmers has enabled us to widen our product portfolio which has also helped us to derisk our revenues.

2. Strong and growing distribution network

In order to ensure timely supply and availability of our products as well as achieve last mile connectivity with the farmers, we have set-up company operated depots at 11 locations and also have C & F Agents at 4 locations across India that are established based on the location of the agricultural belts and / or for having ease of connectivity with our dealer network. Our products are distributed from our depots and manufacturing location based warehouses to a network of approximately 8,000 dealers/distributers spread across various states in India. Further, as on March 31, 2019, our Company has also set-up a chain of 126 Company operated retail outlets known as Kisan Seva Kendras in the East and West Godavari districts; Srikakulam, Vizianagaram, Visakhapatnam and Krishna district of Andhra Pradesh; Warangal district of Telangana as well as Koppal, Raichur, Bellary and Gadag districts of Karnataka, where our primary manufacturing operations are conducted as a channel of direct sales to our end customers, which also enables us to showcase our variety of products. We believe, our growing distribution network facilitates efficient sales and brand visibility of our products in the markets where we operate.

We have a strong marketing team of 145 people as on March 31, 2019, who are in touch with our dealer network on a regular basis to understand demand patterns and also offer them various incentive structures, payment patterns, etc. in order to push our product sales. Further, our sales personnel visit various villages on periodic basis to conduct camps to educate farmers and dealers on the various products of our Company, application procedures and the related benefits. In order to provide support services to our end customers and dealers, we have also set-up a dedicated toll-free helpline for delivering product information, technical details, etc. This has helped us to reach and establish connectivity with our end customers. Further, we believe our strong relationship with our dealers and our chain of company operated stores has enabled us to introduce new products in our existing markets within a short time frame.

3. Material sourcing capabilities

We believe that the availability of multiple raw material providers across various jurisdictions for our varied range of products helps us in not being dependent on a single or limited number of suppliers. We source our technicals, chemicals, urea, DAP, MOP and other generic active ingredients in their finished form from third party manufacturers, domestically as well as internationally depending on the availability and pricing dynamics. We continue to develop and maintain our relationship with the third party suppliers to ensure timely delivery of raw materials.

Further, our Company is registered with Department of Fertilisers as a certified importer of P&K fertilisers, which we import and process into various grades of NPK mixtures and then subsequently sell them under our brand. Further, our Company is also licensed to import some technical products which are primary raw materials for some of our crop protection products. We do not have to depend on third party for sourcing these materials. Our ability to directly source raw materials enables us to plan our production and allocate resources effectively.

4. Certified manufacturing facilities

Our Company operates three manufacturing facilities *viz* one each at Balabhadrapuram and Biccavolu in East Godavari district of Andhra Pradesh and one in Koppal district, Karnataka and our seed processing unit is located in Warangal district, Telangana which is operated under our wholly-owned subsidiary, Sri Sai Swarupa Seeds Private Limited. We have an installed capacity of 555,000 MTPA of crop nutrient products, 21,560 MTPA of crop protection products, 34,560 MTPA for veterinary feed supplements, 175,800 MTPA for chemicals and the install capacities of our seed processing unit is 15,000 MTPA. Our combined installed capacities for production of sulphuric acid is 420 TPD used for both captive consumption as well as external sales. We have also set-up a waste heat recovery plant at our manufacturing facility at Biccavolu, East Godavari as well as Koppal, Karnataka to generate power in order to optimally use the steam produced during the manufacturing of sulphuric acid. The aggregate capacities of our waste heat recovery power plants is 2.5 MW

(1.5 MW at Biccavolu, Andhra Pradesh and 1 MW at Koppal, Karnataka) which caters to our captive power requirements at our manufacturing facilities.

We have a quality control laboratory at (i) Biccavolu facility, Andhra Pradesh, (ii) Balabhadrapuram facility, Andhra Pradesh; (iii) Warangal facility, Telangana; and (iv) Koppal facility, Karnataka, which primarily monitors the quality of our major raw materials. Further, we have received quality control certifications relating to our products and manufacturing facilities including EMS 14001:2015 certificate for operating as environmental management system for our manufacturing facilities located at Biccavolu, Balabhadrapuram and Koppal having scope of manufacturing and supply of pesticides, fertilizers, chemicals, API's and animal nutrients; OHSAS 18001:2007 certificate for operating as occupational health and safety management system for our manufacturing facilities located at Balabhadrapuram and Koppal having scope of manufacturing and supply of pesticides, fertilizers, chemicals, API's and animal nutrients; ISO 9001:2015 certificate for operating as quality management system for our manufacturing facilities located at Biccavolu and Balabhadrapuram having scope of manufacturing and supply of pesticides, fertilizers, chemicals, bulk drugs and animal nutrients; license as per IS 5470:2002 for the product di-calcium phosphate animal feed grade for our Biccavolu facility and license as per IS 1664:2002 for the product mineral mixture supplementing cattle feed type 1 and 2 for our manufacturing facility located at Biccavolu. For further details please refer to our chapter titled "Government and Other Approvals" appearing on page 449 of this Red Herring Prospectus.

5. Experienced Promoters and management team

Our Promoters have played a key role in developing our business and we benefit from their significant experience in the agri-input industry. Our individual promoters traditionally were into the business of rice mills and poultry farming. For details in relation to our Promoters and the experience of our Key Managerial Personnel, see "Our Promoters, Promoter Group and Group Entities" and "Our Management" on pages 237 and 222, respectively of this Red Herring Prospectus. We believe that the domain knowledge and experience of our Promoters and our management team provides us with an advantage as we seek to grow in our existing markets and enter new geographies. We believe that our management team's industry experience, knowledge and relationships with suppliers and customers have led to growth in the past. Our management's ability to identify new avenues of growth and implement our business strategies in efficient manner has been one of the important factors towards our Company's growth.

Business Strategy

1. Enhance product offering

We will continue to identify related product opportunities based on market trends and intelligence, feedback from our dealer network and identify opportunities in the off-patent chemistry products.

2. Geographical expansion

Currently, our products are marketed in Andhra Pradesh, Telangana, Maharashtra, Odisha, Rajasthan, Bihar, Tamil Nadu, Kerala, Karnataka, Punjab, Haryana, Jharkhand and Madhya Pradesh. We intend to expand our reach in these states by appointing more dealers. We also intend to market our products in other parts of India, namely, Uttar Pradesh, Himachal Pradesh, Chhattisgarh and West Bengal thereby increasing our footprint.

3. Increase our market penetration

To further strengthen our timely supply and availability of our products as well as achieve last mile connectivity with the farmers around our manufacturing facilities, our Company has set up Kisan Seva Kendras – Company Operated retail stores. Currently, our Company has these stores in and around the districts of Andhra Pradesh Koppal, including Srikakulam, Vizianagaram, Vishakhapatnam, East and West Godavari and Krishna; in Karnataka around Gadag, Bellary and Raichur districts and in Warangal district of Telangana which are closer to our manufacturing units. Further, to deepen our connectivity as well as expand our reach, our Company will explore the possibility to increase the dealer network across various states in India.

SUMMARY OF FINANCIAL INFORMATION

The following tables set forth the summary of our standalone and consolidated restated financial information for and as of Fiscals 2014, 2015, 2016, 2017, 2018 and nine months period ended December 31, 2018. These financial statements have been presented in accordance with IndAS and the Companies Act and restated in accordance with the Companies Act and the SEBI ICDR Regulations and are presented in the chapter titled "Financial Statements" on page 256 of this Red Herring Prospectus. The summary financial statements presented below should be read in conjunction with our Restated Financial Statements, the notes and annexure thereto and the chapter titled "Management's Discussion and Analysis of Financial Condition and Results of Operations" on page 410 of this Red Herring Prospectus.

RESTATED CONSOLIDATED SUMMARY STATEMENT OF ASSETS AND LIABILITIES

(₹ in Millions)

| | (₹ in Millions) | | | | | ions) |
|-------------------------------------|-------------------|----------------|----------------|----------------|----------------|----------------|
| | | | As | | | |
| Particulars | December 31, 2018 | March 31, 2018 | March 31, 2017 | March 31, 2016 | March 31, 2015 | March 31, 2014 |
| (1) ASSETS | 21,2010 | 21, 2010 | 31,2017 | 31, 2010 | 21, 2010 | 21, 2014 |
| Non-current assets | | | | | | |
| (a) Property, Plant and Equipment | 2,163.53 | 2,311.04 | 2,458.26 | 2,466.97 | 2,204.36 | 2,170.65 |
| (b) Capital work-in-progress | 0.38 | _ | 1.43 | 4.38 | 35.76 | 40.35 |
| (c) Goodwill | 3.60 | 3.60 | 3.60 | 3.60 | 3.60 | 3.60 |
| (d) Other Intangible assets | 0.44 | 0.49 | 0.55 | 0.61 | - | |
| (e) Financial Assets | 0.11 | 0.15 | 0.55 | 0.01 | | |
| (i) Investments | _ | _ | 105.39 | 105.39 | 105.39 | 114.55 |
| (ii) Trade receivables | 439.14 | 403.25 | 389.47 | 382.99 | 198.56 | 138.02 |
| (iii) Loans | 129.89 | 127.36 | 112.19 | 72.45 | 14.67 | 42.17 |
| (2) Current assets | | | | | | |
| (a) Inventories | 2,905.26 | 2,927.96 | 3,237.92 | 2,634.43 | 1,965.01 | 2,090.59 |
| (b) Financial Assets | | | | | | |
| (i) Trade receivables | 2,430.17 | 2,356.17 | 2,164.74 | 1,988.71 | 2,531.63 | 2,306.54 |
| (ii) Cash and cash equivalents | 131.87 | 146.37 | 159.61 | 187.66 | 185.27 | 177.02 |
| (iii) Loans | 119.92 | 105.97 | 78.07 | 256.19 | 153.33 | 105.41 |
| (c) Other current assets | 33.71 | 25.06 | 22.64 | 26.96 | 6.42 | 2.73 |
| Total Assets | 8,357.91 | 8,407.28 | 8,733.87 | 8,130.34 | 7,403.99 | 7,191.64 |
| EQUITY AND LIABILITIES | | | | , | , | , , , , , |
| Equity | | | | | | |
| (a) Equity Share capital | 854.64 | 854.64 | 854.64 | 854.64 | 854.64 | 854.64 |
| (b) Other Equity | 1,669.36 | 1,393.44 | 1,096.80 | 868.88 | 677.75 | 444.60 |
| LIABILITIES | | | | | | |
| Non-current liabilities | | | | | | |
| (a) Financial Liabilities | | | | | | |
| (i) Borrowings | 618.35 | 803.81 | 520.72 | 672.05 | 1,093.44 | 1,441.15 |
| (b) Provisions | 16.75 | 14.62 | 13.86 | 11.76 | 7.02 | 2.86 |
| (c) Deferred tax liabilities (Net) | 362.27 | 358.72 | 319.54 | 330.22 | 306.63 | 280.78 |
| Current liabilities | | | | | | |
| (a) Financial Liabilities | | | | | | |
| (i) Borrowings | 2,344.54 | 2,520.68 | 2,712.20 | 2,588.16 | 2,388.14 | 2,083.57 |
| (ii) Trade payables | 1,851.12 | 1,838.58 | 2,741.75 | 2,042.07 | 1,415.39 | 1,529.92 |
| (b) Other current liabilities | 408.82 | 479.35 | 371.34 | 596.21 | 465.80 | 353.89 |
| (c) Provisions | 232.06 | 143.43 | 103.02 | 166.35 | 195.17 | 200.22 |
| Total Equity and Liabilities | 8,357.91 | 8,407.28 | 8,733.87 | 8,130.34 | 7,403.99 | 7,191.64 |

The above statement should necessarily be read with the basis of preparation and significant accounting policies appearing in Annexure 5 to the Restated Consolidated Financial information and statement of adjustments to audited standalone financial statements appearing in Annexure 6

RESTATED CONSOLIDATED SUMMARY STATEMENT OF PROFIT AND LOSS

(₹ in Millions)

| | | (₹ in Millions) For the Year/Period Ended | | | | | | | |
|-------|---|--|----------------|----------------|----------------|----------------|-------------------|--|--|
| | Doutionlone | | | | | | | | |
| | Particulars | December 31, 2018 | March 31, 2018 | March 31, 2017 | March 31, 2016 | March 31, 2015 | March 31, 2014 | | |
| I | Revenue From Operations | 4,825.32 | 5,998.13 | 5,837.38 | 5,800.87 | 5,974.38 | 6,129.30 | | |
| II | Other Income | 7.44 | 10.10 | 69.62 | 13.23 | 31.31 | 29.79 | | |
| III | Total Income (I+II) | 4,832.76 | 6,008.22 | 5,907.00 | 5,814.10 | 6,005.68 | 6,159.08 | | |
| IV | EXPENSES | | | | | | | | |
| | Cost of materials consumed | 3,271.33 | 4,064.42 | 2,963.47 | 3,792.90 | 3,934.72 | 3,693.70 | | |
| | Purchases of Stock-in-Trade | 35.98 | 71.19 | 971.79 | 234.12 | 17.92 | 456.30 | | |
| | Changes in inventories of finished goods, Stock-in – Trade and work-in-progress | 37.34 | 21.05 | 85.16 | (140.57) | 176.91 | 159.28 | | |
| | Employee benefits expense | 234.09 | 322.29 | 337.02 | 290.15 | 216.23 | 152.92 | | |
| | Finance costs | 367.47 | 466.93 | 550.05 | 508.73 | 487.64 | 499.41 | | |
| | Depreciation and amortization | 2071.7 | .00.75 | 220.02 | 200172 | 107101 | 1,7,1,1 | | |
| | expense | 150.81 | 207.71 | 198.95 | 175.49 | 143.04 | 131.72 | | |
| | Other expenses | 379.26 | 476.29 | 524.59 | 590.46 | 627.20 | 590.76 | | |
| | Total expenses (IV) | 4,476.29 | 5,629.88 | 5,631.02 | 5,451.26 | 5,603.67 | 5,684.08 | | |
| V | Profit/(loss) before exceptional items and tax (I- IV) | 356.47 | 378.34 | 275.98 | 362.84 | 402.02 | 475.00 | | |
| VI | Exceptional Items | - | - | - | - | 6.64 | 47.72 | | |
| VII | Profit/(loss) before tax (V-VI) | 356.47 | 378.34 | 275.98 | 362.84 | 395.37 | 427.28 | | |
| VIII | Tax expense: | | | | | | | | |
| | (1) Current tax | 102.29 | 77.45 | 59.25 | 96.18 | 87.24 | 120.78 | | |
| | (2) MAT Credit | (25.27) | (34.82) | - | - | - | (2.42) | | |
| | (3) Deferred tax | 3.54 | 39.18 | (10.68) | 23.59 | 25.85 | 24.83 | | |
| IX | Profit (Loss) for the period from continuing operations (VII-VIII) | 275.90 | 296.52 | 227.41 | 243.07 | 282.28 | 284.10 | | |
| X | Profit/(loss) from discontinued operations | _ | - | - | - | - | 3.74 | | |
| XI | Tax expense of discontinued operations | - | - | - | - | - | 1.27 | | |
| XII | Profit/(loss) from Discontinued operations (after tax) (X-XI) | - | - | - | - | - | 2.47 | | |
| XIII | Profit/(loss) for the period (IX+XII) | 275.90 | 296.52 | 227.41 | 243.07 | 282.28 | 286.56 | | |
| XIV | Other Comprehensive Income | - | - | - | - | - | - | | |
| | A (i) Items that will not be reclassified to profit or loss | - | - | - | - | - | - | | |
| | (ii) Income tax relating to items that will not be reclassified to profit or loss | _ | _ | _ | _ | _ | _ | | |
| | B (i) Items that will be reclassified to profit or loss | | _ | _ | _ | _ | _ | | |
| | (ii) Income tax relating to items that will be reclassified to profit or loss | | - | | - | - | | | |
| XVI | Total Comprehensive Income for the period (XIII+XIV)(Comprising Profit (Loss) and Other Comprehensive Income for the period) Earnings per equity share (for continuing operation): | 275.90 | 296.52 | 227.41 | 243.07 | 282.28 | 286.56 | | |
| A V I | | | | | | | | | |

| | (1) Basic | 3.23 | 3.47 | 2.66 | 2.84 | 3.30 | 3.35 |
|-------|---|------|------|------|------|------|------|
| | (2) Diluted | 3.23 | 3.47 | 2.66 | 2.84 | 3.30 | 3.35 |
| XVII | Earnings per equity share (for discontinued operation): | - | - | - | - | - | - |
| | (1) Basic | - | - | - | - | - | - |
| | (2) Diluted | - | _ | _ | _ | _ | - |
| XVIII | Earnings per equity share(for discontinued & continuing operations) | | | | | | |
| | (1) Basic | 3.23 | 3.47 | 2.66 | 2.84 | 3.30 | 3.35 |
| | (2) Diluted | 3.23 | 3.47 | 2.66 | 2.84 | 3.30 | 3.35 |

The above statement should necessarily be read with the basis of preparation and significant accounting policies appearing in Annexure 5 to the Restated Consolidated Financial information and statement of adjustments to audited standalone financial statements appearing in Annexure 6.

RESTATED CONSOLIDATED SUMMARY OF CASH FLOW STATEMENT

(₹ in Millions)

| | | | | | | (₹ in Milli | ions) |
|---|---|--------------------------|----------------|----------------|----------------|----------------|----------------|
| | | | Fo | or the Perio | d/Year end | ed | |
| | PARTICULARS | Decemb er 31, 2018 | March 31, 2018 | March 31, 2017 | March 31, 2016 | March 31, 2015 | March 31, 2014 |
| A | Cash Flow from Operating Activities | | | | | | |
| | Profit/(Loss) Before Tax, as restated | 356.47 | 378.34 | 275.98 | 362.84 | 395.37 | 431.02 |
| | Adjustments for : | | | | | | |
| | Depreciation and Amortisation Expense | 150.81 | 207.71 | 198.95 | 175.49 | 143.04 | 131.73 |
| | Mat Credit Entitlement | 25.27 | 34.82 | - | - | - | 2.42 |
| | (Profit)/Loss on Sale of Fixed Assets | (1.18) | 1.09 | 0.78 | 0.14 | 0.85 | 45.88 |
| | (Profit)/Loss on Sale of Investments | - | - | - | - | 6.64 | 2.49 |
| | Provision for Doubtful debts | 1.89 | 2.51 | 2.91 | 2.90 | 10.83 | 7.32 |
| | Unrealised gain on stocks related to | | | | | | |
| | consolidation | 0.02 | 0.12 | 0.50 | (0.51) | (0.24) | - |
| | Finance Cost | 367.47 | 466.93 | 550.05 | 508.73 | 487.64 | 510.41 |
| | Interest Income | (5.88) | (8.64) | (7.49) | (11.91) | (12.55) | (15.62) |
| | Operating Profit/(Loss) before Working Capital Adjustments | 894.87 | 1,082.89 | 1,021.68 | 1,037.67 | 1,031.60 | 1,115.65 |
| | Adjustments for: | | | | | | |
| | (Increase)/ Decrease in Inventories | 22.70 | 309.96 | (603.48) | (669.42) | 125.58 | 359.58 |
| | (Increase)/ Decrease in Trade receivables | (111.79) | (207.74) | (185.44) | 355.55 | (296.45) | (456.75) |
| | (Increase)/ Decrease in Short Term Loans and Advances | (13.95) | (27.90) | 178.12 | (102.86) | (47.91) | (9.15) |
| | (Increase)/Decrease in Long Term Loans & | 27.94 | 14.22 | (02.20) | (97, 10) | 90.90 | (4.10) |
| | Advances | 37.84 | 14.33 | (92.20) | (86.19) | 89.80 | (4.10) |
| | (Increase)/ Decrease in Other Current Assets | (8.63) | (0.32) | 7.22 | (19.13) | (7.38) | 3.70 |
| | Increase/ (Decrease) in Trade Payables Increase/ (Decrease) in Other Current | 12.55 | (903.15) | 699.71 | 626.69 | (114.51) | (160.47) |
| | Liabilities | (64.70) | 101.33 | (239.68) | 127.73 | 117.86 | (9.24) |
| | Increase/ (Decrease) in Short Term Provisions | 2.84 | 8.48 | 7.30 | 5.25 | 1.21 | 0.43 |
| | Proceeds from Long Term Provisions | 2.12 | 0.77 | 2.10 | 4.74 | 4.16 | 0.66 |
| | Cash Generated from/(Used in) Operations | 773.86 | 378.63 | 795.30 | 1,280.03 | 903.94 | 840.31 |
| | Direct Taxes Paid | (56.86) | (75.02) | (25.98) | (102.47) | (182.59) | (42.46) |
| | Net Cash Flow from/(Used in) Operating | | | | | | |
| | Activities (A) | 716.99 | 303.61 | 769.33 | 1,177.56 | 721.35 | 797.85 |
| В | Cash Flow from Investing Activities | | | | | | |
| | Purchase of Fixed Assets | (4.45) | (61.35) | (188.93) | (407.72) | (173.85) | (120.91) |
| | Sale of Fixed Assets | 2.00 | 1.27 | 0.91 | 0.90 | 0.83 | 99.51 |
| | Purchase of Investments | - | - | - | - | - | (12.60) |
| | (Investments in)/Sale in Subsidiaries and Associates | - | 105.39 | - | - | 2.52 | - |
| | Interest Income | 5.86 | 6.54 | 4.59 | 10.51 | 16.24 | 11.92 |
| | Investment Subsidy Received | _ | - | _ | - | 4.38 | 2.50 |
| | Net Cash Flow from/(Used in) Investing Activities (B) | 3.41 | 51.84 | (183.43) | (396.31) | (149.88) | (19.58) |
| C | Cash Flow from Financing Activities | | | | | | |
| | Refund of Share Application Money | - | - | - | - | (1.84) | - |
| | Proceeds from/(Repayment of) Long Term Borrowings from Banks & Financial Institutions | (197.42) | 283.09 | (151.33) | (171.39) | 287.18 | (352.64) |
| | Proceeds/(Repayments) from Short Term | | | , | | | . / |
| | Borrowings Long Term Borrowings Received / (Repaid) | (173.00) | (172.88) | 237.00 | 197.89 | 185.80 | 114.38 |
| | to Related Party | 11.96 | (10.55) | (112.00 | (250.00) | (634.90) | (193.37) |
| | Short Term Borrowings Received / (Repaid) | (3.14) | (18.65) | (112.96) | 2.13 | 118.77 | - |

| to Related Party | | | | | | |
|---|----------|----------|----------|----------|----------|----------|
| Dividends Paid (Including Tax thereon) | - | - | (51.43) | (51.43) | (24.65) | (33.33) |
| Interest Paid | (373.31) | (460.25) | (535.24) | (506.04) | (493.59) | (504.45) |
| Net Cash Flow from/(Used in) Financing | | | | | | |
| Activities (C) | (734.91) | (368.69) | (613.95) | (778.85) | (563.22) | (969.40) |
| Net Increase /(Decrease) in Cash and Cash | | | | | | |
| Equivalents (A+B+C) | (14.50) | (13.25) | (28.05) | 2.40 | 8.25 | (191.13) |
| Cash and Cash Equivalents at the Beginning of | | | | | | |
| the Period/Year | 146.37 | 159.61 | 187.66 | 185.27 | 177.02 | 368.15 |
| Cash and Cash Equivalents at the End of the | | | | | | |
| Period/Year* | 131.87 | 146.37 | 159.61 | 187.66 | 185.27 | 177.02 |
| *Cash and Cash Equivalents at the End of | | | | | | |
| the Period/Year (Refer Annexure No.14) | | | | | | |
| Cash On Hand | 2.59 | 4.45 | 5.11 | 4.53 | 4.74 | 2.09 |
| Balances with banks | | | | | | |
| Current Accounts | 1.88 | 4.40 | 6.13 | 30.78 | 60.12 | 22.45 |
| Balances held as Margin Money against | | | | | | |
| Bank Guarantees | 127.40 | 137.52 | 148.37 | 152.36 | 120.41 | 152.48 |
| | 131.87 | 146.37 | 159.61 | 187.66 | 185.27 | 177.02 |

The above statement should necessarily be read with the basis of preparation and significant accounting policies appearing in Annexure 5, Notes to the Restated Consolidated Financial Information and Statement of adjustments to audited financial statements appearing in Annexure 6.

RESTATED STANDALONE SUMMARY STATEMENT OF ASSETS AND LIABILITIES

(₹ in Millions)

| | (₹ in Millions) | | | | | | |
|------------------------------------|-------------------|-------------------|----------------|----------------|----------------|-------------------|--|
| | | | As a | t | | | |
| Particulars | December 31, 2018 | March 31, 2018 | March 31, 2017 | March 31, 2016 | March 31, 2015 | March 31, 2014 | |
| (1) ASSETS | | | | | | | |
| Non-current assets | | | | | | | |
| (a) Property, Plant and Equipment | 2,131.92 | 2,279.90 | 2,425.29 | 2,431.28 | 2,166.34 | 2,132.61 | |
| (b) Capital work-in-progress | 0.38 | - | 1.43 | 4.38 | 35.76 | 40.35 | |
| (c) Goodwill | - | - | - | - | - | - | |
| (d) Other Intangible assets | 0.44 | 0.49 | 0.55 | 0.61 | - | - | |
| (e) Financial Assets | | | | | | | |
| (i) Investments | 12.60 | 12.60 | 117.99 | 117.99 | 117.99 | 127.15 | |
| (ii) Trade receivables | 428.35 | 392.70 | 371.02 | 352.90 | 180.10 | 128.75 | |
| (iii) Loans | 129.55 | 127.03 | 111.85 | 71.97 | 14.48 | 41.62 | |
| (2) Current assets | | | | | | | |
| (a) Inventories | 2,818.23 | 2,830.84 | 3,142.50 | 2,527.21 | 1,891.78 | 2,050.95 | |
| (b) Financial Assets | | | | | | | |
| (i) Trade receivables | 2,346.72 | 2,291.36 | 2,115.67 | 1,960.17 | 2,500.65 | 2,281.57 | |
| (ii) Cash and cash | | , | ĺ | , | | , | |
| equivalents | 131.30 | 145.86 | 158.06 | 185.68 | 183.04 | 175.92 | |
| (iii) Loans | 145.80 | 133.48 | 106.24 | 291.58 | 199.62 | 124.10 | |
| (c) Other current assets | 33.71 | 25.04 | 22.62 | 26.96 | 6.42 | 2.73 | |
| Total Assets | 8,179.00 | 8,239.30 | 8,573.22 | 7,970.73 | 7,296.19 | 7,105.75 | |
| EQUITY AND LIABILITIES | | | | | | | |
| Equity | | | | | | | |
| (a) Equity Share capital | 854.64 | 854.64 | 854.64 | 854.64 | 854.64 | 854.64 | |
| (b) Other Equity | 1,591.67 | 1,325.85 | 1,043.29 | 825.73 | 642.54 | 419.28 | |
| LIABILITIES | | | | | | | |
| Non-current liabilities | | | | | | | |
| (a) Financial Liabilities | | | | | | | |
| (i) Borrowings | 616.71 | 803.44 | 520.72 | 672.05 | 1,093.23 | 1,440.47 | |
| (b) Provisions | 16.46 | 14.35 | 13.58 | 11.45 | 6.81 | 2.79 | |
| (c) Deferred tax liabilities (Net) | 358.93 | 355.58 | 315.56 | 326.24 | 302.88 | 277.52 | |
| Current liabilities | | | | | | | |
| (a) Financial Liabilities | | | | | | | |
| (i) Borrowings | 2,263.87 | 2,437.95 | 2,631.30 | 2,508.15 | 2,368.23 | 2,050.86 | |
| (ii) Trade payables | 1,844.01 | 1,831.32 | 2,736.41 | 2,035.86 | 1,398.03 | 1,530.24 | |
| (b) Other current liabilities | 403.78 | 476.42 | 357.85 | 574.56 | 440.63 | 333.70 | |
| (c) Provisions | 228.93 | 139.75 | 99.86 | 162.05 | 189.20 | 196.26 | |
| Total Equity and Liabilities | 8,179.00 | 8,239.30 | 8,573.22 | 7,970.73 | 7,296.19 | 7,105.75 | |

The above statement should necessarily be read with the basis of preparation and significant accounting policies appearing in Annexure 5 to the Restated Standalone Financial information and statement of adjustments to audited standalone financial statements appearing in Annexure 6

RESTATED STANANDALONE SUMMARY STATEMENT OF PROFIT AND LOSS

(₹ in Millions)

| | | | For the Year/Period Ended | | | | | | | |
|------|--|-------------------|---------------------------|----------------|----------------|----------------|-------------------|--|--|--|
| | Particulars | December 31, 2018 | March 31, 2018 | March 31, 2017 | March 31, 2016 | March 31, 2015 | March 31, 2014 | | | |
| I | Revenue From Operations | 4,620.83 | 5,720.15 | 5,564.84 | 5,529.21 | 5,738.27 | 5,929.47 | | | |
| II | Other Income | 10.52 | 14.75 | 75.34 | 15.71 | 31.31 | 29.49 | | | |
| III | Total Income (I+II) | 4,631.35 | 5,734.90 | 5,640.17 | 5,544.92 | 5,769.57 | 5,958.96 | | | |
| IV | EXPENSES | , | , | , | , | | , | | | |
| | Cost of materials consumed | 3,113.87 | 3,831.72 | 2,748.65 | 3,598.70 | 3,797.65 | 3,571.01 | | | |
| | Purchases of Stock-in-Trade | 53.18 | 93.84 | 986.86 | 227.65 | 2.64 | 415.29 | | | |
| | Changes in inventories of finished goods, Stock-in -Trade and work-in-progress | 27.49 | 26.39 | 86.55 | (134.32) | 163.65 | 175.85 | | | |
| | Employee benefits expense | 230.33 | 317.21 | 331.53 | 281.86 | 206.49 | 147.03 | | | |
| | Finance costs | 358.35 | 454.48 | 538.66 | 497.59 | 484.15 | 496.18 | | | |
| | Depreciation and amortization | | | | | | | | | |
| | expense | 148.54 | 204.95 | 196.18 | 172.69 | 140.36 | 129.88 | | | |
| | Other expenses | 355.70 | 443.49 | 488.40 | 550.90 | 591.15 | 568.57 | | | |
| *** | Total expenses (IV) | 4,287.46 | 5,372.08 | 5,376.83 | 5,195.07 | 5,386.08 | 5,503.81 | | | |
| V | Profit/(loss) before exceptional items and tax (I- IV) | 343.88 | 362.81 | 263.34 | 349.85 | 383.49 | 455.14 | | | |
| VI | Exceptional Items | - | - | - | - | 6.64 | 47.72 | | | |
| VII | Profit/(loss) before tax (V-VI) | 343.88 | 362.81 | 263.34 | 349.85 | 376.85 | 407.43 | | | |
| VIII | Tax expense: | | | | | | | | | |
| | (1) Current tax | 99.72 | 74.28 | 56.45 | 91.87 | 81.18 | 116.81 | | | |
| | (2) MAT Credit | (25.01) | (34.05) | - | - | - | - | | | |
| | (3) Deferred tax | 3.35 | 40.02 | (10.68) | 23.35 | 25.36 | 24.04 | | | |
| IX | Profit (Loss) for the period from continuing operations (VII-VIII) | 265.81 | 282.56 | 217.57 | 234.62 | 270.31 | 266.58 | | | |
| X | Profit/(loss) from discontinued operations | - | 1 | - | - | - | 3.74 | | | |
| XI | Tax expense of discontinued operations | - | - | - | - | - | 1.27 | | | |
| XII | Profit/(loss) from Discontinued operations (after tax) (X-XI) | - | - | - | - | - | 2.47 | | | |
| XIII | Profit/(loss) for the period | 265 91 | 292 56 | 217 57 | 234.62 | 270.21 | 260.04 | | | |
| XIV | (IX+XII) Other Comprehensive Income | 265.81 | 282.56 | 217.57 | 234.02 | 270.31 | 269.04 | | | |
| Aiv | A (i) Items that will not be reclassified to profit or loss | - | - | - | - | | - | | | |
| | (ii) Income tax relating to items that will not be reclassified to profit or loss | | | | | | | | | |
| | B (i) Items that will be reclassified | - | | | | _ | - | | | |
| | to profit or loss | - | - | - | - | - | _ | | | |
| | (ii) Income tax relating to items that will be reclassified to profit or loss | _ | | - | | _ | | | | |
| XV | Total Comprehensive Income for the period (XIII+XIV)(Comprising Profit (Loss) and Other Comprehensive | - | - | - | - | - | - | | | |
| | Income for the period) | 265.81 | 282.56 | 217.57 | 234.62 | 270.31 | 269.04 | | | |
| XVI | Earnings per equity share (for continuing operation): | | | | | | | | | |

| | (1) Basic | 3.11 | 3.31 | 2.55 | 2.75 | 3.16 | 3.15 |
|-------|---|------|------|------|------|------|------|
| | (2) Diluted | 3.11 | 3.31 | 2.55 | 2.75 | 3.16 | 3.15 |
| XVII | Earnings per equity share (for discontinued operation): | | | | | | |
| | (1) Basic | ı | ı | - | - | - | - |
| | (2) Diluted | | - | - | - | - | - |
| XVIII | Earnings per equity share(for discontinued & continuing operations) | | | | | | |
| | (1) Basic | 3.11 | 3.31 | 2.55 | 2.75 | 3.16 | 3.15 |
| | (2) Diluted | 3.11 | 3.31 | 2.55 | 2.75 | 3.16 | 3.15 |

The above statement should necessarily be read with the basis of preparation and significant accounting policies appearing in Annexure 5 to the Restated Standalone Financial information and statement of adjustments to audited standalone financial statements appearing in Annexure 6.

RESTATED STANDALONE SUMMARY OF CASH FLOW STATEMENT

(₹ in Millions)

| | | | | | | (3 m v | Millions) |
|---|---|----------------------|-------------------|----------------|-------------------|-----------------------|----------------|
| | | | For t | the Period/Y | ear ended | | |
| | PARTICULARS | December 31, 2018 | March 31, 2018 | March 31, 2017 | March 31, 2016 | Marc h 31, 2015 | March 31, 2014 |
| A | Cash Flow from Operating Activities | | | | | | |
| | Profit/(Loss) Before Tax, as restated | 343.88 | 362.81 | 263.34 | 349.85 | 376.85 | 412.86 |
| | Adjustments for: | | | | | | |
| | Depreciation and Amortisation Expense | 148.54 | 204.95 | 196.18 | 172.69 | 140.36 | 129.88 |
| | Mat Credit Entitlement | 25.01 | 34.05 | - | - | - | - |
| | (Profit)/Loss on Sale of Fixed Assets | (1.18) | 1.06 | 0.78 | 0.14 | 0.85 | 45.88 |
| | (Profit)/Loss on Sale of Investments | - | - | - | - | 6.64 | 2.49 |
| | Provision for Doubtful debts | 1.89 | 2.51 | 2.91 | 2.70 | 10.83 | 7.32 |
| | Finance Cost | 358.35 | 454.48 | 538.66 | 497.59 | 484.15 | 507.17 |
| | | | | | | (12.55 | |
| | Interest Income Operating Profit/(Loss) before Working | (8.96) | (13.28) | (13.26) | (14.40) | 1,007. | (15.39) |
| | Capital Adjustments | 867.53 | 1,046.58 | 988.62 | 1,008.57 | 13 | 1,090.21 |
| | Adjustments for : | | | | | | |
| | (Increase)/ Decrease in Inventories | 12.60 | 311.66 | (615.29) | (635.43) | 159.17 | 372.03 |
| | (Increase)/ Decrease in Trade receivables | (92.91) | (199.91) | (176.54) | 364.94 | (281.2 | (422.35) |
| | (Increase)/ Decrease in Short Term Loans | ()2.)1) | (1)).)1) | (170.51) | 301.71 | (75.52 | (122.33) |
| | and Advances | (12.31) | (27.25) | 185.34 | (91.96) |) | (61.93) |
| | (Increase)/Decrease in Long Term Loans & Advances | 37.58 | 13.56 | (92.34) | (83.38) | 90.06 | (2.92) |
| | (Increase)/ Decrease in Other Current | (9.67) | (0.22) | 7.27 | (10.12) | (7.29) | 2.70 |
| | Assets | (8.67) | (0.33) | 7.27 | (19.13) | (7.38) | 3.70 |
| | Increase/ (Decrease) in Trade Payables | 12.71 | (905.07) | 700.56 | 637.85 | 9) | (129.65) |
| | Increase/ (Decrease) in Other Current Liabilities | (66.80) | 111.88 | (231.51) | 131.25 | 112.87 | (3.28) |
| | Increase/ (Decrease) in Short Term | | | | | | |
| | Provisions | 2.79 | 8.32 | 7.09 | 5.61 | 0.70 | 0.43 |
| | Proceeds from Long Term Provisions Cash Generated from/(Used in) | 2.11 | 0.78 | 2.13 | 4.64 | 4.02 | 0.66 |
| | Operations | 754.62 | 360.22 | 775.32 | 1,322.96 | 877.56 (178.6 | 846.90 |
| | Direct Taxes Paid | (53.44) | (71.45) | (21.84) | (98.74) | 2) | (45.03) |
| | Net Cash Flow from/(Used in) Operating | | | | | | |
| | Activities (A) | 701.18 | 288.77 | 753.48 | 1,224.22 | 698.94 | 801.87 |
| В | Cash Flow from Investing Activities | | | | | (171 1 | |
| | Purchase of Fixed Assets | (1.71) | (60.35) | (188.88) | (407.88) | (171.1 9) | (112.57) |
| | Sale of Fixed Assets | 2.00 | 1.23 | 0.91 | 0.90 | 0.83 | 99.50 |
| | Purchase of Investments | - | | - | - | #REF! | (12.60) |
| | (Investments in)/Sale in Subsidiaries and | | | | | | (12.00) |
| | Associates | 0.00 | 105.39 | - | - | 2.52 | - |
| | Interest Income | 8.96 | 11.19 | 10.34 | 13.00 | 16.24 | 15.39 |
| | Investment Subsidy Received | - | - | - | - | 4.38 | - |
| | Net Cash Flow from/(Used in) Investing Activities (B) | 9.25 | 57.45 | (177.64) | (393.99) | # | (10.28) |
| C | Cash Flow from Financing Activities | | | | | | |
| | Proceeds from/(Repayment of) Long | | | | | | |
| | Term Borrowings from Banks & Financial Institutions | (198.69) | 282.71 | (151.33) | (171.18) | 287.66 | (359.32) |
| | Proceeds/(Repayments) from Short Term | (170.07) | 202.71 | (131.33) | (1/1.10) | 207.00 | (337.32) |
| | Borrowings | (174.08) | (174.35) | 236.50 | 140.20 | 184.75 | 95.51 |
| | Long Term Borrowings Received / | 11.96 | - | - | (250.00) | (634.9 | (179.53) |

| (Repaid) to Related Party | | | | | 0) | |
|--|----------|----------|----------|----------|--------|----------|
| Short Term Borrowings Received / | | | | | | |
| (Repaid) to Related Party | - | (19.00) | (113.35) | (0.27) | 132.62 | - |
| | | | | | (24.65 | |
| Dividends Paid (Including Tax thereon) | - | - | (51.43) | (51.43) |) | (33.33) |
| | | | | | (490.0 | |
| Interest Paid | (364.18) | (447.80) | (523.85) | (494.91) | 8) | (507.17) |
| Net Cash Flow from/(Used in) Financing | | | | | (544.6 | |
| Activities (C) | (724.99) | (358.43) | (603.46) | (827.60) | 1) | (983.83) |
| Net Increase /(Decrease) in Cash and | | | | | | |
| Cash Equivalents (A+B+C) | (14.56) | (12.21) | (27.61) | 2.63 | 7.11 | (192.23) |
| Cash and Cash Equivalents at the Beginning | | | | | | |
| of the Period/Year | 145.86 | 158.06 | 185.68 | 183.04 | 175.92 | 368.15 |
| Cash and Cash Equivalents at the End of | | | | | | |
| the Period/Year* | 131.30 | 145.86 | 158.06 | 185.68 | 183.04 | 175.92 |
| *Cash and Cash Equivalents at the End | | | | | | |
| of the Period/Year (Refer Annexure | | | | | | |
| No.14) | | | | | | |
| Cash on Hand | 2.43 | 4.17 | 4.10 | 3.45 | 3.97 | 1.92 |
| Balances with banks | | | | | | |
| Current Accounts | 1.46 | 4.17 | 5.59 | 29.87 | 59.91 | 21.52 |
| Balances held as Margin Money | | | | | | |
| against Bank Guarantees | 127.40 | 137.52 | 148.37 | 152.36 | 119.16 | 152.48 |
| | 131.30 | 145.86 | 158.06 | 185.68 | 183.04 | 175.92 |

The above statement should necessarily be read with the basis of preparation and significant accounting policies appearing in Annexure 5, Notes to the Restated Standalone Financial Information and Statement of adjustments to audited financial statements appearing in Annexure 6.

THE ISSUE

The following table summarizes the Issue details:

| Issue ⁽¹⁾ | [●] Equity Shares aggregating up to ₹[●] million |
|---|--|
| Consisting of: | |
| Fresh Issue ⁽¹⁾ | [•] Equity Shares aggregating up to ₹ 2,100 million |
| Offer for Sale ⁽²⁾ | Up to 12,000,000 Equity Shares aggregating up to ₹ [•] million |
| of which: | |
| Employee Reservation Portion ⁽⁴⁾ | Up to [•] Equity Shares aggregating up to ₹ [•] million |
| Net Issue to the Public | Up to [•] Equity Shares aggregating up to ₹ [•] million |
| Of which: | |
| QIB Portion ⁽³⁾ | Up to [●] Equity Shares |
| Of which: | |
| Anchor Investor Portion ⁽³⁾ | Up to [●] Equity Shares |
| Net QIB Portion (assuming Anchor Investor | Up to [●] Equity Shares |
| Portion is fully subscribed) | |
| Of which: | |
| Available for allocation to Mutual Fund only (5.00% of the Net QIB Portion (excluding Anchor Investor Portion)) | [•] Equity Shares |
| Balance for all QIBs including Mutual Funds | [•] Equity Shares |
| Non-Institutional Portion | Not less than [●] Equity Shares |
| Retail Portion ⁽⁴⁾ | Not less than [●] Equity Shares |
| Pre and post-Issue Equity Shares | |
| Equity Shares outstanding prior to the Issue | 85,464,000 Equity Shares |
| Equity Shares outstanding after the Issue | [•] Equity Shares |
| Use of proceeds of this Issue | See the chapter titled "Objects of the Issue" on page 117 of this Red Herring Prospectus. Our Company will not receive any proceeds from the Offer for Sale. |
| 1) The Fresh Issue has been authorised by a resolution | of the Roard of Directors, dated November 10, 2017 and by a |

¹⁾ The Fresh Issue has been authorised by a resolution of the Board of Directors, dated November 10, 2017 and by a resolution of the shareholders of our Company in the EGM held on January 20, 2018.

2) The details of the Selling Shareholders are given in the table below:

| Sr. No. | Name of Selling Shareholder | f Selling Shareholder Authorisation letter dated | |
|---------|-----------------------------------|--|----------------|
| 1 | Vanaja Tetala* | January 18, 2018 | Upto 1,234,500 |
| 2 | Naveen Reddy Tetala | January 18, 2018 | Upto 1,183,500 |
| 3 | Venkata Dhana Reddy Karri | January 18, 2018 | Upto 763,000 |
| 4 | Venkata Dhanasekhar Reddy Karri | January 18, 2018 | Upto 763,000 |
| 5 | Mahalakshmi Kovvuri* | January 18, 2018 | Upto 577,000 |
| 6 | Sridevi Kovvuri | January 18, 2018 | Upto 635,000 |
| 7 | Basivi Reddy Gudimetla | January 18, 2018 | Upto 1,154,000 |
| 8 | Vijaya Bhaskara Reddy Gudimetla | January 18, 2018 | Upto 1,132,500 |
| 9 | Sudhakar Reddy Karri | January 18, 2018 | Upto 705,000 |
| 10 | Adi Reddy Karri | January 18, 2018 | Upto 705,000 |
| 11 | Bhaskara Raghu Rama Reddy Kovvuri | January 18, 2018 | Upto 647,000 |
| 12 | Venkatalakshmi Sathi* | January 18, 2018 | Upto 427,500 |
| 13 | Rama Reddy Sathi | January 18, 2018 | Upto 363,500 |

| Sr. No. | Name of Selling Shareholder | Authorisation letter dated | Number of shares tendered for OFS |
|---------|-----------------------------|-------------------------------|-----------------------------------|
| 14 | Vijaya Reddy Kovvuri* | January 18, 2018 | Upto 1,709,500 |
| | Total | | Upto 12,000,000 |

^{*}Vanaja Tetala, Venkatalakshmi Sathi, Mahalakshmi Kovvuri, Vijaya Reddy Kovvuri are forming part of the Promoter Group of the Company.

- 3) Our Company and the Selling Shareholders, in consultation with the BRLM, may allocate up to 60% of the QIB Category to Anchor Investors on a discretionary basis in accordance with the SEBI ICDR Regulations. One-third of the Anchor Investor Portion shall be reserved for domestic Mutual Funds, subject to valid Bids being received from domestic Mutual Funds at or above the price at which allocation is being made to Anchor Investors. For further details, please refer to the chapter titled "Issue Procedure" on page 536 of this Red Herring Prospectus. In the event of undersubscription or non- Allotment in the Anchor Investor Portion, the balance Equity Shares in the Anchor Investor Portion shall be added to the QIB Portion.
- Retail Discount of $\mathfrak{T}[\bullet]$ and Employee Discount of $\mathfrak{T}[\bullet]$ to the Issue Price may be offered to the Retail Individual Bidders and the Eligible Employees bidding in the Employee Reservation Portion, respectively. The Retail Discount, if any, will be determined by our Company in consultation with the BRLM, and will be advertised in all editions of English national daily newspaper, Financial Express, all editions of Hindi national daily newspaper, Jansatta, and Kakinada editions of Telugu daily newspaper, Neti Andhra, (Telugu being the regional language of Andhra Pradesh, where our Registered Office is located), each with wide circulation, at least two Working Days prior to the Bid/ Issue Opening Date and shall be made available to the Stock Exchanges for the purpose of uploading on their respective websites. Retail Individual Bidders and Eligible Employees bidding in the Employee Reservation Portion bidding at a price within the Price Band can make payment at the Bid Amount (which will be less Retail Discount), at the time of making a Bid. Retail Individual Bidders and Eligible Employees bidding in the Employee Reservation Portion bidding at the Cut-Off Price have to ensure payment at the Cap Price, less Retail Discount at the time of making a Bid. Retail Individual Bidders must ensure that the Bid Amount (which will be less Retail Discount) does not exceed ₹ 200,000. The maximum Bid Amount under the Employee Reservation Portion by an Eligible Employee shall not exceed ₹ 500,000 on a net basis. However, Allotment to an Eligible Employee in the Employee Reservation Portion may exceed ₹ 200,000 (which will be less Employee Discount) only in the event of an under - subscription in the Employee Reservation Portion and such unsubscribed portion may be Allotted on a proportionate basis to Eligible Employees Bidding in the Employee Reservation Portion, for a value in excess of ₹200,000, subject to the total Allotment to an Eligible Employee not exceeding ₹ 500,000 (which will be less Employee Discount). Further, Retail Individual Bidders and Éligible Employees bidding in the Employee Reservation Portion must mention the Bid Amount while filling the "SCSB/Payment Details" block in the Bid cum Application Form.

Under-subscription, if any, in any category, except the QIB Category, would be met with spill-over from any other category or a combination of categories of Bidders (including the Employee Reservation Portion), as applicable, at the discretion of our Company and the Selling Shareholders in consultation with the BRLM and the Designated Stock Exchange, subject to applicable law. In the event of under-subscription, if any, in this Issue, Allotment from the Fresh Issue shall be given priority over Allotment from the Offer for Sale.

GENERAL INFORMATION

Our Company was incorporated as "K.P.R. Fertilisers Private Limited" on January 2, 2007 as a private limited company under the Companies Act, 1956 with the ROC, Andhra Pradesh. Our Company was converted into a public limited company and consequently, the name of our Company was changed to "K.P.R. Fertilisers Limited" vide a fresh certificate of incorporation dated December 19, 2008. The name of our Company was then changed to "K.P.R. Agrochem Limited" vide Certificate of Incorporation pursuant to change of name dated September 21, 2015 issued by Registrar of Companies, Hyderabad.

CIN: U24129AP2007PLC052216.

Registered Office of our Company

K.P.R. Agrochem Limited

Door No. 8 – 256 Tata Nagar, Balabhadrapuram East Godavari – 533 343

Andhra Pradesh, India

Telephone: +91 8857 237 367/ 236 767;

Fax: +91 8857 237 333;

Website: www. kpragrochem.com

Address of Registrar of Companies

Our Company is registered with the Registrar of Companies, Andhra Pradesh located at the following address:

The Registrar of Companies 29-7-33, Vishnu Vardhana Rao Street, Suryaraopeta, Vijayawada – 500 002, Andhra Pradesh, India

Board of Directors of our Company

Set forth below are the details in respect of our Board of Directors as on the date of this Red Herring Prospectus:

| Name and Designation | DIN | Address |
|--|----------|---|
| Papa Reddy Kovvuri | 01375140 | 3-29, Kacheri Veedhi, Komaripalem, |
| Chairman and Emperim Director | | Biccavolu Mandal, East Godavari – |
| Chairman and Executive Director | | 533 346, Andhra Pradesh, India. |
| Venkata Mukunda Reddy Karri | 01574312 | 2-1-1, Ramannapeta, Komaripalem, |
| | | Biccavolu, East Godavari – 533 346, |
| Managing Director | | Andhra Pradesh, India. |
| Rajasekhar Reddy Kovvuri | 01808276 | 2-2/3a, Bhagya Nagar, Komaripalem, |
| | | Biccavolu, East Godavari – 533 343, |
| Whole time Director and Executive Director | | Andhra Pradesh, India |
| Venkateswara Rao Gannamani | 00624612 | 54-15-4, Sree Nilayam,Seethamadhara |
| | | P&T Colony, Visakhapatnam - 530003 |
| Non- Executive and Independent Director | | |
| Madhayi Vakala | 07982029 | 40-5-8C, Silpa Abhishek's Apartment, |
| Transmit V manua | 0,702027 | 1 st Floor, Moghalrajpuram, Vijayawada |
| Non- Executive and Independent Director | | - 520010 |
| Ranga Rao Gadde | 08200761 | 4-5-29/73A, 414 Vidya Nagar, Near |
| Kanga Kau Gauuc | 06200701 | Saibaba Temple, Chandramouli Nagar, |
| Non- Executive and Independent Director | | Guntur – 522 007, Andhra Pradesh, |
| | | India |

For detailed profile of our Chairman, Managing Director and other Directors, please refer to the chapters titled "Our Management" and "Our Promoters, Promoter Group and Group Entities" on pages 222 and 237 respectively of this Red Herring Prospectus.

Details of Selling Shareholders

| Sr. No. | Name and residential Address | Details |
|------------|---|---|
| 1 | Vanaja Tetala W/o Naveen Reddy Tetala 6-17 Main Road, Rayavaram Rayavaram | Holding Aadhar Card No.3289 9501 7062 Holding PAN ADWPT1803B |
| | East Godavari District Andhra Pradesh - 533 346 | |
| 2 | Naveen Reddy Tetala S/o Subbarama Reddy Tetala 6-17 Main Road, Rayavaram East Godavari District Andhra Pradesh - 533 346 | Holding Aadhar Card No.3213 5658 7963 Holding PAN AEHPT8611B |
| 3 | Venkata Dhanareddy Karri S/o Sura Reddy Karri 2-84, Ramannapeta Biccavolu Mandal, Komaripalem East Godavari District Andhra Pradesh - 533346 | Holding Aadhar Card No.9271 8287 0352 Holding PAN ASUPK7239B |
| 4 | Venkata Dhanasekhar Reddy Karri S/o Satyanarayana Reddy Karri 2-84, Elugubantivari street Biccavolu Mandal, Komaripalem East Godavari District Andhra Pradesh - 533346 | Holding Aadhar Card No.7191 7248 9288 Holding PAN AVCPK2076M |
| 5 | Mahalakshmi Kovvuri W/o Veera Venkata Satyanarayana Reddy Kovvuri D.No. 3-198, Nadiveedhi Balabhadrapuram East Godavari District Andhra Pradesh - 533 343 | Holding Aadhar Card No.688677388168 Holding PAN AVDPK3515C |
| 6 | Sridevi Kovvuri W/o Bhaskara Raghu Rama Reddy 3-196 Nandiveedhi Balabhadrapuram, Biccavolu East Godavari District Andhra Pradesh - 533346 | Holding Aadhar Card No.6712 8588 8895 Holding PAN BAAPK9642P |
| 7 | Basivi Reddy Gudimetla S/o NagireddyGudimetla 5-64, Gudimetla vari veedhi Komaripalem East Godavari District Andhra Pradesh - 533346 | Holding Aadhar Card No.7968 3268 6488 Holding PAN AKUPG7701J |
| 8 | Vijaya Bhaskara Reddy Gudimetla S/o Nagireddy Gudimetla 5-65 Gudimetlavari street Komaripalem, Biccavolu Mandal East Godavari District Andhra Pradesh - 533346 | Holding Aadhar Card No.9744 3470 6953 Holding PAN AKUPG7680G |

| Sr. No. | Name and residential Address | Details |
|------------|---|--|
| 9 | Sudhakar Reddy Karri S/o Satyanarayana Reddy Karri 2-84, Velugubantivari Veedhi Komaripalem, Biccavolu Mandal East Godavari District Andhra Pradesh - 533346 | Holding Aadhar Card No.4532 3382 5864 Holding PAN AQWPK1072G |
| 10 | Adi Reddy Karri S/o Sura Reddy Karri 80-3-1/2, J.N Road, Vikas Nagar, Rajahmundry East Godavari District Andhra Pradesh - 533101 | Holding Aadhar Card No. 4765 1292 5309 Holding PAN AZOPK7621A |
| 11 | Bhaskara Raghu Rama Reddy Kovvuri S/o Veera Venkata Satyanarayana Re Kovvuri 3-198 Nandiveedhi Balabhadrapuram, Biccavolu Mandal East Godavari District Andhra Pradesh - 533343 | Holding Aadhar Card No. 283968832675 ddy Holding PAN AWHPK1932A |
| 12 | Venkata Lakshmi Sathi W/o Rama Reddy Sathi No 4 Park Avenue 1st Street Sachinananda Nagar, Valachery Chennai, Tamil Naidu-600042 | Holding Aadhar Card No. 640407583074 Holding PAN ABYPL7237K |
| 13 | Rama Reddy Sathi S/o Nari Reddy Sathi No 4 Park Avenue 1 st Street Sachinananda Nagar, Valachery Chennai, Tamil Naidu-600042 | Holding Aadhar Card No. 731686276779 Holding PAN ADQPR9030G |
| 14 | Vijaya Reddy Kovvuri W/o. Venkata Anish Reddy Dorigillu 5-107, Aravindan Gari Veedhi, Komaripalem, East Godavari, Andhra Pradesh – 533346 | Holding Aadhar Card No 326371010637 Holding PAN BAIPK7553F |

Company Secretary and Compliance Officer

Narayana Rao Poluri

Door No. 8 – 256

Tata Nagar, Balabhadrapuram East Godavari – 533 343 Andhra Pradesh, India

Telephone: +91 8857 237 367/236 767

Fax: +91 8857 237 333 **E-mail:** ipo@kprgroup.net

Investors can contact the Company Secretary and Compliance Officer, BRLM or the Registrar to the Issue in case of any pre-Issue or post Issue related problems, such as non-receipt of letters of Allotment, non-credit of Allotted Equity Shares in the respective beneficiary account, non-receipt of refund orders or non receipt of funds by electronic mode.

All grievances may be addressed to the Registrar to the Issue with a copy to the relevant Designated Intermediary to whom the Bid cum Application Form was submitted. The Bidder should give full details such as name of the sole or first Bidder, Bid cum Application Form number, Bidder DP ID, Client ID, PAN, date of the submission of Bid cum Application Form, address of the Bidder, number of the Equity Shares applied for and the name and address of the Designated Intermediary where the Bid cum Application Form was submitted by the Bidder and ASBA Account number (for Bidders other than RIBs bidding through the UPI Mechanism) in

which the amount equivalent to the Bid Amount was blocked or UPI ID in case of RIBs bidding through the UPI Mechanism. All grievances relating to Bids submitted with Registered Brokers, may be addressed to the Stock Exchanges, with a copy to the Registrar to the Issue.

Further, the Bidder shall also enclose a copy of the Acknowledgment Slip received from the Designated Intermediaries in addition to the information mentioned hereinabove.

Chief Operating Officer cum Chief Financial Officer

Kishan Gopal Tivari

Door No. 8 – 256 Tata Nagar, Balabhadrapuram East Godavari – 533 343 Andhra Pradesh, India

Telephone: +91 8857 237 367/ 236 767;

Fax: +91 8857 237 333; **E-mail:** cfo@kprgroup.net

Book Running Lead Manager

PL Capital Markets Private Limited

3rd Floor, Sadhana House, 570, P. B. Marg,

Worli, Mumbai - 400 018, India **Telephone:** +91 22 6632 2222 **Facsimile:** +91 22 6632 2229 **Email:** kpripo@plindia.com **Website:** www.plindia.com

Investor Grievance ID: grievance-mbd@plindia.com **Contact Person**: Sahana Raghunathan/ Rohan Menon

SEBI Registration Number: INM000011237

Legal Counsel to the Issue

M/s. Crawford Bayley & Co.

4th Floor, State Bank Building N.G.N Vaidya Marg, Fort Mumbai – 400 023 Maharashtra, India

Telephone: +91 22 2266 8000 **Facsimile:** +91 22 2266 3978

E-mail: sanjay.asher@crawfordbayley.com

Special Purpose International Legal Counsel to the Book Running Lead Manager

Squire Patton Boggs Singapore LLP

10 Collyer Quay #03-01/03 Ocean Financial Centre Singapore 049315 Republic of Singapore Tel: (65) 6922 8668

Registrar to the Issue

Karvy Fintech Private Limited*

Karvy Selenium, Tower B, Plot No - 31 & 32, Financial District, Nanakramguda, Serilingampally, Hyderabad Rangareddi – 500 032, Telangana, India **Telephone:** +91 40 67162222 **Facsimile:** +91 40 23431551

Email: kpragrochem.ipo@karvy.com **Website:** www.karvyfintech.com

Investor Grievance ID: einward.ris@karvy.com

Contact Person: Murali Krishna M

SEBI Registration Number: INR000000221

*The operations of Karvy Computershare Private Limited, the erstwhile Registrar to the Issue, have been transferred to Karvy Fintech Private Limited pursuant to the order of the Hyderabad Bench of the National Company Law Tribunal with effect from November 17, 2018.

Statutory Auditors of our Company

M/s. MM REDDY & Co.

Chartered Accountants G8, Amrutha Villa Apartments, Right Wing, Opp. Yashoda Hospital, Raj Bhavan Road Somajiguda, Hyderabad – 500 082, Telangana, India

Telephone: +91 40 40272617 **Fax:** +91 40 23418836

Email:mmreddyandco@gmail.com Firm Registration Number: 010371S

Syndicate Member

Prabhudas Lilladher Private Limited

3rd Floor, Sadhana House, 570, P. B. Marg, Worli, Mumbai – 400 018 **Tel.:** +91-22-6632-2222

Email: plplkpr@plindia.com

Investor grievance E-mail: grievance-br@plindia.com

Website: www.plindia.com Contact Person: Sajay Nayak

SEBI Registration No.: INB010502855; INB230597738

Escrow Collection Bank / Public Issue Account Bank / Sponsor Bank / Refund Bank

ICICI Bank Limited

Capital Markets Division, 1st Floor, 122, Mistry Bhavan, Dinshaw Vachha Road, Backbay Reclamation, Churchgate,

Mumbai – 400 020 **Tel:** +91-22-66818933/23/24

E-mail: meghana.avala@icicibank.com

Website: www.icicibank.com Contact Person: Meghana Avala

SEBI Registration Number: INBI00000004

Designated Intermediaries

Self-Certified Syndicate Banks

The list of banks that have been notified by SEBI to act as SCSBs for the ASBA process is available at http://www.sebi.gov.in/sebiweb/other/OtherAction.do?doRecognisedFpi=yes&intmId=35 on SEBI's website, or at such other website as may be prescribed by SEBI from time to time. For details of the Designated Branches which shall collect Bid cum Application Forms, please refer to the above-mentioned link.

Syndicate SCSB Branches

In relation to Bids (other than Bids by Anchor Investor) submitted to a member of the Syndicate, the list of branches of the SCSBs at the Specified Locations named by the respective SCSBs to receive deposits of Bid cum ApplicationForms from the members of the Syndicate is available on the website of SEBIhttps://www.sebi.gov.in/sebiweb/other/OtherAction.do?doRecognisedFpi=yes&intmId=35 and updated from time to time.

Registered Brokers

The list of the Registered Brokers, including details such as postal address, telephone number and e-mail address, is provided on the websites of the BSE and the NSE at http://www.bseindia.com/Markets/PublicIssues/brokercentres_new.aspx?expandable=3 and http://www.nseindia.com/products/content/equities/ipos/ipo_mem_terminal.htm respectively, as updated from time to time.

Registrar and Share Transfer Agents

The list of the RTAs eligible to accept ASBA Forms at the Designated RTA Locations, including details such as address, telephone number and e-mail address, is provided on the websites of Stock Exchanges at http://www.bseindia.com/Static/Markets/PublicIssues/RtaDp.aspx?expandable=6 and http://www.nseindia.com/products/content/equities/ipos/asba_procedures.htm, respectively, as updated from time to time.

Collecting Depository Participants

The list of the CDPs eligible to accept ASBA Forms at the Designated CDP Locations, including details such as name and contact details, is provided on the websites of BSE at http://www.bseindia.com/Static/Markets/PublicIssues/RtaDp.aspx?expandable=6 and on the website of NSE athttp://www.nseindia.com/products/content/equities/ipos/asba_procedures.htm, as updated from time to time.

Bankers to our Company

Andhra Bank

Rayavaram Branch Mahalakshmi Bhavan, Main Road Rayavaram East Godavari – 533 343 Andhra Pradesh, India **Telephone:** +91 88 5723 5228

Fax: +9188 5723 4376

E-mail ID: bmkkn472@andhrabank.co.in

Website: www.andhrabank.co.in Contact person: S Srinivas

IPO Grading

No credit agency registered with SEBI has been appointed for the purposes of obtaining a grading for the Issue, as IPO grading is not mandatory.

Credit Rating

As this is an issue of Equity Shares, credit rating is not required for the Issue.

Experts

Except as stated below, our Company has not obtained any expert opinions:

Our Company has received written consent on April 9, 2019 from the Statutory Auditor, M/s. MM REDDY &

Co., Chartered Accountants to include their name as required under Section 26 of the Companies Act, 2013 in this Red Herring Prospectus and as an "expert" as defined under section 2(38) of the Companies Act, 2013 in respect of the reports on the consolidated and standalone restated financial statements, each dated March 20, 2019, and the statement of tax benefits dated April 9, 2019 included in this Red Herring Prospectus and such consent has not been withdrawn as on the date of this Red Herring Prospectus.

Trustees

As this is an Issue of Equity Shares, the appointment of trustees is not required.

Monitoring Agency

HDFC Bank Limited

HDFC Bank Limited.

FIG - OPS Department- Lodha,

I Think Techno Campus O-3 Level,

Next to Kanjurmarg, Railway Station.

Kanjurmarg (East), Mumbai – 400 042 Maharashtra, India.

Telephone: +91 22 3075 2927/ 28/ 2914

Fax: +91 22 2579 9801

E-mail: vincent.dsouza@hdfcbank.com, siddharth.jadhav@hdfcbank.com, prasanna.uchil@hdfcbank.com

Website: www.hdfcbank.com

Contact Person: Vincent Dsouza, Siddharth Jadhav, Prasanna Uchil

SEBI Registration No: INBI00000063

Appraising Entity

None of the objects for which the Net Proceeds will be utilised have been appraised by any agency.

Responsibilities of the BRLM

The responsibilities of the Book Running Lead Manager for various activities in this issue are as follows:

| S. No. | Activity | | | | | |
|--------|--|--|--|--|--|--|
| 1. | Capital Structuring with relative components and formalities such as type of instruments, etc. | | | | | |
| 2. | Due diligence of Company's operations / management / business plans / legal etc. Drafting and | | | | | |
| | design of Draft Red Herring Prospectus, Red Herring Prospectus and Prospectus including | | | | | |
| | memorandum containing salient features of the Prospectus. The Manager shall ensure compliance | | | | | |
| | with stipulated requirements and completion of prescribed formalities with the Stock Exchanges, | | | | | |
| | RoC and SEBI including finalization of Prospectus and RoC filing, follow up and coordination | | | | | |
| | till final approval from all regulatory authorities | | | | | |
| 3. | Drafting and approval of all statutory advertisement | | | | | |
| 4. | Drafting and approval of all publicity material other than statutory advertisement as mentioned in | | | | | |
| | 3 above including media monitoring, corporate advertisement, brochure etc. | | | | | |
| 5. | Appointment of other intermediaries viz., Registrar's, Printers, Advertising Agency, Monitoring | | | | | |
| | Agency and Bankers to the Issue (including coordinating all agreements to be entered with such | | | | | |
| | parties) | | | | | |
| 6. | Preparation of road show presentation and FAQs for the road show team | | | | | |
| 7. | International institutional marketing strategy | | | | | |
| | • Finalize the list and division of investors for one to one meetings, in consultation with | | | | | |
| | the Company, and | | | | | |
| | Finalizing the International road show schedule and investor meeting schedules | | | | | |
| 8. | Domestic institutions / banks / mutual funds marketing strategy | | | | | |
| | Finalizing the list and division of investors for one to one meetings, and | | | | | |
| | Finalizing investor meeting schedules | | | | | |
| | Post-issue activities, which shall involve managing Anchor book related activities and | | | | | |
| | submission of letters to regulators post completion of Anchor issue, management of escrow | | | | | |
| | accounts, coordinating underwriting, coordination of non-institutional allocation, finalization of | | | | | |

| | the basis of allotment based on technical rejections, essential follow-up steps including follow- |
|----|---|
| | up with bankers to the issue and Self Certified Syndicate Banks and coordination with various |
| | agencies connected with the post-issue activity such as registrars to the issue, bankers to the |
| | issue, Self Certified Syndicate Banks etc. listing of instruments, demat credit and refunds/ |
| | unblocking of funds announcement of allocation and dispatch of refunds to Bidders, etc., |
| 9. | Payment of the applicable STT, coordination with SEBI and Stock Exchanges for refund of 1% |
| | security deposit and media compliance report. |

Book Building Process

Book Building Process, with reference to the Issue, refers to the process of collection of Bids on the basis of the Red Herring Prospectus and the Bid cum Application Form. The Price Band and the minimum Bid Lot size will be decided by our Company and the Selling Shareholders in consultation with the BRLM and published in all editions of English national daily newspaper, Financial Express, all editions of Hindi national daily newspaper, Jansatta, and Kakinada editions of Telugu daily newspaper, Neti Andhra, (Telugu being the regional language of Andhra Pradesh, where our Registered Office is located), each with wide circulation, at least two Working Days prior to the Bid/ Issue Opening Date and shall be made available to the Stock Exchanges for the purpose of uploading on their website.

The Issue Price shall be determined by our Company and the Selling Shareholders in consultation with the BRLM after the Bid/Issue Closing Date. The principal parties involved in the Book Building Process are:

- Our Company;
- Book Running Lead Manager;
- Selling Shareholders
- Syndicate Member(s) who are intermediaries registered with SEBI or registered as brokers with any of the Stock Exchanges and eligible to act as Underwriters;
- SCSBs through whom ASBA Bidders would subscribe in this Issue;
- Designated Intermediaries;
- Registrar to the Issue; and
- Escrow Collection Banks

All Bidders, other than Anchor Investors, can participate in the Issue only through the ASBA process by providing the details of their respective bank accounts including the bank account linked with the UPI ID, in which the corresponding Bid Amount will be blocked by the SCSBs. Pursuant to the November 2018 Circular, the Retail Individual Bidders will also participate in this Issue through UPI in the ASBA process.

In accordance with the SEBI ICDR Regulations, QIBs and NIIs are not permitted to withdraw their Bid(s) or lower the size of their Bid(s) (in terms of quantity of Equity Shares or the price) at any stage. RIBs and Eligible Employees Bidding in the Employee Reservation Portion (if any) can revise their Bid(s) during the Bid/Issue Period and withdraw their Bid(s) until the Bid/ Issue Closing Date. Anchor Investors are not allowed to withdraw their Bids after the Anchor Investor Bidding Date. Except Allocation to RIBs and the Anchor Investors, Allocation in the Issue will be on a proportionate basis.

For further details, see "Issue Structure" and "Issue Procedure" on pages 531 and 536 respectivelyof this Red Herring Prospectus. For an illustration of the Book Building Process and the price discovery process, see "Issue Procedure – Part B – Basis of Allocation" on page 578 of this Red Herring Prospectus.

Withdrawal of the Issue

For details in relation to refund on withdrawal of the Issue, see "Issue Structure – Withdrawal of the Issue" on page 531 of this Red Herring Prospectus.

Underwriting Agreement

After the determination of the Issue Price and allocation of our Equity Shares but prior to filing of the Prospectus with the RoC, our Company and the Selling Shareholders will enter into an Underwriting Agreement with the Underwriters for the Equity Shares proposed to be offered through the Issue. It is proposed that pursuant to the terms of the Underwriting Agreement, the BRLM shall be responsible for bringing in the amount devolved in the event that their respective Syndicate Member(s) do not fulfil their underwriting obligations. The

underwriting shall be to the extent of the Bids uploaded by the Underwriters including through its Syndicate / sub Syndicates. The Underwriting Agreement is dated [•], and has been approved by our Board of Directors / committee thereof. Pursuant to the terms of the Underwriting Agreement, the obligations of the Underwriters are several and are subject to certain conditions specified therein.

The Underwriters have indicated their intention to underwrite the following number of Equity Shares:

(This portion has been intentionally left blank and will be finalized after the pricing and actual allocation of the Equity Shares is determined)

| | Indicative Number of Equity Shares to be Underwritten | Amount Underwritten (₹ in million) |
|-----|---|------------------------------------|
| [•] | [•] | [•] |

The abovementioned underwriting commitments are indicative and will be finalized after the pricing of the Issue and actual allocation and subject to provisions of Regulation 13(2) of the SEBI ICDR Regulations.

In the opinion of our Board of Directors (based on a certificate given by the Underwriters), the resources of all the above mentioned Underwriter(s) are sufficient to enable them to discharge their respective underwriting obligations in full. The abovementioned Underwriters are registered with SEBI under section 12(1) of the SEBI Act or registered as brokers with the Stock Exchanges. Our Board of Directors/Committee of Directors, at its meeting held on [●], has accepted and entered into the Underwriting Agreement on behalf of our Company. Allocation among the Underwriters may not necessarily be in proportion to their underwriting commitments set forth in the table above.

Notwithstanding the above table, the BRLM and the Syndicate Member(s) shall be responsible for ensuring payment with respect to Equity Shares allocated to investors procured by them. In the event of any default in payment, the respective Underwriter, in addition to other obligations defined in the underwriting agreement, will also be required to procure/subscribe to Equity Shares to the extent of the defaulted amount. If the Syndicate Member(s) fails to fulfil its underwriting obligations as set out in the Underwriting Agreement, the BRLM shall fulfil the underwriting obligations in accordance with the provisions of the Underwriting Agreement. The underwriting agreement shall list out the role and obligations of each Syndicate Member. The Underwriting Agreement has not been executed as on the date of this Red Herring Prospectus and will be executed after the determination of the Issue Price and allocation of Equity Shares, but prior to the filing of the Prospectus with the RoC.

CAPITAL STRUCTURE

The Equity Share capital of our Company, as on the date of this Red Herring Prospectus and after giving effect to the Issue is set forth below:

| No. | Particulars | Amount (i | n ₹ million) |
|-----------|---|----------------------------|--------------------------------|
| | | Aggregate nominal value | Aggregate value at Issue Price |
| | | | |
| <u>A.</u> | Authorised Share Capital | | |
| | 125,000,000 Equity Shares of ₹ 10 each | 1,25 | 50.00 |
| В. | Issued, Subscribed and Paid-Up Share Capital before the Issue | | |
| | 85,464,000 Equity Shares of ₹ 10 each | 854 | 4.64 |
| С. | Present Issue in terms of this Red Herring Prospectus | | |
| | Public Issue of [●] Equity Shares of face value ₹ 10 each | [•] | [•] |
| | Which comprises: | | |
| | Fresh Issue of up to [●] Equity Shares ⁽¹⁾ | [•] | [•] |
| | Offer for Sale of up to 12,000,000 Equity Shares ⁽¹⁾⁽²⁾ | [•] | [•] |
| | Employee Reservation portion of up to [●] Equity Shares | [•] | [•] |
| | Net Issue to Public | [•] | [•] |
| | Of which: | | |
| | QIB Portion: QIB Portion being upto 25% of the Net Issue aggregating | [•] | [•] |
| | upto [●] Equity Shares | | |
| | Non - Institutional Portion: Non - Institutional Portion of not less than | [•] | [•] |
| | 35% of the Net Issue aggregating to not less than [●] Equity Shares. | | |
| | Retail Portion: Retail Portion of not less than 40% of the Net Issue | [●] | [●] |
| | aggregating to not less than [●] Equity Shares. | | |
| D. | Issued, Subscribed and Paid-Up Share Capital after the Issue | | |
| | [•]Equity Shares of face value of ₹ 10 each | [•] | [•] |
| Е. | Securities Premium Account | | |
| | Before the Issue | N | IL |
| | After the Issue# | [| •] |
| 11 70 1 | - Condination of the Lance Dair | | |

[#] To be finalized upon determination of the Issue Price.

(2) Details of Selling Shareholders:

| Sr. No. | Name of Selling Shareholder | Authorisation letter dated | Number of shares held as on the date of this Red Herring Prospectus | Number of shares tendered for OFS |
|---------|-----------------------------------|----------------------------|--|--------------------------------------|
| 1 | Vanaja Tetala | January 18, 2018 | 1,929,060 | Upto 1,234,500 |
| 2 | Naveen Reddy Tetala | January 18, 2018 | 1,849,200 | Upto 1,183,500 |
| 3 | Venkata Dhana Reddy Karri | January 18, 2018 | 1,191,660 | Upto 763,000 |
| 4 | Venkata Dhanasekhar Reddy Karri | January 18, 2018 | 1,191,660 | Upto763,000 |
| 5 | Mahalakshmi Kovvuri | January 18, 2018 | 901,380 | Upto 577,000 |
| 6 | Sridevi Kovvuri | January 18, 2018 | 992,520 | Upto 635,000 |
| 7 | Basivi Reddy Gudimetla | January 18, 2018 | 1,802,760 | Upto 1,154,000 |
| 8 | Vijaya Bhaskara Reddy Gudimetla | January 18, 2018 | 1,769,430 | Upto1,132,500 |
| 9 | Sudhakar Reddy Karri | January 18, 2018 | 1,101,660 | Upto705,000 |
| 10 | Adi Reddy Karri | January 18, 2018 | 1,101,660 | Upto705,000 |
| 11 | Bhaskara Raghu Rama Reddy Kovvuri | January 18, 2018 | 1,010,520 | Upto 647,000 |
| 12 | Venkata Lakshmi Sathi | January 18, 2018 | 667,680 | Upto 427,500 |
| 13 | Rama Reddy Sathi | January 18, 2018 | 567,540 | Upto 363,500 |
| 14 | Vijaya Reddy Kovvuri | January 18, 2018 | 2,670,720 | Upto 1,709,500 |
| | Tota | al | | Upto 12,000,000 |

⁽¹⁾ The present Issue has been authorised by the Board of Directors vide a resolution passed at its meeting held on November 10, 2017, and by the shareholders of our Company vide a special resolution passed pursuant to section 62 of the Companies Act, 2013 at the EGM held on January 20, 2018.

NOTES TO THE CAPITAL STRUCTURE

1. Share Capital History

a) Changes in authorised Share Capital

The initial authorised capital of our Company was ₹10 million consisting of 1 million Equity Shares of ₹10 each. Further, the authorised share capital of our Company has been altered in the manner set forth below:

| Date of Shareholders' | Particulars | AGM / EGM | | |
|-----------------------|--------------------------------------|--------------------------------------|-----------|--|
| Meeting | From | То | AGM / EGM | |
| March 15, 2007 | ₹ 10 million consisting of 1 million | ₹ 40 million consisting of 4 million | EGM | |
| | Equity Shares of ₹ 10 each | Equity Shares of ₹ 10 each | | |
| February 18, 2008 | ₹ 40 million consisting of 4 million | ₹ 120 million consisting of 12 | EGM | |
| | Equity Shares of ₹ 10 each | million Equity Shares of ₹ 10 each | | |
| September 25, 2008 | ₹ 120 million consisting of 12 | ₹ 200 million consisting of 20 | AGM | |
| | millionEquity Shares of ₹ 10 each | millionEquity Shares of ₹ 10 each | _ | |
| February 10, 2014 | ₹ 200 million consisting of 20 | ₹ 900 million consisting of 90 | EGM | |
| | millionEquity Shares of ₹ 10 each | million Equity Shares of ₹ 10 each | | |
| August 14, 2015 | ₹ 900 million consisting of 90 | ₹ 1,250 million consisting of 125 | AGM | |
| | million Equity Shares of ₹ 10 each | millionEquity Shares of ₹ 10 each | _ | |

b) History of Equity Share Capital of our Company

| Date of Allotment of the Equity Shares | No. of Equity Shares allotted | Face value per Equity Share (₹) | Issue Price (₹)per Equity Share | Nature of consideratio n | Nature of Allotment | Cumulative number of Equity Shares | Cumulative paid -up per Equity Share Capital (₹) | Cumulativ e security premium (₹ in million) |
|--|-------------------------------------|---------------------------------|---|--------------------------------|--|---|--|---|
| January 3, 2007 | 10,000 | 10 | 10 | Cash | Subscription to Memorandum of Association ⁽¹⁾ | 10,000 | 100,000 | NIL |
| January 19, 2008 | 3,955,489 | 10 | 10 | Cash | Preferential Allotment ⁽²⁾ | 3,965,489 | 39,654,890 | NIL |
| March 10, 2008 | 1,867,980 | 10 | 10 | Cash | Preferential Allotment ⁽³⁾ | 5,833,469 | 58,334,690 | NIL |
| December 3, 2008 | 766,531 | 10 | 10 | Cash | Right Issue ⁽⁴⁾ | 6,600,000 | 66,000,000 | NIL |
| January 29, 2009 | 3,300,000 | 10 | - | Other than cash | Bonus issue in the ratio of 1:2 ⁽⁵⁾ | 9,900,000 | 99,000,000 | NIL |
| March 30, 2009 | 3,116,000 | 10 | 50 | Cash | Preferential Allotment ⁽⁶⁾ | 13,016,000 | 130,160,000 | 124.64 |
| March 22, 2010 | 1,228,000 | 10 | 50 | Cash | Right Issue ⁽⁷⁾ | 14,244,000 | 142,440,000 | 173.76 |
| February 25, 2014 | 71,220,000 | 10 | - | Other than cash | Bonus issue in the ratio of 5:1 ⁽⁸⁾ | 85,464,000 | 854,640,000 | NIL |

Note: The details of allottees for the above table are as under:

| Allottees | (1) | (2) | (3) | (4) | (5) | (6) | (7) | (8) |
|--------------------|------------------|-----------|-----------|---------------------------------|---------------------------------|-----------|--------------------------------|---------------------------------------|
| | Subscrip tion | Allotment | Allotment | Allotment on Rights basis | Bonus issue in the ratio of 1:2 | Allotment | Allotment on Right basis | Bonus issue in the ratio of 5:1 |
| Papa Reddy Kovvuri | 4,000 | 114,965 | 56,040 | 24,995 | 100,000 | - | 36,840 | 1,684,200 |
| Venkata Mukunda | 3,000 | 175,447 | 84,059 | 37,494 | 150,000 | - | 55,260 | 2,831,300 |
| Reddy Karri | | | | | | | | |
| Rajasekhar Reddy | 3,000 | 175,447 | 84,059 | 37,494 | 150,000 | - | 55,260 | 2,777,700 |
| Kovvuri | | | | | | | | |
| Vinodhabala | - | 172,499 | 81,257 | 31,244 | 142,500 | - | 53,420 | 2,554,600 |
| Kovvuri | | | | | | | | |
| Surayamma Kovvuri | - | 138,792 | 65,380 | 25,928 | 115,050 | - | 42,980 | 2,065,650 |

| Allottees | (1) | (2) | (3) | (4) | (5) | (6) | (7) | (8) |
|--|------------------|-------------------|------------------|---------------------------------|---------------------------------|-----------|--------------------------------|---------------------------------------|
| | Subscrip tion | Allotment | Allotment | Allotment on Rights basis | Bonus issue in the ratio of 1:2 | Allotment | Allotment on Right basis | Bonus issue in the ratio of 5:1 |
| Satyanarayana Reddy Kovvuri S/o | - | 132,844 | 62,577 | 25,579 | 110,500 | - | 53,420 | 2,767,550 |
| Veera Raghava Reddy Kovvuri | | | | | | | | |
| Jyothirmai Seshu Kumari Kovvuri | - | 118,964 | 56,040 | 23,096 | 99,050 | - | 49,120 | 2,376,350 |
| Veera Venkata Kumari Tadi | - | 118,965 | 56,039 | 22,996 | 99,000 | - | | |
| Vijaya Reddy Kovvuri | - | 118,964 | 56,039 | 22,997 | 99,000 | - | 49,120 | 2,225,600 |
| Venkata Dhana Reddy Karri | - | 65,431 | 30,821 | 12,648 | 54,450 | - | 20,260 | 993,050 |
| Adi Reddy Karri | - | 65,430 | 30,822 | 12,648 | 54,450 | - | 20,260 | 918,050 |
| Venkata Dhanasekhar Reddy Karri | - | 65,430 | 30,822 | 12,648 | 54,450 | | 20,260 | 993,050 |
| Sudhakar Reddy Karri | - | 65,431 | 30,822 | 12,647 | 54,450 | - | 20,260 | 918,050 |
| Ramachandra Reddy Kovvuri | - | 113,016 | 53,237 | 21,747 | 94,000 | - | - | - |
| Satyanarayana Reddy Kovvuris/o Late Ramachandra | - | | | | | | | |
| Reddy Kovvuri Anjana Devi | - | 89,224 | 42,030 | 17,246 | 74,250 | - | 39,910 | 2,923,300 |
| Kovvuri Sudhatri Kovvuri | - | 79,310 | 37,359 | 15,431 | 66,050 | | 36,840 | 1,274,950 |
| Vijaya Lakshmi Karri | - | 79,310 170,516 | 37,360 | 15,330 31,161 | 66,000 141,000 | - | 35,000 52,800 | 1,165,000 |
| Satyanarayana Reddy Karri | - | 170,310 | 80,323 | 31,101 | 141,000 | - | 32,800 | 2,379,000 |
| | | 158,620 | 74,719 | 30,661 | 132,000 | | 49,120 | 2,725,600 |
| Lakshmi Kantham Karri | - | 138,792 | 65,380 | 25,628 | 114,900 | - | 42,980 | 1,938,400 |
| Mangayamma Kovurri | - | 118,965 | 56,039 | 21,086 | 98,045 | - | 36,840 | 1,654,875 |
| Satyanarayana Reddy Kovvuri s/o Papa Reddy Kovvuri | - | 118,965 | 56,040 | 22,995 | 99,000 | _ | 55,260 | 2,998,875 |
| Lalitha Kovvuri | - | 113,016 | 53,237 | 21,747 | 94,000 | | 47,280 | 1,746,400 |
| Venkata Reddy Nallamilli | - | 99,138 | 46,699 | 19,173 | 82,505 | - | - | - |
| Bhaskara Raghu Rama Reddy | - | , | , | , | · · | | | |
| Kovvuri Sridevi Kovvuri | | 59,482 59,482 | 28,020 28,020 | 12,498 10,498 | 50,000 49,000 | - | 18,420 18,420 | 842,100 827,100 |
| Mahalakshmi Kovvuri | - | 53,534 | 25,217 | 10,349 | 44,550 | | 16,580 | 751,150 |
| VenkataReddy Tetala | - | 103,103 | 48,567 | 23,330 | 87,500 | | 31,920 | 1,602,100 |
| Manikayamma Tetala | - | 109,051 | 51,370 | 17,679 | 89,050 | | 33,770 | 1,504,600 |
| Srinivasa Reddy Velagala | - | 79,310 | 37,360 | 15,330 | 66,000 | | 24,560 | 2,292,150 |
| Subba Lakshmi Velagala | - | 59,482 | 28,020 | 11,498 | 49,500 | - | 18,420 | 834,600 |
| Satyanarayana Reddy Velagala | - | 73,362 | 34,557 | 14,181 | 61,050 | | 22,720 | |

| Allottees | (1) | (2) | (3) | (4) | (5) | (6) | (7) | (8) |
|---------------------|------------------|-----------|-----------|---------------------------------|---------------------------------|-----------|--------------------------------|---------------------------------------|
| | Subscrip tion | Allotment | Allotment | Allotment on Rights basis | Bonus issue in the ratio of 1:2 | Allotment | Allotment on Right basis | Bonus issue in the ratio of 5:1 |
| Basivi Reddy | - | | | | | | | |
| Gudimetla | | 107,068 | 50,435 | 20,697 | 89,100 | - | 33,160 | 1,502,300 |
| Vijaya Bhaskara | - | | | | | | | |
| Reddy Gudimetla | | 105,085 | 49,502 | 20,313 | 87,450 | - | 32,540 | 1,474,450 |
| Naveen Reddy | - | | | | | | | |
| Tetala | | 99,137 | 46,700 | 19,163 | 82,500 | - | 30,700 | 1,541,000 |
| Vanaja Tetala | - | | | | | | | |
| • | | 93,189 | 43,897 | 18,014 | 77,550 | - | 28,860 | 1,607,550 |
| Satyanarayana | _ | | | | | | | |
| Reddy Medapati | | 39,655 | 18,680 | - | - | - | - | - |
| Kalyana | - | | | | | | | |
| Chakravarthi | | | | | | | | |
| Medapati | | 33,707 | 15,878 | 6,515 | 28,050 | - | 10,440 | - |
| Venkata Lakshmi | - | | | | | | | |
| Sathi | | 39,655 | 18,680 | 7,665 | 33,000 | - | 12,280 | 556,400 |
| Rama Reddy Sathi | - | 33,706 | 15,877 | 6,517 | 28,050 | - | 10,440 | 472,950 |
| Mangayamma | _ | | | | | | | |
| Medapati | | - | - | 7,665 | 33,000 | - | 12,280 | - |
| Cresco Technologies | - | - | - | - | - | 3,116,000 | - | |
| Pvt Limited | | | | | | | | 13,500,00 |
| (Now Cresco | | | | | | | | 0 |
| Technology LLP) | | | | | | | | |

c) Issue of Equity Shares for consideration other than cash or out of revaluation reserves:

Except as set out below we have not issued Equity Shares for consideration other than cash:

| Date of allotment | Number of Equity Shares allotted | Face value(₹) | Nature consideration | of on | Reasons for allotment | Benefit accrued to our Company |
|----------------------|---|---------------|-------------------------|----------|--|---|
| January 29, 2009* | 3,300,000 | 10 | Other t | than | Bonus issue in the ratio of 1:2 authorised by our Board, pursuant to a resolution passed at its meeting held on January 29, 2009, and by our Shareholders pursuant to a resolution passed at the EGM held on January 29, 2009# | - |
| February 25, 2014** | 71,220,000 | 10 | Other to | than | Bonus issue in the ratio of 5:1 authorised by our Board, pursuant to a resolution passed at its meeting held on February 25, 2014, and by our Shareholders pursuant to a resolution passed at the EGM held on February 25, 2014# | - |

^{*} For list of allottees see details of allottees of paragraph titled History of Equity Share Capital of our Company mentioned above.

** For list of allottees see details of allottees of paragraph titled History of Equity Share Capital of our Company mentioned above.

Allotment of bonus issue to holders of Equity Shares undertaken through capitalisation of the securities premium account and /or free reserves of our Company.

- 2. As on date of this Red Herring Prospectus, our Company has not allotted any Equity Shares pursuant to any scheme approved under Section 391-394 of the Companies Act, 1956 and Sections 230-232 of the Companies Act, 2013.
- 3. Our Company has not revalued its assets since inception and has not issued any Equity Shares by capitalizing any revaluation reserves.
- 4. Our Company has not issued any Equity Shares at a price lower than the Issue Price during a period of one year preceding the date of this Red Herring Prospectus.
- 5. Subject to the SEBI ICDR Regulations, there will be no further issue of Equity Shares whether by way of preferential issue or bonus issue or rights issue or in any other manner during the period commencing from the date of Draft Red Herring Prospectus with the SEBI until the Equity Shares offered through the Red Herring Prospectus have been listed on the Stock Exchanges.

6. Our Company presently does not have any intention, proposal, negotiation or consideration to alter its capital structure for a period of six months from the date of Bid/Issue opening of the Issue, by way of split/consolidation of the denomination of Equity Shares or further issue of Equity Shares (including issue of securities convertible into exchangeable, directly or indirectly, for our Equity Shares) whether preferential or otherwise, except that if we acquire companies / business or enter into joint venture(s), we may consider additional capital to fund such activities or to use Equity Shares as a currency for acquisition or participation in such joint ventures. However, our Company has not entered into any acquisitions, joint ventures or strategic alliances as on the date of this Red Herring Prospectus and has not identified any strategic investments or acquisition opportunities.

7. Details of Build-up, Contribution and Lock-In of Promoter's Shareholding

i. Capital build-up of our Promoters as on date of filing of this Red Herring Prospectus

As on the date of this Red Herring Prospectus, the Promoters of our Company, collectively hold 24,488,360 Equity Shares, equivalent to 28.65% of the issued, subscribed and paid-up Equity Share capital of our Company and none of the Equity Shares held by the Promoters are subject to any pledge.

a. Set forth below are the details of the build – up of our Promoters' shareholding in our Company since incorporation:

| Date of Allotment / acquisition | Nature of transaction | Number of Equity Shares | Face value per Equity Share (in ₹) | Issue / transfer price per Equity Share (in ₹) | Nature of consideration (cash / other than cash) | Cumulative number of Equity Shares | % of pre issue capital | % of post issue capital |
|---------------------------------------|---|----------------------------|--|---|---|---|------------------------|-------------------------|
| (A) Papa R | eddy Kovvuri | | | | | | | |
| January 3, 2007 | Subscriber to Memorandum | 4,000 | 10 | 10 | Cash | 4,000 | 0.00 | [•] |
| January 19, 2008 | Further Allotment | 114,965 | 10 | 10 | Cash | 118,965 | 0.13 | [•] |
| March 10, 2008 | Further Allotment | 56,040 | 10 | 10 | Cash | 175,005 | 0.07 | [•] |
| December 3, 2008 | Rights Issue | 24,995 | 10 | 10 | Cash | 200,000 | 0.03 | [•] |
| January 29, 2009 | Bonus issue in theratio of 1:2 | 100,000 | 10 | - | Other than cash | 300,000 | 0.12 | [•] |
| March 22, 2010 | Rights Issue | 36,840 | 10 | 50 | Cash | 336,840 | 0.04 | [•] |
| February 25, 2014 | Bonus issue in theratio of 5:1 | 1,684,200 | 10 | - | Other than cash | 2,021,040 | 1.97 | [•] |
| March 23, 2017 | Transfer | (842,100) | 10 | - | Gift | 1,178,940 | (0.99) | NA |
| May 9, 2017 | Transfer | (842,100) | 10 | - | Gift | 336,840 | (0.99) | NA |
| | Total | 336,840 | | | | | 0.39 | |
| | a Mukunda Redo | ly Karri | | | | | | |
| January 3, 2007 | Subscriber to Memorandum | 3,000 | 10 | 10 | Cash | 3,000 | 0.00 | [•] |
| January 19, 2008 | Further Allotment | 175,447 | 10 | 10 | Cash | 178,447 | 0.21 | [•] |
| March 10, 2008 | Further Allotment | 84,059 | 10 | 10 | Cash | 262,506 | 0.10 | [•] |
| December 3, 2008 | Rights Issue | 37,494 | 10 | 10 | Cash | 3,00,000 | 0.04 | [•] |
| January 29, 2009 | Bonus issue in theratio of 1:2 | 150,000 | 10 | - | Other than cash | 450,000 | 0.18 | [•] |
| March 22, 2010 | Rights Issue | 55,260 | 10 | 50 | Cash | 505,260 | 0.06 | [•] |
| December 15, 2013 | Transfer from Mangayamma Medapati | 61,000 | 10 | 50 | Cash | 566,260 | 0.07 | [•] |
| February | Bonus issue in | 2,831,300 | 10 | - | Other than | 3,397,560 | 3.31 | [•] |

| Second S | Date of Allotment / acquisition | Nature of transaction | Number of Equity Shares | Face value per Equity Share (in ₹) | Issue / † price Equity (in ₹) | transfer per Share | Nature of consideration (cash / other than cash) | Cumulative number of Equity Shares | % of pre issue capital | % of post issue capital |
|--|---------------------------------------|--|----------------------------|--|-------------------------------|--------------------------|---|---|------------------------|-------------------------|
| Total Sefe.200 S | | | | | | | cash | | | |
| Columns Colu | | | | 10 | | - | Gift | 566,260 | | NA |
| | (C) Daissal | | | | | | | | 0.66 | |
| | | | | | | | | | | |
| March 10, Further R4.059 10 10 Cash 262.50 0.10 e] | 2007 | Memorandum | 3,000 | 10 | | 10 | Cash | 3,000 | 0.00 | [•] |
| Docember Rights Issue | 2008 | Allotment | 175,447 | 10 | | 10 | Cash | 178,447 | 0.21 | [•] |
| 3,2008 | | Allotment | 84,059 | 10 | | 10 | Cash | 262,506 | 0.10 | [•] |
| March 22, Rights Issue 55,260 10 50 Cash 505,260 0.06 e | | Rights Issue | 37,494 | 10 | | 10 | Cash | 300,000 | 0.04 | [•] |
| December Transfer from So.,280 10 50 Cash So.,280 0.06 e | | | 150,000 | 10 | | - | | 450,000 | 0.18 | [•] |
| 15.2013 Mangayamma 50,280 10 50 Cash 555,540 0.06 [•] | | Rights Issue | 55,260 | 10 | | 50 | Cash | 505,260 | 0.06 | [•] |
| September Sept | | Mangayamma | 50, 280 | 10 | | 50 | Cash | 555,540 | 0.06 | [•] |
| Total 556,240 Cash S50,240 Cash | • | | 2,777,700 | 10 | | - | | 3,333,240 | 3.25 | [•] |
| March 30 | | | (2,777,000) | 10 | | - | Gift | 556,240 | (3.25) | NA |
| March 30, 2009 Transfer to 14 22, 2012 Shareholders Transfer to 15 13,500,000 10 70 Cash 2,700,000 (0.49) [•] | | | | | | | | | 0.65 | |
| State Stat | | | • | | | | | | | F 3 |
| 22, 2012 Shareholders 416,000 10 70 Cash 2,700,000 0.49 1.5 February Bonus issue in theratio of 5:1 13,500,000 10 - | 2009 | | 3,116,000 | 10 | | 50 | Cash | 3,116,000 | 3.65 | |
| Total 15,200,000 10 15,80 15 | • | Shareholders | (416,000) | 10 | | 70 | Cash | 2,700,000 | (0.49) | [•] |
| February February February 22, 2012 Cresco Transfer from 22, 2012 Cresco Technology Private Limited Total 3321,060 Total Total 3321,060 Total Total 3321,060 Total Total | | | 13,500,000 | 10 | | - | | 16,200,000 | | [•] |
| January 19, 2008 Allotment 132,844 10 10 Cash 132,844 0.16 [•] March 10, 2008 Preferential Allotment 62,577 10 10 Cash 195,421 0.07 [•] December 3,2008 Right Issue 25,579 10 10 Cash 221,000 0.03 [•] January 29, 2009 Bonus Issue 110,500 10 - Other than cash 331,500 0.13 [•] March 22, 2010 Right Issue 53,420 10 50 Cash 384,920 0.06 [•] September 30, 2010 Veera 99,000 10 10 Gift 483,920 0.12 [•] February 22, 2012 Freshology 25,000 10 70 Cash 508,920 0.03 [•] February 22, 2013 Kalyana Cash Ca | | | | | | | | | 18.96 | |
| March 10 | | | vuri S/o. Veera R | aghava Keddy | Kovvuri | | | | | |
| Allotment September Signaturary Signaturar | 2008 | Allotment | 132,844 | 10 | | 10 | Cash | 132,844 | 0.16 | [•] |
| 3,2008 January 29, 2009 Bonus Issue 110,500 10 - Other than cash 331,500 0.13 [●] | | Allotment | 62,577 | 10 | | 10 | Cash | 195,421 | 0.07 | [•] |
| March 22, 2010 September 30, 2010 Transfer from Veera Venkata Kumari Tadi Versco Technology Private Limited Transfer from 15, 2013 Kalyana Chakravarthi Medapati Medapati Medapati Medapati March 22, 2014 March 22, 2014 March 22, 2015 March 22, 2016 March 22, 2016 March 22, 2017 March 22, 2017 March 22, 2018 March 22, 2018 March 22, 2019 Ma | | Right Issue | 25,579 | 10 | | 10 | Cash | 221,000 | 0.03 | [•] |
| September 30, 2010 Transfer from Veera Venkata 99,000 10 10 Gift Gift 483,920 (A83,920) 0.12 (A83,920) [●] February 22, 2012 Transfer from Private Limited 70 Cash South Sout | | Bonus Issue | 110,500 | 10 | | - | | 331,500 | 0.13 | [•] |
| 30, 2010 | | Right Issue | 53,420 | 10 | | 50 | Cash | 384,920 | 0.06 | [•] |
| February 22, 2012 Transfer from Cresco Technology 25,000 10 70 Cash 508,920 0.03 [●] Private Limited Limited 508,920 0.03 [●] December 15, 2013 Transfer from Kalyana Chakravarthi Medapati 44,590 10 50 Cash 553,510 0.05 [●] February 25, 2014 Bonus Issue 2,767,550 10 - Other than cash Cash Cash Society 3,321,060 3.24 [●] Total 3,321,060 3.89 | | Veera Venkata | 99,000 | 10 | | 10 | Gift | 483,920 | 0.12 | [•] |
| December 15, 2013 Transfer from Kalyana Chakravarthi Medapati 44,590 10 50 Cash Cash 553,510 0.05 [●] February 25, 2014 Bonus Issue 2,767,550 10 - Other than cash 3,321,060 3.24 [●] Total 3,321,060 3.89 | | Transfer from Cresco Technology Private | 25,000 | 10 | | 70 | Cash | 508,920 | 0.03 | [•] |
| 25, 2014 | 15, 2013 | Transfer from Kalyana Chakravarthi Medapati | 44,590 | 10 | | 50 | | 553,510 | 0.05 | [•] |
| Total 3,321,060 3.89 | | Bonus Issue | 2,767,550 | 10 | | - | | 3,321,060 | 3.24 | [•] |
| | | Total | 3,321,060 | | | | | | 3.89 | |

| Date of Allotment / acquisition | Nature of transaction | Number of Equity Shares | Face value per Equity Share (in ₹) | Issue / transfer price per Equity Share (in ₹) | Nature of consideration (cash / other than cash) | Cumulative number of Equity Shares | % of pre issue capital | % of post issue capital |
|---------------------------------------|---|----------------------------|--|---|---|---|------------------------|-------------------------|
| January 19, 2008 | Preferential Allotment | 89,224 | 10 | 10 | Cash | 89,224 | 0.10 | [•] |
| March 10, 2008 | Preferential Allotment | 42,030 | 10 | 10 | Cash | 131,254 | 0.05 | [•] |
| December 3, 2008 | Right Issue | 17,246 | 10 | 10 | Cash | 148,500 | 0.02 | [•] |
| January 29, 2009 | Bonus Issue | 74,250 | 10 | - | Other than cash | 222,750 | 0.09 | [•] |
| March 22, 2010 | Right Issue | 39,910 | 10 | 10 | Cash | 262,660 | 0.05 | [•] |
| September 30, 2010 | Transmission from Ramachandra Reddy Kovvuri | 282,000 | 10 | - | - | 544,660 | 0.33 | [•] |
| February 22, 2012 | Transfer from Cresco Technology Private Limited | 30,000 | 10 | 70 | Cash | 574,660 | 0.04 | [•] |
| December 15, 2013 | Transfer from Kalyana Chakravarthi Medapati | 10,000 | 10 | 50 | Cash | 584,660 | 0.01 | [•] |
| February 25, 2014 | Bonus Issue | 2,923,300 | 10 | - | Other than cash | 3,507,960 | 3.42 | [•] |
| | Total | 3,507,960 | | | | | 4.10 | |

Further, the complete details of the specific gift deeds along with the reason for such gifts have been provided herein below:

| Sr. No. | Date transfe | of er | Name of donor | Name of donee | Relation | Reason for gift | Number of shares gifted | Percentage of pre-Issue equity capital (%) |
|------------|-----------------|----------|-----------------------------------|--------------------------------|---------------------------------|-----------------------------------|-------------------------|---|
| 1. | March 2017 | 23, | Papa Reddy Kovvuri | Satyanarayana Reddy Kovvuri | Son of Donor | Out of natural love and affection | 842,100 | 0.99 |
| 2. | May 2017 | 9, | Papa Reddy Kovvuri | Lalitha Kovvuri | Daughter- in-law of Donor | Out of natural love and affection | 842,100 | 0.99 |
| 3. | March 2017 | 23, | Venkata Mukunda Reddy Karri | Vijaya Lakshmi Karri | Wife of Donor | Out of natural love and affection | 1,415,650 | 1.66 |
| 4. | March 2017 | 23, | Venkata Mukunda Reddy Karri | Satyanarayana Reddy Karri | Son of Donor | Out of natural love and affection | 1,415,650 | 1.66 |
| 5. | March 2017 | 23, | Rajasekhar Reddy Kovvuri | Surayamma Kovvuri | Mother of Donor | Out of natural love and affection | 1,388,500 | 1.63 |
| 6. | March 2017 | 23, | Rajasekhar Reddy Kovvuri | Vinodhabala Kovvuri | Wife of Donor | Out of natural love and affection | 1,388,500 | 1.63 |
| 7. | March 2017 | 28, | Satyanarayana Reddy Karri | Vijayalakshmi Karri | Mother of Donor | Out of natural love and affection | 1,415,650 | 1.66 |
| 8. | March 2017 | 28, | Satyanarayana Reddy Karri | Ghana Shravya Reddy Karri | Wife of Donor | Out of natural love and affection | 2,725,600 | 3.19 |

All the Equity Shares held by our Promoters were fully paid up as on the respective dates of acquisition of such Equity Shares. Our Promoters have confirmed to our Company and the BRLM that the Equity Shares held by our Promoters have been financed from their personal funds, as the case may be, and no loans or financial assistance from any bank or financial institution has been availed by them for such purpose.

b. The table below presents the shareholding of our Promoter and Promoter Group, who hold Equity Shares as on the date of filing of this Red Herring Prospectus:

| Sr. No. | Name of the Shareholders | Pre | Issue | Post | Issue |
|-----------|--|----------------------------|---|-------------------------|---|
| | | No. of Equity Shares | Percentage of issued Equity Share capital (%) | No. of Equity Shares | Percentage of issued Equity Share capital (%) |
| Promoters | | | | | |
| 1. | Cresco Technology LLP | 16,200,000 | 18.96 | [•] | [•] |
| 2. | Papa Reddy Kovvuri | 336,840 | 0.39 | [•] | [•] |
| 3. | Venkata Mukunda Reddy Karri | 566,260 | 0.66 | [•] | [•] |
| 4. | Rajasekhar Reddy Kovvuri | 556,240 | 0.65 | [•] | [•] |
| 5. | Satyanarayana Reddy Kovvuri S/o. Veera Raghava ReddyKovvuri | 3,321,060 | 3.89 | [•] | [•] |
| 6. | Satyanarayana Reddy Kovvuri S/o. Ramachandra Reddy Kovvuri | 3,507,960 | 4.10 | [•] | [•] |
| Total (A) | • | 24,488,360 | 28.65 | | |
| Promoter | Group | | | | |
| 1. | Satyanarayana Reddy KovvuriS/o. Papa Reddy Kovvuri | 4,440,750 | 5.20 | [•] | [•] |
| 2. | Satyanarayana Reddy Karri | 545,120 | 0.64 | [•] | [•] |
| 3. | Vinodhabala Kovvuri | 4,454,020 | 5.21 | [•] | [•] |
| 4. | Jyothirmai Seshu Kumari Kovvuri | 2,851,620 | 3.34 | [•] | [•] |
| 5. | Vijaya Lakshmi Karri | 5,686,100 | 6.65 | [•] | [•] |
| 6. | Vijaya Reddy Kovvuri | 2,670,720 | 3.12 | [•] | [•] |
| 7. | Surayamma Kovvuri | 3,867,280 | 4.53 | [•] | [•] |
| 8. | Lakshmi Kantham Karri | 2,326,080 | 2.72 | [•] | [•] |
| 9. | Mangayamma Kovvuri | 1,985,850 | 2.32 | [•] | [•] |
| 10. | Vanaja Tetala | 1,929,060 | 2.26 | [•] | [•] |
| 11. | Manikyamma Tetala | 1,805,520 | 2.11 | [•] | [•] |
| 12. | Anjana Devi Kovvuri | 1,529,940 | 1.79 | [•] | [•] |
| 13. | Sudhatri Kovvuri | 1,398,000 | 1.64 | [•] | [•] |
| 14. | Mahalakshmi Kovvuri | 901,380 | 1.05 | [•] | [•] |
| 15. | Venkata LakshmiSathi | 667,680 | 0.78 | [•] | [•] |
| Total (B) | | 37,059,120 | 43.36 | [•] | [•] |
| Total | | 61,547,480 | 72.02 | [•] | [•] |

ii. Details of Promoters contribution locked in for three years.

Pursuant to Regulation 32 and 36 of the SEBI ICDR Regulations, an aggregate of 20.00% of the fully diluted post-Issue capital of our Company held by the Promoters shall be locked in for a period of three years from the date of Allotment.

The lock-in of the Minimum Promoters' Contribution would be created as per applicable laws and procedures and details of the same shall also be provided to the Stock Exchanges before the listing of the Equity Shares.

Following are the details of Minimum Promoters' Contribution:

| Name of the Promoter | Number of Equity Shares locked-in | Date of Allotment / Transfer | Face value (in ₹) | Issue Price/ Acquisition Price per equity share (in ₹) | % of fully diluted post-Issue paid-up capital |
|------------------------|--|------------------------------|-------------------------|---|---|
| Papa Reddy Kovvuri (A) | [•] | [•] | 10 | [•] | [•] |

| Name of the Promoter | Number of Equity Shares locked-in | Date of Allotment / Transfer | Face value (in ₹) | Issue Price/ Acquisition Price per equity share (in ₹) | % of fully diluted post-Issue paid-up capital |
|--|--|------------------------------|-------------------------|---|---|
| | | SUB TOTAL(A) | | | [•] |
| Venkata Mukunda | [•] | [•] | 10 | [•] | [•] |
| Reddy Karri (B) | | SUB TOTAL(B) | | | [•] |
| Rajasekhar Reddy | [•] | [•] | 10 | [•] | [•] |
| Kovvuri (C) | | SUB TOTAL(C) | | | [•] |
| Cresco Technology | [•] | [•] | 10 | [•] | [•] |
| LLP(D) | | SUB TOTAL(D) | | | [•] |
| Satyanarayana Reddy | [•] | [•] | 10 | [•] | [•] |
| Kovvuri S/o. Veera Raghava Reddy Kovvuri (E) | | SUB TOTAL(E) | | | [•] |
| Satyanarayana Reddy | [•] | [•] | 10 | [•] | [•] |
| Kovvuri S/o. | · | SUB TOTAL(F) | | | [•] |
| Ramachandra Reddy Kovvuri (F) | | | | | |
| TOTAL $(A)+(B)+(C)+(D)+(E)+(F)$ | [•] | | | | [•] |

The Promoter's Contribution has been brought to the extent of not less than the specified minimum lot and from persons defined as 'promoter' under the SEBI ICDR Regulations.

The Equity Shares that are being locked-in are not, and will not be, ineligible for computation of Promoters' Contribution under Regulation 33 of the SEBI ICDR Regulations. In this computation, as per Regulation 33 of the SEBI ICDR Regulations, our Company confirms that the Equity Shares which are being locked-in do not, and shall not, consist of:

- Equity Shares acquired three years before the filing of the Draft Red Herring Prospectus with SEBI for
 consideration other than cash and revaluation of assets or capitalisation of intangible assets, involved in
 such transactions or resulting from a bonus issue by utilization of revaluation reserves or unrealised
 profits of our Company or from bonus issue against Equity Shares which are ineligible for computation
 of Minimum Promoters' Contribution;
- Equity Shares acquired by our Promoters during the preceding one year, at a price lower than the price at which Equity Shares are being offered to the public in the Issue;
- Equity Shares for which specific written consent has not been obtained from the respective shareholders for inclusion of their subscription in the Minimum Promoter's Contribution subject to lock-in;
- Equity Shares held by our Promoters that are subject to any pledge.

Our Company has not been formed by the conversion of a partnership firm into a company in the past one year and thus, no Equity Shares have been issued to our Promoters upon conversion of a partnership firm in the past one year. All the Equity Shares held by the Promoters and the members of the Promoter Group are held in dematerialized form.

In terms of undertaking executed by our Promoters, Equity Shares forming part of Promoter's Contribution subject to lock in will not be disposed/sold/transferred by our Promoters during the period starting from the date of filing of this Red Herring Prospectus with RoC till the date of commencement of lock in period as stated in this Red Herring Prospectus.

Other than the Equity Shares locked-in as Promoter's Contribution for a period of three years as stated in the table above, the entire pre-Issue capital of our Company, except the Equity Shares subscribed to and allotted

pursuant to the Offer for Sale, including the excess of minimum Promoters' Contribution, as per Regulation 36 and 37 of the SEBI ICDR Regulations, shall be locked in for a period of one year from the date of Allotment of Equity Shares in the Issue. Additionally, any unsubscribed portion of the Offer for Sale being offered by the Selling Shareholders would also be locked-in for one year from the date of Allotment. Such lock-in of the Equity Shares would be created as per the bye laws of the Depositories.

Other requirements in respect of 'lock-in'

In terms of Regulation 40 of the SEBI ICDR Regulations, the Equity Shares held by persons other than the Promoters prior to the Issue may be transferred to any other person holding the Equity Shares which are locked-in as per Regulation 37 of the SEBI ICDR Regulations, subject to continuation of the lock-in in the hands of the transferees for the remaining period and compliance with the Takeover Code as applicable.

In terms of Regulation 40 of the SEBI ICDR Regulations, the Equity Shares held by our Promoters which are locked in as per the provisions of Regulation 36 of the SEBI ICDR Regulations, may be transferred to and amongst Promoters / members of the Promoter Group or to a new promoter or persons in control of our Company, subject to continuation of lock-in in the hands of transferees for the remaining period and compliance of Takeover Code, as applicable.

In terms of Regulation 39 of the SEBI ICDR Regulations, the locked-in Equity Shares held by our Promoters can be pledged only with any scheduled commercial banks or public financial institutions as collateral security for loans granted by such banks or financial institutions, subject to the following:

- If the specified securities are locked-in in terms of sub-regulation (a) of Regulation 36 of the SEBI ICDR Regulations, the loan has been granted by such bank or institution for the purpose of financing one or more of the objects of the issue and the pledge of specified securities is one of the terms of sanction of the loan;
- If the specified securities are locked-in in terms of sub-regulation (b) of Regulation 36 of the SEBI ICDR Regulations and the pledge of specified securities is one of the terms of sanction of the loan.

An oversubscription to the extent of 10% of the Issue can be retained for the purposes of rounding off to the nearer multiple of minimum allotment lot, while finalizing the Basis of Allotment. Consequently, the actual allotment may go up by a maximum of 10% of the Issue as a result of which, the post-issue paid up capital after the Issue would also increase by the excess amount of allotment so made. In such an event, the Equity Shares held by the Promoter and subject to lock- in shall be suitably increased so as to ensure that 20% of the Post Issue paid-up capital is locked in for 3 years.

iii. Details of the share capital held by the Selling Shareholders of our Company

| Date of transaction | Nature of transaction | Number of Equity Shares | Face value (₹) | Issue price (₹) | Nature of consideration |
|---------------------|---|-------------------------------|----------------|-----------------|-------------------------|
| Vanaja Tetala* | | | | | |
| January 19, 2008 | Preferential Allotment | 93,189 | 10 | 10 | Cash |
| March 10, 2008 | Preferential Allotment | 43,897 | 10 | 10 | Cash |
| December 3, 2008 | Rights Issue | 18,014 | 10 | 10 | Cash |
| January 29, 2009 | Bonus Issue | 77,550 | 10 | - | Other than cash |
| March 22, 2010 | Rights Issue | 28,860 | 10 | 50 | Cash |
| February 22, 2012 | Transfer from Cresco Technology Private Limited | 20,000 | 10 | 70 | Cash |
| December 15, 2013 | Transfer from Medapati Kalyana Chakravarthi | 40,000 | 10 | 50 | Cash |
| February 25, 2014 | Bonus Issue | 1,607,550 | 10 | - | Other than |

| Date of transaction | Nature of transaction | Number of Equity Shares | Face value (₹) | Issue price (₹) | Nature of consideration | |
|---------------------------------|---|-------------------------------|----------------|-----------------|-------------------------|------|
| | | | | | cash | |
| Total | | 1,929,060 | | | | |
| Naveen Reddy Tetala | Du-f4:-1 | 00.127 | 10 | 10 | C1- | |
| January 19, 2008 | Preferential Allotment | 99,137 | 10 | 10 | Cash | |
| March 10, 2008 | Preferential Allotment | 46,700 | 10 | 10 | Cash | |
| December 3, 2008 | Rights Issue | 19,163 | 10 | 10 | Cash | |
| January 29, 2009 | Bonus Issue | 82,500 | 10 | - | Other cash | than |
| March 22, 2010 | Rights Issue | 30,700 | 10 | 50 | Cash | |
| February 22, 2012 | Transfer from Cresco Technology Private Limited | 30,000 | 10 | 70 | Cash | |
| February 25, 2014 | Bonus Issue | 1,541,000 | 10 | - | Other cash | than |
| Total | | 1,849,200 | | | | |
| Venkata Dhana Reddy Karri | | | | | | |
| January 19, 2008 | Preferential Allotment | 65,431 | 10 | 10 | Cash | |
| March 10, 2008 | Preferential Allotment | 30,821 | 10 | 10 | Cash | |
| December 3, 2008 | Rights Issue | 12,648 | 10 | 10 | Cash | |
| January 29, 2009 | Bonus Issue | 54,450 | 10 | - | Other cash | than |
| March 22, 2010 | Rights Issue | 20,260 | 10 | 50 | Cash | |
| February 22, 2012 | Transfer from Cresco Technology Private Limited | 15,000 | 10 | 70 | Cash | |
| February 25, 2014 | Bonus Issue | 993,050 | 10 | - | Other cash | than |
| Total | | 1,191,660 | | | | |
| Venkata Dhanasekhar Reddy Karri | | | | | | |
| January 19, 2008 | Preferential Allotment | 65,430 | 10 | 10 | Cash | |
| March 10, 2008 | Preferential Allotment | 30,822 | 10 | 10 | Cash | |
| December 3, 2008 | Rights Issue | 12,648 | 10 | 10 | Cash | |
| January 29, 2009 | Bonus Issue | 54,450 | 10 | - | Other cash | than |
| March 22, 2010 | Rights Issue | 20,260 | 10 | 50 | Cash | |
| February 22, 2012 | Transfer from Cresco Technology Private Limited | 15,000 | 10 | 70 | Cash | |
| February 25, 2014 | Bonus Issue | 993,050 | 10 | - | Other cash | than |
| Total | | 1,191,660 | | | | |
| Sridevi Kovvuri | | | | | | |
| January 19, 2008 | Preferential Allotment | 59,482 | 10 | 10 | Cash | |
| March 10, 2008 | Preferential Allotment | 28,020 | 10 | 10 | Cash | |
| December 3, 2008 | Rights Issue | 10,498 | 10 | 10 | Cash | |
| January 29, 2009 | Bonus Issue | 49,000 | 10 | - | Other cash | than |
| March 22, 2010 | Rights Issue | 18,420 | 10 | 50 | Cash | |
| | | | | | | |

| Date of transaction | Nature of transaction | Number of Equity Shares | Face value (₹) | Issue price (₹) | Nature conside | of ration |
|--|-----------------------------|-------------------------------|----------------|-----------------|----------------|--------------|
| February 25, 2014 | Bonus Issue | 827,100 | 10 | - | Other cash | than |
| Total | | 992,520 | | | | |
| Basivi Reddy Gudimetla | | | | | | |
| January 19, 2008 | Preferential Allotment | 107,068 | 10 | 10 | Cash | |
| March 10, 2008 | Preferential Allotment | 50,435 | 10 | 10 | Cash | |
| December 3, 2008 | Rights Issue | 20,697 | 10 | 10 | Cash | |
| January 29, 2009 | Bonus Issue | 89,100 | 10 | - | Other cash | than |
| March 22, 2010 | Rights Issue | 33,160 | 10 | 50 | Cash | |
| February 25, 2014 | Bonus Issue | 1,502,300 | 10 | - | Other cash | than |
| Total Vijaya Bhaskara Reddy Gudimetla | | 1,802,760 | | | | |
| January 19, 2008 | Preferential | 105,085 | 10 | 10 | Cash | |
| • | Allotment Preferential | | | | | |
| March 10, 2008 | | 49,502 | 10 | 10 | Cash | |
| December 3, 2008 | Allotment Rights Issue | 20,313 | 10 | 10 | Cash | |
| January 29, 2009 | Bonus Issue | 87,450 | 10 | - | Other | than |
| March 22, 2010 | D:-L I | 22.540 | 10 | <i>5</i> 0 | cash | |
| February 25, 2014 | Rights Issue Bonus Issue | 32,540 1,474,450 | 10 | 50 | Other | than |
| Total | | 1,769,340 | | | cash | |
| Sudhakar Reddy Karri | | | | | | |
| January 19, 2008 | Preferential Allotment | 65,431 | 10 | 10 | Cash | |
| March 10, 2008 | Preferential Allotment | 30,822 | 10 | 10 | Cash | |
| December 3, 2008 | Rights Issue | 12,647 | 10 | 10 | Cash | |
| January 29, 2009 | Bonus Issue | 54,450 | 10 | - | Other cash | than |
| March 22, 2010 | Rights Issue | 20,260 | 10 | 50 | Cash | |
| February 25, 2014 | Bonus Issue | 918,050 | 10 | - | Other cash | than |
| Total | | 1,101,660 | | | | |
| Adi Reddy Karri | | | | | | |
| January 19, 2008 | Preferential Allotment | 65,430 | 10 | 10 | Cash | |
| March 10, 2008 | Preferential Allotment | 30,822 | 10 | 10 | Cash | |
| December 3, 2008 | Rights Issue | 12,648 | 10 | 10 | Cash | |
| January 29, 2009 | Bonus Issue | 54,450 | 10 | - | Other cash | than |
| March 22, 2010 | Rights Issue | 20,260 | 10 | 50 | Cash | |
| February 25, 2014 | Bonus Issue | 918,050 | 10 | - | Other cash | than |
| Total | | 1,101,660 | | | | |
| Bhaskara Raghu Rama Reddy Kovvuri | | | | | | |
| January 19, 2008 | Preferential Allotment | 59,482 | 10 | 10 | Cash | |
| March 10, 2008 | Preferential Allotment | 28,020 | 10 | 10 | Cash | |
| | Rights Issue | 12,498 | 10 | 10 | Cash | |
| December 3, 2008 | Trights Issue | | | | 0.1 | than |
| December 3, 2008 January 29, 2009 | Bonus Issue | 50,000 | 10 | - | Other cash | |
| | č | 50,000 18,420 | 10 | 50 | | |

| Date of transaction | Nature of transaction | Number of Equity Shares | Face value (₹) | Issue price (₹) | Nature conside | of eration |
|-----------------------|--|-------------------------------|----------------|-----------------|-------------------|---------------|
| Total | | 1,010,520 | | | | |
| Venkatalakshmi Sathi* | | | | | | |
| January 19, 2008 | Preferential Allotment | 39,655 | 10 | 10 | Cash | |
| March 10, 2008 | Preferential Allotment | 18,680 | 10 | 10 | Cash | |
| December 3, 2008 | Rights Issue | 7,665 | 10 | 10 | Cash | |
| January 29, 2009 | Bonus Issue | 33,000 | 10 | - | Other cash | than |
| March 22, 2010 | Rights Issue | 12,280 | 10 | 50 | Cash | |
| February 25, 2014 | Bonus Issue | 556,400 | 10 | - | Other cash | than |
| Total | | 667,680 | | | | |
| Rama Reddy Sathi | | | | | | |
| January 19, 2008 | Preferential Allotment | 33,706 | 10 | 10 | Cash | |
| March 10, 2008 | Preferential Allotment | 15,877 | 10 | 10 | Cash | |
| December 3, 2008 | Right Issue | 6,517 | 10 | 10 | Cash | |
| January 29, 2009 | Bonus Issue | 28,050 | 10 | - | Other cash | than |
| March 22, 2010 | Right Issue | 10,440 | 10 | 50 | Cash | |
| February 25, 2014 | Bonus Issue | 472,950 | 10 | - | Other cash | than |
| Total | | 567,540 | | | | |
| Mahalakshmi Kovvuri* | | | | | | |
| January 19, 2008 | Preferential Allotment | 53,534 | 10 | 10 | Cash | |
| March 10, 2008 | Preferential Allotment | 25,217 | 10 | 10 | Cash | |
| December 3, 2008 | Rights Issue | 10,349 | 10 | 10 | Cash | |
| January 29, 2009 | Bonus Issue | 44,550 | 10 | - | Other cash | than |
| March 22, 2010 | Rights Issue | 16,580 | 10 | 50 | Cash | |
| February 25, 2014 | Bonus Issue | 751,150 | 10 | - | Other cash | than |
| Total | | 901,380 | | | | |
| Vijaya Reddy Kovvuri* | | | | | | |
| January 19, 2008 | Preferential Allotment | 118,964 | 10 | 10 | Cash | |
| March 10, 2008 | Preferential Allotment | 56,039 | 10 | 10 | Cash | |
| December 3, 2008 | Rights Issue | 22,997 | 10 | 10 | Cash | |
| January 29, 2009 | Bonus Issue | 99,000 | 10 | - | Other cash | than |
| March 22, 2010 | Rights Issue | 49,120 | 10 | 50 | Cash | |
| September 30, 2010 | Transfer from Veera Venkata Kumari Tadi | 99,000 | 10 | 10 | Cash | |
| February 25, 2014 | Bonus Issue | 2,225,600 | 10 | - | Other cash | than |
| Total | | 2,670,720 | | | | |
| | | | _ | | | |

^{*}Vanaja Tetala, Venkatalakshmi Sathi, Mahalakshmi Kovvuri, Vijaya Reddy Kovvuri are forming part of the Promoter Group of the Company.

iv. Lock-in of Equity Shares held by the Selling Shareholders

Except for Equity Shares which are proposed to be transferred as part of the Offer for Sale by the Selling Shareholders, the entire pre-Issue shareholding of Selling Shareholders shall be locked in for a period of one year from the date of allotment of Equity Shares in the Issue as provided under the SEBI ICDR Regulations.

v. Lock-in of Equity Shares Allotted to Anchor Investors

Equity Shares Allotted to Anchor Investors, in the Anchor Investor Portion if any, shall be locked-in for a period of 30 days from the date of Allotment.

The Equity Shares held by persons other than our Promoters and locked-in for a period of one year from the date of Allotment may be transferred to any other person holding the Equity Shares which are locked-in, subject to the continuation of the lock-in in the hands of transferees for the remaining period and compliance with the SEBI Takeover Regulations.

8. Shareholding Pattern of our Company

a. The table below represents the shareholding pattern of our Company as on the date of this Red Herring Prospectus:

| Category of Shareholder | No. of Shareholders | Total No. of Shares | Total No. of Shares held in Dematerialized Form | | otal No. Shares | e | pledged or otherwise ncumbered |
|--|------------------------|------------------------|---|-----------------|--------------------|---------------------|--------------------------------------|
| | | | | As a % of (A+B) | As a % of (A+B +C) | Number of shares | As a % of Total No. of Shares |
| (A) Shareholding of Promoter and Promoter Group | | | | | | | |
| a. Individual/Hind u Undivided Family | 20 | 45,347,480 | 45,347,480 | 53.06 | 53.06 | 0 | 0.00 |
| b. Central Government/ State Governments | 0 | 0 | 0 | 0.00 | 0.00 | 0 | 0.00 |
| c. Bodies Corporate | 1 | 16,200,000 | 16,200,000 | 18.96 | 18.96 | 0 | 0.00 |
| d. Financial Institutions / Banks | 0 | 0 | 0 | 0.00 | 0.00 | 0 | 0.00 |
| e. Any other | 0 | 0 | 0 | 0.00 | 0.00 | 0 | 0.00 |
| Sub Total A(1) | 21 | 61,547,480 | 61,547,480 | 72.02 | 72.02 | 0 | 0.00 |
| Foreign | | | | | | | |
| a. Individual (Non resident Individuals / Foreign individuals) | 0 | 0 | 0 | 0.00 | 0.00 | 0 | 0.00 |
| b. Bodies Corporate | 0 | 0 | 0 | 0.00 | 0.00 | 0 | 0.00 |
| c. Institutions | 0 | 0 | 0 | 0.00 | 0.00 | 0 | 0.00 |
| d. Qualified Foreign Investor e. Any other (Specify) | 0 | 0 | 0 | 0.00 | 0.00 | 0 | 0.00 |
| Sub Total A(2) | 0 | 0 | 0 | 0.00 | 0.00 | 0 | 0.00 |
| Total shareholding of Promoter and Promoter | 21 | 61,547,480 | 61,547,480 | 72.02 | 72.02 | 0 | 0.00 |

| Category of Shareholder | No. of Shareholders | Total No. of Shares | Total No. of Shares held in Dematerialized Form | Total Shareholding as a % of Total No. of Shares | | | pledged or otherwise ncumbered |
|--|------------------------|--------------------------|---|--|--------------------|---------------------|--|
| | | | | As a % of (A+B) | As a % of (A+B +C) | Number of shares | As a % of Total No. of Shares |
| Group (A)= A(1) +A(2) (B) Public | | | | | | | |
| Shareholding (I) Institutions | | | | | | | |
| a. Mutual Funds/ UTI | 0 | 0 | 0 | 0.00 | 0.00 | 0 | 0.00 |
| b. Financial Institutions / Banks | 0 | 0 | 0 | 0.00 | 0.00 | 0 | 0.00 |
| c. Central Government/ State | 0 | 0 | 0 | 0.00 | 0.00 | 0 | 0.00 |
| d. Venture | 0 | 0 | 0 | 0.00 | 0.00 | 0 | 0.00 |
| e. Insurance Companies | 0 | 0 | 0 | 0.00 | 0.00 | 0 | 0.00 |
| f. Foreign Institutional Investors | 0 | 0 | 0 | 0.00 | 0.00 | 0 | 0.00 |
| g. Foreign Venture Capital | 0 | 0 | 0 | 0.00 | 0.00 | 0 | 0.00 |
| h. Qualified Foreign Investor | 0 | 0 | 0 | 0.00 | 0.00 | 0 | 0.00 |
| i. Any other (Specify) | 0 | 0 | 0 | 0.00 | 0.00 | 0 | 0.00 |
| Sub Total B(1) B(2) Non- | 0 | 0 | 0 | 0.00 | 0.00 | 0 | 0.00 |
| a. Bodies Corporate | 0 | 0 | 0 | 0.00 | 0.00 | 0 | 0.00 |
| b. Individuals (i) Individual Shareholders holding Nominal | 0 | 0 | 0 | 0.00 | 0.00 | 0 | 0.00 |
| Share Capital upto₹1 Lac (ii) Individual Shareholders | 15 | 23,916,520 | 23,916,520 | 27.98 | 27.98 | 0 | 0.00 |
| holding Nominal Share Capital in excess of ₹1 Lac | | | | | | | |
| c. Qualified Foreign Investors d. Any Other | 0 | 0 | 0 | 0.00 | 0.00 | 0 | 0.00 |
| (specify) | 0 | 0 | 0 | 0.00 | 0.00 | 0 | 0.00 |
| (-i) HUF (ii) Non | 0 | 0 | 0 | 0.00 | 0.00 | 0 | 0.00 |
| Resident Indians (iii) Clearing | 0 | 0 | 0 | 0.00 | 0.00 | 0 | 0.00 |
| Member Sub Total B(2) Total Public Shareholding | 15 15 | 23,916,520 23,916,520 | 23,916,520 23,916,520 | 27.98 27.98 | 27.98 27.98 | 0 | 0.00 |

| Category of | No. of | Total No. of | Total No. of Shares | | Total | Shares | pledged or |
|--|--------------|--------------|---------------------|----------|--------------|-----------|------------|
| Shareholder | Shareholders | Shares | held in | Shareho | lding as | | otherwise |
| | | | Dematerialized Form | a % of T | otal No. | eı | ncumbered |
| | | | | 0 | f Shares | | |
| | | | | As a % | As a | Number | As a |
| | | | | of | % of | of shares | % of |
| | | | | (A+B) | (A+B) | | Total No. |
| | | | | | + C) | | of Shares |
| (B)=B(1)+B(2) | | | | | | | |
| TOTAL (A) + | 36 | 85,464,000 | 85,464,000 | 100.00 | 100.00 | 0 | 0.00 |
| (B) | | | | | | | |
| (C) Non- | 0 | 0 | 0 | 0.00 | 0.00 | 0 | 0.00 |
| Promoter Non- | | | | | | | |
| Public | | | | | | | |
| Sub Total C | 0 | 0 | 0 | 0.00 | 0.00 | 0 | 0.00 |
| Grand Total | 36 | 85,464,000 | 85,464,000 | 100.00 | 100.00 | 0 | 0.00 |
| $(\mathbf{A}) + (\mathbf{B}) + (\mathbf{C})$ | | | | | | | |

b. Aggregate Shareholding of our Promoter and Promoter Group as on the date of this Red Herring Prospectus—

| Sr. No. | Name | No. of Equity Shares | Per cent of pre- Issue Equity Share Capital | Equity Share Capital |
|------------|---------------------------------|-------------------------|--|-----------------------------|
| | | | (%) | (%) |
| 1. | Cresco Technology LLP | 16,200,000 | 18.96 | [•] |
| 2. | Papa Reddy Kovvuri | 336,840 | 0.39 | [•] |
| 2. 3. | Venkata Mukunda Reddy Karri | 566,260 | 0.66 | [•]_ |
| 4. | Rajasekhar Reddy Kovvuri | 556,240 | 0.65 | [•] |
| 5. | Satyanarayana Reddy Kovvuri* | 4,440,750 | 5.20 | [•] |
| 6. | Satyanarayana Reddy Kovvuri** | 3,507,960 | 4.10 | [•] |
| 7. | Satyanarayana Reddy Kovvuri*** | 3,321,060 | 3.89 | [•] |
| 8. | Satyanarayana Reddy Karri | 545,120 | 0.64 | [•] |
| 9. | Vinodha Bala Kovvuri | 4,454,020 | 5.21 | [•] |
| 10. | Jyothirmai Seshu Kumari Kovvuri | 2,851,620 | 3.34 | [•] |
| 11. | Vijaya Lakshmi Karri | 5,686,100 | 6.65 | [•] |
| 12. | Vijaya Reddy Kovvuri | 2,670,720 | 3.12 | [•] |
| 13. | Surayamma Kovvuri | 3,867,280 | 4.53 | [•] |
| 14. | Lakshmi Kantham Karri | 2,326,080 | 2.72 | [•] |
| 15. | Mangayamma Kovvuri | 1,985,850 | 2.32 | [•] |
| 16. | Vanaja Tetala | 1,929,060 | 2.26 | [•] |
| 17. | Manikyamma Tetala | 1,805,520 | 2.11 | [•] |
| 18. | Anjana Devi Kovvuri | 1,529,940 | 1.79 | [•] |
| 19. | Sudhatri Kovvuri | 1,398,000 | 1.64 | [•] |
| 20. | Mahalakshmi Kovvuri | 901,380 | 1.05 | [•] |
| 21. | Venkata LakshmiSathi | 667,680 | 0.78 | [•] |

^{*} Son of Papa Reddy Kovvuri;

Our Company has not issued any depository receipts and hence does not have any outstanding depository receipts and locked-in Equity Shares.

c. Aggregate shareholding of the shareholders in the public category as on the date of this Red Herring Prospectus:

| Sr. No. | Name | No. of Equity Shares | Percentage of shareholding (%) |
|---------|-----------------------------------|----------------------|--------------------------------|
| 1. | Srinivasa Reddy Velagala | 2,750,580 | 3.22 |
| 2. | Basivi Reddy Gudimetla * | 1,802,760 | 2.11 |
| 3. | Vijaya Bhaskara Reddy Gudimetla * | 1,769,340 | 2.07 |
| 4. | Venkata Dhana Reddy Karri * | 1,191,660 | 1.39 |
| 5. | Venkata Dhanasekhar Reddy Karri * | 1,191,660 | 1.39 |
| 6. | Adi Reddy Karri * | 1,101,660 | 1.29 |
| 7. | Sudhakar Reddy Karri * | 1,101,660 | 1.29 |

^{**} Son of Late Ramachandra Reddy Kovvuri;

^{***} Son of Veera Raghva Reddy Kovvuri.

| Sr. No. | Name | No. of Equity Shares | Percentage of shareholding (%) |
|---------|-------------------------------------|----------------------|--------------------------------|
| 8. | Bhaskara Raghu Rama Reddy Kovvuri * | 1,010,520 | 1.18 |
| 9. | Subba Lakshmi Velagala | 1,001,520 | 1.17 |
| 10. | Sridevi Kovvuri * | 992,520 | 1.16 |
| 11. | Rama Reddy Sathi * | 567,540 | 0.66 |
| 12. | Naveen Reddy Tetala * | 1,849,200 | 2.16 |
| 13. | Venkata Reddy Tetala | 1,922,500 | 2.25 |
| 14. | Lalitha Kovvuri | 2,937,780 | 3.44 |
| 15. | Ghana Shravya Reddy Karri | 2,725,600 | 3.19 |
| | Total | 23,916,520 | 27.98 |

^{*} The respective Selling Shareholders have offered to sell a part of their shareholding in the Offer for Sale.

9. Equity Shares held by top ten shareholders

a) Particulars of the top ten shareholders as on the date of filing of this Red Herring Prospectus.

| Sr. No. | Name of Shareholders | Number of Equity | % of Total Paid-Up |
|---------|---------------------------------|------------------|--------------------|
| | | Shares | Capital |
| 1. | Cresco Technology LLP | 1,62,00,000 | 18.96 |
| 2. | Vijayalakshmi Karri | 5,686,100 | 6.65 |
| 3. | Vinodabala Kovvuri | 4,454,020 | 5.21 |
| 4. | Satyanarayana Reddy Kovvuri * | 4,440,750 | 5.20 |
| 5. | Surayamma Kovvuri | 3,867,280 | 4.53 |
| 6. | Satyanarayana Reddy Kovvuri ** | 35,07,960 | 4.10 |
| 7. | Satyanarayana Reddy Kovvuri *** | 3,321,060 | 3.89 |
| 8. | Lalitha Kovvuri | 2,937,780 | 3.44 |
| 9. | Jyothirmaiseshu Kumari | 2,851,620 | 3.34 |
| 10. | Srinivasa Reddy Velagala | 2,750,580 | 3.22 |
| | Total | 50,017,150 | 58.52 |

^{*}Son of Papa Reddy Kovvuri;

b) Particulars of top ten shareholders ten days prior to the date of filing of this Red Herring Prospectus.

| Sr. | Name of Shareholders | Number of Equity Shares | % of Total Paid-Up |
|-----|---------------------------------|-------------------------|--------------------|
| No. | | | Capital |
| 1. | Cresco Technology LLP | 1,62,00,000 | 18.96 |
| 2. | Vijayalakshmi Karri | 5,686,100 | 6.65 |
| 3. | Vinodabala Kovvuri | 4,454,020 | 5.21 |
| 4. | Satyanarayana Reddy Kovvuri * | 4,440,750 | 5.20 |
| 5. | Surayamma Kovvuri | 3,867,280 | 4.53 |
| 6. | Satyanarayana Reddy Kovvuri ** | 35,07,960 | 4.10 |
| 7. | Satyanarayana Reddy Kovvuri *** | 3,321,060 | 3.89 |
| 8. | Lalitha Kovvuri | 2,937,780 | 3.44 |
| 9. | Jyothirmaiseshu Kumari | 2,851,620 | 3.34 |
| 10. | Srinivasa Reddy Velagala | 2,750,580 | 3.22 |
| - | Total | 50,017,150 | 58.52 |

^{*}Son of Papa Reddy Kovvuri;

c) Particulars of the top ten shareholders two years prior to the date of filing of this Red Herring Prospectus.

| Sr. No. | Name of Shareholders | Number of Equity | % of Total Paid-Up |
|---------|-----------------------|------------------|--------------------|
| | | Shares | Capital |
| 1. | Cresco Technology LLP | 1,62,00,000 | 18.96 |
| 2. | Vijaya Lakshmi Karri | 56,86,100 | 6.65 |
| 3. | Vinodha Bala Kovvuri | 44,54,020 | 5.21 |

^{**}Son of Late Ramachandra Reddy Kovvuri;

^{***}Son of Veera Raghava Reddy Kovvuri

^{**}Son of Late Ramachandra Reddy Kovvuri;

^{***}Son of Veera Raghava Reddy Kovvuri

| Sr. No. | Name of Shareholders | Number of Equity Shares | % of Total Paid-Up Capital |
|---------|----------------------------------|----------------------------|-------------------------------|
| 1 | Satyanarayana Reddy Kovvuri* | 44,40,750 | 5.20 |
| 5. | Surayamma Kovvuri | 38,67,280 | 4.53 |
| 6. | Satyanarayana Reddy Kovvuri** | 35,07,960 | 4.10 |
| 7. | Satyanarayana Reddy Kovvuri*** | 33,21,060 | 3.89 |
| 8. | Jyothirmayi Seshu Kumari Kovvuri | 28,51,620 | 3.34 |
| 9. | Srinivasa Reddy Velagala | 27,50,580 | 3.22 |
| 10. | Ghana Shravya Reddy Karri | 27,25,600 | 3.19 |
| | Total | 49,804,970 | 58.28 |

^{*}Son of Papa Reddy Kovvuri;

10. Except as disclosed below, there has been no sale, purchase or subscription of our Company's securities by our Promoter, Promoter Group and our Directors within three years immediately preceding the date of the Draft Red Herring Prospectus, which in aggregate is equal to or greater than 1.00% of the pre-Issue capital of our Company:

| Name of the Shareholder | Promoter/Promoter Group/Director | Nature of transaction | Date | Total no. of Equity Shares purchased/ subscribed / sold | % of pre-Issue Equity Share capital |
|---|-------------------------------------|-----------------------|----------------|---|---|
| Papa Reddy Promoter and Director Kovvuri | | Gift | March 23, 2017 | (842,100) | 0.99 |
| Papa Reddy Kovvuri | Promoter and Director | Gift | May 9, 2017 | (842,100) | 0.99 |
| Venkata Mukunda Reddy Karri | Promoter and Director | Gift | March 23, 2017 | (2,831,300) | 3.31 |
| Rajasekhar Reddy Kovvuri | Promoter and Director | Gift | March 23, 2017 | (2,777,000) | 3.25 |
| Satyanarayana Reddy Kovvuri | Promoter Group | Gift | March 23, 2017 | 842,100 | 0.99 |
| Lalitha Kovvuri | Promoter Group | Gift | May 9, 2017 | 842,100 | 0.99 |
| Vijayalakshmi Karri | Promoter Group | Gift | March 23, 2017 | 1,415,650 | 1.66 |
| Satyanarayana Reddy Karri | Promoter Group | Gift | March 23, 2017 | 1,415,650 | 1.66 |
| Surayamma Kovvuri | Promoter Group | Gift | March 23, 2017 | 1,388,500 | 1.63 |
| Vinodabala Kovvuri | Promoter Group | Gift | March 23, 2017 | 1,388,500 | 1.63 |
| Satyanarayana Reddy Karri | Promoter Group | Gift | March 28, 2017 | (4,141,250) | 4.85 |
| Vijayalakshmi Karri Promoter Group | | Gift | March 28, 2017 | 1,415,650 | 1.66 |
| Ghana Shravya Reddy Karri | Promoter Group | Gift | March 28, 2017 | 27,25,600 | 3.19 |

- 11. Our Company has not issued any Equity Shares under any employee stock option scheme or employee stock purchase scheme.
- 12. The Equity Shares, which are subjected to lock-in, shall carry the inscription "non-transferable" and the non-transferability details shall be informed to the depository. The details of lock-in shall also be provided to the Stock Exchanges before the listing of the Equity Shares.
- 13. During the six months preceding the date of filing the Draft Red Herring Prospectus with SEBI, there are no transactions in our Equity Shares, which have been purchased/ (sold) by our Promoters, persons in promoter group or by the directors of our Promoter Company or by the Directors of our Company and their immediate relatives (as defined under sub-clause (zb) sub-regulation (1) Regulation 2 of the SEBI (ICDR) Regulations, 2009).
- 14. None of the persons/entities comprising our Promoter Group, or our Directors or their relatives have financed the purchase by any other person of securities of our Company other than in the normal course of the business of any such entity/individual or otherwise during the period of six months immediately preceding the date of filing the Draft Red Herring Prospectus.

^{**}Son of Late Ramachandra Reddy Kovvuri;

^{***}Son of Veera Raghava Reddy Kovvuri

- 15. All the existing Equity Shares are fully paid-up and as on the date of this Red Herring Prospectus, there are no partly paid-up Equity Shares.
- 16. Our Company, our Promoters, our Directors and the BRLM have not entered into any buy back or standby or similar arrangements for the purchase of Equity Shares being offered through the Issue from any person. There are no safety net arrangements for this public issue.
- 17. The Equity Shares offered through this public issue shall be made fully paid-up or maybe forfeited within 12 months from the date of allotment of securities in the manner specified in Regulation 17 of SEBI ICDR Regulations, 2009.
- 18. The Issue is being made through the Book Building Process wherein upto 25% of the Net Issue shall be available for allocation to QIBs. For details, see chapter titled "IssueProcedure" beginning on page 536 of this Red Herring Prospectus. Further, 5% of the Net QIB Portion shall be available for allocation on a proportionate basis to mutual funds only. Further, not less than 35% of the Net Issue will be available for allocation on a proportionate basis to Non-Institutional Bidders and not less than 40% of the Net Issue will be available for allocation to Retail Individual Bidders, subject to valid Bids being received from them at or above the Issue Price.
- 19. Subject to valid Bids being received at or above the Issue Price, under subscription, if any, in any category, except the QIB portion would be met with spill-over from the other categoriesor a contribution of categories (including the Employee Reservation Portion) at the discretion of our Company and the Selling Shareholders in consultation with the BRLM and the Designated Stock Exchange. Under-subscription, if any, in the Employee Reservation Portion will be added back to the Net Issue Portion.
- 20. As on date of this Red Herring Prospectus there are no outstanding warrants, options or rights to convert debentures loans or other financial instruments into our Equity Shares.
- 21. There shall be only one denomination of Equity Shares of our Company at any given time, unless otherwise permitted by law. Our Company shall comply with disclosure and accounting norms as may be prescribed by SEBI from time to time.
- 22. A Bidder cannot make a Bid for more than the number of Equity Shares offered in this Issue, subject to maximum limit of investment prescribed under relevant laws applicable to each category of investors.
- 23. Any oversubscription to the extent of 10% of the Net Issue can be retained for the purposes of rounding off to the nearer multiple of minimum allotment lot while finalising the Basis of Allotment.
- 24. No person connected with the Issue, including, but not limited to, the BRLM, the members of the Syndicate, our Company, the Directors, the Selling Shareholders, the Promoters, the Promoter Group and the Group Entities, shall offer any incentive, whether direct or indirect, in any manner, whether in cash or kind or services or otherwise to any Bidder for making a Bid.
- 25. Our Company has 36 (thirty six) Shareholders as on the date of this Red Herring Prospectus.
- 26. Our Company has not made any public of any class or kinds of securities since its incorporation.
- 27. Except to the extent of tendering Equity Shares in the Issue as the Selling Shareholders, our Promoters, the members of our Promoter Group and our Group Entities will not participate in the Issue.
- 28. Details of Equity Shares of our Company held by our Directors, Key Management Personnel and partners of Cresco Technology:

| Sr. No. | Name of the Directors/ Key Managerial Personnel | Number of Equity | % of pre issue Equity |
|---------|---|------------------|-----------------------|
| | | Shares | Share capital |
| 1. | Papa Reddy Kovvuri | 336,840 | 0.39 |
| 2. | Venkata Mukunda Reddy Karri | 566,260 | 0.66 |
| 3. | Rajasekhar Reddy Kovvuri | 556,240 | 0.65 |
| 4. | Satyanarayana Reddy Kovvuri S/o. Papa Reddy Kovvuri | 4,440,750 | 5.20 |
| 5. | Venkata Dhanasekhar Reddy Karri | 1,191,660 | 1.39 |

| Sr. No. | Name of the Directors/ Key Managerial Personnel | Number of Equity Shares | % of pre issue Equity Share capital |
|---------|---|----------------------------|--|
| 6. | Satyanarayana Reddy Karri | 545,120 | 0.64 |
| 7. | Vinodabala Kovvuri | 4,454,020 | 5.21 |
| 8. | Jyothirmaiseshu Kumari | 2,851,620 | 3.34 |
| 9. | Sudhathri Kovvuri | 1,398,000 | 1.64 |
| 10. | Surayamma Kovvuri | 3,867,280 | 4.53 |
| 11. | Vijayalakshmi Karri | 5,686,100 | 6.65 |
| 12. | Mangayamma Kovvuri | 1,985,850 | 2.32 |
| 13. | Vijaya Reddy Kovvuri | 2,670,720 | 3.12 |
| 14. | Anjana Devi Kovvuri | 1,529,940 | 1.79 |

- 29. Neither the BRLM nor any of their associates (determined as per the definition of 'associate company' under section 2(6) of the Companies Act, 2013) hold any Equity Shares in our Company.
- 30. Our Company has not raised any bridge loans which are proposed to be repaid from the proceeds of the Issue.
- 31. Our Company shall ensure that transactions in the Equity Shares by the Promoters and the members of the Promoter Group during the period between the date of registering this Red Herring Prospectus with the RoC and the date of closure of the Issue shall be reported to the Stock Exchanges within 24 hours of the transaction.
- 32. As per the applicable regulations, OCBs are not permitted to participate in the Issue.
- 33. For the details of related party transactions, please refer to chapter titled "*Related Party Transactions*" on page 254 of this Red Herring Prospectus.

SECTION IV: PARTICULARS OF THE ISSUE

OBJECTS OF THE ISSUE

The Issue comprises of a Fresh Issue of $[\bullet]$ Equity Shares by our Company, aggregating up to $\ref{totaleq}$ 2,100.00 million ("**Fresh Issue**") and an Offer for Sale of up to 12,000,000 Equity Shares by the Selling Shareholders aggregating up to $\ref{totaleq}$ [$\ref{totaleq}$] million.

Proceeds of the Offer for Sale

The Selling Shareholders will be entitled to the proceeds of the Offer for Sale after deducting their proportion of Issue related expenses. Our Company will not receive any proceeds of the Offer for Sale. Other than the listing fees which shall be borne by our Company, the expenses in relation to the Issue will be borne by our Company and the Selling Shareholders in proportion to the Equity Shares contributed to the Issue by our Company and the Selling Shareholders, respectively.

Proceeds from the Issue

The funds which are being raised through the Issue, after deducting the proceeds from the Offer for Sale and the Issue related expenses to the extent payable by our Company ("Net Proceeds"), are estimated to be approximately $\mathbb{T}[\bullet]$ million, details of which are as follows:

(₹ in million)

| Particulars | Amount* |
|--|-----------|
| Gross Proceeds from the Issue | Up to [●] |
| (Less) Proceeds of the Offer for Sale | [•] |
| (Less) Fresh Issue related expenses (payable by the Company)** | [•] |
| Net Proceeds of the Fresh Issue | [•] |

^{*} To be finalised upon determination of the Issue Price.

Our Company intends to utilize the Net Proceeds for the following objects ("Objects of the Issue"):

(₹ in million)

| Sr. No. | Particulars | Amount |
|---------|--|----------|
| 1. | Repayment/prepayment, in full or part, of certain borrowings availed by our Company; | 300.00 |
| 2. | To meet additional working capital requirement of our Company; | 1,200.00 |
| 3. | General corporate purposes* | [•] |

^{*}to be finalized upon determination of Issue Price

In addition to the aforementioned objects, our Company expects to receive the benefits of listing of its Equity Shares on the Stock Exchanges, including, amongst other things, enhancing the visibility of our brand.

The main objects clause of the Memorandum of Association enables our Company to undertake the activities for which the funds are being raised pursuant to the Fresh Issue. The existing activities of our Company are within the ambit of the main objects clause and the objects incidental or ancillary to the main objects of the Memorandum of Association.

Schedule of Deployment

We propose to deploy the Net Proceeds for the aforesaid purposes in accordance with the estimated schedule of implementation and deployment of funds set forth in the table below:

(₹ in million)

| Sr. | Particulars | Total | Amount | | Estimated | Net | Proceed |
|-----|-------------|-----------|----------|------|-------------|-----|---------|
| No. | | estimated | deployed | till | Utilisation | | |

^{**} Other than the listing fees (which shall be borne by our Company), all expenses in relation to the Issue will be shared amongst our Company and the Selling Shareholders in proportion to the Equity Shares being offered or sold by them, respectively, pursuant to the Issue and in accordance with the applicable laws. Our Company will not receive any proceeds of the Offer for Sale by the Selling Shareholders. Each Selling Shareholder shall reimburse the expenses incurred by our Company on behalf of such Selling Shareholders, in relation to the Issue in proportion to their respective offered shares in the Issue.

| | | amount | March 31, 2019 | Fiscal 2020 |
|----|--|----------|----------------|-------------|
| 1. | Repayment/prepayment, in full or part, of certain borrowings availed by our Company; | 300.00 | _ | 300.00 |
| 2. | To meet additional working capital requirement of our Company; | 1,200.00 | - | 1,200.00 |
| 3. | General Corporate purposes* | [•] | _ | _ |
| | Total | [•] | | _ |

^{*}The amount utilized for general corporate purposes shall not exceed 25% of the gross proceeds of the Fresh Issue.

Means of Finance

Our Company shall utilise the entire Net Issue Proceeds for the objects stated above. The funds requirements described above are proposed to be entirely funded from the Net Issue Proceeds. Accordingly, we confirm that there is no requirement to make firm arrangements of finance under Regulation 4(2)(g) of the SEBI ICDR Regulations through verifiable means towards at least 75% of the stated means of finance, excluding the amount to be raised through the Issue.

In the event of a shortfall in raising the requisite capital from the Net Proceeds, towards meeting the objects of the Issue, the extent of the shortfall will be met by internal accruals or debt. In case of any surplus of monies received in relation to the Fresh Issue, we may use such surplus towards general corporate purposes.

Our assessment of funds requirement and deployment is based on internal management estimates and has not been appraised by any bank or any financial institutions. In case of any variations in the actual utilization of funds earmarked for the above activities or increased fund deployment for a particular activity, the shortfall, if any, may be met with by surplus funds, if any, available in the other areas and/or our Company's internal accrual and/or the loans that may be availed from the banks/financial institutions. For risks associated with the above, see "*Risk Factors*" on page 18 of this Red Herring Prospectus.

Details of the Objects of the Issue

1. Repayment/prepayment, in full or part, of certain borrowings availed by our Company

Our business is capital intensive and we avail majority of our fund based and non-fund based facilities in the ordinary course of business from various banks. For further details of the loans availed by our Company, see "Financial Indebtedness" on page 429 of this Red Herring Prospectus. As of December 31, 2018, our Company had a total outstanding borrowing (on consolidated basis) of ₹ 4,737.71 million comprising of fund based borrowing of ₹ 3,181.91 million, non-fund based borrowing of ₹ 1,483.26 million, vehicle loans of ₹ 3.05 million and unsecured loans of ₹ 69.49 million. We propose to utilize ₹ 300.00 million from the Net Proceeds towards the repayment/prepayment, in full or part, certain term loans, availed by our Company. We believe that such repayment/ pre-payment will help reduce our outstanding indebtedness and our debt-equity ratio. We believe that reducing our indebtedness will result in an enhanced equity base, assist us in maintaining a favourable debt-equity ratio in the near future and enable utilization of our accruals for further investment in business growth.

The following tables provide details (including details of outstanding amount including accrued interest as on December 31, 2018) of certain loans availed by our Company, of which we may repay/ pre-pay, in full or part, from the Net Proceeds, without any obligation to any particular bank or loan:

a. Term loan of ₹ 750.00 million availed from Andhra Bank

Our Company has availed corporate loan of ₹ 750.00 million from Andhra Bank pursuant to a sanction letter dated May 15, 2017 and the loan agreement dated May 30, 2017. The relevant terms of the facility are set out below:

| Particulars | Details |
|-------------------|--|
| Amount Sanctioned | ₹750.00 million |
| Purpose | To improve net working capital of our Company |
| Tenor | Repayable in 20 quarterly instalments commencing June 2017 |
| Interest rate | MCLR+ 2.80%+ TP (0.50%) |

| Particulars | Details |
|--------------------------|--|
| Prepayment penalty | At the rate of 2% or at the rate as may be specified by the bank on the amount outstanding |
| | for the unexpired period of term loan. |
| Amount Outstanding as of | ₹ 541.30 million |
| December 31, 2018 | |

b. Term loan X of ₹ 80.00 million availed from Andhra Bank

Our Company has availed term loan facility of ₹ 80.00 million from Andhra bank pursuant to a sanction letter dated November 25, 2014 and the Loan Agreement dated December 1, 2014. The relevant terms of the facility are set out below

| Particulars | Details |
|--|--|
| Amount Sanctioned | ₹ 80.00 million |
| Purpose | To part finance the construction of office Complex at Koppal Plant site and modernisation of pesticide plant at Biccavole at a cost of ₹ 165.2 million |
| Tenor | Repayable in 20 quarterly instalments commencing from January, 2015 with a gestation period of six months |
| Interest Rate | MCLR + 2.80% + TP (0.50%) |
| Prepayment Penalty | At the rate of 2% or at the rate as may be specified by the bank on the amount outstanding for the unexpired period of term loan. |
| Amount outstanding as of December 31, 2018 | ₹ 20.60 million |

c. Term loan IX of ₹ 65.00 million availed from Andhra Bank

Our Company has availed term loan facility of ₹ 65.00 million from Andhra bank pursuant to a sanction letter dated November 25, 2014 and the Loan Agreement dated December 1, 2014. The relevant terms of the facility are set out below:

| Particulars | Details |
|--------------------------|--|
| Amount Sanctioned | ₹ 65 million |
| Purpose | To part Finance the LABSA project estimated cost of ₹ 130.50 million |
| Tenor | Repayable in 28 quarterly instalments commencing from April, 2015 with a gestation period |
| | of 2 quarters and construction period of 1 quarter |
| Interest Rate | MCLR + 2.80% + TP (0.50%) |
| Prepayment Penalty | At the rate of 2% or at the rate as may be specified by the bank on the amount outstanding for |
| | the unexpired period of term loan. |
| Amount outstanding as of | ₹ 33.51 million |
| December 31, 2018 | |

d. Term loan XI of ₹ 66.00 million availed from Andhra Bank

Our Company has availed term loan facility of ₹ 66.00 million from Andhra bank pursuant to a sanction letter dated September 28, 2015 and the Loan Agreement dated September 30, 2015. The relevant terms of the facility are set out below:

| Particulars | Details |
|--------------------------|--|
| Amount Sanctioned | ₹ 66.00 million |
| Purpose | To part finance establishment of 80 retail outlets |
| Tenor | Repayable in 60 monthly instalments commencing from April 2016 with a gestation period of |
| | five months |
| Interest Rate | MCLR + 2.80% + TP (0.50%) |
| Prepayment Penalty | At the rate of 2% or at the rate as may be specified by the bank on the amount outstanding for |
| | the unexpired period of term loan. |
| Amount outstanding as of | ₹ 33.94 million |
| December 31, 2018 | |

e. Term loan XII of ₹ 160.00 million availed from Andhra Bank

Our Company has availed term loan facilities ₹160.00 million from Andhra bank pursuant to a sanction letter dated September 28, 2015 and the loan agreement dated September 30, 2015. The relevant terms of the facility

are set out below:

| Particulars | Details |
|--------------------------|--|
| Amount Sanctioned | ₹ 160.00 million |
| Purpose | To part finance 30 TPD expansion of DCP project in Koppal facility, Karnataka. |
| Tenor | Repayable in 24 quarterly instalments commencing from April 2016 with a gestation period of |
| | five months |
| Interest Rate | MCLR + 2.80% + TP (0.50%) |
| Prepayment Penalty | At the rate of 2% or at the rate as may be specified by the bank on the amount outstanding for |
| | the unexpired period of term loan. |
| Amount outstanding as of | ₹ 95.76 million |
| December 31, 2018 | |

M/s. M M REDDY & Co., chartered accountants, have certified through a letter dated April 9, 2019 that our Company had utilized the aforementioned loans for the purpose for which they were raised.

Our loan agreements provide for the levy of pre-payment penalties or premiums. We will take such provisions into consideration while deciding the loans to be pre-paid from the Net Proceeds. Payment of such pre-payment penalty, if any, shall be out of the Net Proceeds. In the event that Net Proceeds are insufficient for the said payment of pre-payment penalty, such payment shall be made from the internal accruals of our Company. We may be required to provide notice prior to repayment/ pre-payment.

2. To meet working capital requirement of our Company

Our business is working capital intensive and we fund the majority of our working capital requirements in the ordinary course of our business from our internal accruals and financing from various banks. The incremental long term working capital requirements are based on historical Company data and our internal estimation of the future requirements in Fiscal 2019 and Fiscal 2020 considering the growth in activities of our Company.

As of December 31, 2018, our Company's working capital facilities consisted of an aggregate fund based limit of ₹ 2,320.00 million on a consolidated basis.

Working capital requirement and basis of estimation of working capital

Our Company's current assets and liabilities and net working capital on a consolidated basis as of March 31, 2018, are as follows:

(₹ in million)

| Particulars | Fiscal 2018 |
|--|-------------|
| Current Assets | |
| Inventories | |
| a. Raw materials including packing materials, stores and | 2,574.81 |
| spares | |
| b. Work in progress | 7.80 |
| c. Finished goods and trading goods | 345.34 |
| Trade receivables | 2,360.72 |
| Cash and bank balances | 146.37 |
| Other current assets including Short term loans and advances | 186.64 |
| Total (A) | 5,621.68 |
| Current liabilities | |
| Trade payables | 1,838.58 |
| Other current liabilities and provisions | 614.85 |
| Total (B) | 2,453.43 |
| Net working capital requirement (A - B) | 3,168.25 |

The estimated working capital requirements as on Fiscal 2019 and Fiscal 2020 respectively have been provided below:

(₹ in million)

| Particulars | Fiscal 2019 | Fiscal 2020 |
|-------------------|-------------|-------------|
| I. Current Assets | | |
| Inventories | | |

| December 1.1. 1. 1. 1. 1 | 2,392.44 | 3,317.52 |
|---|----------|----------|
| a. Raw materials including packing materials, stores and spares | | |
| b. Work in progress | 13.11 | 18.79 |
| c. Finished goods and trading goods | 378.32 | 805.56 |
| Trade receivables | 2,299.92 | 3,130.31 |
| Cash and bank balances | 156.72 | 656.36 |
| Other current assets including short term loans and advances | 289.19 | 493.92 |
| Total (A) | 5,529.70 | 8,422.46 |
| II. Current liabilities | | |
| Trade payables | 1,862.89 | 2,128.18 |
| Other current liabilities and provisions | 430.40 | 687.11 |
| Total (B) | 2,293.29 | 2,815.29 |
| III. Total working capital requirements (A - B) | 3,236.41 | 5,607.17 |
| Proposed funding pattern | | |
| Working capital funding from banks* | 2,320.00 | 2,320.00 |
| Net Proceeds from Issue** | - | 1,200.00 |
| Internal accruals / general corporate funds | 916.41 | 2,087.17 |

^{*} As on December 31, 2018 we have sanctioned working capital facilities consisting of an aggregate fund based limit of ₹2,320.00 million and an aggregate non-fund based limit of ₹1,483.26 million. For further details regarding our working capital facilities, kindly refer to the chapter titled "Financial Indebtedness" on page 429 of this Red Herring Prospectus.

Reasons for raising additional working capital:

With the increase in scale of operations, on account of entering into new territories like Uttar Pradesh, Himachal Pradesh, Chattisgarh and West Bengal and also expanding our operations in the states of Maharashtra, Orissa, Punjab, Rajasthan, Bihar, Haryana, Jharkhand and Madhya Pradesh by setting up depots across India and appointing additional dealers, we will require additional money for working capital. As seen from the table above, the total requirement of working capital for the FY 2020 is ₹ 5,607.17 million out of which we have bank finance to the extent of ₹ 2,320.00 million, Net Proceeds from the Issue is ₹ 1,200.00 million, and ₹ 2,087.17 million through internal accruals / general corporate funds.

Basis of Estimation

| Particulars | | Holding Level | Holding Level | Holding Level |
|------------------------------------|---|-----------------|----------------------|----------------------|
| | | as of March 31, | as of March 31, | as of March 31, |
| | | 2018 (A) | 2019 (E) | 2020 (E) |
| | | (Number of | (Number of | (Number of |
| | | Days) | Days) | Days) |
| 1. | Raw Materials including packing material, | 222 | 183 | 173 |
| | stores and spares | | | |
| 2. Finished Goods and traded goods | | 31 | 31 | 44 |
| 3. | Trade Receivables | 144 | 127 | 127 |
| 4. | Trade Payables | 162 | 147 | 114 |

⁽A) - Actual as per Consolidated financials, as restated

Justification for holding period levels

^{**}Our Company's performance has stagnated in last 3 years for want of working capital requirements. With the infusion of ₹1,200 million from the IPO proceeds, our Company proposes to enhance its marketing network by setting up additional depots across India and appoint additional dealers across the country. The proposed infusion would expand the working capital base of the Company. Further, our Company proposes to restrict its bank finance to its present level for working capital requirement to save interest so as to achieve higher profitability.

⁽E) - Estimated

| | D | | |
|---------------------|--|--|--|
| Raw materials days | Raw material days have been calculated on closing value of raw material and cost of | | |
| | materials consumed. We operate in seasonal and cyclical nature of the agricultural | | |
| | sector. We propose to decrease the raw material holding period days for increased | | |
| | production, in order to expand our operations through penetration into new locations | | |
| | and also to strengthen our reach in the areas we presently market. The inventory | | |
| | holding period for raw material is estimated to be 183 and 173 days in Fiscals 2019 and | | |
| | 2020 respectively as compared to 222 days in Fiscal 2018. | | |
| Finished goods days | Finished goods holding days is calculated on closing value of finished goods and cost | | |
| | of sales. The holding period of finished goods is estimated to increase in view of our | | |
| | expansion plans and increased production and sales. The inventory holding period for | | |
| | finished goods is estimated to be 31 and 44 days in Fiscals 2019 and 2020 respectively | | |
| | as compared to 31 days in Fiscal 2018. | | |
| Trade receivable | Receivables holding days is calculated on closing value of receivables and revenues | | |
| days | from operations. We provide credit to our customers based on trade relations and | | |
| • | vintage of association with us. We strive to continue having disciplined debtor | | |
| | management and strong management control policies in place. We expect our | | |
| | receivables cycle to increase considering higher credit period for faster turnover | | |
| | growth and addition of new clients from new market areas. The holding level days of | | |
| | receivables is estimated to be 127 and 127 days respectively for the Fiscals 2019 and | | |
| | 2020 as compared to 144 days in Fiscal 2018. | | |
| Trade payable days | Trade payable holding days is calculated on closing value of creditors and cost of | | |
| | materials consumed. Trade payable holding days are projected to decrease considering | | |
| | early payments to the suppliers (i.e. availing lower credit periods) to procure raw | | |
| | material at competitive prices, which would result in a reduction in the raw material | | |
| | cost as a percentage of sales thereby increasing the profitability of the Company. Thus, | | |
| | the Company has estimated lower credit period, which would turn up in reduced cost | | |
| | of sales and improved profitability margins. The holding days of Trade payable is | | |
| | estimated at 147 and 114 days respectively for the Fiscals 2019 and 2020 as compared | | |
| | to 162 days in Fiscal 2018. | | |
| | 10 10 2 days in 1 10 cm 2010. | | |

M/s. M M REDDY & Co., our Statutory Auditor has, pursuant to a certificate dated April 9, 2019, verified and certified the working capital requirements of our Company for the Fiscals 2019 and 2020.

3. General corporate purposes

In terms of Regulation 4(4) of the SEBI ICDR Regulations, the extent of the Net Proceeds proposed to be used for general corporate purposes is not estimated to exceed 25% of the proceeds of the Fresh Issue.

Our management will have flexibility in applying $\mathbb{Z}[\bullet]$ million of the Net Proceeds towards general corporate purposes, including (i) brand building and other marketing efforts; (ii) acquiring fixed assets; (iii) meeting expenses incurred towards any strategic initiatives, partnerships, tie-ups, joint ventures, acquisitions, etc.; and (iv) any other purpose as may be approved by our Board, subject to compliance with the necessary provisions of the Companies Act.

Our management, in accordance with the policies of the Board, will have flexibility in utilizing any amounts for general corporate purposes under the overall guidance and policies of our Board. The quantum of utilization of funds towards any of the purposes will be determined by the Board, based on the amount actually available under this head and the business requirements of our Company, from time to time.

Issue related expenses

The total estimated expenses are ₹ [•] million, which is [•]% of the Issue size. The expenses of this Issue include, among others, underwriting and management fees, selling commissions, SCSBs commissions/fees, printing and distribution expenses, legal fees, statutory advertisement expenses, registrar and depository fees and listing fees.

Other than the listing fees (which shall be borne by our Company), all Issue related expenses shall be pro rata borne by our Company and the Selling Shareholders in proportion to the proceeds of the respective Equity Shares offered by our Company and the Selling Shareholders in the Offer for Sale. The Selling Shareholders will reimburse to the Company their proportionate share of expenses from the proceeds of the Offered Shares

upon a successful listing of the Equity Shares of our Company.

The estimated issue expenses are as under:

| Activity | Estimated expenses (₹ in million)* | As a % of total estimated Issue related expenses | As a % of Issue size* |
|---|------------------------------------|--|-----------------------------|
| Fees payable to the Book Running Lead Manager | [•] | [•] | [•] |
| (including underwriting commission) | | | |
| Fees and expense towards advertising and marketing expenses | [•] | [•] | [•] |
| Fees payable to the Registrar to the Issue | [•] | [•] | [•] |
| Fees payable to the Legal Advisor to the Issue | [•] | [•] | [•] |
| Expense towards printing and distribution of Issue | [•] | [•] | [•] |
| stationary | | | |
| Fees payable to regulators (including Stock Exchanges) | [•] | [•] | [•] |
| Brokerage and selling commission (including bidding/ processing charges) payable to the members of the Syndicate, SCSBs and Sponsor Bank**/^^/***/# | [•] | [•] | [•] |
| Bidding/ processing charges payable to Registered Brokers, CDPs, RTA ****/# | [•] | [•] | [•] |
| Others (auditor's fees etc.) | [•] | [•] | [•] |
| Total estimated Issue related expenses | [•] | [•] | [•] |

^{**}Selling commission payable to the members of the Syndicate and SCSBs, on the portion for RIIs and NIIs, would be as follows:

| Portion for RIBs | 0.35% ^ (exclusive of Goods and Service Tax) |
|------------------|--|
| Portion for NIIs | 0.15% ^ (exclusive of Goods and Service Tax) |

[^]Percentage of the amounts received against the Equity Shares Allotted (i.e. the product of the number of Equity Shares Allotted and the Issue Price)

***SCSBs would be entitled to a bidding charge/ processing fees of ₹10 (plus Goods and Service Tax) for processing the Bid cum Application Forms procured from Retail Individual Investors (excluding applications made by Retail Individual Investors using UPI mechanism) and Non-Institutional Investors by the members of the Syndicate, Registered Brokers, RTAs or the CDPs and submitted to SCSBs subject to total bidding charges/ processing fees payable being maximum of ₹ 1.00 million (exclusive of Goods and Service Tax), on valid bids for processing the Bid cum Application Form procured by the member of the Syndicate or the Registered Brokers or the CDPs or RTAs and submitted to them. In case the total bidding charges/ processing fees exceeds ₹ 1.00 million (exclusive of Goods and Service Tax), then the amount payable to SCSBs would be proportionately distributed based on the number of valid applications such that the total bidding charges/ processing fees payable does not exceed ₹ 1.00 million (exclusive of Goods and Service Tax). No additional bidding charges/ processing fees shall be payable by the Company to the SCSBs on the applications directly procured by the SCSBs.

****Registered Brokers, RTAs and CDPs will be entitled to a bidding charge of ₹ 10 (plus applicable Goods and Service Tax) per Bid cum Application Form, on valid Bids, which are eligible for allotment, procured from RIIs and NIIs and submitted to the SCSB for processing. The terminal from which the bid has been uploaded will be taken into account in order to determine the total processing fees payable to the relevant Registered Brokers, RTAs and CDPs, subject to total bidding charges payable being maximum of ₹ 1.00 million (exclusive of Goods and Service Tax), on valid bids, which are eligible for allotment, procured from Retail Individual Bidders and Non Institutional Bidders and submitted to the SCSB for processing. In case the total bidding charges exceeds ₹ 1.00 million (exclusive of Goods and Service Tax), then the amount payable to Registered Brokers, CDPs and RTAs would be proportionately distributed based on the number of valid applications such that the total bidding charges payable does not exceed ₹ 1.00 million (exclusive of Goods and Service Tax).

Processing fees for applications made by Retail Individual Investors using the UPI mechanism will be as under:

| Members of the Syndicate / | ₹ 10 per valid Bid cum Application Form ^ (plus Goods and Service Tax) |
|----------------------------|--|
| RTAs / CDPs | |

^{^^} The members of the Syndicate will be entitled to bidding charges of ₹10 (plus applicable Goods and Service Tax) per valid ASBA Form. The terminal from which the Bid has been uploaded will be taken into account in order to determine the total bidding charges payable to the relevant Members of the Syndicate.

| Sponsor Bank | ₹ 8 per valid Bid cum Application Form ^ (plus applicable taxes). | |
|--------------|---|--|
| | The Sponsor Bank shall be responsible for making payments to the third parties such as Remitter Bank, NPCI and such other parties as required in connection with the performance of its duties under applicable SEBI circulars, agreements and other applicable Laws. | |

[^]For each valid application.

Deployment of Funds

The details of the amount spent by our Company as of March 31, 2019 towards the "Objects of the Issue" and as certified by our Statutory Auditors, M/s. MM REDDY& Co., Chartered Accountants, vide certificate dated April 9, 2019 are provided in the table below:

| | (₹ in million) |
|------------------------|----------------|
| Deployment of Funds | Amount |
| Issue related expenses | 13.48 |
| Total | 13.48 |

| | (₹ in million) |
|-------------------|----------------|
| Sources of Funds | Amount |
| Internal Accruals | 13.48 |
| Total | 13.48 |

Bridge financing facilities

Our Company has not raised any bridge loans from any bank or financial institution as on the date of this Red Herring Prospectus, which are proposed to be repaid from the Net Issue Proceeds.

Interim use of Net Proceeds

Pending utilization of the Net Proceeds for the purposes described above, our Company will deposit the Net Proceeds only with scheduled commercial banks included in second schedule of the Reserve Bank of India Act, 1934 having credit rating of 'A' or above by an international credit rating agency. Our Company confirms that it shall not use the Net Proceeds for buying, trading or otherwise dealing in shares of any listed company or for any investment in the equity markets.

Monitoring of utilization of funds

Our Company shall appoint a monitoring agency for monitoring the utilization of the Net Proceeds prior to filing of the Red Herring Prospectus. The Monitoring Agency shall submit its report to our Company in the format specified in Schedule IX of SEBI ICDR Regulations on a quarterly basis, till at least 95% of the Net Proceeds, excluding the amount raised for general corporate purposes, have been utilized. Our Board and our management shall provide their comments on such report of the Monitoring Agency. Our Company shall thereafter, within 45 days from the end of each quarter, publically disseminate the report of the Monitoring Agency by uploading the same on our website as well as submitting the same to the Stock Exchanges.

Pursuant to the Listing Regulations, our Company shall disclose to the Audit Committee the uses and application of the Net Proceeds, on a quarterly basis. The Audit Committee shall make recommendations to our Board for further action, if appropriate. Our Company shall, on an annual basis, prepare a statement of funds utilised for purposes other than those stated in this Red Herring Prospectus and place it before the Audit Committee. Such disclosure shall be made only till such time that all the Net Proceeds have been utilised in full. The statement shall be certified by the statutory auditors of our Company. Furthermore, in accordance with the Listing Regulations, our Company shall furnish to the Stock Exchanges on a quarterly basis, a statement including deviations, if any, in the utilization of the Net Proceeds from the objects of the Issue as stated above and details of category wise variation in the actual utilization of the Net Proceeds from the objects of the Issue as stated above. The information will also be published in newspapers simultaneously with the submission of such information to the Stock Exchanges, after placing the same before the Audit Committee. We will disclose the utilization of the Net Proceeds under a separate head along with details in our balance sheet(s) until such time as the Net Proceeds remain unutilized clearly specifying the purpose for which such Net Proceeds have been utilized.

Other Confirmations

We have not entered into any definitive agreements to utilize the net proceeds of the Issue.

No part of the Net Proceeds of the Issue will be utilized by our Company as consideration to our Promoters, members of the Promoter Group, Directors, Group Entities or Key Managerial Employees. Our Company has not entered into or is not planning to enter into any arrangement/ agreements with Promoters, Directors, key management personnel, associates or Group Entities in relation to the utilization of the Net Proceeds of the Issue.

Variation of Objects

In accordance with Section 27 of the Companies Act, 2013 and applicable rules, our Company shall not vary the objects of the Fresh Issue without our Company being authorised to do so by the Shareholders by way of a special resolution through postal ballot. In addition, the notice issued to the Shareholders in relation to the passing of such special resolution ("**Postal Ballot Notice**") shall specify the prescribed details as required under the Companies Act and applicable rules. The Postal Ballot Notice shall simultaneously be published in the newspapers, one in English and one in Hindi, the vernacular language of the jurisdiction where our Registered Office is situated. Our Promoters or controlling Shareholders will be required to provide an exit opportunity to such shareholders who do not agree to the proposal to vary the objects, at such price and in such manner, as may be prescribed by SEBI, in this regard.

We further confirm that the amount raised by our Company through the Issue shall not be used for buying, trading or otherwise dealing in equity shares of any other listed company.

BASIS FOR ISSUE PRICE

The Issue Price of $\mathfrak{T}[\bullet]$ will be determined by our Company and the Selling Shareholders in consultation with the Book Running Lead Manager, on the basis of assessment of market demand through the Book Building Process and on the basis of qualitative and quantitative factors as described below The face value of the Equity Shares is $\mathfrak{T}[\bullet]$ and the Issue Price is $[\bullet]$ times the face value at the lower end of the Price Band and $[\bullet]$ times the face value at the higher end of the Price Band.

Investors should also refer to the section titled "Risk Factors" on page 18 and chapters titled "Our Business", and "Financial Statements" on pages 180 and 256, respectively, of this Red Herring Prospectus to have an informed view before making an investment decision.

Qualitative Factors

Some of the qualitative factors which form the basis for computing the Issue Price are:

- Wide agri-input product portfolio with presence across the agri-value chain;
- Strong and growing distribution network;
- Certified manufacturing facilities;
- Material sourcing capabilities;

For further details, see chapter titled "Our Business" on page 180 of this Red Herring Prospectus.

Quantitative Factors

Information presented in this section is derived from the Restated Consolidated Summary Statements and Restated Standalone Summary Statements presented in accordance with the Ind AS, Companies Act and the SEBI ICDR Regulations.

Some of the quantitative factors which may form the basis for computing the Issue Price are as follows:

1. Basic and Diluted Earnings Per Share ("EPS") as per Restated Consolidated and Standalone Financial Information

Basic and Diluted EPS:

| Fiscal | Consolidated (₹ per Equity | Standalone (₹ per Equity Share) | Weight |
|-------------------------|------------------------------|---------------------------------|--------|
| | Share) Basic and Diluted EPS | Basic and Diluted EPS | |
| 2016 | 2.84 | 2.75 | 1 |
| 2017 | 2.66 | 2.55 | 2 |
| 2018 | 3.47 | 3.31 | 3 |
| Weighted Average | 3.10 | 2.96 | |
| Nine month period ended | 3.23 | 3.11 | |
| December 31, 2018* | | | |

^{*} Not annualised

Notes:

EPS has been calculated in accordance with the Indian Accounting Standard 33 − "Earning Per Share" issued by the ICAI. The face value of each Equity Share is ₹ 10 each. Further, the weighted average has been calculated as below:

- a. Basic earnings per share = restated profit after tax attributable to equity shareholders for the year / weighted average number of shares outstanding during the year;
- b. Diluted earnings per share = restated profit after tax attributable to equity shareholders for the year / weighted average number of diluted shares outstanding during the year.

2. Price / Earning (P/E) Ratio in relation to Issue Price of ₹ [•] per Equity Share

| | Particulars | Consolidated | Standalone |
|----|---|--------------|------------|
| a) | P/E ratio based on basic EPS for the year ended March | [•] | [•] |
| | 31, 2018 at the Lower end of the price band | | |
| b) | P/E ratio based on diluted EPS for the year ended | [•] | [•] |
| | March 31, 2018 at the Higher end of the price band | | |
| c) | P/E ratio based on basic EPS for the year ended March | [•] | [•] |
| | 31, 2018 at the Lower end of the price band | | |
| d) | P/E ratio based on diluted EPS for the year ended | [•] | [•] |
| | March 31, 2018 at the Higher end of the price band | | |
| e) | Industry P/E Multiple:* | | |
| | Highest | | 50.61 |
| | Lowest | · | 10.43 |
| | Industry Composite | <u> </u> | 23.99 |

^{*}The Industry high and low has been considered based on the standalone financials from the Industry Peer Set consisting of Coromandel International Limited, Chambal Fertilisers & Chemicals Limited, Deepak Fertilizers & Petrochemicals Corp Limited, Insecticides India Limited, Excel Crop Care Limited, Dhanuka Agritech Limited and Aarti Industries Limited. The Industry composite has been calculated as the arithmetic average standalone P/E of the Industry peer set provided below. For further details, please see "Comparison with Listed Industry Peers" below.

3. Return on Net Worth (RONW):

| Fiscal | Consolidated | Standalone | Weight |
|--------------------------------------|--------------|------------|--------|
| 2016 | 14.29 | 14.15 | 1 |
| 2017 | 11.78 | 11.59 | 2 |
| 2018 | 13.34 | 13.11 | 3 |
| Weighted Average | 12.98 | 12.78 | |
| Nine month period ended December 31, | 11.08 | 11.02 | |
| 2018* | | | |

^{*} Not annualised

Note: The return on net worth is arrived at by dividing restated net profit after tax by restated net worth, as at the end of the year / period.

4. Minimum return on increased net worth after the Issue required for maintaining pre-issue EPS at March 31, 2018:

| Particulars | At the Lower end o Band | f the Price | At the Higher end Band | At the Higher end of the Price Band | | |
|-------------|----------------------------|----------------|---------------------------|--|--|--|
| raruculars | Consolidated (%) | Standalone (%) | Consolidated (%) | Standalone (%) | | |
| Basic EPS | [•] | [•] | [•] | [•] | | |
| Diluted EPS | [•] | [•] | [•] | [•] | | |

5. Net Asset Value ("NAV") per Equity Share:

| Particulars —— | NAV (₹ per Equity S | Share) |
|---|---------------------|------------|
| raruculars | Consolidated | Standalone |
| NAV per Equity Share as of March 31, 2016 | 19.91 | 19.41 |
| NAV per Equity Share as of March 31, 2017 | 22.59 | 21.97 |
| NAV per Equity Share as of March 31, 2018 | 26.01 | 25.22 |
| NAV per Equity Share as of December 31, | 29.14 | 28.23 |
| 2018 | | |
| NAV per Equity Share after the Issue | [•] | [•] |
| NAV per Equity Share at the Floor Price | [•] | [•] |
| NAV per Equity Share at the Cap Price | [•] | [•] |
| Issue Price per Equity Share | [•] | [•] |

Note: Net Asset Value per Equity Share represents net worth at the end of the year / period, as restated divided by the number of Equity Shares outstanding at the end of the period / year.

'Net worth' has been defined as the aggregate of the paid up share capital, share premium account and reserves and surplus (excluding revaluation reserve) as reduced by the aggregate of the miscellaneous expenditure (to the extent not adjusted or written off) and the debit balance of the profit and loss account.

6. Comparison of Accounting Ratios with Industry Peers

We believe following is our peer group which has been determined on the basis of listed public companies comparable in the similar line of segments in which our Company operates i.e. manufacturing and sale of fertilisers, pesticides, and manufacturing of supplements for animal feeds whose business segment in part or full may be comparable with that of our business, however, the same may not be exactly comparable in size or business portfolio on a whole with that of our business.

| Name of the | Standalone/ | Face | EPS (| (₹) ^a | RONWb | NAV per | P/E Ratio ^c |
|--------------------------------|--------------|-----------|-------|------------------|--------|----------------------------------|------------------------|
| company | Consolidated | Value (₹) | Basic | Diluted | (%) | Equity Share ^b (₹) | (x) |
| K.P.R. | Standalone | 10 | 3.31 | 3.31 | 13.11% | 25.22 | [●]* |
| Agrochem Limited | Consolidated | 10 | 3.47 | 3.47 | 13.34% | 26.01 | [•]* |
| Peer Group** | | | | | | | |
| Coromandel | Standalone | 1 | 22.57 | 22.5 | 20.79 | 108.48 | 19.62 |
| International Limited | Consolidated | 1 | 22.72 | 22.64 | 21.23 | 106.91 | 19.49 |
| Chambal Fertilisers & | Standalone | 10 | 11.54 | 11.54 | 16.57 | 69.64 | 14.06 |
| Chemicals Limited | Consolidated | 10 | 11.99 | 11.99 | 19.91 | 60.2 | 13.53 |
| Deepak Fertilizers & | Standalone | 10 | 12.8 | 12.8 | 6.99 | 183.19 | 10.43 |
| Petrochemicals Corp Limited | Consolidated | 10 | 18.6 | 18.6 | 8.02 | 231.98 | 7.18 |
| Insecticides | Standalone | 10 | 40.63 | 40.63 | 15.34 | 264.95 | 15.86 |
| India Limited | Consolidated | 10 | 40.78 | 40.78 | 15.39 | 265.07 | 15.80 |
| Excel Crop | Standalone | 5 | 73.88 | 73.88 | 15.64 | 472.51 | 50.61 |
| Care Limited | Consolidated | 5 | 73.74 | 73.74 | 15.19 | 485.57 | 50.70 |
| Dhanuka | Standalone | 2 | 25.71 | 25.71 | 19.92 | 129.05 | 15.32 |
| Agritech Limited | Consolidated | 2 | 25.71 | 25.71 | 19.92 | 129.05 | 15.32 |
| Aarti | Standalone | 5 | 38.92 | 38.92 | 20.88 | 186.37 | 42.04 |
| Industries Limited^ | Consolidated | 5 | 40.95 | 40.95 | 21.93 | 194.15 | 39.95 |

Above are for the financial year 2018.

- a) The basic and diluted EPS for peer companies is based on the respective peer group's regulatory filings with the BSE Limited for the Fiscal ended March 31, 2018;
- b) The RONW and NAV per share for the peers have been computed based on the respective peer groups regulatory filings with the BSE Limited for the Fiscal ended March 31, 2018 as follows:
 - i. Return on Net Worth = Profit for the year (profit attributable to the parent company in case of consolidated)/Total equity (Paid up equity share capital plus reserves, excluding non-controlling interest in case of consolidated)
 - ii. Net Asset Value per share = Total Equity (Paid up equity share capital plus reserves, excluding revaluation reserves, excluding non-controlling interest in case of consolidated) / number of Equity Shares outstanding as at year.
- c) The P/E figures for the peers is computed based on the closing price on the BSE (available at www.bseindia.com) as on April 9, 2019, divided by basic EPS based on the respective peer groups

^{*}Based on the Issue Price to be determined on conclusion of book building process and the basic EPS of our Company.

^{**}Source: Respective peer groups' regulatory filings on BSE Limited.

regulatory filings with the BSE Limited for the year ended March 31, 2018.

The Issue Price of ₹ [●] has been determined by our Company and the Selling Shareholders, in consultation with the Book Running Lead Manager on the basis of the assessment of market demand from investors for the Equity Shares determined through the Book Building Process and is justified based on the above qualitative and quantitative parameters. Investor should read the above mentioned information along with the section titled "Risk Factors" on page 18 of this Red Herring Prospectus and the financials of our Company including important profitability and return ratios, as set out in the chapter titled "Financial Statements" on page 256 of this Red Herring Prospectus. The trading price of the Equity Shares could decline due to the factors mentioned in section titled "Risk Factors" on page 18 of this Red Herring Prospectus and an investor may lose all or part of his investment

STATEMENT OF TAX BENEFITS

Date: April 9, 2019

To,

The Board of Directors

K.P.R. Agrochem Limited Door No. 8 – 256, Tata Nagar, Balabhadrapuram, East Godavari – 533 343 Andhra Pradesh, India

Dear Sir(s):

Sub: Proposed initial public offering of equity shares of ₹ 10 each (the "Equity Shares") of K.P.R. Agrochem Limited (the "Company" and such offering, the "Issue")

We report that the enclosed statement in **Annexure A**, states the possible direct tax benefits available to the Company and to its shareholders under the applicable tax laws presently in force in India including the Income Tax Act, 1961 ('Act'), as amended by the Finance Act, 2018 i.e. applicable for FY 2018-19 (AY 2019-20), and other direct tax laws presently in force in India. Several of these benefits are dependent on the Company or its shareholders fulfilling the conditions prescribed under the relevant provisions of the statute. Hence, the ability of the Company or its shareholders to derive the stated tax benefits is dependent upon their fulfilling such conditions, which based on business imperatives the Company faces in the future, the Company may or may not choose to fulfill.

The benefits discussed in the enclosed annexure are not exhaustive. This statement is only intended to provide general information to the investors and is neither designed nor intended to be a substitute for professional tax advice. In view of the individual nature of the tax consequences and the changing tax laws, each investor is advised to consult his or her own tax consultant with respect to the specific tax implications arising out of their participation in the Issue. Neither are we suggesting nor advising the investor to invest money based on this statement.

We do not express any opinion or provide any assurance as to whether:

- i) the Company or its shareholders will continue to obtain these benefits in future; or
- ii) the conditions prescribed for availing the benefits have been/would be met with.

The contents of the enclosed statement are based on information, explanations and representations obtained from the Company and on the basis of our understanding of the business activities and operations of the Company.

We also consent to the references to us as "Experts" under section 26 of the Companies Act to the extent of the certification provided hereunder and included in the red herring prospectus and prospectus of the Company or in any other documents in connection with the Issue.

We hereby give consent to include this statement of tax benefits in the red herring prospectus and the prospectus and in any other material used in connection with the Issue.

Yours sincerely,

For M/s. MM REDDY & CO., Chartered Accountants ICAI Firm Registration No.: 010371S

Partner: M. Madhusudhana Reddy Membership No: 213077

Place: Hyderabad Date: April 9, 2019

Enclosed as above

 $\boldsymbol{Annexure-A}$

ANNEXURE - A

STATEMENT OF POSSIBLE SPECIAL TAX BENEFITS AVAILABLE TO KPR AGROCHEM LIMITED ("THE COMPANY") AND TO ITS SHAREHOLDERS.

Under the Income-tax Act, 1961 ("the Act")

A. Special tax benefits available to the Company

- 1. Subject to the fulfillment of conditions, the Company is entitled to claim deduction under Section 80 IA(4)(iv) of the Income tax Act,1961 with respect to its power plants situated at Koppal, Karnataka and the power generated from the same is being used for captive consumption. The amount of deduction available is 100% of the profits and gains derived from the aforesaid business for ten consecutive assessment years.
- 2. The operations of the Plant located at Koppal was commenced during the financial year 2012 -13 and deduction under Section 80IA (4)(iv) of the Act was claimed from the financial year (FY) 2012-13 to 2017-18 the company shall be eligible to claim 100% of the profits and gains derived from Plant for the next four financial years starting from FY 2018-19 to FY 2021-22.

B. Special tax benefits available to the shareholders of the Company

There are no special tax benefits available to the shareholders of the Company.

Notes:

- 1. The above is position as per the current tax law as amended by the Finance Act, 2018.
- 2. We have not commented on the taxation aspect under any law for the time being in force, as applicable, of any country other than India. Each investor is advised to consult its own tax consultant for taxation in any country other than India.

SECTION V: ABOUT THE COMPANY

INDUSTRY OVERVIEW

Unless noted otherwise, the information in this section is derived from —Industry Report on "Indian Fertiliser and Agri-Inputs Sector: March 2019" issued by ICRA Limited ("ICRA Report"). Our Company, the BRLM and any other person connected with the Issue has not independently verified this information. Industry sources and publications generally state that the information contained therein has been obtained from sources believed to be reliable, but their accuracy, completeness and underlying assumptions are not guaranteed and their reliability cannot be assured. Industry sources and publications are also prepared based on information as of specific dates and may no longer be current or reflect current trends. Accordingly, investors should not place undue reliance on, or base their investment decision on this information.

All the information contained in the Report has been obtained by ICRA from sources believed by ICRA to be accurate and reliable. Although reasonable care has been taken to ensure that the information therein is true, such information is provided 'as is' without any warranty of any kind, and in particular, makes no representation or warranty, express or implied, as to the accuracy, timeliness or completeness of any such information. All information contained therein must be construed solely as statements of opinion and not any recommendation for investment. ICRA shall not be liable for any losses incurred by users from any use of the Report or its contents. Also, ICRA may provide credit rating and other permissible services to the Company at arms-length basis, if any.

OVERVIEW OF GLOBAL & INDIAN ECONOMIES

GLOBAL ECONOMY

Subdued growth for 2019 with elevated downside risks due to trade tensions: After a strong couple of years wherein global growth stood at 3.1% in 2017 and 3.0% in 2018, global economic growth is expected to moderate to 2.9% in 2019, and is expected to further moderate to 2.8% in 2020 and 2021, as per the Global Economic Prospects published by the World Bank Group in January 2019. As per the World Bank, trade and manufacturing activity has lost steam and future outlook remains clouded due to the ongoing trade tensions among major economies. While the growth in advanced economies remained robust till 2018, mainly due to the steady performance of the United States, the rate is expected to tail off over the 2019-2021 period. The Emerging market economies have slowed down compared to the previous years and posted an aggregate growth rate of 4.2% in 2018; though, the growth rate is expected to remain the same in 2019, the World Bank estimates growth to pick up from 2020. Notably, India is forecast to expand at a faster rate than China from 2019 to 2021.

Country/ Group Real GDP Growth (%) Actual 2013 2015 2016 2019E 2014 2017 2018 2020E 2021E Brazil 1.10% 1.20% 2.70% 0.50% -3.80% -3.60% 2.20% 2.40% 2.40% China 7.70% 7.30% 6.90% 6.70% 6.90% 6.50% 6.20% 6.20% 6.00% Euro Area 2.40% 1.90% -0.40% 1.20% 2.00% 1.80% 1.60% 1.50% 1.30% India^ 6.70% 7.30% 6.90% 7.20% 7.90% 7.10% 7.50% 7.50% 7.50% Japan 1.90% 0.80% 0.30% 1.10% 0.90% 1.60% 0.60% 0.70% 0.60% United States 2.20% 2.90% 2.20% 2.40% 2.60% 1.60% 2.50% 1.70% 1.60% World 3.40% 2.80% 2.70% 2.40% 3.10% 3.00% 2.90% 2.80% 2.80%

Exhibit 2- Global GDP Growth & Forecasts

(Source: World Bank Group Global Economic Prospects (January 2019) ^For India, data and forecasts are on a fiscal year basis)

INDIAN ECONOMY

Growth of economic activity in FY2019 expected to remain in line with FY2018: ICRA expects growth in FY2019 to remain domestic consumption driven, with a moderate rise in export volumes and aggregate government consumption. A revival of private sector investments is likely only after capacity utilisation rises to healthier levels, businesses have successfully navigated the transition to the GST. At present, ICRA expects GVA growth to improve to around 7.1% in FY2019 from 6.9% in FY2018 (First Revised estimate). GDP

growth is expected to print around 7.2% in the ongoing fiscal, similar to the growth recorded in FY2018. Based on the uneven spread of monsoon rainfall and mild YoY decline in area sown under rabi crops, ICRA expects growth of agriculture, forestry and fishing to ease in FY2019. A rise in MSP for various crops, automatic stabilisers such as the rural employment guarantee scheme and crop loan waivers announced by some state governments, would bolster rural consumption. Further, ICRA expects urban sentiment and consumption demand to benefit from the staggered pay revision for state government employees and pensioners.

India's economy slowed down to 7.2% in FY2018 vis-à-vis 8.2% in FY2017: The revised estimates released by the Central Statistics Office (CSO) indicated a substantial slowdown in GDP (at constant 2011-12 prices) and GVA (at constant 2011-12 prices) growth in FY2017 to 7.2% and 6.9%, respectively, from 8.2% and 7.9%, respectively, in FY2017. The decline in GVA growth was led by a slowdown in industry (to +5.9% in FY2018 from +7.7% in FY2017) and services (to +8.1% in FY2018 from +8.4% in FY2017).

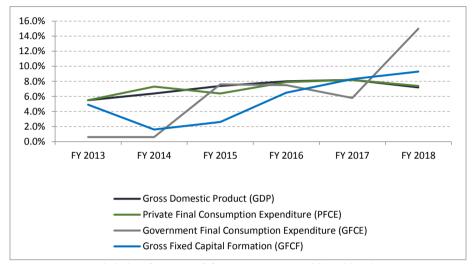


Exhibit 3 – Growth of GDP (at constant 2011-12 prices) (Source: Central Statistics Office (CSO), ICRA's Estimates)

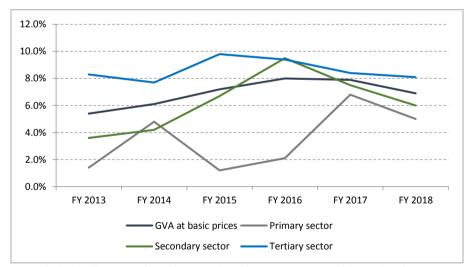


Exhibit 4 – Growth of GVA at Basic Prices (at constant 2011-12 prices) (Source: Central Statistics Office (CSO), ICRA's Estimates)

CPI Inflation to remain benign in FY 2019: The CPI inflation eased to a six-quarter low 2.6% in Q3 FY2019 from 3.9% in Q2 FY2019, mainly driven by unprecedented softening in inflation across various food sub-groups, larger than expected moderation in fuel subgroups. Moreover, core CPI inflation dipped mildly to 5.8% in Q3 FY2019 from 5.9% in Q2 FY2019. Food inflation has continued to surprise on downside because of excess supply conditions domestically as well as internationally and short-term outlook for food inflation remains benign despite adverse base effects. The outlook on crude oil prices broadly remained unchanged and inflation excluding food and fuel continues to remain elevated. The RBI survey on inflation expectations shows considerable moderation in inflation expectations of households as

well as input and output price expectations of producers. Taking these into account and assumptions of a normal monsoon, with risk balanced around the central trajectory, RBI revised its inflation downwards to 2.8% in Q4 FY2018-19, 3.2-3.4% in H1 FY2019-20 and 3.9% in Q3 FY2019-20 as against its earlier forecast of 2.7-3.2% for H2 FY2018-19 and 3.8-4.2% for H1 FY2020. The WPI inflation has also declined in the recent past printing a low of 2.8% in January 2019 as compared to 5.3% in October 2018 mainly due to the disinflation in the food prices. The benign inflation environment has prompted monetary easing from the RBI in the form a rate cut and change of monetary stance.

Union Government's fiscal deficit is expected to widen following the recent announcement of budget sops: The big themes in the Government's recent interim Budget has been income support for small farmers, the pension programme for the unorganised sector and the tax breaks for people with up to Rs 5 lakh in taxable income. However, despite the substantial 13% growth in expenditure forecast for FY2020, only a modest slippage in fiscal deficit has been projected at 3.4% as against 3.3% widely anticipated though the projected gross market borrowing programmes at Rs 7.04 lakh crore are higher than the market expectations. Further, the quality of expenditure also shows signs of deterioration with the capex rising by 6%, whereas revenue expenditure is projected to rise by 14%. The rolling targets, indicated by the GoI in the Union Budget for FY2020, aim to curtail the fiscal deficit to 3.0% of GDP in FY2021 and in FY2022.

India's Current Account Deficit expected to widen in FY2019: ICRA expects that the CAD would widen to USD 68-73 billion (2.6 per cent of GDP) in FY 2019 from USD 48.7 billion in FY2018 (1.9 per cent of GDP), if the price of the Indian basket of crude oil averages at USD 72/barrel in FY2019. Overall merchandise exports and imports are likely to rise to USD 335-340 billion and USD 525-530 billion, respectively, in FY 2019. Accordingly, the merchandise trade deficit is likely to widen to USD 187 – 192 billion in FY 2019 from USD 160 billion in FY 2018. The services trade surplus and remittances are expected to improve by ~3-4% and 10% respectively, in FY 2019 compared to their levels in FY 2018.

OVERVIEW OF GLOBAL AGRICULTURE & FOOD INDUSTRY

Worldwide cereal production in 2019 expected to surpass 2018 levels: World-wide cereal (including wheat, rice and coarse grains) production reached a record levels of 2,613 MMT in CY2018 driven by a bumper crop of coarse grains (year on year volume growth of 3%), rice (year on year volume growth of 6%). As a result of the same, and coupled with relatively lower growth in utilization, world cereal inventories increased by 4.6% in CY 2018. Accordingly, worldwide cereal prices remained lower in 2018. (Source: Food and Agriculture Organisation (FAO).

In response to the same, the area under cereal cultivation declined, which is expected to result in a decrease of ~2% in global cereal production to 2601 million tonnes in CY 2019. Higher rice production, is expected to be offset by lower wheat and coarse grain production. According to FAO estimates, global stock-to-use ratio for 2019 is expected to moderate to 22.0%.

| Exhibit 5 - World | Cereal | Production |
|-------------------|--------|------------|
|-------------------|--------|------------|

| in MMT | 2014 | 2015 | 2016 | 2017 | 2018- Est |
|---------------|--------|--------|--------|--------|-----------|
| Wheat | 730.5 | 735.7 | 760.2 | 756.7 | 760.4 |
| Rice | 494.6 | 491.7 | 501 | 501.2 | 506.3 |
| Coarse Grains | 1338.2 | 1307 | 1346.3 | 1355.3 | 1391.3 |
| Total | 2563.3 | 2534.4 | 2607.5 | 2613.2 | 2658.0 |

(Source: FAO, ICRA Research)

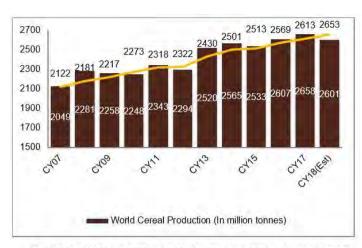


Exhibit 6 – World Cereal Production and Utilization (CY07-CY18E) (Source: Food and Agriculture Organisation (FAO) of the United Nations, ICRA Analysis)

The world cereal consumption grew at a compounded annual growth rate ("CAGR") of 2.02% during CY07-17 owing to increasing population, rising per capita income in developing countries and use of grains for industrial and feed purpose. World cereal consumption is expected to increase by 1.5% to 2653 million tonnes in CY19 with a majority of the increase driven by coarse grains. Volume of cereals for direct human consumption is expected to increase by 0.2% over CY19, which will result in a stable cereal per capita food intake of 148.7 kg per year (as against 148.0 kg per year in CY2018). (Source: FAO).

Exhibit 7 - World Cereal Consumption

| In MMT | 2014 | 2015 | 2016 | 2017 | 2018 – Est |
|---------------|--------|--------|--------|--------|---------------|
| Wheat | 703.6 | 711.1 | 732.8 | 734.5 | 737.2 |
| Rice | 491.4 | 495.3 | 497.8 | 498.3 | 503.7 |
| Coarse Grains | 1301.4 | 1306 | 1338.0 | 1339.0 | 1372.9 |
| Total | 2496.4 | 2512.4 | 2568.6 | 2571.8 | 2613.8 |

(Source: FAO, ICRA Research)

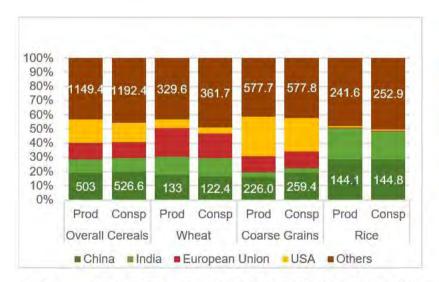


Exhibit 8 – Region-wise Production and Consumption Breakup (CY18E)-Absolute production, consumption (In million tonnes) & region wise contribution (in percentage terms)

(Source: FAO, ICRA Analysis)

Considering the region-wise production and consumption pattern, Wheat and Rice are majorly produced as well as consumed in China and India while USA remains the primary producer as well as the biggest

consumer of coarse grains. Food consumption pattern varies widely between countries and among different cultures. Global per capita food supply increased from 2 200 kcal per day in the early 1960s to more than 2800 kcal per day by 2009. According to FAO, in 2011, average calorie intake in industrialised countries, developing and least developed countries stood at 3,430, 2,640 and 2,120 kcal per person per day.

Robust economic growth in many developing countries has resulted in improvement in per capita income which has resulted in a shift in lifestyle habits and dietary structure from low-protein, starch-based foods to more animal-based protein. Worldwide per capita meat consumption has increased from ~24 kg/ annum during 1960s to ~ 43 Kg/ annum by 2016. Global consumption of meat in 2018 is estimated at ~ 335 million tonnes, ~64% of which is expected to be contributed by the developing countries. With meat consumption expected to increase in the future, driven by higher consumption in India and China, demand for feed grains will rise which will be met through higher crop productivity.

Global arable land distribution skewed towards few countries: According to World Bank, total arable global land in 2014 stood at ~1416 million hectares, ~38% of which is cumulatively contributed by India (156 million hectares), USA (155 million hectares), Russian Federation (123 million hectares) and China (106 million hectares). In 2014, per capita land availability was highest for Australia at 2.00 hectares however it was very low for Russian Federation, USA, India and China and stood at 0.86, 0.49, 0.12 and 0.08hectares respectively. With limited as well as skewed arable land distribution, any increase in future production levels will be achieved through improvement in agriculture productivity in the countries with high land availability through number of measures viz. balanced fertilizer and pesticide usage, better quality seed usage, higher farm mechanisation etc.

Global cereal production dominated by China, USA, European Union and India: Global production of cereals is dominated by China, USA, European Union and India, with these regions together contributing to ~57% of the overall expected production during CY2018. While production of coarse grains (maize particularly) is dominated by USA (~29% expected in CY2018) followed by China (17%) and European Union (11%), wheat is primarily produced in European Union (19%) and China (18%). China also dominates the production of rice (28% expected in CY2018) followed by India (22%).

Outlook on global food consumption and production: According to FAO, demand growth for agriculture products is expected to slow considerably compared to the previous decade. The increase in demand for agricultural products over the previous decade was primarily driven by China and growth in biodiesel production. In China, income growth led to increase in food demand, their relevance is expected to diminish over the coming decade.

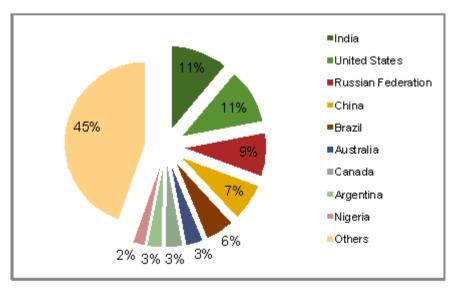


Exhibit 9 – Country-wise Arable Land (2014) Breakup (Source: The World Bank, ICRA Analysis)

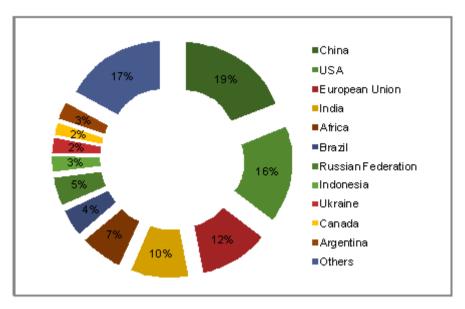


Exhibit 10 - Region-wise Global Cereal Production (FY17 Forecast)

(Source: FAO, ICRA Analysis)

Demand growth in China is slowing down, as income growth moderates and the propensity for households to spend additional income on food declines. Further, the evolution of biofuels markets is dependent on policies and crude oil prices, and hence harder to forecast based on demographic and economic trends.

Global cereal production is estimated to grow by around 1% p.a., leading to a total increase of 11% for wheat, 14% for maize, 10% for other coarse grains, and 13% for rice by 2026. The bulk of the additional production over the forecasted period is expected to be generated through crop yield improvements. The increase in wheat production is expected to be achieved through higher yields, most notably in Asia and Pacific, which will account for ~46% of additional wheat production. Globally, India will account for the biggest increase in wheat production. Growth in rice production is expected to exclusively be driven by yield growth as the total area dedicated to rice is expected to increase by only 1% from the base period, while global yields of rice will increase by 12%. Major production gains are projected for India, besides other countries like Indonesia, Thailand etc (Source: OECD-FAO Outlook 2017-2026.)

Rise in production primarily driven by yield improvement: As can be seen from the Exhibit 11, crop yield has witnessed a healthy improvement over the last 30 years which has been the driving force of rise in global production levels over the period. Among the major producing countries, yield for USA has been the highest; it was least for India; however, the same offers a great opportunity to India to increase the cereal production levels through improvement in the yields with balanced fertilizers usage, efficient seeds, better water use efficiency etc. According to FAO, the three primary reasons contributing to the increased global crop production are 1) Increased yield per unit area (~75-78% contribution), 2) Increased cropland and rangeland area (15-17% contribution) and 3) Greater cropping intensity (5-8% contribution).

Although it is difficult to determine, how much crop yield is the result of usage of commercial fertilizers, studies have been undertaken to compare yields of unfertilized crops with yields of crop treated with fertilizers. As per a study (Stewart et. al. 2005), 30-50% of crop yield can be attributed to commercial fertilizer input. As per the study, without the usage of N fertilizers, average yields in USA declined by 41%, 37%, 19% and 16% for maize, rice, barley and wheat respectively. According to the Sanborn Field study at the University of Missouri, N P and K fertilizer have contributed to almost 60% of the total yield of the crop. These studies indicate the importance of fertilizers in cereal productivity as it accounts for at least half of the crop yield.

As can be seen from the Exhibit 12, Global cereal production per tonne of fertilizer used has remained in the range of 12.5-14 tonnes. The growth in global fertilizer consumption has been accompanied with increased global foodgrain production over the years.

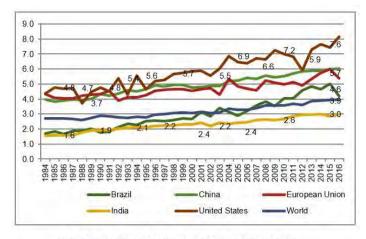


Exhibit 11 – Country-wise Cereal Yield- MT/ hectare (Source: The World Bank, ICRA Analysis)

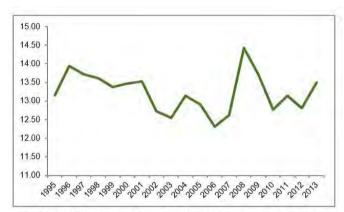


Exhibit 12 - Global Cereal Production (tonne) per tonne of Fertilizer use (Source: Earth Policy Institute, ICRA Analysis)

OVERVIEW OF THE INDIAN AGRICULTURE & FOOD INDUSTRY

Background: With only about 2.3% share in the world's total landmass and 4% of its water resources, India has to support about 17.5% of the world's human population and 15% of the livestock. Agriculture has played an important role in the economic development of India which is an agrarian society with ~15% of GVA and >55% of the population depending on it. In addition to providing the required food for the growing population of India, agriculture has provided income to rural areas as well as savings for investments, released labour for downstream industry and has increased demand for industrial goods. Agriculture's share in Indian economy has been significant, though the same has witnessed a declining trend as other sectors, particularly services, have grown considerably.

Robust growth in food-grain production: Despite a marginal increase in acreage (0.28% annual increase from 122.78 million hectares in 2001-02 to 128.03 million hectares in 2016-17), all India food grain production has increased by ~30% and at a CAGR of 1.73% from 212.9 million tonnes in 2001-02 to 275.1 million tonnes in 2016-17 driven by improvement in agriculture productivity. As per the first advance estimate (released in September 2018), the foodgrain production is expected to grow to 284 million tonnes in 2018-19. Rice and wheat are the primary food grain produced by the country with cumulative contribution hovering at ~75-80% over the period. India is the second largest producer of wheat and rice in the world and is the second largest producer and exporter of cotton in the world.




Exhibit 13 – GVA Breakup at Basic Price

(Source: Central Statistics Office (CSO), ICRA Research)




Exhibit 14 – All India Food Grain Production (FY04-FY19E) – in million tonnes (Source: Department of Agriculture Cooperation & Farmer Welfare, ICRA Research)

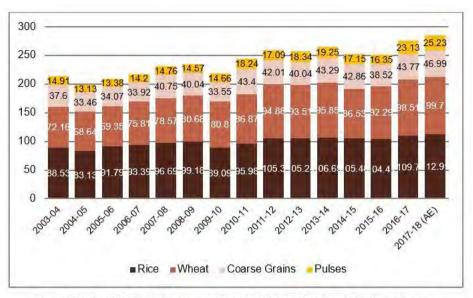


Exhibit 15 – All India Foodgrain Mix (FY04-FY18AE) – in million tonnes (Source: Govt. Of India – Department of Agriculture Cooperation & Farmer Welfare, ICRA Research)

In terms of state-wise contribution, Uttar Pradesh, Punjab, Madhya Pradesh are the top three food grain producing states of the country and cumulatively contributed to ~40% of the total domestic production in 2017, increasing from ~38% in 2015. According to the Department of Industrial Policy and Promotion (DIPP), the Indian agricultural services and agricultural machinery sectors have cumulatively attracted foreign direct investment (FDI) equity inflow of about USD 2,565 million from April 2000 to December 2018.

All India horticulture production has increased by ~108% and at a CAGR of 5.38% from 144.4 million tonnes in 2002-03 to 300.6 million tonnes in 2016-17 driven by higher acreage (16.3 million hectare in 2002-03 to 25.11 million hectare in 2015-16) and better productivity (8.9 MT/Ha in 2002-03 to 12.0 MT/Ha in 2016-17). As per the first advance estimate, the horticulture production is expected to grow by 1.0% in 2018-19 given the uneven monsoon spread. The production mix is dominated by vegetables (58%-61%) and fruits (30%-32%). India's diverse climate ensures availability of all varieties of fresh fruits & vegetables. India is the second largest producer of fruits and vegetables after China. It is the largest producer of ginger and okra amongst vegetables and ranks second in the world in production of potatoes, onions, cauliflowers, brinjal, cabbages. Amongst fruits, the country is the largest producer of mango, papaya, lemon and banana. (Source: National Horticulture Board)

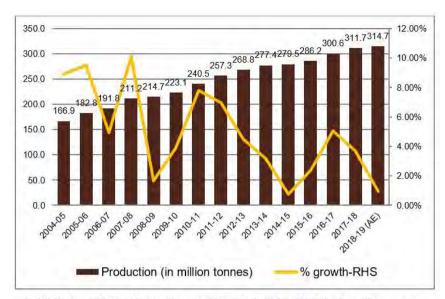


Exhibit 16 – All India Horticulture Production (FY05-FY19AE) – in million tonnes (Source: All India 2018-19 (First Advance Estimates), Department of Agriculture & Cooperation, ICRA Research)

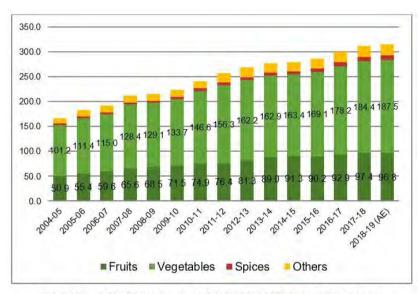


Exhibit 17 – All India Horticulture Mix (FY05-FY19AE)-in million tonnes (Source: All India 2018-19 (First Advance Estimates), Department of Agriculture & Cooperation. ICRA Research)

Exhibit 18 - Snapshot of Indian Agriculture Sector (2016-2017)

| | Exhibit to - Shapshot of Indian Agriculture Sector (2010-2017) | | | | | | | |
|------------|--|-------------------|--------------------------------|------------------|-----------|--|--------|--|
| Crop | Area Production Yield Consumption Exports Top 3 Producing Cultivated (2016-17- (2016- per capita (2016-17- Top 3 Producing (2016-17- AE) 17-AE) (2017E) AE) States (2015-16) | | % contribution of top 3 states | India's Position | | | | |
| | Million hectares | Million Tonnes | MT/ha | Kg/annum | Rs. Crore | | | |
| Rice | 43.19 | 110.15 | 2.55 | 69.3 | 38443 | West Bengal, Uttar Pradesh, Punjab | 35.48% | Second largest producer after China; largest exporter in 2014 |
| Wheat | 30.60 | 98.38 | 3.22 | 70.1 | 448 | Uttar Pradesh, Madhya Pradesh, Punjab | 65.49% | Second largest producer after China |
| Cotton | 10.85 | 5.63 | 0.52 | 23.6* | 10907 | Gujarat, Maharashtra, Telangana | 65.79% | Second largest producer after China |
| Fruits | 6.46 | 93.71 | 14.51 | ~49* | 4974 | Uttar Pradesh, Andhra Pradesh, Maharashtra | 35.00% | Second largest producer after China |
| Pulses | 29.46 | 22.95 | 0.78 | 19.9 | 1278 | Madhya Pradesh, Rajasthan, Maharashtra | 57.13% | Largest producer and importer of pulses |
| Vegetables | 10.30 | 176.18 | 17.11 | ~89* | 5791 | Uttar Pradesh, West Bengal, Madhya Pradesh | 34.00% | Second largest producer after China |
| Spices | 3.71 | 8.20 | 2.21 | ~3.39 | 19111 | Gujarat, Madhya Pradesh, Andhra Pradesh | 37.80% | World's largest producer and exporter |

*fresh fruits and fresh vegetables

(Source: Directorate of Economics and Statistics, Department of Agriculture and Cooperation, ICRA Research)

Exhibit 19 - Overview of Southern India States (2016-17)

| State | Area Cultivated (2016-17) | % of total area | Production (2016-17) | % of total productio | Yield (2016- 17) | Rice Production (2016-17) | Wheat Production (2016-17) | Coarse Cereals (2016-17) | Maize (2016-17) | Pulses (2016-17) | Cotton (2016-17) |
|----------------|---------------------------------|--------------------|-------------------------|-------------------------|------------------------|---------------------------------|----------------------------------|--------------------------------|--------------------|---------------------|---------------------|
| Unit | Million heatares | % | Million Tonnes | 76 | MT/ha | Million Tonnes | Million Tonnes | Millian Tonnes | Million Tonnes | Million Tonnes | Million Bales |
| Andhra Pradesh | 3.97 | 3.10% | 10,37 | 3.76% | 2.61 | 7.45 | 0.00 | 1.95 | 1.64 | 0.97 | 2.40 |
| Kamataka | 7.29 | 5.69% | 9.65 | 3.50% | 1.32 | 2.54 | 0.17 | 5.22 | 3.26 | 1.72 | 1.60 |
| Tamil Nadu | 2.98 | 2.33% | 6.23 | 2.26% | 2.09 | 4.04 | 0.00 | 1.75 | 1.25 | 0.44 | 0.37 |
| Telangana | 3.29 | 2.57% | 8.36 | 3.03% | 2.54 | 5.17 | 0.00 | 2.70 | 2.60 | 0.49 | 3.86 |
| Rest of India | 110.5 | 86.31% | 240.89 | 87.44% | 2.18 | 90.95 | 98.04 | 32.57 | 17.51 | 19.33 | 21.92 |

(Source: Directorate of Economics and Statistics, Department of Agriculture and Cooperation, ICRA Research)

| State | | Fruits | | | Vegetables | | | Spices | | | |
|----------------|---------------------------------|-------------------------|--------------------|---------------------------------|-------------------------|--------------------|---------------------------------|-------------------------|--------------------|--|--|
| | Area Cultivated (2016-17) | Production (2016-17) | Yield (2016-17) | Area Cultivated (2016-17) | Production (2016-17) | Yield (2016-17) | Area Cultivated (2016-17) | Production (2016-17) | Yield (2016-17) | | |
| Unit | Thousand hectares | Million Tonnes | MT/ha | Thousand hectares | Million Tonnes | MT/ha | Thousand hectares | Million Tonnes | MT/na | | |
| Andhra Pradesh | 593 | 12.49 | 21.06 | 243 | 6.22 | 25.60 | 273 | 1.20 | 4.40 | | |
| Tamil Nadu | 342 | 6.43 | 18.80 | 263 | 6.79 | 25.82 | 108 | 0.20 | 1.81 | | |
| Karnataka | 409 | 6.91 | 16.89 | 469 | 8.62 | 18.38 | 225 | 0.40 | 1.77 | | |
| Telangana | 272 | 3.42 | 12.57 | 178 | 3.37 | 18.93 | 184 | 0.79 | 4.28 | | |
| Rest of India | 4841 | 64.46 | 13.32 | 9141 | 151.18 | 16.54 | 2915 | 5.62 | 1.93 | | |

Human resources availability: India has a large labour force available to impart growth in the agriculture sector, as almost 69% of the total population resides in rural areas as compared to the global average of 49%. Around 32% of the total rural population is involved in agriculture work; 45% of which are cultivators and the rest being agricultural labourers with both cumulatively representing almost 55% of Indian work force. (Source: Registrar General of India) The share of cultivators is, however, declining over the last fifty years indicating the change in land tenure.

Huge land availability, though low on per capita basis: According to the World Bank, India has the largest area of arable and permanently cropped land in the world, estimated at 156 Mha in 2014 (~11% of the total land area), followed by the United States of America at 155 Mha. Being a highly populated country, land resources on a per capita basis in India stands at ~0.12 hectare (declined from 0.5 hectare in 1951) which is lower than the world average of ~0.20 hectare. Further, increasing urbanisation has resulted in a shift of land usage for non-agricultural purposes. So, due to the limited land availability coupled with the rising Indian population, higher aggregate production will be met through yield growth and improvement in crop intensity which can be achieved through more balanced usage of pesticides, fertilizers, high quality seeds, higher farm mechanisation etc.

Enhanced agriculture credit flows: The availability of cheap agriculture credit to farmers is one of the important drivers for improving agricultural production and productivity and mitigating farmer distress. Institutional credit available to the agri sector has grown at a healthy CAGR of 21.0% from FY2004 to FY2017 and provided financing options to the farmers at lower interest rates. To discourage distress sale of crops by farmers, the Indian Government has also provided interest subventions to small and marginal farmers having Kisan Credit Cards.

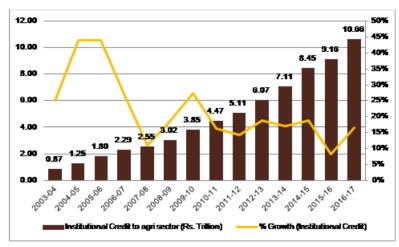


Exhibit 20 – Flow and growth of institutional credit to agriculture and allied activities (FY04-FY17)

(Source: Govt. Of India- Economic Survey, Ministry of Agriculture & Farmers Welfare, ICRA Research)

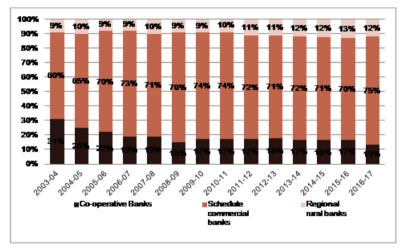


Exhibit 21 – Share of institutional credit providers (FY04-FY17) (Source: Govt. Of India- Economic Survey, Ministry of Agriculture & Farmers Welfare, ICRA Research)

Irrigation coverage increasing, albeit at a very low pace: Indian agriculture is still heavily dependent on rainfall with 52% of the total land area used for foodgrains being irrigated. Further, distribution of irrigation across states is highly skewed. Though acreage (for foodgrains) under irrigation has increased over the last fifteen years, India faces high level of inefficiency in irrigation systems which is reliant on surface water sources (efficiency of 35-40%) as well as on ground water sources (efficiency of 65-75%). (Source: OECD-FAO Agriculture Outlook). Water-use efficiency and productivity can be improved with increased focus on micro-irrigation systems like drips and sprinklers. The ultimate irrigation potential in the country is estimated at about 140 million hectares, out of which, about 58.5 million hectare is from major and medium irrigation sources while the remaining 81.5 million hectare is from minor irrigation sources (about 64.1 million hectare from groundwater irrigation and 17.4 million hectare from surface water). The central government, to complete the incomplete irrigation schemes, initiated the Accelerated Irrigation Benefit Programme (AIBP) under which Rs. 58,504 crore of central loan assistance/grant has been released up to 31 March 2017. Since its inception, ~297 projects have been funded by AIBP which has helped in creating an irrigation potential of ~24 lakh ha. Currently, work on about 99 projects identified under the AIBP program with an irrigation potential of ~76 lakh ha is underway across 18 states. However, the widening gap between irrigation potential created and that being utilized is required to be narrowed down in the near to medium term to make India less reliant on rainfall which has been highly fluctuating over the last few years.

Growing trade surplus: India has emerged as a leading agri-exporter with a trade surplus that has grown from Rs. 18,791 crore in FY2005 to Rs. 1,77,051 crore in FY2014. However, over the past three years

(FY2015, FY2016 and FY2017), the trade surplus has dropped sharply to Rs.61,925 crore due to drought that lowered output of several agri export products like sugarcane, pulses, etc. as well as increased import of products like edible oil where indigenous production remains comparatively lower. Additionally, anticipation of lower output and increase in prices of key agri-produce resulted in continuation of export restrictions and increase in import by the Government. Rice accounts for the bulk of the exports followed by meat, marine products, spices, cotton, etc. As per the World Trade Organization's (WTO) trade statistics, the share of India's agricultural exports and imports in world trade in 2015-16 was 2.1% and 1.8% respectively. Agricultural exports as a percentage of agricultural GDP increased from ~8-9% in FY2009 to ~13-14% in FY2014 before moderating to ~10-11% in FY2016. During the same period, agricultural imports as a percentage of agricultural GDP increased from ~3-4% to ~8-9% (Source: World Bank and WTO Statistics review).

Productivity growth key to increased production: With limited land availability, productivity growth has remained an important driver for India in achieving the growth in the foodgrain production. Although, India ranks first in productivity of grapes, banana, cassava, peas, and papaya, the productivity levels of Indian agriculture particularly in key food grains is way below global standards. According to The State of Indian Agricultural Report 2016-17, to improve the productivity, easy, economical and reliable access to key inputs such as, fertilizers, pesticides, quality seeds, access to suitable technology tailored for specific needs, the presence of support infrastructure and innovative marketing systems to aggregate and market the output from large number of small holdings efficiently and effectively are necessary.

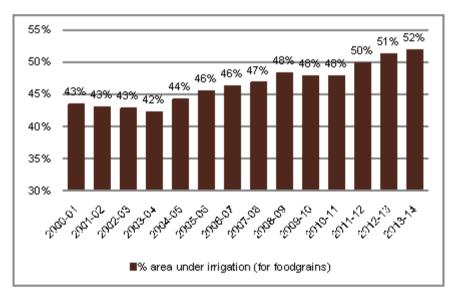


Exhibit 22 – % Area under Irrigation

(Source: Directorate of Economics and Statistics, Department of Agriculture and Cooperation, ICRA Research)

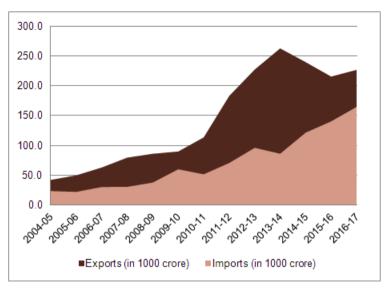


Exhibit 23 - % Agriculture Trade Balance

(Source: Directorate of Economics and Statistics, Department of Agriculture and Cooperation, ICRA Research)

Agriculture Pricing Policy and MSP: The Government fixes the Minimum Support Prices (MSPs) of various agricultural crops on the recommendations of the Commission for Agricultural Costs & Prices (CACP), the views of concerned State Governments and Central Ministries/Departments as well as other factors considered relevant for fixing MSP. MSP was introduced to protect the agricultural producers against any sharp fall in farm prices. MSPs for the major food grains has been increased at a CAGR of 6-11% over the last eight years to compensate for the rising cost of production as well as to incentivize farmers to increase the production as well as the productivity.

Exhibit 24 – Minimum Support Price (Rs. Per quintal)

| | 2010-11 | 2011-12 | 2012-13 | 2013-14 | 2014-15 | 2015-16 | 2016-17 | 2017-18 | 2018-19 | CAGR |
|------------|---------|---------|---------|---------|---------|---------|---------|---------|---------|--------|
| Paddy | 1000 | 1080 | 1250 | 1310 | 1360 | 1410 | 1470 | 1550 | 1750 | 7.25% |
| Wheat | 1120 | 1285 | 1350 | 1400 | 1450 | 1525 | 1625 | 1735 | 1840 | 6.40% |
| Maize | 880 | 980 | 1175 | 1310 | 1310 | 1325 | 1365 | 1425 | 1700 | 8.58% |
| Cotton | 2500 | 2800 | 3600 | 3700 | 3750 | 3800 | 3860 | 4020 | 5150 | 9.45% |
| Sugarcane* | 139.12 | 145 | 170 | 210 | 220 | 230 | 230 | 255 | 275 | 8.89% |
| Gram | 2100 | 2800 | 3000 | 3100 | 3175 | 3500 | 4000 | 4400 | 4620 | 10.36% |
| Bajra | 880 | 980 | 1175 | 1250 | 1250 | 1275 | 1330 | 1425 | 1950 | 10.46% |

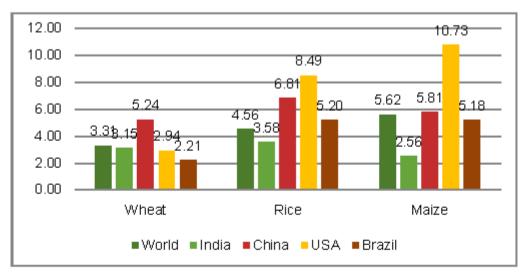


Exhibit 25 - Yield (MT per hectare) - CY14

(Source: International Fertiliser Association (IFA), FAOSTAT, ICRA Research)

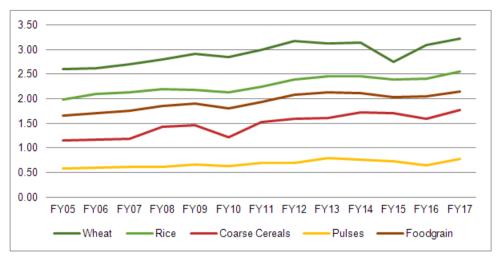


Exhibit 26 - Movement in Yields - MT per hectare

(Source: Directorate of Economics and Statistics, Department of Agriculture and Cooperation, ICRA Research)

Per Capita Consumption: Wheat has been the most consumed cereal in India with a per capita consumption of 70.1 kg/annum in 2017 followed by rice (69.3 kg/annum). The per capita consumption of coarse cereals has witnessed an improvement over the last few years while per capita consumption of pulses has remained relatively stable. In the case of fruits, vegetables, milk, egg, meat, per capita consumption has witnessed an increase due to a changing pattern in the demand of the households for high value items with increasing income levels.

Outlook on Indian food consumption and production: With acreage at similar levels, production of foodgrains is expected to grow to ~305 million tonnes by 2023. Rice will be the major contributor to the growth with production levels of 124 million tones anticipated by 2023 and will be followed by wheat (112 million tonnes), coarse grain (46 million tonnes) and pulses (23 million tonnes). Per capita cereal food consumption is expected to rise to 164 kg/person by 2023. Production growth over the period will be encouraged by rise in MSPs for rice and wheat which have witnessed a robust increase in the past and is expected to be increased in similar lines. According to the report, cereal consumption is anticipated to grow, but greater consumption of milk and milk products, pulses, fruits, vegetables and vegetable oil will contribute to the improved intake of food nutrients. Further, owing to limited land availability, higher production is expected to be achieved through improvement in yields. (Source: OECD FAO Agriculture Outlook)

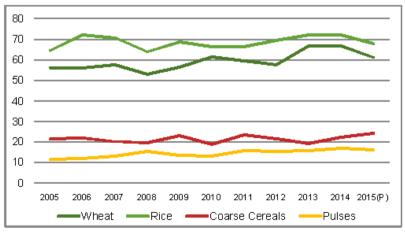


Exhibit 27 - Per Capita Consumption (Kg per year)

(Source: Directorate of Economics and Statistics, Department of Agriculture and Cooperation, ICRA Research)

Low yield, dependency on monsoon and modest soil healthy necessitate higher usage of fertilizers for the Indian Agriculture Industry:

- Although India has the largest area of arable and permanently cropped land in the world, India ranks third in the world in overall foodgrain production after China and USA. The primary reason behind the same has been the low crop productivity of India as compared to USA, China and other major producers. With fertilizers accounting for at least half of the crop yield, it has a significant importance in the Indian Agriculture and Food Industry.
- Being highly dependent on monsoon, drought or lack of monsoons remains the major issue faced by the Indian Agriculture industry. Uneven distribution of rainfall results in either excess or deficiency of water. Fertilizers help plants to overcome these situations by increasing their capacity to hold more water and improve the rooting depth.
- Growing population would result in higher foodgrain requirement in the future while on the other hand, there is limited scope to increase the gross cultivated area. Hence, the importance of fertilizers is expected to only increase going forward.
- Indian soil is deficient in not only primary nutrients (Nitrogen, Phosphorous and Potassium) but also of secondary nutrients (Sulphur, Calcium and Magnesium) and micro nutrients (Boron, Zinc, Copper and Iron etc.). In terms of soil fertility, Indian soil is moderately fertile w.r.t. phosphate nutrient and highly fertile w.r.t. potassium against low fertility in case of nitrogen nutrient. The proportion of usage of N:P:K nutrients was estimated at 8.0:2.7:1 in FY 2014, which is estimated to have improved to 7.2:2.9:1 extent in FY2016 due to better sales of P&K fertilisers vis-a-vis urea. Further, according to a study conducted by Indian Institute of Soil Science (IISS), soil of as many as 174 districts across 13 states were deficient in secondary nutrients like sulphur and micronutrients like zinc, boron, iron, manganese and copper. Deficiency of nutrients and imbalance usage of fertilizers adversely impact the average yield, which stands low at 2984 kg per hectare in 2014 for India as against world average of 3907 kg per hectare. The same can be corrected by increasing awareness of the farmers for well managed, scheduled applications of NPK fertilizers, which in turn may translate into higher usage of fertilisers in the future.

Government focus on driving farm incomes in the Union budget for FY2020 to aid agri-input sales:

Gol's intent has been to double the farmer's income by the year 2022. In the current Union budget for FY2020, the government announced several initiatives to augment the farmer incomes and also alleviate the agri-stress currently prevalent. The government has also been working to towards structural reforms like issuance and acceptance of soil health cards, improving irrigation facilities etc.

- Income support scheme for farmers positive for agri-input sectors: GoI announced a income support scheme under the Pradhan Mantri Kisan Samman Nidhi Scheme (PM-KISAN) for small and marginal farmers. Every farmer owning less than two hectare of land will receive Rs. 6,000 p.a. of income support in three instalments of Rs. 2000 each during the year. The additional cash inflow for the farmers from PM-KISAN along with other state-run farmer support schemes is expected to aid sales of farm inputs like agrochemicals, seeds, fertilisers etc.
- Budgetary allocation for crop insurance and irrigation scheme aims at structural reforms: GoI enhanced the allocation for the Pradhan Mantri Fasal Bima Yojna (PMFBY) by Rs. 1000 crore taking the total to Rs. 14,000 crore. The scheme aims to provide insurance against crop failure for the farmers. GoI has also been promoting improvement in the irrigation facilities through the Pradhan Mantri Krishi Sinchayi Yojna (PM-KSY) to reduce the reliance on monsoon rains and reduce agro-climatic risks. GoI has allocated Rs. 9,516 crore for the scheme. So far, the scheme has covered 37.49 lakh hectares of land under micro-irrigation projects.
- Interest subvention schemes to reduce interest burden on farmers: GoI announced a 2% p.a. interest subvention scheme for the farmers facing natural calamities. Additionally, another 3% p.a. interest subvention has been offered to such farmers who make timely repayment of their loans. Interest subvention will aid reduction in the interest burden on the farmers and also aid income of farmers with lower outflow.

OVERVIEW OF THE FERTILISER INDUSTRY

Background: Fertilisers are organic and inorganic materials produced through natural or chemical

processes that are added to soil to supply nutrients that are essential for healthy growth and development of plants. Nutrients can be classified into three categories:

| Primary nutrients: Nitrogen (N), Phosphorus (P) and Potassium (K) - Required in high |
|---|
| proportions |
| Secondary nutrients: Calcium, Magnesium and Sulphur – Required in small amounts |
| Micro nutrients: Chlorine, Iron, Manganese, Boron, Selenium, Zinc, Copper, Molybdenum, etc. |
| - Required in trace amounts |

Fertilisers are an important input for the agriculture sector. Amongst the primary nutrients, nitrogen is essential for growth and development, determines the plant's yield and is the main constituent of plant proteins; phosphorus is important for root development, improves water use efficiency and helps resist drought and is useful for ripening of the seed and fruit, while potassium is a regulator of crop nutrients and is responsible for formation of deeper root systems, regulating nitrogen absorption, reducing moisture loss and increasing protein content in plants. The ideal ratio for application of primary nutrients in the Indian soil is estimated to be N:P:K = 4:2:1.

India being an agrarian society with ~14% of GDP and >55% of the population depending on agriculture, the fertiliser industry is highly important in the Indian context. Further, the fertiliser industry plays an important role in catering to the increasing demand of food grains in India with only 2.3% of the world's total land area and ~17.5% of the population. As of CY2014, India was the second largest producer of N and third largest producer of P (Source: FAI). However, despite the same, the country is highly dependent on imports for meeting its fertiliser requirement, as can be seen in the **Exhibit-28**. Except for the western region, all the other regions have higher consumption vis-a-vis capacities, resulting in favourable outlook for existing plants as well as new capacities that would be setup in the country.

The fertiliser industry has grown over the years aided by government policies and demand growth arising from rising agricultural output. The industry has been heavily regulated for decades by the Government of India (GoI) as the products are politically sensitive in nature. The governmental regulations have covered, inter-alia, the farm gate price (FGP), types of fertilisers eligible for subsidy, distribution pattern and the extent of profitability that can be earned by the manufacturers. Nevertheless, the P&K sector was partially decontrolled during 2010, following which the players are able to alter the retail prices of the fertilisers as per their cost structure and market prices, although the GoI continues to monitor the prices of subsidised P&K fertilisers to a large extent.

Urea is the key fertiliser consumed within the nitrogenous fertilisers segment and accounts for almost 55-60% of all fertiliser consumed in India. Phosphatic fertilisers are consumed in the form of complex fertilisers with varying levels of NP [including Di Ammonium Phosphate or (DAP), which is the major phosphatic fertiliser used in India] and NPK and Single Super Phosphate (SSP). Potassic fertilisers mainly comprise of Muriate of Potash (MOP), which is not manufactured in India and is fully imported.

Among the various fertilisers, urea and DAP plants are characterised by high capital intensity, while NPK complexes and SSP plants are relatively less capital intensive. Urea plants are characterised by high value addition as compared to moderate value addition for DAP and low value addition for NPK complexes and SSP fertilisers. Consequently, operating margins also tend to remain on the lower side for the latter and at moderate levels for DAP, while they remain healthy for energy efficient urea plants. Nevertheless, the net margins for urea are weighed down by higher capital-related charges.

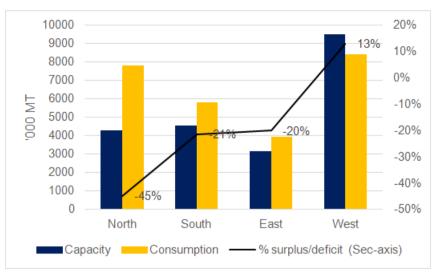


Exhibit 28 – Fertiliser Capacity vs. Consumption (FY2017)

(Source: FAI, ICRA Research)

Key Growth Drivers for the fertilizer demand

- Growth in demand of food grains with increasing population and limited farmland availability: With only 2.3% share in world's total landmass, India has to ensure food security for 17.5% of world population. India has ~190 million hectares of gross cultivated area with limited scope of increasing the same in the future. Hence, improving the yield is critical to meet the growing demand for food-grains for the increasing population and hence, the demand of fertilizers would continue to grow going forward. Besides, other factors like higher meat consumption, increasing demand for more protein-rich diets and fruit and vegetables would further drive fertilizer demand.
- Low productivity would drive the demand for fertilizers: Growing demand for food-grains, limited scope for increasing the cultivated area and low crop yield (as can be seen in the Exhibit-29), provide high potential for increase in the fertiliser consumption going forward. Although the fertiliser consumption (per hectare of arable land & land under permanent crops) which is higher than the world average as well as higher than nations like USA & Indonesia; the productivity is low for some of the major crops. As compared to China, the fertiliser consumption is very low, which may translate into higher usage of fertilisers in the future.

| 6 | Fertiliser Consumption/ hectare of arable land & | Yield | (Kg) per hed | ctare |
|-----------|---|-------|--------------|-------|
| Country | land under permanent crops (Kg) | Paddy | Wheat | Maize |
| World | 115.3 | 4539 | 3289 | 5664 |
| India | 144.0 | 3622 | 3030 | 2752 |
| China | 421.3 | 6749 | 5048 | 5998 |
| USA | 138.8 | 8487 | 2944 | 10733 |
| Brazil | 162.3 | 5201 | 2209 | 5176 |
| Indonesia | 117.5 | 5135 | - | 4954 |

Exhibit 29 – Fertiliser Consumption & Yield Across Countries (Source: IFA, FAOSTAT, ICRA Research)

• Rising MSPs of various crops: As farming is a risky business with the farmer's income dependent on the vagaries of weather and pests, as well as local and international price trends; the MSP mechanism shields

farmers to an extent, from such risks, by guaranteeing a floor price for their produce. Rising MSPs of various crops boost the farmer's income and thus incentivizes the farmers to spend increasing amount on fertilizers and other agri-inputs like seeds, agrochemicals, etc. which in turn would have a positive rub off on companies in these segments.

Improving fertiliser use efficiency would drive the demand for NPK fertilizers: The per hectare consumption of P&K fertilisers in India is low vis-a-vis urea and vis-a-vis other countries due to historical, market and regulatory reasons. Historically, farmers have preferred urea in India due to lack of awareness as well as favourable urea pricing vis-a-vis other fertilisers on account of presence of domestic capacities. Nevertheless, in terms of soil fertility, Indian soil is moderately fertile w.r.t. phosphate nutrient and highly fertile w.r.t. potassium against low fertility in case of nitrogen nutrient. The proportion of usage of N:P:K nutrients improved to 4.3:2:1 in FY2010 from 7:2.7:1 in FY2001 due to a subsidy structure that led to affordable retail prices for P&K fertilisers vis-a-vis urea. However, post the implementation of nutrientbased subsidy in FY2011, the subsidies remain capped and have largely followed a declining trend, while retail price continue to be significantly higher than urea prices. As a result of increase in retail prices the demand for P&K fertilisers has declined. Accordingly, the NPK usage ratio in FY2016 was estimated at 7.2:2.9:1. NPK usage ratio has improved to 6.8:2.7:1 in FY2017 due decline in retail price of P&K fertilisers during the year vis-a-vis urea. Nevertheless, the imbalanced usage of the fertilisers leads to lower average yield per hectare for cereal in India (2984 kg in 2014) vis-a-vis world average (3907 kg) and other countries (China 5886 kg, USA 7638 kg, Indonesia 5096 kg, Brazil 4640 kg). The yield and the soil fertility can be improved with scientific applications of fertilizers.

Overall, India's high dependence on agriculture growth, particularly in terms of yields given land scarcity, to feed a growing population, relatively low per capita consumption of fertilisers and lack of scientific application leading to low yields, increasing awareness amongst farmers, rising MSPs of various crops and increasing proportion of irrigated land would continue to support the growth of the domestic industry, going forward.

Global capacities and production: Overall, the global fertilizer sales in 2017-18 were estimated to be around 187 MMT nutrients, i.e. increase of 0.9% over 2016-17. The fertilizer demand was relatively static in Europe and East Asia, while modest growth prevailed in Latin America and Africa. The demand was subdued in North America, South Asia and West Asia. The demand is expected to grow by 0.9% CAGR 189 MMT in 2018-19 (Source: IFA).

Globally the nitrogenous fertilisers production is widespread due to easy availability of key raw material, natural gas. Consequently, the global N fertilisers industry is less consolidated vis-a-vis the P&K fertilisers industry. India is the second largest producer and consumer of N fertilisers next to China. (Source: FAI)

For phosphate and potash fertilisers, there are only a few large suppliers as rock phosphate and potash mineral reserves are available only in certain regions globally. India is the second largest consumer for phosphorous fertilisers and fourth largest consumer for the potash fertilisers. However, the production is limited for phosphorus fertilisers while there is no established source for potash reserves in India. As a result, India is dependent on imports for meeting its fertiliser requirement. Hence, the bargaining power for the importing nations like India is limited to some extent as these suppliers have historically formed cartels.

Global urea prices have softened in last four years; near to medium term outlook remains subdued: Urea prices are a function of the input energy costs and demand. Urea prices have declined significantly over past four years owing to decline in energy prices and increase in Chinese supplies as coal prices declined significantly. Global urea prices have averaged around \$250/MT for last five years (February 2014-February 2019) against \$341/MT for the five-year period before (Jan 2009-Jan 2014).

China exerts significance influence on the global urea price dynamics as ~44% of the global urea capacity is based out of the country. Majority of the Chinese urea capacity is coal based and with decline in coal price since FY2012, cost of production for Chinese players has declined significantly. As a result, the share of Chinese exports in global urea exports has been on an upward trend since FY2012 rising from 16% of global urea trade in CY2012 to ~29% in CY2015 and downward pressure on urea prices. However with recent crackdown of the Chinese government on polluting units, Chinese exports have declined in CY2018, which has provided some support to international urea prices recently. However, commissioning of capacities in low gas costs regions like U.S, Russia and Middle-East over next two-three years along with India looking at commissioning nearly 7-8 MMT of urea capacities in the next 3-4 years to achieve self

sufficiency in urea production, the exportable surplus in the global markets will increase as urea consumption is expected to grow at a slower pace. Given these factors, ICRA research believes that urea prices will remain in the range of \$240-\$300/MT which would also be a reflection of expected supply increases over medium to long term.

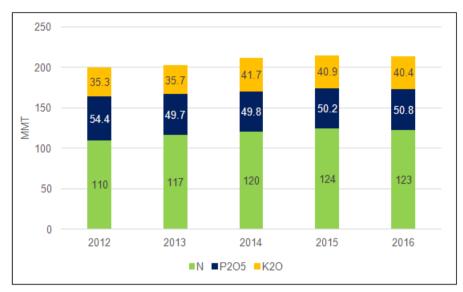


Exhibit 30 – Trends in Fertiliser Production Globally (MMT, On Nutrient Basis)
(Source: FAI, ICRA Research)

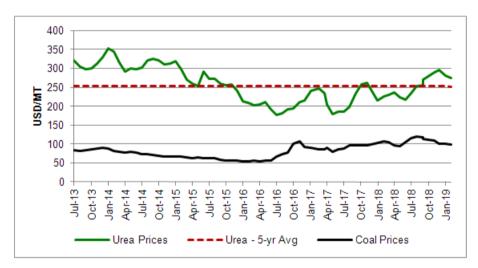


Exhibit 31 - Urea International Price Trends

DAP prices to be driven by Chinese supplies and Indian demand: Global prices have fluctuated significantly during the past decade. Prices had seen downward pressure in FY2014 owing to lower imports by India post implementation of the Nutrient Based Subsidy (NBS) scheme which led to significant increase in the retail price of phosphatic fertilisers vis-a-vis urea and thus leading to lower demand. International DAP prices have remained firm at levels near \$400/MT over the last twelve months. The prices have witnessed upward bias driven by increase in raw material prices and lower global production due to lower operating rates in China, plant shutdowns in the US and slow ramp up of some new capacities. The prices however have started moderating in the YTD CY2019 so far and are expected to moderate given the weak demand for P&K fertilisers in India given the weak monsoon and low reservoir levels in the rabi season. While few capacity additions are planned in CY2019, no further capacity additions have been announced which should help in supporting the phosphatic prices in the medium term.

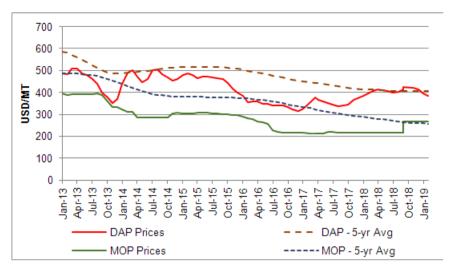


Exhibit 32 - DAP, MOP: International Price Trends

(Source: indexmundi.com, ICRA Research)

MOP prices have declined following collapse of BPC and higher supply vis-a-vis demand: Global sales and prices of potash have fluctuated over the past decade, with sales varying between 50-55 MMT in the last few years. The potash (MOP) supply is strongly concentrated as the mines are concentrated in specific regions - Canada, former CIS (Commonwealth of Independent States, primarily Russia and Belarus), Germany, Israel, Jordan, Chile, etc. Further, the suppliers have made marketing arrangements/cartels to ensure bargaining power. The industry had been largely organised, till 2013, as a duopoly between Belarusian Potash Company (BPC) and Canpotex (Canadian Potash Exporters), who had a market share of ~60-65% of the global production of potash. In July 2013, Uralkali pulled out of BPC, its marketing joint venture with Belaruskali accusing the latter of selling potash outside its marketing agreement. As BPC was the largest supplier in the international market, having a 35% market share in CY2012, the collapse of BPC, along with reduced demand from China and India, led to significantly lower prices of MOP, wherein the prices of MOP fell from US\$ 393/ MT in July 2013 to US\$ 305/ MT in July 2015. Since then potash prices have remained subdued and the Indian contract for the current season is at ~\$290/MT. Going forward, ICRA research expects MOP prices to remain stable in FY2019 and H1 FY2020 given the finalisation of the Chinese and Indian contracts and despite re-opening of the Canadian mines as global producers undertake output cuts. Possible revival of ties between Uralkali and Belaruskali may help in price recovery for MOP; however, any concrete development on this front remains to be seen.

INDIAN FERTILISER SECTOR

High entry barriers due to capital, technical and working capital intensive nature of business and raw material constraints, barring for SSP: Most fertilisers are commodity products which are manufactured or imported based on the specifications of the Fertiliser Control Order (FCO). This leads to low differentiation in terms of product quality. Nevertheless, production of key P&K fertilisers (such as DAP, NP and NPK complexes) is highly capital intensive and technically intensive, although technical and capital intensity in case of SSP production is low. Further, rock phosphate reserves are required for production of phosphoric acid, which, in turn, is used for the production of DAP, while MOP production is dependent on sylvinite ore deposits, Ammonia is also required for the production of DAP and NPK fertilisers, which is imported to a certain extent as domestic ammonia production is limited. On the other hand, MOP produced is also used for production of further NPK products. Besides, the business is highly working capital intensive due to dependence on subsidy and delays in subsidy payment by the GoI. The high capital and technical intensity of these plants lead to significant entry barriers for a new entrant in the industry. Further, establishing a retail network can be difficult for a new entrant due to heavy competition and financial flexibility of the larger, well-entrenched players. Entry barriers are lower for imports, with major factors impacting them being working capital intensity, regulatory issues and marketing. On the contrary, SSP production is largely manufactured domestically on account of low value-addition and low capital and technical intensity.

Regulated nature of industry, although the NPK fertiliser segment has been partially de-regulated post the introduction of nutrient-based subsidy: The fertiliser industry has grown over the years aided by government policies and demand growth arising from the rising agricultural output. Sales of various

fertilisers are subsidised by the GoI to ensure reasonable retail prices for the farmers. The total realisation for the fertilisers comprises of farm gate maximum retail price (MRP) and subsidy. While earlier, the subsidy and MRP was fixed by the GoI depending on the cost of production and / or international prices, the P&K fertiliser segment has been partially de-regulated with the introduction of nutrient-based subsidy (NBS) in FY2011. Under NBS, the GoI derives subsidy rates for N, P and K nutrients based on benchmark price of imported commodities: urea, DAP and MOP respectively. The targeted MRP of the fertiliser is deducted from the benchmark import parity price to calculate the benchmark subsidy. From the benchmark subsidy, the subsidy for the nutrient is extracted from the product subsidy based on the percentage nutrient content in the latter. Following this, the subsidy for each of the NPK fertilisers is decided based on the percentage nutrient content of N, P and K nutrients. Accordingly, the subsidy for each of the products is fixed at the beginning of the year and the manufacturers / importers are free to vary the retail prices depending on their production costs. While it was expected that profitability of P&K players, which remained volatile pre-NBS due to under-recoveries on various fronts, would stabilise, the profitability has continued to remain volatile as agro-climatic issues, excessive imports, fluctuations in international prices of fertilisers and raw materials as well as currency rates leading to forex losses and delays in subsidy receipts have led to volatility in profitability. However, it is expected that profitability should stabilise going forward as the domestic and international industry becomes more adept at handling complexities introduced by NBS. Please refer Annexure 1 for the 'Primer On Subsidy Framework'.

Demand fluctuates depending on monsoon and prices: Overall fertiliser sales have increased at 2% CAGR from 46 MMT in FY2008 to 55 MMT in FY2018. Fertiliser sales witnessed healthy growth in FY2016 rising to 58 MMT owing to expectations of a healthy monsoon after two continuous drought years, however after a weak FY2017, volumes have grown inline with the long-term growth rate of 2% YoY.

Urea: Urea consumption has grown at a CAGR of 2% from 26 MMT in FY2008 to 30.3 MMT in FY2018 while production capacity has increased only by 1% CAGR over the period due to debottlenecking projects undertaken by various players. As a result, a significant supply deficit results in material reliance on imports. Urea imports as % of total consumption has increased from 26% in FY2008 to as high as 27% in FY2015 before declining to 20% in FY2018. The decline in urea imports has been majorly due to increase in the domestic production as a result of implementation of the gas pooling policy in June 2015 along with lower gas prices which has resulted in domestic production remaining competitive against imports. Neem coating of urea has also resulted in higher nutritional efficacy and lower diversion of urea for Non-Agri purposes resulting in lower sales of urea. As a result, urea imports declined from 8.5 MMT in FY2016 to 6.0 MMT in FY2018. There had been lack of fresh investments in the sector barring Matix fertilisers during last decade due to lack of favourable policies. However, with the implementation of gas pooling and other policy measures, ICRA expects 4 urea plants to be commissioned over next 2-3 year period. Chambal's brownfield expansion has been commissioned January 2019 adding 1.34 MMTPA to the domestic urea capacity.

P&K Fertilisers: While the P&K fertiliser industry was subsidised under the cost-plus / import parity price-based frameworks previously, the Government of India (GoI) introduced nutrient-based subsidy (NBS) scheme from April 1, 2010 for various P&K fertilisers, thereby partially deregulating the sector. Accordingly, prices of these fertilisers have remained volatile in recent years as commodity prices and subsidies have fluctuated over the years. With increase in prices due to lower subsidy, difficult agroclimatic scenario in recent years, forex fluctuations and inventory build-up in the market, the performance of the P&K fertilisers industry has fluctuated. Different segments of non-urea fertilisers had witnessed degrowth in FY2013 and FY2014 owing to weak agro climatic conditions, forex fluctuations and inventory build-up in the market. However, in FY2015 and FY2016 non-urea fertiliser sales increased in anticipation of normal monsoon though it declined again in FY2017 owing to high systemic inventory levels at the beginning of the year. Demand for P&K fertilisers has witnessed significant headwinds in YTD FY2019 given the increase in raw material prices and currency depreciation resulting in high retail price coupled with weak monsoon and low reservoir levels in certain key agricultural regions. The import dependence, forex fluctuations, agro-climatic risks and retail price differential of P&K fertilisers vis-a-vis urea continue to pose significant challenges for the industry, given that Indian soil is significantly deficient in these nutrients. However, there exists a significant long-term growth potential for P&K fertilisers in India as application of N nutrient has exceeded P and K nutrients due to lack of awareness and demand-supply related issues.

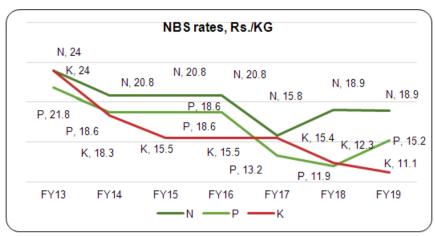


Exhibit 33 - Trends in Subsidy Rates under NBS

(Source: Industry, ICRA Research)

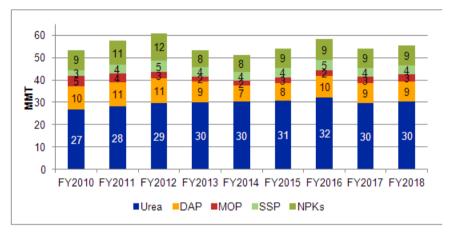


Exhibit 34 - Consumption of Various Fertilisers in India

(Source: DoF, ICRA Research)

| | | 9M FY2019 | 9 | | FY2018 | |
|----------------|------|-------------|-------|------|-------------|-------|
| ММТ | Urea | Non Urea | Total | Urea | Non Urea | Total |
| Uttar Pradesh | 4.6 | 2.7 | 7.3 | 5.9 | 3.0 | 8.9 |
| Maharashtra | 1.6 | 2.7 | 4.3 | 2.4 | 3.9 | 6.2 |
| Madhya Pradesh | 2.0 | 2.3 | 4.3 | 2.4 | 2.3 | 4.8 |
| Punjab | 2.3 | 0.9 | 3.2 | 2.8 | 0.9 | 3.7 |
| Andhra Pradesh | 1.0 | 1.4 | 2.4 | 1.4 | 1.9 | 3.3 |
| Gujarat | 1.6 | 1.0 | 2.6 | 2.2 | 1.5 | 3.7 |
| Karnataka | 1.1 | 1.8 | 2.9 | 1.3 | 2.0 | 3.3 |
| Rajasthan | 1.5 | 1.0 | 2.5 | 1.7 | 1.0 | 2.7 |
| Bihar | 1.4 | 1.1 | 2.5 | 2.0 | 1.3 | 3.3 |
| Telangana | 1.0 | 1.2 | 2.2 | 1.4 | 1.5 | 2.9 |
| Haryana | 1.6 | 0.7 | 2.4 | 2.1 | 0.8 | 2.9 |
| Tamil Nadu | 0.7 | 0.9 | 1.6 | 0.9 | 1.1 | 2.0 |
| Chhattisgarh | 0.5 | 0.5 | 0.9 | 0.7 | 0.6 | 1.3 |
| Odisha | 0.4 | 0.5 | 0.9 | 0.5 | 0.5 | 1.1 |
| Others | 1.7 | 2.1 | 3.9 | 2.6 | 2.8 | 5.3 |
| Total | 23.2 | 20.5 | 43.7 | 30.3 | 25.1 | 55.5 |

Exhibit 35 - State-wise consumption of fertilisers

(Source: DoF, ICRA Research)

Usage of different fertilisers is skewed across geographies; usage of NPK complexes is higher in Southern and Western India: Geography-wise sales remain skewed depending on farmer preferences and knowledge, presence of irrigation facilities, crops sown in the region, etc. For instance, usage of P&K fertilisers (barring DAP) is relatively limited in northern India with farmers preferring urea over other fertilisers. On the other hand, use of NPK complexes in western and southern India is relatively higher compared to northern India. In terms of state-wise consumption pattern, Andhra Pradesh, Telanaga, Tamil Nadu and Maharashtra together constitute 26-28% of the total fertiliser consumed in the country. However, the consumption of P& K fertilisers is higher in these states at 33-35% of the overall consumption of India. The demand in these states are also expected to grow in line with the overall demand trend and expected to be around 3-4%, with urea expected to grow by 1-2% and P&K fertilizers expected to grow by 4-6%.

Highly import dependent industry: The Indian P&K fertilisers industry is highly dependent on imports because of lack of sufficient availability of cost effective raw materials in India. Domestic capacities of DAP and NPK fertilisers are limited, while MOP is entirely imported. India is the largest importer of DAP and one of the largest importers of MOP globally. Further, India also imports significant quantities of rock phosphate as well as phosphoric acid. Given the significant proportion of imports, international prices and currency movements play a major role in determining the end-product prices and profitability for the various fertilisers. Significant volatility in currency leads to weakening of margins for manufacture of DAP using phosphoric acid. Further, bargaining power of the industry with international suppliers is limited, although low off-take by India and China with regard to key raw materials and finished products have manifested in the form of low global demand for these fertilisers / intermediates and led to lower prices. Overall, profitability and returns depend on the ability to control the overall cost of production, which is influenced by import prices, exchange rate fluctuations and conversion efficiency. For example, high prices of phosphoric acid (as during H2 FY2016) had led to import of DAP becoming beneficial compared to manufacturing DAP using imported phosphoric acid, which adversely impacted the Indian DAP producers.

High working capital intensity due to subsidy delays: As a major part of the cost is recovered by way of subsidy from the Government, timely receipt of subsidy from the Government remains critical for the companies for managing their working capital. Due to fiscal pressure, there has been inadequate subsidy budgeting leading to delay in the subsidy payments, more so in the second half of the financial year. This leads to cash flow mismatches for the players, leading to an increase in the working capital borrowings – an increase in gearing levels – and a corresponding increase in interest charges leading to reduction in profitability to that extent.

The subsidy backlog for the industry is expected to be lower at Rs. 300 billion at the end of FY2019 as against Rs 450 billion earlier. Nevertheless, the subsidy backlog remains significant and continues to affect the liquidity profile of the fertiliser industry. With the subsidy budget remaining increased to Rs. 750 billion for FY2020 and the DoF retaining fertiliser subsidy at Rs. 700 billion for FY2019 (RE) against an annual requirement of nearly Rs. 1,005 billion the subsidy backlog is expected to continue in the medium term. ICRA research expects the liquidity profile of the fertiliser industry to remain stretched on-account of the subsidy backlog unless GoI provides for additional subsidy allocation or frequent Special Banking Arrangements (SBA) to reduce interest outgo for the industry.

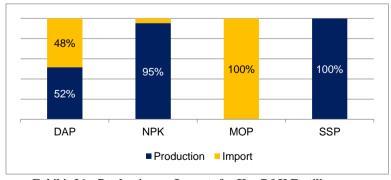


Exhibit 36 – Production vs. Imports for Key P&K Fertilisers (Source: FAI, Industry, ICRA Research)

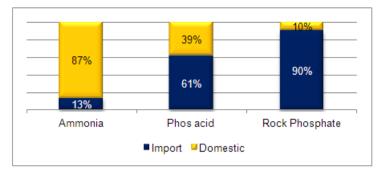


Exhibit 37 – Production vs. Imports for Key P&K Raw Materials (Source: FAI, Industry, ICRA Research)

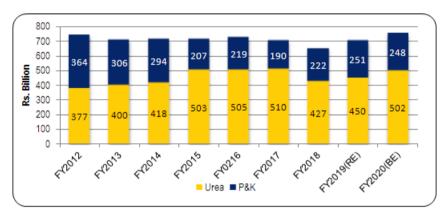


Exhibit 38 – Trends in Subsidy Payments for Fertiliser Sector
(Source: DoF. ICRA Research)

Direct Benefit Transfer (DBT) implemented for fertiliser sector: In order to have more targeted delivery of subsidies GoI has operationalised DBT for purchase of LPG, kerosene and fertilisers. GoI had conducted a pilot introduction of DBT in 16 districts across India in FY2017 and the nationwide roll-out was completed by March 2018. The DBT implemented in fertiliser sector is different from LPG i.e. the subsidy is still paid to the industry while farmer will continue to pay the subsidised price. The implementation in this format will enable GoI to capture the data related to land holdings and purchase pattern of the farmers and help in transitioning the DBT regime to true DBT as exists for LPG at a later stage. The implementation of DBT in present form has impacted the working capital cycle of the fertiliser manufacturers as the point of realisation of subsidy has now moved from dispatch of fertiliser from the manufacturing unit to actual sale of the fertiliser to farmer. GoI is making efforts to clear the dues of the industry within a week or two of the sale being recorded. Though there have been some teething issues with the implementation of the DBT, the same is being resolved by the GoI and the industry . ICRA expects the system to stabilise after initial hiccups and over the long-term transition into a true form of DBT with farmers being paid the subsidy instead of routing through the industry.

High competition in the domestic industry due to presence of importers: While domestic production is limited, competition in the industry remains high due to the presence of importers. Most of the larger players, including importers, have well-entrenched dealer networks, developed brands and implemented farmer relationship initiatives over the years. Some of the urea players also import P&K fertilisers along with other agri-inputs such as seeds, pesticides, etc. to offer the whole basket of fertilisers. Hence competition in the industry remains high.

While cooperatives have traditionally been the major players in the domestic fertiliser industry, private players have also increased their market shares over the past decade, being attracted by relatively stable and regulated nature of profits in the industry. Players such as Chambal Fertilisers & Chemicals Ltd. (CFCL), Nagarjuna Fertilisers & Chemicals Ltd. (NFCL – which also trades in pool urea), Indo Gulf Fertilisers (a division of Grasim Industries Limited). have been able to increase their presence in the industry on the back of energy efficient plants and increasing market presence. Besides, since import of urea is canalised, Indian Potash Ltd. (IPL), which is one of the three government agencies engaged in the import of urea and which

trades in pool urea, has also been able to maintain a healthy market share due to increasing reliance on imports to meet domestic demand.

Despite DAP and NPK complexes being a highly import dependent segment, domestic manufacturers constitute significant market share: The domestic P&K fertiliser industry has the presence of a few large DAP / NPK producers such as Coromandel International Ltd. (CIL), Paradeep Phosphates Ltd., Gujarat State Fertilisers & Chemicals Ltd., Zuari Agro Chemicals Ltd., Mangalore Chemicals & Fertilisers Ltd., etc. There are 11 DAP / NP / NPK and 8 other NP / NPK complexes manufacturers in India, with total capacities of ~15.3MMT. Besides, there are 105 SSP plants in India, apart from 137 smaller manufacturers of granulated fertilisers. Many other players (including other fertiliser sector players such as urea manufacturers) import DAP, MOP and NPK complexes in significant quantities to provide an entire basket of products to the customers under their own brands.

The presence of importers and small NPK / SSP manufacturers has led to high competition in the industry. Also, given that international prices of DAP and phosphoric acid / rock phosphate move in tandem with each other and there have been instances of inadequate availability of raw material for the domestic industry due to lack of agreement on prices with international suppliers, domestic production is sometimes impacted, which results in an increase in imports in certain years. Nevertheless, players who dominate the market include largely producers as they import finished fertilisers as well to maintain market share, with IPL and CFCL being the only entities whose market share is entirely constituted by trading of these products.

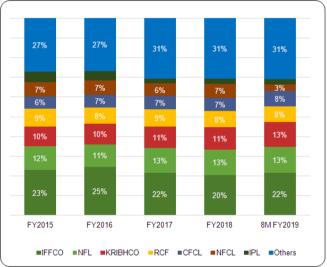


Exhibit 39 –Market Shares of Leading Urea Players (Sales of >1 MMT in 8M FY2019)

(Source: DoF, Industry, ICRA Analysis)

IFFCO being the largest manufacturer of phosphatic fertilisers in the country, has been able to garner around 20%-22% market share with Coromandel international Limited (CIL) holding the second highest market share at 16% in 7M FY2019. Despite the P&K industry being highly import dependent to meet its raw material needs, domestic manufacturers like IFFCO, CIL and Paradeep Phosphate Limited (PPL) have been able to corner significant market share. These manufacturers also undertake import of finished fertilisers to maintain their market share as well. Several urea manufacturers like CFCL, NFL etc. also engage in trading of DAP and NPK fertilisers, with their entire market share consisting of traded fertilisers, to offer a complete basket of fertilisers to the farmers.

MOP imports concentrated with IPL: Fertiliser trading behemoth IPL is the leading trader of MOP by a huge margin, constituting ~63% of the market share in 7M FY2019. Apart from IPL, ZACL and CFCL are the other major traders of MOP.

Currency volatility adversely affects the performance of the fertiliser traders: The fertiliser manufacturers also trade in variety of fertilisers and other value-added segments such as seeds, pesticides, etc., so that they can offer a basket of products to the farmers and utilise their vast network to advantage of the demand supply gap in fertilisers in the domestic market. The fertilisers are imported and sold through their existing distribution network. Trading and imports continue to meet a significant portion of domestic demand as domestic capacities remain insufficient to meet the demand. Nevertheless, trading is expected to meet a reasonable proportion of domestic demand going forward as domestic capacities are not sufficient. Trading

operations are vulnerable to foreign exchange fluctuations and as was witnessed in FY2013, currency fluctuations led to significant losses for importers. However, post FY2013, most traders have adopted prudent hedging strategies to mitigate the risk of foreign currency fluctuations. Going forward, the profitability of the importer-traders would depend on the ability of the companies to manage the forex fluctuations effectively. In this regard, the pricing flexibility to pass on the prices of the P&K fertilisers to the farmers based on IPP prices mitigates the risk to some extent.

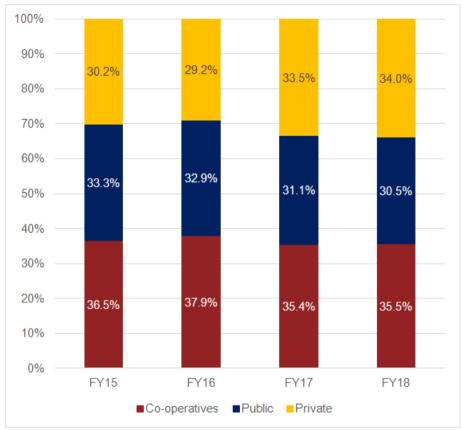


Exhibit 40 - Sector-wise Market Shares in the Domestic Urea Industry

(Source: DoF, Industry, ICRA Analysis)

SSP: Moderate capacity utilisation for the SSP industry: SSP is the oldest chemical fertiliser manufactured in India and meets around 10% of total P₂O₅ requirement of the country. SSP is a low priced (MRP around Rs 7600/tonne) and multi nutrient fertiliser, as it contains P₂O₅ as primary nutrient, while sulphur & calcium as secondary nutrient, along with micro nutrients such as magnesium, zinc, boron, manganese, copper etc. The requirement of SSP is higher in case of oilseeds, pulses, sugarcane, fruits and vegetables, tea, which require higher amount of phosphorous and sulphur nutrients.

SSP is produced by 105 manufacturing plants in the country with an installed capacity of 11.3 MMT. SSP production is entirely domestically concentrated; however, most of these players are small in size and are unable to enjoy economies of scale. The capacity utilisation has been low, at 36% in FY2018. Of the total SSP production of 4.3 MMT in FY2018, about 70-72% was produced in the western region, which is also the largest consumer – accounting for 60-62% of the consumption. Punjab, Orissa, Gujarat and West Bengal are reported to have high sulphur deficiency.

Introduction of NBS has been positive for the SSP industry at large: The pricing and subsidy policies for SSP have witnessed various changes in the past. Since April 1, 2010, GoI announced the implementation of nutrient based subsidy policy for P&K fertilisers, which benefitted the manufacturers of SSP significantly as historically (i.e. prior to FY10), there was higher subsidy for 'P' in case of DAP as compared to SSP, which has not been encouraging for the SSP industry. Due to higher subsidy and contribution levels under NBS, SSP has seen high interest by the existing smaller manufacturers as well as larger non-SSP phosphatic fertiliser. With this, the per-nutrient subsidy across DAP/NPK and SSP was equalised resulting in higher profitability for SSP. Also, the share of SSP in the overall 'P' consumption is expected to go up. In the

initial phase, SSP industry in fact lowered their MRP, in order to gain higher market share, which they were successful in, at the same time improving their profitability due to higher subsidy.

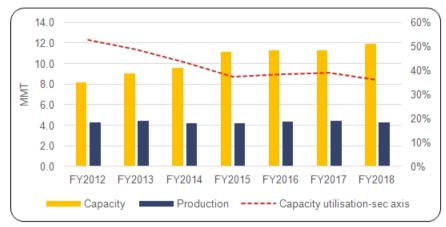


Exhibit 41 – SSP Capacity, Production & Capacity Utilisation

(Source: FAI, ICRA Research)

Significant capacity expansions in SSP segment looking at favourable demand potential: Several large fertilizer manufacturers have setup SSP plants leading to significant capacity additions. These include the likes of Zuari Agrochemicals, Coromandel International Limited etc. wherein companies were looking at enhancing their phosphate product offerings utilizing their vast distribution network. Till recently, SSP being produced by smaller manufacturers had a smaller market presence and visibility. However, the entry of large players should increase the market size for the product, which should help all the players in general. There is moderate risk of overcapacity over the medium term, despite strong expected growth in demand. Nevertheless, though surplus capacity (40-50% of total capacity) in the near term appear high, in 'P' equivalent terms the surplus as of % of P capacity in India is likely to remain less than 10%. Further, the projected surplus capacity could easily help in substituting DAP imports which stood at 4.3 MMT in FY2018. Phosphate content of 1 million tonne of DAP can be replaced by 3 million tonnes of SSP, thus highlighting high absorption capacity for SSP surplus. Currently retail price for DAP stands at ~Rs 29,000/MT whereas the MRP of SSP is ~Rs 7,700/MT. Considering Phosphate equivalent terms the MRP of SSP works out to be Rs 22,800/MT. While DAP does have 18% nitrogen the same is needed by the plant at 1.5-2 months after germination, whereas, Phosphate and Sulphur are required prior to sowing. Additionally, sulphur is critical for oil seed crops as it increases the oil content of oil seeds.

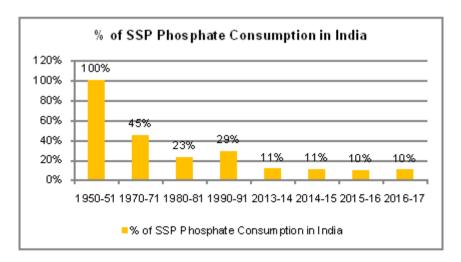


Exhibit 42 – % of SSP in Phosphate Consumption in India (Source: FAI, ICRA Research)

Ability of SSP to establish higher share in overall 'P' consumption in India supported by global evidence as well as India's own history: SSP has a high proportion in overall phosphate consumption worldwide

(13.5%) particularly in the two largest phosphate consuming countries of China and Brazil (~30% vs 10% in India). Also, when analyzing the impact of SSP proportion, it is found that the yield per hectare for key consuming crops in SSP dominant countries is higher. There is historical precedence of SSP accounting for in excess of 20% share in India's own phosphate consumption in the 1980's and 1990's. As a result, SSP has significant potential in gaining higher share of phosphate demand through substitution of imported DAP and NPK over the medium to long term.

Future trends & outlook: The performance of the fertiliser industry has moderated in YTD FY2019 owing to weak monsoons in certain pockets of the country and low reservoir levels which resulted in weak sowing during rabi season and negative impact on the fertiliser sales. The overall fertiliser sales volumes are expected to witness a growth of 1%-3% in FY2019. ICRA Research expects the demand for the fertilizers to grow by 3-4% over the next few years, with urea volumes expected to grow at modest 1-2% from 30.1 MMT in FY2018 to 31.2-31.9 MMT in FY2021, while the P&K fertilizers expected to grow by 2-3% from 25.1 MMT in FY2018 to 26.6-27.4 MMT in FY2021(including SSP and MOP demand).

| Sales Volumes (MT) | FY20178(Actuals) | FY2021 (Projected) |
|--------------------|------------------|-----------------------|
| Urea | 30.3 | 31.2-31.9 |
| Non-Urea | 25.1 | 26.6-27.4 |
| Total | 55.3 | 57.8-59.3 |

Exhibit 43 - Expected Demand for Fertilisers in FY2021

The demand would be driven by increasing demand for food-grains to feed a growing population and India's high dependence on agriculture growth. Also increasing proportion of irrigated land and rising MSPs of various crops would provide further support to the demand, going forward. While demand is expected to witness modest growth, capacity additions in urea to the tune of ~5 MMT over next 3-5 years would reduce dependence on imports for urea. In non-urea segment capacity additions of ~1.2-1.5 MMT are planned in next 3-5 years which should lead to lower reliance on imports. While import dependence is expected to decline going forward, in non-urea segment import dependence would still be at meaningful levels. The industry would continue to benefit from the moderate international fertiliser environment with subdued energy price environment which would keep the cost of production lower, although volatile currency may negate the impact to some extent.

STRENGTHS

- Large market for the fertilisers; further aided by favourable demand-supply mismatch
- Strategically important sector for the GoI
- High entry barriers due to capital, technical and working capital intensive nature of business
- Healthy operating efficiency for most of the plants

WEAKNESSES

- Dependence on imports for key raw materials and finished products; increases the vulnerability of industry to international prices and currency movements
- Highly regulated sector; significant portion of the revenues earned by way of subsidy from GoI
- Limited pricing flexibility
- · Demand vulnerable to agro climatic risks
- · High competition

OPPORTUNITIES

- Steady long-term demand prospects for both urea and non-urea fertilisers
- Growth in demand of food grains with limited farmland availability would aid demand in the long term
- Low per hectare consumption and low yield to spur consumption
- Direct Benefit Transfer (DBT) of subsidy to farmers would significantly reduce the working capital requirements for the sector

THREATS

- Increasing imports with surplus capacity in China for major fertilisers
- New plants coming up in low-energy cost nations; would lead to subdued price environment for the fertilisers
- Enhanced need of innovation to survive in environment with rising competitive intensity

OVERVIEW OF THE CROP PROTECTION INDUSTRY

Background: Pesticides and agro-chemicals (PAC), also called crop protection products, are an important

input for the agriculture sector and are used to improve crop performance. PAC product is any substance or mixture of substances intended for preventing, destroying, repelling, or mitigating any pest. Pesticides are referred according to the type of pest they control. PAC products primarily include:

- Insecticides: Act against insects which feed on crops, leaves, roots and other parts of plants. Provide protection by killing insects or preventing their attack. Help in controlling pest population below a desired threshold level.
- ➤ Herbicides/Weedicides: Act against weeds / unwanted plants.
- Fungicides: Act against bacteria, fungi, virus and mycoplasma which cause various diseases in plants. Protectants prevent or inhibit fungal growth, while eradicants kill the pests on application.
- ➤ Bio-pesticides: Derived from natural entities (plants, animals, bacteria, certain minerals, etc.). Eco-friendly, easy to use and require lower dosage vis-a-vis chemical pesticides.
- ➤ Others (Miticides, nematocides, rodenticides, plant growth regulators etc.): Fumigants and rodenticides protect crops from pest attacks during crop storage. Plant growth regulators regulate plant growth process and are usually used in cotton, rice and fruits.
 - PAC products can also be classified into generic (non-patented) and specialty (patented) products. The manufacturing of pesticides involves two stages:
- 1. Manufacture of the basic ingredient called 'technical'. Technical grade refers to the material containing the active ingredient, without any additives. They are not used directly, but are used to prepare various types of formulations.
- 2. Mixing of technical(s) with other solvents / additives to develop the pesticide as per specific requirement, called 'formulation'. Formulations contain technical grade active ingredient(s) and formulant(s) in a form that optimises biological efficiency and convenience at the same time, while minimising environmental hazards. Formulants are any substance other than an active ingredient, intentionally added to a pest control product to improve its physical characteristics (e.g. spray-ability, solubility, spreadability, stability).

Global market is an oligopoly; emerging markets expected to post strong growth globally in the PAC industry: The global crop protection industry is an oligopoly with the world's six largest agrochemical manufacturers comprising ~75% of the global market. These companies include Bayer AG (Germany), Syngenta AG (Switzerland), BASF SE (Germany), Dow AgroSciences LLC, The Monsanto Company and E.I. du Pont de Nemours and Company (DuPont) (all USA). In CY2017, the global crop protection industry dipped majorly on account of a drop in pest incidence in major crop producing markets in the world. Further, high systemic inventory levels also impacted overall pesticide sales in 2017. Globally, Germany, France, US, China and Belgium are the largest exporters of PAC products, while Brazil, Canada, UK, Italy and Spain are the major importers. Latin America, Europe and Asia account for more than 75% of the global market size and have been reporting consistent growth y-o-y. Asia Pacific and Latin America are the biggest markets for crop protection chemicals, followed by North America and Europe. The leading players are trying the consolidated way involving conventional chemical treatment, bio-pesticides, seed treatment and agricultural biotechnology. They are investing to bridge gaps in their portfolios and/or buying into other companies to make up for what they lack; this explains Bayer's bid for Monsanto and ChemChina's bid for Syngenta.

While the large and established markets of North America and Western Europe are expected to post below-average growth, above average growth in agricultural output is expected to be seen in developing countries such as China, India, Brazil and Argentina, where pesticide usage is now becoming more common. The emerging agricultural powerhouse of Central and Southern America, particularly Brazil, as well as pesticide markets of Africa and Middle East are also expected to register strong growth. However, efforts to replace environmentally damaging products with benign alternatives lead to an ever-evolving spectrum of active ingredients, which will lead to drastic reductions and bans on the use of some products which were widely used earlier. This will thereby lead to a growth of these alternative products.

Growth in revenues is expected to be higher than volume due to increasing cost of pesticides. Development and registration of a pesticide active ingredient is one of the biggest components of cost for a pesticide

company. Presently, the cost of innovation and registration of an active ingredient is as high as ~US\$ 200 million. Companies spend extensively on the research and development of new chemicals and improving the performance of existing ones.

Essential for crop protection and food security: Global population is expected to rise to 9.3 billion by 2050, which will require an increase in global food production by 70% to meet demand (Source: FICCI). Globally, up to 40% of crop output is lost due to attacks by pests, weeds, diseases, etc. PAC products protect crops from losses on this account. Besides, the PAC industry also supplies value-added products such as bio-pesticides and growth promoting chemicals, which can help increase crop productivity. Use of crop protection chemicals can increase crop productivity up to 50%. Thus, PAC products are essential to ensure crop protection and food security.

INDIAN CROP PROTECTION INDUSTRY

Important industry in the Indian context: India being an agrarian society with ~14% of GDP and >55% of the population depending on agriculture, the PAC industry is highly important in the Indian context. Further, the PAC industry plays an important role in catering to the increasing demand of food grains in India with only 2.3% of the world's total land area and 18% of the population. The use of pesticides in India began in 1948 when DDT was imported for malaria control and benzene hexachloride (BHC) for locust control. India started pesticide production with manufacturing plant for DDT and BHC in 1952. Thereafter, Hindustan Insecticides Ltd. set up two units to manufacture DDT. In 1969, Union Carbide set up a small plant—Union Carbide India Ltd. or UCIL—in Bhopal to formulate pesticides. It continued pesticide production till the 1984 Bhopal disaster. The Indian pesticides and agrochemicals (PAC) industry has evolved as a leading player in the global PAC industry with a significant share of revenues coming from exports. Several factors have contributed to the emergence of the industry: importance of crop protection products on domestic agriculture sector due to large market, technical expertise, cheap labour costs, presence of companies having significant scale of operations and registrations in different geographies due to quality products, fiscal benefits for manufacture of agrochemicals provided by various states.

High growth witnessed in recent years, driven by growth in domestic volumes and exports: The global crop protection chemicals market is projected to reach ~USD 70 billion by CY2019 from ~USD 57 billion in CY14 – a CAGR of 4.2%. India is currently the fourth largest manufacturer of pesticides in the world, behind USA, Japan and China.

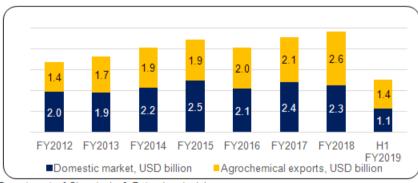


Exhibit 46 - Indian agrochemical industry size, USD billion

(Source: Department of Chemicals & Petrochemicals)

The size of the Indian crop protection industry is estimated to be around USD 4.9 billion (~Rs. 330 billion) as of FY2018. The industry has grown at a CAGR of 8-9% over the last 5 years, driven in a major part by exports. India has the advantages of being a low cost manufacturing hub with technical competence and manpower availability for producing quality agrochemical products, which has led to a substantial increase in exports over the past few years, majorly to USA, European and African countries. Exports currently contribute ~50% of the revenues. The PAC industry is expected to grow by 7-9% p.a till FY2021 with domestic demand growing at 5-6% p.a. and export demand growing at 8-10% p.a. India's high dependence on agriculture growth, particularly in terms of yields given land scarcity, to feed a growing population, low consumption of pesticides leading to substantial crop losses, increase in awareness amongst farmers, rising MSPs of various crops, increase in proportion of irrigated land and decreasing availability of cheap farm labour have supported the growth of the domestic industry. Further, ability to produce quality

agrochemicals, primarily generics, at low cost has led to a substantial rise in exports over the past few years.

High competitive pressures, although growth prospects lead to players being able to co-exist: Indian players can broadly be divided into two categories (i) Generic manufacturers (ii) Specialty product manufacturers. Generics are commodity products and hence, competition is intense with most players present in the segment. Margins remain low in generics manufacturing and brand strength plays an important part in protecting the profitability in this segment. On the other hand, specialty product manufacturers have a tie-up with overseas technical manufacturers, mostly MNCs, and hence the product is exclusively sold by these companies during the patent period. These companies face lesser competitive intensity and hence, profitability is protected to that extent.

Pesticide manufacturing in the country is de-licensed and foreign investment of up to 100% is allowed in the sector. Most Indian companies manufacture and market generic and off-patent pesticides, which comprise ~80% of the Indian market, while MNCs focus on high-end specialty products.

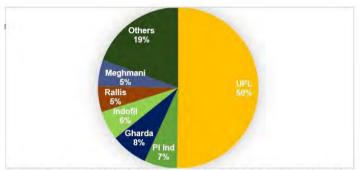


Exhibit 47 – Revenue Share of top 19 Indian companies in agrochemicals Industry for FY2018-Rs. 350 billion consolidated market size

(Source: Ace Faulty, ICRA Research)

Key domestic players include UPL Ltd., Excel Crop Care Limited, Rallis India Limited, PI Industries Ltd., Indofil Industries Ltd., Meghmani Organics Ltd., Insecticides (India) Ltd., Crystal Crop Protection Pvt. Ltd., etc., while MNCs include Syngenta India Ltd., Bayer CropScience Ltd. and Monsanto India Ltd. UPL is the largest exporter of pesticides in India, while Bayer Cropscience Ltd. and Syngenta India Ltd. are the market leaders in the domestic market. The onset of the product patent regime in 2005 has led to relatively better prospects for MNCs in the business. Further, with significant worth of patents expiring in the coming few years, many international companies are expected to forge alliances with the Indian generic players.

The performance of the Indian agrochemical industry has remained stable in FY2018 and FY2017 after two consecutive weak monsoons in FY2015 and FY2016 in India. Despite weakness in the international agrochemical markets driven by sustained low crop prices Indian agrochemical industry has been witnessing healthy growth. The recent improvement in performance has been driven by rising exports from India as the country has developed and positioned itself as a reliable source of generic agrochemicals and low cost but strong R&D capabilities. Those companies having strong cash flows and credit metrics are increasingly pursuing inorganic investments, majority of which are either targeted towards entering new markets or adding technical capabilities (in high entry barrier segments) or diversification into branded / specialty segment.

| | Exhib | it 48 – Key Agrochemicals Used in India | | | | |
|-------------------------|---|---|--|--|--|--|
| Segment | Key Products | Major Crop Applications | | | | |
| Segment Insecticides | Acephate Manacaticahos Phorate Chloromahos Cysermethin DDVP DDT Malathion Imidechloroid Quinalphos Ethion Inacophos | Cotton, vegetables, rice, cotton, oilseeds, pulses, vegetables, horticulture, fruits, cotton, plantations, etc. | | | | |
| | Dimethoste Eenvalerate Determethon Alphamethon Tempehos Phosphamidon | | | | | |
| Fungicides | Mansezek Gerkendezin Gerten Zirem | Fruit, vegetable, rice, maize, pulses, cotton, nut, field crops, ornamental crops etc. | | | | |
| Herbicides / Weedicides | 2,4-D Givehesate Isepreturen Atrazine Butachler | Rice, wheat, cereals, tea, oilseeds, cotton, etc. | | | | |
| Others | Aluminium Phosphide Zinc Phosphide | Stored cereals, fruits, rice, cotton, sugarcane, vegetables, etc. | | | | |

(Source: Industry, Department of Chemicals & Petrochemicals, ICRA Research)

The Indian plant protection industry is dominated by generic products with more than 80% of molecules being non-patented. This results in very low entry barriers for the industry. Hence, strong distribution network, appropriate pricing, regular portfolio rebalancing by introduction of new molecules, brand recall and dealer margins are some of the key success factors for companies. Plant protection chemicals are manufactured as technical grades and converted into formulations for agricultural use. The Indian Agrochemical value chain comprises of technical grade manufacturers, formulators producing the end products, distributors and end use customers.

Per capita pesticide consumption lowest in the world: India's per capita consumption of pesticides is one of the lowest in the world at ~0.6 kg/hectares in 2016. In order to boost overall agricultural productivity and limit loss to pests and other diseases, overall consumption of agro chemicals is expected to grow at a healthy pace going forward. With increasing awareness, enhanced market penetration, the consumption of pesticides is likely to improve. However, the industry faces several challenges like significant market share of counterfeit, spurious and substandard pesticides (estimated to be as high as 40% of the total pesticide sales in India), low awareness among the farmers, low focus on Research and Development by domestic manufacturers and inefficiencies in the supply chain etc.

Over the last few decades, the number of pests has increased significantly across all major crop categories as shown in *(Exhibit 50)*. Limited or no application of pesticides can impact overall productivity significantly with losses in key crops like rice, sugarcane, groundnut, mustard and pulses at as high as ~90%. Some pests include insects and pathogens in addition to weed. Increasing pest incidence, and high risk of crop loss to the same are expected to keep pushing demand for pesticides in India.

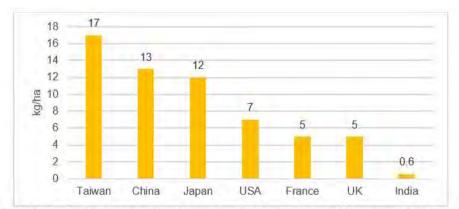


Exhibit 49 – Per capita consumption of pesticides (India vs Other countries) (2016)

(Source: Industry, ICRA Research)

| | 1940 | | At pro | Avoidable losses (%) with | |
|-----------|-------------|---------------|-------------|---------------------------|--------------------|
| | Total Pests | Serious Pests | Total Pests | Serious Pests | usage of pesticide |
| Rice | 35 | 10 | 240 | 17 | 21-51% |
| Wheat | 20 | 2 | 100 | 19 | NA |
| Sugarcane | 28 | 2 | 240 | 43 | 8-23% |
| Groundnut | 10 | 4 | 100 | 12 | 29-42% |
| Mustard | 10 | 4 | 38 | 12 | 35-75% |
| Pulses | 35 | 6 | 250 | 34 | 40-88% |

Exhibit 50 - Increase in pests since 1940 across major crops and the avoidable losses from pesticides uasge

Fragmented industry structure, but moderately concentrated; low value addition, barring specialty chemicals: The domestic crop protection industry is highly fragmented with more than 60 technical grade pesticides being manufactured indigenously by about 125 manufacturers, including almost 60 large and medium scale enterprises (including 10 MNCs), about 800 formulators and more than 145,000 distributors spread all over the country. Nevertheless, the industry is a moderately concentrated with the top ten players controlling ~80% of the market share. The industry has seen mergers and acquisitions with large players buying out the smaller manufacturers.

Most Indian companies manufacture and market generic and off-patent pesticides, which comprise ~80% of the molecules being produced by the domestic industry. On the other hand, MNCs focus on high-end specialty products. Given the low value-added nature of the domestic industry, strong distribution network and brand image act as competitive factors. The industry has moderate entry barriers arising from the fact that it takes several years to develop a formulation, get requisite approvals from the respective regulatory authorities and market the same.

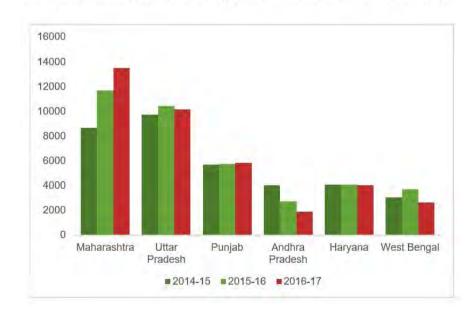


Exhibit 51 - Consumption trend in the top pesticides consuming Indian states (in MT)

Exhibit 52 - Production and Capacity Utilisation Trends of Major Agrochemicals

| In '000 MT | 2014-15 | 2015-16 | 2016-17 |
|----------------------|---------|---------|---------|
| Capacity | | | |
| Mancozab | 69.76 | 71.56 | 71.56 |
| Chlorpyriphos | 34.1 | 34.2 | 36.36 |
| 2,4-D | 22 | 22 | 22 |
| Monocrotophos | 12.84 | 12.24 | 13.18 |
| DDVP | 3.68 | 10.68 | 13.92 |
| Cypermethrin | 14.49 | 15.69 | 15.69 |
| Acephate | 11.86 | 16.58 | 18.25 |
| Profenofos Technical | 12.85 | 14.6 | 14.9 |
| Production | | | |
| Mancozab | 45.3 | 57.82 | 61.4 |
| Chlorpyriphos | 7.52 | 9.54 | 9.88 |
| 2,4-D | 15.44 | 17.9 | 11.62 |
| Monocrotophos | 8.25 | 4.27 | 6.97 |
| DDVP | 4.41 | 5.52 | 6.66 |
| Cypermethrin | 7.78 | 9.26 | 8.59 |
| Acephate | 15.76 | 14.51 | 17.97 |
| Profenofos | 5.01 | 7.18 | 7.64 |

(Source: Department of Chemicals & Petrochemicals

Insecticides dominate consumption in India as opposed to herbicides globally: Domestic consumption of PAC products is dominated by insecticides which form the largest segment of the industry (60% of the total market) and is followed by fungicides, herbicides, biopesticides and others (forming 18%, 16%, 3% and 3% of the total market respectively) (Exhibit 51). This is as opposed to global usage, with herbicides contributing ~44%, fungicides ~27% and insecticides ~22% (Exhibit 52). Herbicides have historically been used on a lower scale in India due to availability of cheap farm labour; however, rising costs of manual labour is increasing the economic viability of herbicides.

Seasonal and working capital intensive nature of business; skewed geographical usage: The demand for pesticides in India is seasonal and cyclical, as it largely depends on agricultural production. Pesticides demand is skewed in favour of kharif crops (May-November) such as cotton and rice. Geography-wise sales also remain skewed depending on presence of irrigation facilities and awareness amongst farmers. Maharashtra, Uttar Pradesh, Punjab and Haryana account for around 50% of the total pesticide consumption in India (Exhibit 49); Andhra Pradesh's contribution has witnessed a decline post the formation of Telangana. West Bengal also features among the top pesticide consuming state followed by Tamil Nadu and Rajasthan. Cotton, paddy, wheat, vegetables and fruits account for >80% of pesticide consumption in India. Cotton itself accounts for ~50% of consumption despite covering only ~4.5-5% of cultivable area.

Formulation manufacturing is not capital intensive and the government's policy of encouraging small-scale sector has resulted in fragmentation and high competition in the segment. On the other hand, technical manufacturing is technology and moderately capital intensive resulting in moderate competition. The industry is highly working capital intensive as companies have to keep high inventory due to seasonality and demand fluctuations based on monsoons and long credit periods provided to farmers.

Vulnerability of profitability to fluctuations in prices of raw materials, which fluctuate with crude oil prices: Chemicals are the major raw material required for the manufacture of technicals. Prices of most chemicals are exposed to cyclicality pressures, which renders profitability of the end-product vulnerable to these pressures as well. Manufacturing of technicals is a moderately capital and technological intensive business. Further, economies of scale play a big role in reducing cost of production and hence, domestically produced technicals have faced tough competition from imported technicals. Most of the domestic formulation manufacturing companies import technicals from international players. This exposes the profit margins of the domestic players to foreign exchange movement. However, some of the large pesticide

companies are backward integrated into technical manufacturing, providing them a degree of self-sufficiency and control on quality.

Highly regulated nature of industry because of hazardous nature of pesticides: The industry is highly regulated by two ministries: a) Department of Chemicals and Petrochemicals under the Ministry of Chemicals and Fertilisers, and b) Ministry of Agriculture. The Department of Chemicals and Petrochemicals is handling the responsibility of planning, development and regulations of the crop protection industry. The Ministry of Agriculture regulates registration, manufacture, sale, transport, export/import, distribution and use of pesticides through the Insecticides Act, 1968 and Insecticides Rules, 1971. All insecticides have to necessarily undergo the registration process with the Central Insecticides Board & Registration Committee (CIB & RC) before they can be made available for use. As on date, 260 products have been registered in India.

Procedure for registration: An application for registration of technical grade molecules can be obtained through:

| Provisional registration under Section 9(3b): This registration is applicable for a new molecule |
|--|
| introduced in India. The registration process takes 1-3 years and is usually granted for a period of two |
| years. |
| Regular registration under Section 9(3): Subject to submission of complete data |
| "Me-Too" registration under Section 9(4): After 9(3) registration of a molecule, any other person can |
| apply for a registration. |

Registering a product in a geography takes 3-5 years globally and costs can range from US\$ 10-15 million. The registration process in India takes 1-3 years. Under the multilateral Trade-Related Aspects of Intellectual Property Rights (TRIPS) agreement, patent is provided for a period of 20 years and data exclusivity is to be provided for a specific period for new innovations. Data exclusivity prevents regulators from using clinical trial data that was used to approve the original product to approve the chemically equivalent generic product of another company. If a generic company wants to replicate and register a product during the period of data exclusivity, it would need to duplicate the expenses and time taken for clinical trials, resulting in increased entry barrier for the product. The GoI is looking to provide data exclusivity for new agrochemical products for a period of five years from three years currently.

The MNCs generally introduce new products, called 'specialty molecules' as opposed to 'generic' agrochemicals in the market through provision of a licence for the exclusive manufacture and / or marketing rights to a domestic player. Once the product is off-patent, generic players can register generic versions of the product and get them registered. However, before the expiry of the patent, other generic players will need to undertake tests and use clinical trial data to get approval for a version of an original product, which is a highly time-consuming and costly process. The major pesticides produced in the country include Mancozeb, Acephate, Monocrotophos, Isoproturon, Cypermethrin, Glyphosate, etc., with some of these chemicals falling under the hazardous category.

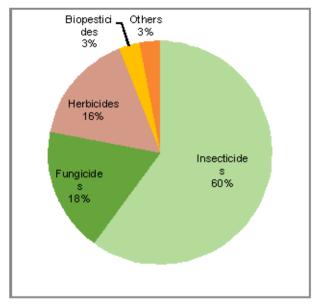


Exhibit 53 – PAC Consumption – India (Source: Industry, ICRA Research)

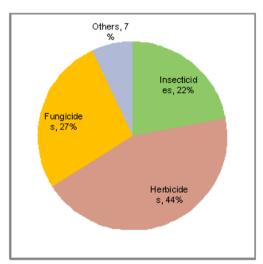


Exhibit 54 – PAC Consumption – Global (Source: Industry, ICRA Research)

Proposed regulation may tone down Chinese imports: India's imports stand close to US\$ 925 million/year in agrochemical technicals, intermediaries, and finished products, out of which around 55% comes from China. Imports from the country grew at a CAGR of 6% from 2007 to 2017. However, the new agrochemical regulation proposals by the Indian government have now put a halt to any further increases in Chinese imports. In response to the Make in India initiative, the DAC&FW of India submitted a bill to the Central Insecticides Board and Registration Committee of India concerning the Make in India for pesticides in January 2017. The committee then amended its registration policy on May 19, 2017, to implement the restrictions on TIM and registrations for import. The proposed changes state that companies will no longer be issued import registrations for products that have a manufacturing registration in India. The bill is yet to be passed. However, once the bill is passed, the imports from China may witness significant moderation depending on whether the regulations are implemented strictly or exceptions are made for certain product categories. Ongoing imports from China may also be hit if some companies importing from the country decide to give up their import registration and continue manufacturing in India. This will mainly apply to some of the newly introduced products in the Indian market—and not for highly generic products.

Centre imposed ban on usage of hazardous agrochemicals, post expert committee recommendation: An expert committee headed by former national professor of the <u>Indian Agricultural Research Institute</u> (IARI), <u>Anupam Varma</u>, was constituted in July 2013 in order to review the usage of 66 pesticides which are banned or restricted in several countries across the world. After taking into account the

recommendations of the said committee, the central government has decided to impose a ban on usage of 18 pesticides in India as they involve risk to humans and animals. The Union agriculture ministry in its draft order dated December 15, 2016, has asked manufacturers, importers and state authorities to completely ban 12 of the identified pesticides from January 1, 2018 and the remaining six from December 31, 2020. Though these pesticides are banned or restricted in other countries, their usage was continued in India. Some of these pesticides are highly toxic to honey bees and birds and even contaminate water bodies, thereby affecting aquatic organisms. Since the ban will come into force beginning early next year, the ministry has instructed current importers and manufacturers to incorporate in the label and leaflet of the product about the danger associated with the use of specific pesticides.

Key growth drivers of crop protection market: The long term prospects for the industry remain buoyant on account of a mix of reasons such as:

- □ Contract manufacturing and export opportunities: Low cost manufacturing as well as low cost manpower having reasonable experience results in cost competitiveness which coupled with seasonal domestic demand, domestic overcapacity, better price realisations in the overseas market along with strong presence in the generic pesticide manufacturing results in strong export potential. India is the thirteenth largest exporter of pesticides in the global market. Exports are expected to grow at a pace of 9% during FY2017-20.
- **Patent Expiry:** Patents of several agrochemical products are set to expire during 2017-2020 (as depicted in *Exhibit 51*), which is expected to generate additional ~USD 3 billion (over Rs. 19,000 crore) opportunity worldwide.
- □ **Growth in herbicides and fungicides:** Increasing shortage of labour leading to rise in labour costs and growth in GM crops are leading to growth in the use of herbicides and fungicides in the domestic market as opposed to insecticides historically.
- Low per capita consumption: Per capita consumption of pesticides in India currently stands at 0.6 kg/hectare as compared to 3 kg/hectare for Europe, 7 kg/hectare for the US, 12/hectare kg for Japan and 13 kg/hectare for China. The same can be attributed to fragmented land holdings, low irrigation levels, low purchasing power of the farmers, lack of awareness among the farmers, limited reach and lower accessibility of the products. In order to increase yield and ensure food security for its enormous population, agrochemicals penetration in India is bound to go up.

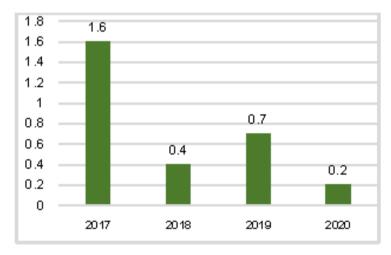


Exhibit 55 – Agrochemicals going off-patent (2017-2020) in USD billion (Source: Industry, ICRA Research)

□ Growth in demand of food grains with limited farmland availability: With only 2.3% share in world's total landmass, India has to ensure food security for 17.5% of world population. India has ~190 million hectares of gross cultivated area with limited scope of increasing the same in the future. This, coupled with low crop productivity of 2 MT/hectare as compared to 6 MT/hectare in USA and world average of 3 MT/hectare, translates to an expected increase in the usage of

pesticides in the future.

- □ Rural infrastructure and increasing irrigation: Production areas are being connected to the market through increasing use of IT and related services. This is also helping generate better awareness amongst farmers. Besides, better irrigation facilities through government programmes such as those promoting micro-irrigation products, formation of Farmer Producer Organisation (FPOs) to counter the difficulties faced due to land fragmentation are also vital.
- Planned expenditure and policies for governance: Structured expenditure in the agriculture segment based on proper planning together with policies for improving for the functioning of the market has been beneficial to the agrochemicals industry.
- Availability of credit facilities: Increasing access and ease of availability of credit facilities to farmers in the rural areas are expected to boost agriculture productivity and use of more pesticides to improve crop yield.

Increasing synergies between agrochemicals and biotechnology: The agrochemical industry is increasingly being shaped by biotechnology, and the two are now seen as synergistic tools that can lead to safer and more sustainable crop care. Till the advent of BT-cotton, the non GM form was widely accepted by the Indian agri sector and accounted for a disproportionately large share of insecticides sprayed. Majority of the insecticide used were older generation products which were used in high dosages and without any discrimination of the pests they attack. The scenario has undergone significant changes and is a pointer to the benefits agri-biotech can bring and the way in which it can shape the agrochemicals industry. The technology has since been embraced for other combinations and the approach is reshaping the structure of the agrochemical, seeds and agri-biotech companies.

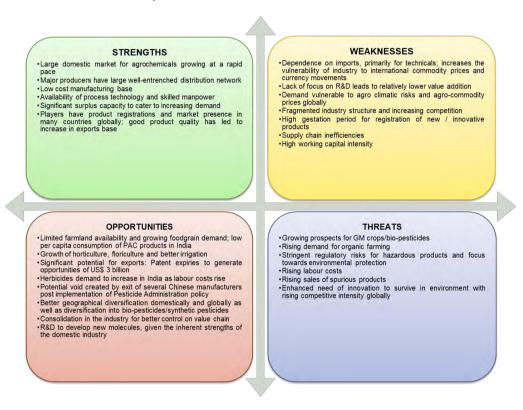
Long-term threat from Genetically Modified (GM) / organic crops and integrated pest management techniques: The markets for chemical pesticides have undergone rapid changes over the last decade. Concerns about the adverse effects of chemical pesticides due to their indiscriminate use is growing. Globally, pesticide use has remained constant or declined. The reduction can be explained partly by changing crop prices, greater efficiency of pesticide use due to improvements in pest management practices and technology, increased adoption of GM crops and integrated pest management (IPM) techniques. IPM emphasises the growth of a healthy crop with the least possible disruption to agro ecosystems and encourages natural pest control mechanisms. IPM was adopted as a national policy in 1995 in India to lower the health impacts of chemical pesticides. In these techniques, the use of chemical pesticides is very limited.

Even if pesticides are used, it is only on a small scale for certain plants with high infestation. While India does not face decline in pesticide use owing to low per capita usage, the risk from GM and biotech crops might lead to decline in the usage of certain chemical pesticides. Since biotech / GM crops were first commercialised in 1996, the segment has consistently witnessed double digit growth globally. In India, the area under BT/GM cotton has increased from negligible in 2002-03 to ~95% of area under cotton now. Nevertheless, new pests keep developing, which may result in new growth opportunities.

Increased resistance of pests to crop protection products: Pesticide resistance may be described as lower susceptibility of a pest population to a PAC product which was previously effective in controlling the pest. This resistance is inherited by the pest offspring, thereby rendering the PAC product less effective or ineffective to eliminate the pest species. It is estimated that globally, more than a 1,000 pest species have evolved resistance to a pesticide. This may render a loss to the industry in terms of revenue as a product becomes ineffective, besides exposing the environment to potentially more hazardous chemicals to eliminate the pests.

Future trends & outlook: ICRA expects the Indian crop protection industry to grow at a CAGR of 8% over the next 3 years, driven largely by exports of generic products. Fundamental factors such as cost competitiveness on the export front aided by rupee depreciation, expected patent expiries in the near to medium term, growing horticulture and floriculture industries, increasing awareness and higher access of finance to the farmers are some of the forces boosting the growth of the crop protection industry. Besides, the focus of the new government on improving agricultural productivity through increased use of indigenously manufactured chemicals should also aid domestic sales growth. Also, change in consumption preferences domestically towards herbicides amongst conventional PAC products and bio-pesticides /

growth products provide further opportunities to the domestic industry. However, lack of focus in R&D, rising sales of spurious products, regulatory risks for hazardous products, supply chain inefficiency, lack of education and awareness among farmers, growth prospects of GM seeds in the longer run and biopesticides with advent of IPM techniques and high gestation period for registration of innovative products may restrict the growth prospects to certain extent. With high competition in the industry, innovation driven companies with strong R&D setup for development of new products are expected to achieve better consolidation in terms of value capture. However, with Indian industry dominated by off patent products, ability of the companies to streamline their distribution networks and build a strong brand presence will act as a competitive advantage. Improvement in capacity utilisation, cost rationalisation initiatives and increase in R&D for development of new products would be helpful for further improvement in return indicators of the domestic industry.



OTHER RELATED PRODUCTS

Seeds: Seed is the basic and most critical input for sustainable agriculture. The response of other agricultural inputs depends on the quality of seeds used to a large extent. The Indian seeds industry can broadly be classified into three segments (i) Open/Self-pollinating certified seeds: Seeds bred through natural processes – i.e. self-pollination or pollination by wind, insects, gardener, etc. to set fruit and produce seeds (ii) Hybrid seeds: Seeds produced by cross-pollinating plants under controlled conditions to get specific characteristics, such as better yield, improved colour, disease / pest resistance, etc. (iii) Genetically Modified (GM) seeds: Seeds produced using gene splicing techniques in which genetic material has been purposely altered through combining DNA of species from different biological kingdoms. Technically, GM seeds fall under the hybrid seed category as many of hybrids today are genetically modified.

The Indian seed market is currently the sixth largest in the world after USA, China, France, Brazil and Canada, accounting for about 4.5% of the global industry and is valued at ~USD 3.6 billion, having grown at a CAGR of 14.8% during FY2009-17. In volume terms, the market has grown at a CAGR of 7.3% to reach 3.8 MMT consumption presently. Although the Indian seed market is one of the largest, it is almost exclusively supplied by locally produced seeds. There are seventeen public sector corporations (both national and state level entities) as well as large number of private entities in the industry, with the public sector seed corporations mostly confining themselves to certified seeds of high volume, low value segment of high yielding varieties of cereals, pulses, and oil seeds with a limited presence in hybrid or GM seeds. On the other hand, private sector seed companies largely focus on the high value, low volume segment of

hybrid and GM seeds mainly cotton, paddy, maize, sunflower and vegetable seeds. The composition of the seed industry, by volume of turnover, is estimated to have reached a ratio of 60:40 between the public and private sectors. More than 80% of the hybrid seed market is controlled by top ten domestic and multinational companies operating in the country. There are multiple entry barriers for new players to enter this industry which include efficient procurement set up, wide distribution set up and proven germplasm for the company (a collection of genetic resources with different traits) to suit the needs of the farmers in different locations. Further, the long time frame required to introduce hybrid variety means the companies need to have significant financial muscle for long drawn process of seed development and certification in order to grow in this market.

In recent years, the seed market, especially the hybrid seed market has grown at a CAGR of ~18-20% with increased seed replacement rate (SRR - percentage of area sown out of total area of crop planted in the season by using seeds (certified / hybrid) other than the farm saved seed). Constraints on procuring additional farmland make it critical for local farmers to use high-quality inputs like hybrid seeds to improve productivity and yield, which in turn opens up opportunities for Indian seed manufacturers and traders. Further, with reduced labour availability, the farmers are increasingly opting for seed replacement instead of using farm saved seeds as it needs labour to keep the seeds separate, process, dry and then store them. With increasing emphasis on raising farm yields and introduction of new traits like resistance of herbicides and drought-resistance, the demand for hybrid seeds is expected to grow in the medium term. The industry witnessed some pressure on profitability in FY2016 and FY2017 has been a mixed bag. Increase in realizations and move towards higher quality seeds has driven the faster growth in value terms. In FY2017, the profitability of several cottonseed producers was boosted by lower royalty payment driven by Government intervention, although the impact was tempered by demonetisation. In FY2018, while increased production and strong demand for seeds in the market supported margin, reduction in prices for seeds in certain segments impacted the margin. With decline in efficacy of BT cottonseeds, GOI has further reduced the prices during cotton season for 2019. Hence, the profitability is expected to witness some moderation during FY2019 due to the reduction in seed prices and increasing input costs. Nonetheless, going forward it is estimated that the Indian seed industry will grow at a healthy rate in the medium term, driven by supporting factors like low yield and pressure on land usage.

Di-Calcium Phosphate (DCP): Feed phosphate is an important ingredient that is combined with basic feed mix to provide essential nutrition to animals and improve their overall growth. It is prepared by the reaction of phosphate with phosphoric acid. These help in improving the rate of weight gain, prevent deficiencies of calcium, enhancing the functioning of immune and nervous systems, and improve feed digestion. A variety of feed phosphates are used in different quantities and concentrations depending upon the type of animal. The three basic types of Phosphorous based animal feed supplements are Dicalcium phosphate (DCP), defluorinated rock phosphates (DFP) or tricalcium phosphate (TCP) and Monocalcium phosphate. DCP or calcium monohydrogen phosphate is the most popular type which is mostly used in feed grade of animals. MCP and DCP account for 90-93% of world feed-grade calcium phosphate usage, while TCP accounts for the remaining 7-10%. The global feed phosphate market is assumed to be valued at ~USD 2-2.5 billion.

DCP is a dibasic calcium phosphate which can be made as fertilizer or animal feed. Fertiliser grade DCP is mainly used in phosphate fertiliser and compound fertilisers as raw material. As it is cheap, it helps in improving the product cost-effectiveness and enhancing market competitiveness. As an animal feed, DCP is mainly used as a dietary supplement in prepared breakfast cereals, dog treats, enriched flour, and noodle products. It is also used as a tablet agent in some pharmaceutical preparations and is used as a feed for poultry. Animal feed grade DCP has two types, namely granular and powder.

Globally, the largest producing regions for animal feed based phosphates are North America, Western Europe and China, while Asia-Pacific and North America are the top two consumers of feed phosphates in the world together accounting for more than 65% of the consumption. Asia-Pacific is estimated to be the fastest growing region in terms of revenue. Growth is particularly high in emerging countries such as China (consumed ~23.5% of the world feed phosphate consumption in 2014), India and Brazil because of rising per capita meat consumption. Also, the growing demand for livestock and healthy breeds of animals has led to the increase in demand over supplementing animals nutritiously in their meals, for good growth and development.

The feed phosphate market is fragmented and competitive, with a large number of players operating at regional and local levels. The key players in the market are The Mosaic Company (U.S.), EuroChem

(Russia), PhosAgro (Russia), Yara International ASA (Norway), and EcoPhos S.A. (Belgium). The Indian feed industry is more than 40 years old and, includes dairy and poultry feed manufacturing. The beef and pork feed industry is limited. The three key types of cattle-feed producers are the home-mixers, dairy cooperatives and private sector manufacturers of compound cattle feed. The Indian compound-cattle feed industry is relatively small but expected to grow at a healthy rate. However, the restraints for the industry are the increasing raw material costs and scarcity of raw materials

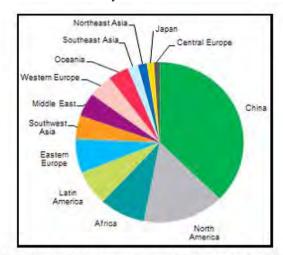


Exhibit 56 – World Consumption of Sulphuric Acid – CY2017 (Source: IHS)

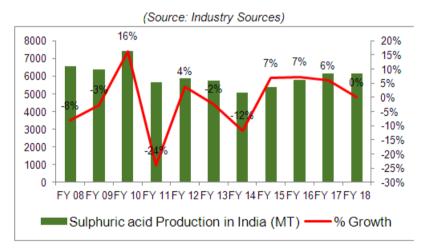


Exhibit 57 – Trends in Sulphuric acid production in India (Source: CMIE. ICRA Research)

The feed phosphate market is growing at a healthy rate and the market is expected to grow in the future due to the increasing demand for meat, pork and poultry around the globe. It is projected to reach US\$ 2.7-2.8 billion by 2024. The driving factors of the global animal feed phosphate market are: rise in global meat consumption, industrialization of pork and poultry industry and focus on continuous development of best breeds of animals. Hence, the manufacturers are focusing on expansion across regions and setting up new plants for increasing production capacity as well as strengthening the product line.

Sulphuric Acid: Sulphuric acid is one of the largest-volume industrial chemicals produced in the world and has large-scale industrial uses. Its major user is the phosphate fertilizer industry. Other important applications are in petroleum refining, steel pickling, rayon & staple fiber, alum, explosives, detergents, plastics and fibers etc. The global production of sulphuric acid stood at 264 million tonnes for CY2016. While 61% of sulphuric acid was sourced from sulphur, smelter acid and pyrites accounted for 30% and 8% respectively (Source: NorFalco investor presentation).

The global sulphuric acid market is estimated to be ~\$ 10.5-12.0 billion. The worldwide market for sulphuric acid witnessed stable growth in the last few years, supported by stable demand from major end-

use industries. The major growth drivers for sulphuric acid demand have been its uses for phosphoric acid, titanium dioxide, hydrofluoric acid, ammonium sulfate production, and for uranium processing and metallurgical applications. Europe is the leading sulphuric acid exporter, while Asia is a market leader in terms of imports. China, the US, India, Russia and Morocco are the top five sulphuric acid manufacturing countries. The global leading players are Mosaic Co, OCP Group, PotashCorp, Vale Limited, Groupe Chimique Tunisien, Codelco, Maaden, Rhodia Inc, Xstrata, Aurubis.

In India, there were about 140 Sulphuric Acid Plants (130 Sulphur based & 10 Smelter Gas based) with Annual Installed Capacity of about 12 Million MT of which 25% of the installed capacity is located at Paradip, Orissa. Many companies produce sulphuric acid, despite relatively low margins, due to steam generated from the process which is used internally for manufacturing other products as well as for captive power generation. The current annual production of Sulphuric Acid is 5.5-6.5 MMT as some of the plants have been closed down due to various reasons. While few captive plants have been closed down due to non-viability of the main plant, viz. Single Super Phosphate etc., merchant plants have closed down due to poor demand.

The global market is expected to grow at a CAGR of 2.7-3.0% over next five years. The fertilizer segment is the largest consumer of sulphuric acid, owing to its usage in production of phosphate fertilizers as raw material. Asia Pacific is expected to grasp major revenue share in sulfuric acid market. This growth is attributed to increasing foreign investments, booming agriculture sector with vast population base, increasing demand for sulfuric acid in various processes of fertilizers and chemical industries in emerging regions such as India and China.

Oleum: Oleum is manufactured through contact process wherein key raw material being concentrated sulphuric acid. Sulphuric acid is also regenerated by diluting part of oleum. Oleum is used for:

- Sulphuric acid regeneration
- As an intermediate for transporting sulphuric acid compounds, typically in rail tankcars, between oil refineries (which produce various sulphur compounds as a byproduct of refining) and industrial consumers
- Explosives manufacturing
- As a strong dehydrating agent, like concentrated sulphuric acid

Di Methyl Sulphate (DMS): Di Methyl Sulphate (DMS) is an important raw material for the dyestuff, pharmaceuticals as bulk drug intermediate and aromatics industry. It is also used in medical laboratories for chemical cleavage of DNA. It is one of the most efficient methylating agents for many organic chemicals. Compared to other methylating agents, it is preferred by the industry because of its low cost and high reactivity. The barriers to entry in the business are relatively high owing to high capital investment, stringent logistic requirements given the hazardous nature of products and requirement of having a diversified product portfolio so as to remain profitable. Hence, the competitive pressures for the players producing DMS are limited. Moreover, the competition from Chinese manufacturers remains limited, as they cater mostly to the domestic manufacturers in China.

Some of the major producers of DMS are Industrial Solvent and Chemicals, Aarti Industries, Dupont, USA and Grillo, Germany. Besides, there are smaller players like KPR Fertilisers who produces DMS using the byproduct from its sulphuric acid plant, along with methanol. The prices for DMS move in line with the raw material prices, i.e. sulphur and methanol, and witnessed a sharp rise in FY2013 and FY2014, before correcting in FY2015. The prices continued to remain stable in FY2017 and in the FY2018, but witnessed some moderation in current fiscal.

For the players producing DMS as API and supplying to the pharma industry, demand is expected to be favourable due to factors such as an increased focus on generics adoption globally, rising number of patent expiries in advanced markets like US and Europe, demand for new bio-generic drugs and constant demand for reduction in manufacturing costs. However, pricing pressures on the pharma sector may pressurize the margins of API producers. In such cases, small players with low bargaining power would likely be impacted more. Hence, high capacity utilisation and cost rationalization initiatives would be critical for improvement in return indicators for such players.

Linear Alkyl Benzene Sulphonic Acid: Linear Alkyl Benzene Sulphonic Acid ("LABSA") is the most commonly used surfactant in production of detergents powders/liquids, emulsifiers and herbicides etc. The

preference for use of LABSA as a surfactant is owing to its low prices against other surfactants and ease of production. The production of LABSA–90% (i.e. LABSA with 90% concentration) is not a technologically intensive process and requires physical mixing of LAB and Sulphuric Acid. Simple production process coupled with relatively low capital intensity, has resulted in a number of small-to-medium scale players having the capacity to produce LABSA–90%. Thus, the margins of LABSA producers remain overall low due to lower value addition and fragmented nature of industry.

Some of the key players manufacturing 90% LABSA are K.P.R Agrochem, Advance Surfactants etc. The prices of LABSA have a close correlation with crude oil prices as Linear alkyl Benzene (LAB), a key raw material is a crude oil derivative. LABSA prices had witnessed significant decline in FY2016 & FY2017 owing to low crude oil prices which resulted in decline in LAB prices. However, LABSA prices recovered during FY2018 owing to imposition of Anti-Dumping duty on import of LAB. Nonetheless, with moderation in crude prices the LABSA prices have witnessed some moderation during H2 FY2019.

For players manufacturing LABSA 90%, the demand prospects remain positive owing to expected growth in detergent market driven by rising disposable income, changing consumer preferences and increasing penetration of washing machines in India. Limited availability of alternative surfactants like Methyl Ester Sulphonate (MES) along with difficulty in formulation and issues with performance will keep LABSA demand intact. Since majority of detergent manufacturers prefer to procure LABSA than undertake inhouse production, the demand is expected to grow in-line with detergent market. Additionally, a large number of unorganised detergent players in India using LABSA 90% provide additional support to the demand for LABSA.

Outlook: Overall, ICRA Research believes that the demand outlook remains favourable for other related products manufactured by the company. Seed market, especially the hybrid seed market is expected to grow at a robust rate driven by increasing emphasis on raising farm yields and introduction of new traits like resistance of herbicides and drought-resistance. Further, regulatory clearances for trials and growth in contract farming are also expected to boost the demand for high quality hybrid seeds. Demand for Sulphuric acid, which is a key raw material for the phosphatic fertiliser industry, is expected to grow at a steady rate in line with the increased demand for the fertilizers in the domestic industry. Robust economic growth in many developing countries has resulted in improvement in per capita income which has resulted in a shift in lifestyle habits and dietary structure from low-protein, starch-based foods to more animal-based protein. Worldwide per capita meat consumption has increased from ~24 kg/ annum during 1960s to ~ 43 Kg/ annum by 2016. As a result, demand for DCP, which is an animal feed, is expected to remain healthy driven by increasing demand for meat, pork and poultry around the globe. DMS, which is key pharma intermediate will experience stable demand with increased focus on generics adoption globally.

INDUSTRY OUTLOOK

Factors which could affect growth of the fertiliser and agrochemicals industry

- Agro-climatic risks: As the share of irrigated area is low in India, most of the regions are dependent on monsoons. Even the irrigated areas are indirectly dependent on monsoon. Thus fertiliser sales get negatively impacted in years when there is drought or deficient rainfall. While urea is protected to some extent due to low retail prices and higher subsidy, the P&K industry is exposed to higher demand risks on account of high retail prices and declining subsidy post the introduction of NBS. Besides, the demand of fertilisers in India is seasonal, as it largely depends on agricultural production and almost the entire off-take is recorded during Kharif and Rabi seasons.
- Dependence on imports for fertilisers makes it vulnerable to commodity prices: India is highly dependent on imports of key raw materials as well as finished products for fertilisers. Among the raw materials, India imports significant quantities of rock phosphate as well as phosphoric acid. In terms of finished products, domestic capacities of DAP and NPK fertilisers are limited, while MOP is entirely imported. With high proportion of imports, international prices and currency movements play a major role in determining the end-product prices and profitability for the various fertilisers. Significant increase in the prices of the key products would lead to increase the domestic prices for the fertilisers which in turn could impact the domestic demand adversely, making it imperative for the farmers to shift to urea, wherein the retail prices are kept low.
- Forex fluctuations: Sharp depreciation of the rupee against the dollar, as seen in the past could lead to

increase the prices of the NPKs and also severely impact the profitability of the importers. This in turn, could impact the growth prospects for the sector.

Moderate threat from Genetically Modified (GM) / organic crops and integrated pest management techniques: Globally pesticide usage has either remained constant or declined due to greater efficiency of pesticides on account of adoption of integrated pest management (IPM) techniques and usage of GM / biotech crops. While India faces lower risk of agrochemical demand decline owing to low per capita usage, moderate demand risk may result in case of particular crops. Nevertheless, new pests keep developing even in case of GM crops, which should arrest the fall in demand for agrochemicals.

Conclusion: Cautious outlook for the near term though long term demand remains favourable: While the overall monsoon was normal during the kharif season, there were several pockets of agriculturally important areas which witnessed significant negative departure from normal rainfall. As a result, these areas witnessed drought like conditions which were accentuated by low reservoir levels and weak North-East monsoon. As a result, the sowing in the current rabi season was lower than same period last year. With significant agri stress developing in key regions of Marathwada, Northern Karnataka and some parts of Gujarat, fertiliser sales are expected to witness tepid growth in FY2019. Over the medium term to long term, the demand outlook for agri-inputs, fertilisers and agrochemicals remains favourable as demand for food-grains is likely to accelerate with higher population and improved prosperity leading to higher food-grain consumption. Constraints on procuring additional farmland would make it critical for the farmers to use high-quality inputs, fertilisers and agrochemicals to improve productivity and yield, which in turn opens up opportunities for Indian manufacturers. Further, increasing MSPs have also made farming somewhat profitable in India with higher spend on quality inputs to maximize returns. These factors would continue to support the growth of the domestic industry, going forward. GoI's announcement to provide income support to farmers in the Union Budget for FY2020 bodes well for the agri-input sector.

A PRIMER ON SUBSIDY FRAMEWORK FOR FERTILISERS

The Indian fertiliser industry sells products to farmers at below their cost of production and is eligible for subsidy from the Government of India (GoI) for notified fertilisers. The total realisation thus comprises of subsidy and farm gate price (Maximum retail price or MRP). However, the decomposition of realisation is different for urea and non-urea fertilisers. Urea farm gate prices are fixed by the GoI, and subsidy varies in line with feed and fuel prices in order to ensure normative fixed return (post tax 12% RoE). On the other hand, in case of non-urea fertilisers (viz. DAP, NPK, MOP), the subsidy is fixed for a particular year and the players are free to fix their own MRP in line with raw material prices.

UREA: The urea units in the country function under New Urea Policy 2015 (NUP 2015) from July 2015 onwards. Under this policy, the urea units are divided into three groups, depending on their energy efficiency levels. The subsidy (above the farm gate price) is linked to the actual retention price (RP) of the units or the group average RP, whichever is lower. RP comprises variable cost, conversion cost, CRC (Capital related cost, i.e. Interest, RoE) and selling expenses. The variable cost component for each unit is based on its pre-set energy consumption norm. Therefore, a unit whose actual energy consumption is lower than its pre-set norm, is able to generate savings and incremental returns. Since the urea units generally suffer under-recoveries on other parameters (due to infrequent revisions etc), energy savings, if any, partially or fully offsets the same (varies for different players) and contributes to a major portion of their profits. Besides ensuring conformance to its own energy norm, it is important for a unit's RP to be equal to or lower than the group average; otherwise, its realisation will be lower than its own RP. Urea units producing beyond 100% are entitled to get their respective variable cost and the uniform per tonne incentive equal to the lowest of the per tonne fixed costs of all domestic urea units, subject to a cap of the import parity price plus weighted average of other incidental charges (transportation / handling charges, etc.), which the GoI incurs on imported urea on its own account.

P&K FERTILISERS: The P&K fertiliser industry has been functioning under the nutrient-based subsidy (NBS) framework since April 2010. NBS is applicable for indigenously manufactured as well as imported DAP, MAP, TSP, MOP, complex fertilisers, SSP and indigenous ammonium sulphate. In the aforesaid fertilisers, primary nutrients nitrogen 'N', phosphate 'P', potash 'K' and secondary nutrient sulphur 'S' are eligible for NBS. Under NBS, a standard level of subsidy per kg of nutrient is provided across all specified non-urea fertilisers. The NBS regime marked a departure from fixed MRP and variable subsidy to fixed subsidy and variable MRP regime. The GoI arrives at a subsidy for each nutrient at the beginning of the year, based on certain price benchmarks. NBS provides a standard level of subsidy, irrespective of

manufactured or imported non-urea fertilisers. In the initial period, a separate additional subsidy was given to complex fertiliser manufacturers such as GNFC, FACT and MFL, who use captive naphtha-based ammonia.

How are subsidy rates calculated under NBS?: Under NBS, the GoI derives subsidy rates for N, P and K based on the benchmark price of imported commodities: Urea, DAP and MOP generally. The MRP of the fertiliser is deduced from the benchmark import parity price to calculate benchmark subsidy. From the benchmark subsidy, the subsidy for the nutrient is extracted from the product subsidy based on the percentage nutrient content in the latter. Then the nutrient-wise subsidy is multiplied with the weight of the respective nutrient in each fertiliser to arrive at the product-wise subsidy.

Subsidy payment process and timelines: The subsidy under the new DBT scheme will be released to companies within 7 days of sales to the farmers. The point of subsidy disbursal by GoI has been shifted from point of supply to point of sale now.

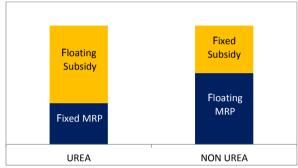


Exhibit 33 – Subsidy Framework for Fertilisers

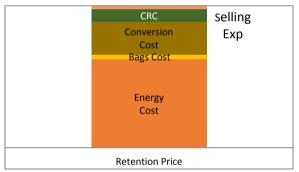


Exhibit 34 - General Break-up of Retention Price for Urea

Energy Norms applicable for Urea Plants

| Units for whi | ch energy norm | s revised | Units for which ene | hich energy norms revision deferred t | | | |
|-------------------|----------------|-----------|---------------------|---------------------------------------|-------------|--|--|
| Unit Name | Energy | Revised | Unit Name | Energy | Energy norm | | |
| | norm Pre- | Energy | | Norm | Applicable | | |
| Yara Babrala | 5.333 | 5.417 | NFL Vijaipur-I | 5.904 | 5.5 | | |
| NFL Vijaipur-II | 5.569 | 5.5 | KRIBHCO Hazira | 5.952 | 5.5 | | |
| Grasim Industries | 5.501 | 5.5 | KRIBHCO | 5.643 | 5.5 | | |
| Limited | | | Fertilizers Limited | | | | |
| CFCL Gadepan-I | 5.587 | 5.5 | NFCL Kakinada-I | 5.693 | 5.5 | | |
| CFCL Gadepan- | 5.533 | 5.5 | NFCL Kakinada-II | 5.672 | 5.5 | | |
| IFFCO Aonla-II | 5.505 | 5.5 | GNFC Bharuch | 6.301 | 6.2 | | |
| RCF Thal | 6.598 | 6.2 | GSFC Vadodara | 6.741 | 6.2 | | |
| IFFCO Kalol | 6.231 | 6.2 | NFL-Bhatinda | 7.479 | 6.5 | | |
| IFFCO Aonla-I | 5.657 | 5.5 | NFL-Nangal | 7.095 | 6.5 | | |
| IFFCO Phulpur-I | 7.145 | 6.5 | NFL-Panipat | 7.614 | 6.5 | | |
| IFFCO Phulpur- | 5.744 | 5.5 | SFC Kota | 7.585 | 6.5 | | |
| | | | KFCL-Kanpur | 7.847 | 6.5 | | |
| | | | RCF-Trombay V | 8.538 | 6.5 | | |
| | | | ZACL Goa | 7.308 | 6.5 | | |

Note: Revised norms will remain applicable for all urea units till March 31, 2025

| Estimated Calculation t | | Nutrient-wise & Product-wise Subsidy Under NBS | | | | | |
|---|--------------|--|------------|----------------------|---------|---------|---------|
| Nutrient | N (Nitrogen) | P (Phosphorous) | K (Potash) | NBS Rates (Rs/MT) | 2016-17 | 2017-18 | 2018-19 |
| Base commodity | DAP | DAP | MOP | N | 15,854 | 18,989 | 18,901 |
| Nutrient Content | 18% | 46% | 60% | Р | 13,241 | 11,997 | 15,216 |
| Benchmark Price (USD/MT) - CFR India | 400 | 400 | 240 | K | 15,470 | 12,395 | 11,124 |
| Benchmark Exchange rate (INR/USD) | 65 | 65 | 65 | S | 2,044 | 2,240 | 2,722 |
| Import duty | 5% | 5% | 5% | | | | |
| Handling charges & Margin (Rs/MT) | 1,500 | 1,500 | 1,500 | Product-wise | 2016-17 | 2017-18 | 2018-19 |
| Margin | 2,500 | 2,500 | 2,700 | Subsidy (Rs/MT) | | | |
| Landed Cost (based on IPP) (Rs/MT): A | 31,300 | 31,300 | 20,580 | DAP | 8,945 | 8,937 | 10,402 |
| | | | | SSP | 2,343 | 2,166 | 2,734 |
| Target MRP: B | 20,898 | 20,898 | 13,906 | MOP | 9,282 | 7,437 | 6,674 |
| | | | | 20:20:00 | 6,085 | 6,197 | 6,823 |
| Benchmark Subsidy for product (Rs/MT): A-B | 10,402 | 10,402 | 6,674 | 10:26:26:0 | 9,050 | 8,241 | 8,739 |
| | | | | 12:32:16:0 | 8,165 | 8,101 | 8,917 |
| Less Subsidy for other nutrients | 6,999 | 3,402 | | 19:19:19:0 | 8,467 | 8,242 | 8,596 |
| Remainder | 3,402 | 6,999 | | 15:15:15:0 | 6,685 | 6,507 | 6,786 |
| Subsidy for Nutrient (= Benchmark subsidy for product/Nutrient content) | 18.90 | 15.22 | 11.12 | | | | - |

OUR BUSINESS

Some of the information contained in the following discussion, including information with respect to our plans and strategies, contain forward-looking statements that involve risks and uncertainties. You should read the chapter "Forward-Looking Statements" for a discussion of the risks and uncertainties related to those statements and also the section "Risk Factors" for a discussion of certain factors that may affect our business, financial condition or results of operations. Our actual results may differ materially from those expressed in or implied by these forward-looking statements. Our fiscal year ends on March 31 of each year, so all references to a particular fiscal are to the twelve-month period ended March 31 of that year.

Unless otherwise stated, references in this section to the "Company" are to K.P.R. Agrochem Limited and references to "we", "our" or "us" are to the Company and it's Subsidiary. All financial information included herein is based on our restated consolidated financial information included in the chapter titled "Financial Statements" starting on page 256 of this Red Herring Prospectus.

Overview

We are an agri-input Company focused on manufacturing, distribution and retailing of a wide range of crop yield enhancing and protection products. Our product portfolio includes crop protection, crop nutrients, seeds, veterinary feed supplements. Further, in order to secure supply of sulphuric acid, one of our key ingredients, we also ventured into manufacturing of sulphuric acid. We produce sulphuric acid as well as other sulphuric acid based chemicals like LABSA and oleum that have wider applications across industries like agrochemicals, veterinary feed supplements, pharmaceuticals, synthetic detergents etc. Our range of product encompasses products across the agri-value chain viz., from seeds to crop nutrients products to crop protection products and also veterinary feed supplements.

Majority of our sales is from branded products like "FAST" (trademark registered), "MOTOX - 10G" (trademark registered), "SAMRAT ATRAZINE 50% WP" (trademark unregistered) and "MEGA IMIDA" (trademark unregistered) being brands for crop protection; "AJAY (14-35-14)" (trademark registered) and "AJAY (20-20-0)" (trademark registered) being brands for NPK mixture crop nutrient products; "ANNADATA SINGLE SUPER PHOSPHATE" (trademark unregistered) being brand for single super phosphate; "ABHAYA CAL MIX" (trademark registered) being brand for di-calcium phosphate and "APURVA SEEDS" (trademark registered by our Subsidiary) being brand for seeds. For complete details of brands/ trademarks registered by our Company, please refer chapter titled "Government and Other Approvals" on page 449 of this Red Herring Prospectus. To ensure timely supply and availability of our products as well as achieve last mile connectivity with the farmers, we have set-up Company operated depots at 11 locations across India that are established based on the agricultural belts and / or having ease of connectivity with our dealer network. We have also appointed C & F Agents in 4 locations. Our products are distributed from our depots / manufacturing location based warehouses/ C & F Agents to a network of approximately 8,000 dealers spread across various states in India. Further, our Company has also set-up a chain of company operated retail outlets known as Kisan Seva Kendras in the East and West Godavari, Vizianagaram, Srikakulam, Visakhapatnam and Krishna districts of Andhra Pradesh; Warangal district of Telangana; and Koppal, Raichur, Bellary and Gadag districts of Karnataka where our primary manufacturing operations are conducted as a channel of direct sales to our end customers.

Our Company is a part of the K.P.R. group based out of East Godavari district of Andhra Pradesh. The group has interests in agri-inputs, chemicals, rice mills and poultries. One of our Promoters, Rajasekhar Reddy Kovvuri along with other partners entered into business of agrochemicals and fertilisers through a partnership firm M/s. Mega Chemicals and Fertilisers on January 17, 2000. Pursuant to a Partnership Deed – Change in Constitution dated March 1, 2003, our Promoters Venkata Mukunda Reddy Karri and Papa Reddy Kovvuri also became partners amongst other partners of M/s. Mega Chemicals and Fertilisers. Post incorporation of our Company in the year 2007, the assets and liabilities of M/s. Mega Chemicals & Fertilisers were transferred to our Company. For further details, see the chapter titled "History and Certain Corporate Matters" on page 214 of this Red Herring Prospectus. Over the years, we have focused on organic growth by investing to increase our production capacities and diversify our product range from being only a crop protection product company to wide product portfolio based agri-input company.

As on March 31, 2019, we have a wide product portfolio across the agri-value chain as noted below –

Crop Protection Products – registrations of 156 formulations from CIB;

- Crop Nutrient Products single super phosphate, 11 grades of NPK mixture fertilizers, micro nutrients and bio products;
- Seeds 83 variety of seeds spanning various field and vegetable crops for which we have received centralised seed license certification for marketing and/or research and trial marketing;
- Veterinary Feed Supplements di-calcium phosphate for animal feed and also for use in pharmaceutical industry; and
- Sulphuric Acid production of sulphuric acid and sulphuric acid based chemicals like LABSA and oleum for variety of industrial applications including agrochemicals, pharmaceuticals, etc.

We operate three manufacturing facilities viz one each at Balabhadrapuram and Biccavolu in East Godavari district of Andhra Pradesh and one in Koppal district, Karnataka and our seed processing unit is located in Warangal district, Telangana which is operated under our wholly-owned subsidiary, Sri Sai Swarupa Seeds Private Limited. We have an installed capacity of 555,000 MTPA of crop nutrient products, 21,560 MTPA of crop protection products, 34,560 MTPA for veterinary feed supplements, 175,800 MTPA for chemicals and the installed capacity of our seed processing unit is 15,000 MTPA. We have also set-up a waste heat recovery plant at our manufacturing facility at Biccavolu, East Godavari as well as Koppal, Karnataka to generate power in order to optimally use the steam produced during the manufacturing of sulphuric acid. The aggregate capacity of our waste heat recovery power plants is 2.5 MW (1.5 MW at Biccavolu, Andhra Pradesh and 1 MW at Koppal, Karnataka) which caters to our captive power requirements at our manufacturing facilities.

We have a quality control laboratory at (i) Biccavolu facility, Andhra Pradesh; (ii) Balabhadrapuram facility, Andhra Pradesh; (iii) Warangal facility, Telangana; and (iv) Koppal facility, Karnataka, which primarily monitors the quality of our major raw materials and finished goods. Further, we have received quality control certifications relating to our products and manufacturing facilities including EMS 14001:2015 certificate for operating as environmental management system for our manufacturing facilities located at Biccavolu and Balabhadrapuram, Andhra Pradesh and Koppal, Karnataka having scope of manufacturing and supply of pesticides, fertilizers, chemicals, API's and animal nutrients; OHSAS 18001:2007 certificate for operating as occupational health and safety management system for Biccavolu facility and Balabhadrapuram facility, Andhra Pradesh and Koppal facility, Karnataka having scope of manufacturing and supply of pesticides, fertilizers, chemicals, API's and animal nutrients; ISO 9001:2015 certificate for operating as quality management system for manufacturing facilities at Balabhadrapuram and Bicaavolu, Andhra Pradesh having scope of manufacturing & supply of pesticides, fertilizers, chemicals, bulk drugs and animal nutrients; license as per IS 5470:2002 for the product dicalcium phosphate animal feed grade for manufacturing facility at Biccavolu, Andhra Pradesh and license as per IS 1664:2002 for the product mineral mixture supplementing cattle feed type 1 and 2 for manufacturing facility at Biccavolu, Andhra Pradesh. For further details please refer to our chapter titled "Key Regulations and Policies" appearing on page 201 of this Red Herring Prospectus.

As on March 31, 2019, we had a total workforce of 1,332 (including 130 contract labourers).

The table below provides information regarding total revenue from operations (net of excise duty) on consolidated basis, including subsidy from the government relating to various business verticals for the last three Fiscals:

(Unless stated otherwise, ₹ in million)

| Segments | Fiscal 2016 | | Fise | Fiscal 2017 | | Fiscal 2018 |
|--------------|------------------------|------------|-----------|--------------|----------|--------------|
| | Net Sales % of revenue | | Net Sales | % of revenue | Net | % of revenue |
| | | from | | from | Sales | from |
| | | operations | | operations | | operations |
| Fertilisers* | 4,075.05 | 70.25 | 4,102.28 | 70.28 | 3,551.57 | 59.21 |
| Chemicals | 450.97 | 7.77 | 445.55 | 7.63 | 618.42 | 10.31 |
| Pesticides | 1003.18 | 17.29 | 1,017.01 | 17.42 | 1,550.16 | 25.84 |
| Seeds | 271.66 | 4.68 | 272.54 | 4.67 | 277.98 | 4.63 |
| Total | 5,800.87 | 100.00 | 5,837.38 | 100.00 | 5,998.13 | 100.00 |

^{*}including veterinary feed supplements and trading in fertilisers

OUR STRENGTHS

We believe that the following are our key competitive strengths:

1. Wide agri-input product portfolio with presence across the agri-value chain enabling diversification of revenue risk

Over the years, we have grown significantly on account of diversification of our product range from being only a crop protection product company in the year 2007 to a wide agri-input product portfolio company. Our range of product encompasses products across the agri-value chain viz., from seeds to crop nutrients products to crop protection products and also veterinary feeds supplements. Today, we have a diversified portfolio including (i) registrations of 156 formulations in the crop protection products from CIB; (ii) Single super phosphate fertilizer, 11 grades of NPK mixture fertilizers, micro nutrients and bio products under crop nutrient products; (iii) 83 variety of seeds; (iv) Di-calcium phosphate which is used for veterinary feed supplements and also for use in the pharmaceuticals industry; and (v) sulphuric acid and sulphuric acid based chemicals like DMS, LABSA and oleum for variety of industrial applications including agrochemicals, pharmaceuticals, etc.

Further, we believe our continued engagement with the dealers and wide reach to the farmers has helped us to understand the specific product requirements of end customers thereby enabling us to identify new product opportunities from time to time. This along with our objective of being present across the agri-value chain and meet the growing needs of farmers has enabled us to widen our product portfolio which has also helped us to derisk our revenues.

2. Strong and growing distribution network

In order to ensure timely supply and availability of our products as well as achieve last mile connectivity with the farmers, we have set-up company operated depots at 11 locations and also have C & F Agents at 4 locations across India that are established based on the location of the agricultural belts and / or for having ease of connectivity with our dealer network. Our products are distributed from our depots and manufacturing location based warehouses to a network of approximately 8,000 dealers/distributers spread across various states in India. Further, as on March 31, 2019, our Company has also set-up a chain of 126 Company operated retail outlets known as Kisan Seva Kendras in the East and West Godavari districts; Srikakulam, Vizianagaram, Visakhapatnam and Krishna district of Andhra Pradesh; Warangal district of Telangana as well as Koppal, Raichur, Bellary and Gadag districts of Karnataka, where our primary manufacturing operations are conducted as a channel of direct sales to our end customers, which also enables us to showcase our variety of products. We believe, our growing distribution network facilitates efficient sales and brand visibility of our products in the markets where we operate.

We have a strong marketing team of 145 people as on March 31, 2019, who are in touch with our dealer network on a regular basis to understand demand patterns and also offer them various incentive structures, payment patterns, etc. in order to push our product sales. Further, our sales personnel visit various villages on periodic basis to conduct camps to educate farmers and dealers on the various products of our Company, application procedures and the related benefits. In order to provide support services to our end customers and dealers, we have also set-up a dedicated toll-free helpline for delivering product information, technical details, etc. This has helped us to reach and establish connectivity with our end customers. Further, we believe our strong relationship with our dealers and our chain of company operated stores has enabled us to introduce new products in our existing markets within a short time frame.

3. Material sourcing capabilities

We believe that the availability of multiple raw material providers across various jurisdictions for our varied range of products helps us in not being dependent on a single or limited number of suppliers. We source our technicals, chemicals, urea, DAP, MOP and other generic active ingredients in their finished form from third party manufacturers, domestically as well as internationally depending on the availability and pricing dynamics. We continue to develop and maintain our relationship with the third party suppliers to ensure timely delivery of raw materials.

Further, our Company is registered with Department of Fertilisers as a certified importer of P&K fertilisers, which we import and process into various grades of NPK mixtures and then subsequently sell them under our brand. Further, our Company is also licensed to import some technical products which are primary raw materials for some of our crop protection products. We do not have to depend on third party for sourcing these materials. Our ability to directly source raw materials enables us to plan our production and allocate resources effectively.

4. Certified manufacturing facilities

Our Company operates three manufacturing facilities *viz* one each at Balabhadrapuram and Biccavolu in East Godavari district of Andhra Pradesh and one in Koppal district, Karnataka and our seed processing unit is located in Warangal district, Telangana which is operated under our wholly-owned subsidiary, Sri Sai Swarupa Seeds Private Limited. We have an installed capacity of 555,000 MTPA of crop nutrient products, 21,560 MTPA of crop protection products, 34,560MTPA for veterinary feed supplements, 175,800 MTPA for chemicals and the install capacities of our seed processing unit is 15,000 MTPA. Our combined installed capacities for production of sulphuric acid is 420 TPD used for both captive consumption as well as external sales. We have also set-up a waste heat recovery plant at our manufacturing facility at Biccavolu, East Godavari as well as Koppal, Karnataka to generate power in order to optimally use the steam produced during the manufacturing of sulphuric acid. The aggregate capacities of our waste heat recovery power plants is 2.5 MW (1.5 MW at Biccavolu, Andhra Pradesh and 1 MW at Koppal, Karnataka) which caters to our captive power requirements at our manufacturing facilities.

We have a quality control laboratory at (i) Biccavolu facility, Andhra Pradesh, (ii)_Balabhadrapuram facility, Andhra Pradesh; (iii) Warangal facility, Telangana; and (iv) Koppal facility, Karnataka, which primarily monitors the quality of our major raw materials. Further, we have received quality control certifications relating to our products and manufacturing facilities including EMS 14001:2015 certificate for operating as environmental management system for our manufacturing facilities located at Biccavolu, Balabhadrapuram and Koppal having scope of manufacturing and supply of pesticides, fertilizers, chemicals, API's and animal nutrients; OHSAS 18001:2007 certificate for operating as occupational health and safety management system for our manufacturing facilities located at Balabhadrapuram and Koppal having scope of manufacturing and supply of pesticides, fertilizers, chemicals, API's and animal nutrients; ISO 9001:2015 certificate for operating as quality management system for our manufacturing facilities located at Biccavolu and Balabhadrapuram having scope of manufacturing and supply of pesticides, fertilizers, chemicals, bulk drugs and animal nutrients; license as per IS 5470:2002 for the product di-calcium phosphate animal feed grade for our Biccavolu facility and license as per IS 1664:2002 for the product mineral mixture supplementing cattle feed type 1 and 2 for our manufacturing facility located at Biccavolu. For further details please refer to our chapter titled "Government and Other Approvals" appearing on page 449 of this Red Herring Prospectus.

5. Experienced Promoters and management team

Our Promoters have played a key role in developing our business and we benefit from their significant experience in the agri-input industry. Our individual promoters traditionally were into the business of rice mills and poultry farming. For details in relation to our Promoters and the experience of our Key Managerial Personnel, see "Our Promoters, Promoter Group and Group Entities" and "Our Management" on pages 237 and 222 respectively of this Red Herring Prospectus. We believe that the domain knowledge and experience of our Promoters and our management team provides us with an advantage as we seek to grow in our existing markets and enter new geographies. We believe that our management team's industry experience, knowledge and relationships with suppliers and customers have led to growth in the past. Our management's ability to identify new avenues of growth and implement our business strategies in efficient manner has been one of the important factors towards our Company's growth.

Business Strategy

1. Enhance product offering

We will continue to identify related product opportunities based on market trends and intelligence, feedback from our dealer network and identify opportunities in the off-patent chemistry products.

2. Geographical expansion

Currently, our products are marketed in Andhra Pradesh, Telangana, Maharashtra, Odisha, Rajasthan, Bihar, Tamil Nadu, Kerala, Karnataka, Punjab, Haryana, Jharkhand and Madhya Pradesh. We intend to expand our reach in these states by appointing more dealers. We also intend to market our products in other parts of India, namely, Uttar Pradesh, Himachal Pradesh, Chhattisgarh and West Bengal thereby increasing our footprint.

3. Increase our market penetration

To further strengthen our timely supply and availability of our products as well as achieve last mile connectivity with the farmers around our manufacturing facilities, our Company has set up Kisan Seva Kendras – Company Operated retail stores. Currently, our Company has these stores in and around the districts of Andhra Pradesh Koppal, including Srikakulam, Vizianagaram, Vishakhapatnam, East and West Godavari and Krishna; in Karnataka around Gadag, Bellary and Raichur districts and in Warangal district of Telangana which are closer to our manufacturing units. Further, to deepen our connectivity as well as expand our reach, our Company will explore the possibility to increase the dealer network across various states in India.

Our Products

Our products can be broadly divided into 5 business verticals namely, crop protection, crop nutrients, veterinary feed supplements, chemicals and seeds.

1. CROP PROTECTION PRODUCTS

We manufacture wide variety of pesticides intended for preventing, repelling and mitigating any pest infesting various type of agricultural produce including paddy, cotton, sugar cane, pulses, vegetables, etc. Our crop protection products include insecticides, antibiotics, bactericides, herbicides, fungicides, micro nutrients, organic manure and bio-products for protecting crop from pests, weeds, diseases, etc. As on March 31, 2019, we have a diverse portfolio of 156 formulations that have been registered with CIB through Commissioner and Director of Agriculture, Andhra Pradesh. These formulations are manufactured either in liquid, granular and powder form and are available in various sizes of packaging to cater to the varied needs of different customers, primarily farmers.

Manufacturing Process

The manufacturing processes of formulations differ from product to product. However, it typically involves stages of reactions under controlled temperature and pressure to produce the finished products. Each of these processes depends on the form of product, i.e., granular / powder or liquid. It is then suitably packed in different packaging material.

Manufacturing process for granule / powder formulations

The plant and machinery required for granule manufacturing is granule plant and coated granule mill. In granule / powder manufacturing plant, each raw material is weighed and fed into the mixing mill. In the mixing mill all the raw materials are mixed and finished granule is produced. After quality checking of samples at our lab, the finished granules are transferred to the storage tank for packing. The finished packed products are then sent to the storage godowns for dispatch.

Manufacturing process for liquid formulations

For the manufacturing of liquid formulations, raw materials are mixed in the kettle after weighing. The technicals, solvents, emulsifiers and other ingredients are weighed based on the batch size that is to be formulated. The materials weighed are directly transferred from the drum/storage tanks to a stainless steel formulation tank in which they are mixed and stirred for a specified period to get the desired formulation. Once the desired formulation is ready, samples are drawn from the tank for analysis for quality check at our labs. The quality check department gives an analytical report confirming that the products produced meets all specifications as set by the Bureau of Indian Standards ("BIS"). After which the material in the tank is passed via a filter to the auto filling machine and onto the packing line. The products are then packed in various types of containers which are then sent to the godowns for dispatch.

Raw Materials

The primary raw materials for formulations are technicals or active ingredients which vary depending on the pesticide that we manufacture. Some of the major technicals that we source are phorate, acephate, glyphosate, paraquate dichloride, monocrotophos, chlorpyriphos, cypermethrin, etc. To these technicals we add adjuvants such as granules, emulsifiers, solvents, etc. We usually source these raw materials from spot markets domestically as well as internationally depending on the market condition.

Marketing

Our branded formulations of crop protection products are sold across India through a network of approximately 8,000 dealers and also through 126 Kisan Seva Kendras, our Company operated retail stores. As on March 31, 2019, we have registrations for 156 formulations from CIB in the crop protection products, some brands of which are as mentioned below:

Insecticides

| Brand | Technical name | Brand | Technical name |
|----------------------------|---|----------------------------|---|
| FAST* | Acephate - 75% SP | - | Imidachloprid 2.15% GEL |
| POWER# | Acephate25%+Fenvelrate3%EC | Admit* | Imidachloprid 70% WG |
| | | CLAWS@ | Indoxacarb 14.5% + |
| PROUD# | Acetamiprid - 20% SP | | Acetamiprid 7.7% SC |
| PRESTIGE* | Alphamethrin10% EC | Avian* | Indoxacarb 14.5% SC |
| MEGA NEEM* | Azadirachtin 0.03% EC | _ | Indoxacarb 15.8% E.C |
| MEGA NEEM* | Azadirachtin 0.15% EC | FIGHTER PLUS@ | Lambdacyhalothrin 10% WP |
| | | | Lambdacyhalothrin 4.9% |
| | Benfuracarb 3% GR | FIGHTER CS@ | Capsule Suspension |
| STAR WIN# | Bifenthrin 10% EC | SAINIK# | Lamdacyhalothrin 2.5% EC |
| PushOut\$ | Buprofezin 25%SC | FIGHTER# | Lamdacyhalothrin 5% EC |
| Megafuran 3G% | Carbofuran 3% CG | NURON@ | Lufenuron 5.4% EC |
| - | Carbosulfan 25%EC | MALIK-DP* | Malathion 5% DP |
| - - | Carbosulfan 6% G | MALIK [%] | Malathion 50% EC |
| TOP 4G* | Cartap Hydrochloride 4% GR | METHONATE@ | Methomyl 40% SP |
| TOP SP | C . H . H . H . H . 500/ GD | | M 150/ C.C. |
| INSECTICIDE* | Cartap Hydrochloride 50% SP | - | Monocrotophos 15% S.G |
| | Chlorantraniliprole 18.5% S.C | - | Fipronil 2.92% E.C |
| IODI 505* | Chloripyriphos 50%EC+Cypermethrin 5%EC | MECA CRONG | M |
| JODI 505* Mr. Bon Plus* | Chloripyriphos-50%EC | MEGA CRON@ MEGA SYSTOX@ | Monocrotophos 36% SL Oxydememethyl 25% EC |
| BON DP@ | Chlorpyriphos 1.5% D.P | MEGA \$1310A@ | Phenthoate 2% DP |
| BON DF @ | Chlorpyriphos 1.5% D.F Chlorpyriphos 10% GR | MOTOX-10G* | Phorate 10% CG |
| Mr. Bon | emorpyriphos 10% GK | M010X-100 | Thorate 10% CG |
| INSECTICIDE* | Chlorpyriphos 20% EC | SALONE@ | Phosalone 35% EC |
| FLUFAC@ | Cyfluthrin 5% EW | PHOSPHAMIDON 40% SL\$ | Phosphamidon 40% SL |
| - | Cypermethrin 1.0% CHALK | - | Primiphos Methyl 50% E.C |
| | Cypermeanin 1.0% CHALK | | Profenofos 40% + |
| MEGA HIT ^{\$} | Cypermithrin 10% EC | Strike [#] | Cypermithrin 4% EC |
| AKRAMAN* | Cypermithrin 25% EC | Shourya INSECTICIDE* | Profenophos 50% EC |
| 1 111111 11111 1111 | Deltamethrin 1% + Trizophos | • | • |
| AGNI# | 35% EC | Killmite [#] | Propargite 57% EC |
| MU-ON* | Dichlorvos 76% EC | _ | Propoxur 20% E.C |
| | | MELUX QUINALPHOS 25% | • |
| Mefol* | Dicofol18.5% EC | EC INSECTICIDE# | Quinalphos 25% EC |
| | | MELUX-GR QUINALPHOS | |
| RUDE* | Dimethoate 30% EC | 5% Gr* | Quinalphos 5% GR |
| SuperClaim | | | |
| Emamectin | | | |
| Benzoate 5% SG* | Emamectin Benzoate 5%SC | TRAKER@ | Spinosad 45% SC |
| | Ethion 40% + Cyppermethrin | | |
| OFFENDER* | 5% EC | | Temephos 50% EC |
| IZOOMITTE # | Ed.: 500/ EG | Thiamex Thiamethoxam 25% | TII: 1 250/ WG |
| KOSMITE* | Ethion 50% EC | WG* | Thiamethoxam 25% WG |
| | Fenobucarb(B.P.M.C) 50% EC | Laurel* | Thiodicarb 75% WP |
| | Fannyrovimata 50/, C.C. | | Transfluthrin 0.88% Liquid |
| | Fenpyroximate 5% S.C | CHAKRA TRIAZOPHOS 40% | Vaporiser |
| | | E.C. BROAD SPECTRUM | |
| FENTEX@ | Fenthion 82.5% EC | INSECTICIDE# | Triazophos 40% EC |
| MEGAFEN DP\$ | Fenvelerate 0.4% DP | Progent S.C.* | Fipronil 5%SC |
| MEGAFEN 20 EC\$ | Fenvelerate 20% EC | SAVE* | Fluebendiamide 39.35%SC |
| PROGENT* | Fipronil 0.3%GR | - - | Flufenzin 20% S.C |
| MEGA IMIDA ^{\$} | Imidachloprid 17.8% SL | - | Imidacloprid 30.5% S.C |
| TILON IVIIDA | mindaemopria 17.070 SL | | initiaciopita 50.5 /0 5.C |

| Brand | Technical name | Brand | Technical name |
|----------------|-----------------------|----------------------------|----------------------|
| - | Permethrin 25% E.C | - | Thiamethoxam 30% F.S |
| DIFENCE@ | Diafenthiuron 50% W.P | | |
| | | Sticky Universal Spreader- | |
| CROPVIT* | | sticker Activator* | |
| Cyperfan (WITH | | | |
| DEVICE)* | | | |

^{*} Trademark registered.

Antibiotics

| Brand | Technical name | Brand | Technical name |
|---------|------------------|---------------------------|------------------|
| KASUGA@ | Kasugamycin 3%SL | SHETHAF VALIDAMYCIN 3% L* | Validamycin 3% L |

^{*} Trademark registered

Herbicides

| Brand | Technical name | Brand | Technical name |
|--|-----------------------------|---------------------------|--|
| WEEDKILL 2, 4-D AMINE SALT 58% SL** | 2,4-D Amine Salt 58%SL | SUCKER Metribuzin 70% WP* | Mertibuzin 70% WP |
| _ | 2,4-D Ethyl Ester 20% W.P | _ | Metalachlor 50%EC |
| VIRAT 2, 4-D SODIUM | • | | |
| SALT 80%# | 2-4,D Sodium Salt 80% WP | Megasulf* | Metsulfuron Methyl 20% WP |
| SNARE@ | Alachlor 50%EC | _ | Butachlor 50%EW |
| | Ammonium Salt of Glyphosate | | |
| SPEED 71@ | 71% S.G | _ | Oxadiargyl 80% W.P |
| | Chlorimuron Ethyl 25% WP | _ | Oxyflourfen 23.5% E.C (W/W) |
| Alcon# | Anilofos 30%EC | QUARIDE* | Paraquate Dichloride 24% SL |
| Samrat Atrazine 50% WP# | Atrazine – 50% WP | KRANTI@ | Pendimethalin 30%+Imazethapyr 2% EC |
| MEGA CHLOR | | | |
| BUTACHLOR 50% EC* | Butachlor – 50% EC | STUMP^ | Pendimethelene 30% EC |
| _ | Cyhalofop Butyl 10% E.C | PRETY FIT* | Pretilachlor 30.7% EC |
| TREX DIURON 80% | | | |
| WP ^{\$} | Diuron 80% WP | _ | Pretilachlor 37% W/W E.W |
| _ | Fenoxaprop-P-Ethyl 9.3% E.C | Destory [#] | Pretilachlor 50% EC |
| | Glufosinate Ammonium 13.5% | | |
| | W/W S.L | | Trifluralin 48% EC |
| _ | Isoproturon 75% W.P | SPEED# | Glyphosate 41% SL |
| | Linuron 50% WP | EXHAUST@ | Imazethapyr 10% S.L |
| - | Pendimethalin 5% G.R | | |
| * 77 1 1 1 1 1 | | | |

^{*} Trademark registered.

Fungicides

| Brand | Technical name | Brand | Technical name |
|---------------------|----------------------------|--------------|-----------------------------|
| | | Patriots# | Hexaconazole 4% + Zineb 68% |
| CAP TOP@ | Captan 50%WP | raulots | WP |
| FORCE CAPTAN | | | |
| 70%+HEXACONAZOLE 5% | Captan 70%+Hexaconazole 5% | | |
| WP# | WP | MEGA MASTER# | Hexaconazole 5% EC |
| | Carbendazim 12%+ Mancozeb | | |
| TWO IN ONE* | 63% WP | MASTER Plus# | Hexaconazole 5% SC |

[@] Application for trademark has not been made.
Application for trademark registration has been refused.
% Application for trademark registration has been opposed.

^{\$}Application for trademark registration has been abandoned by our Company.

[@] Application for trademark has not been made.

 $^{^{\}wedge}$ Application has been made for trademark registration. $^{@}$ Application for trademark has not been made. $^{\#}$ Application for trademark registration has been refused.

[%] Application for trademark registration has been opposed.

[§] Application for trademark registration has been abandoned by our Company.

** Application for trademark registration has been objected.

| Brand | Technical name | Brand | Technical name |
|--------------------------|-----------------------------|----------------------------|-----------------------------|
| | | | Iprodione 25% + Carbendazim |
| _ | Carbendazim 46.27% SC | _ | 25% W.P |
| _ | Carbendazim 5% GR | ISOLONE* | Isoprothilane 40% EC |
| Megastin [%] | Carbendazim 50% WP | Mega M-45* | Mancozeb 75% WP |
| _ | Carboxin 17.5% + Thiram | METALAXYL 35% | |
| | 17.5% FF | W.S.* | Metalaxyl 35% WS |
| _ | | Metamil MZ | Metalaxyl 8% + Mancozeb |
| | Chlorothalonil 75% W.P | 72WP* | 64% WP |
| Cocxy* | Copper Oxy Chloride50%WP | CANON# | Propiconazole 25% EC |
| COUNT Difenoconazole 25% | | PROCOL | |
| E.C. SYSTEMIC | | PROPINEB 70% | |
| FUNGICIDE* | Difenoconazole 25% EC | WP* | Propineb 70% WP |
| _ | | FIXER SULPHUR | |
| | | 55.16% SC Contact | |
| | Dimethomorph 50% W.P | Fungicide 55 ^{\$} | Sulphur 55.16% SC |
| _ | | SULFET-G^ | |
| | | SULPHUR 80% | |
| | Dinocap 48% EC | WDG [#] | Sulphur 80% WDG |
| | Dodine 65% WP | ACCOR# | Sulphur 80% WP |
| _ | Ediphenphos 50%EC | DIAMOND@ | Sulphur 85% DP |
| | Fenarimol 12 % EC | _ | Tebuconazole 2% DS |
| _ | | THIOPHANATE | |
| | | METHYL 70% WP | |
| | Flusilazole 40% E.C | SIGMA* | Thiophanate Methyl 70% WP |
| | Tricyclozole 18% + Mancozeb | Armor* | |
| TRIZEB% | 62% WP | AIIIIOI | Thiram 75% WS |
| BLASTER TRICYCLAZOLE | | | · |
| 75% W.P.* | Tricyclozole 75% WP | BELLTONE@ | Tradimefon 25% WP |
| - | Myclobutanil 10% W.P | · | |
| * Tradomark registered | | | |

^{*} Trademark registered

Bio-products (Pesticides)

| Brand | Technical name | Brand | Technical name |
|---------|------------------------------|----------|------------------------|
| _ | Ethephon 10% Paste | - | Triacontanol 0.05% E.C |
| BIGPON* | Ethephon 39%SL | - | Triacontanol 0.05% G.R |
| _ | Gibbrelic Acid 0.001% L | - | Triacontanol 0.1% E.W |
| _ | Paclobutrazol 23% W/W (25% V | V/V) S.C | |

^{*} Trademark registered

For further details, please refer to our chapter titled "Government and Other Approvals" appearing on page 449 of this Red Herring Prospectus.

2. CROP NUTRIENT PRODUCTS

Crop nutrient products (fertilisers) enhance the natural fertility of the soil by replenshing the chemical elements taken from the soil by harvesting, grazing, leaching or erosion. Under this category, our Company primarily manufactures NPK mixtures ($N-Nitrogen;\ P-phosphorus$ and K-potassium), Single Super Phosphate (SSP), micronutrients and bio products.

NPK Mixtures:

NPK Mixtures are formulated in appropriate concentrations and combinations of three main nutrients: nitrogen, phosphorus and potassium (N, P and K). All the major plant nutrients like Nitrogen, Phosphorus and Potash are mixed in different ratios to make it suitable for specific crops. These specific ratios of NPK are called grades. The numbers in the grade's name represents the percentage of Nitrogen, Phosphorus and Potash respectively in the mixture.

[@] Application for trademark has not been made.

[#] Application for trademark registration has been refused.

[%] Application for trademark registration has been opposed.

[§] Application for trademark registration has been abandoned by our Company.

Manufacturing Process

Depending upon the product grade to be produced, the raw materials like urea, DAP, MOP and fillers are moved to the weighing machines from which they are further carried to granulator for producing homogenous mixture. The mixture is converted into granule by spraying of water (as per quantity required). The granules are transferred to the rotating dryer through conveyor belt for further ammoniation. The material is then taken to dryer drum where hot air generated in the furnace is passed through it. The temperature in the dryer is maintained between 400° to 600°C. The raw material having low melting points easily melts and gets deposited on the nuclei. The high temperature evaporates water and the material is air dried. Further, the material is cooled by blowing ambient air through the cooler drum. The 1 – 4 mm or desired size homogenous particles are obtained using vibrating screens (as per Fertilisers Control Order, 1985 norms, the finished material granules size is to be below 4 mm and above 1 mm, 10 % variation is permissible). The granules which are bigger than 4 mm will pass to the hammer mill where the product is milled and transferred into the granulator through a conveyor belt which is linked to the granulator input conveyor belt. The screened particles of uniform size are packed in bags as per the requirements. Batch number and manufacturing date are printed onto the bags which post quality checks are dispatched.

Raw Materials

The major raw materials required for NPK mixtures are urea, mono ammonium phosphate, di – ammonium phosphate, potash and filler in varying quantities, depending on different grades manufactured. We usually source these raw materials from spot markets domestically as well as internationally. Further, we are registered with Department of Fertilisers as a certified importer of P and K fertilisers that can be sold directly under our brand as well as further processed into various grades of NPK mixtures.

Marketing

We manufacture different grades of NPK Mixtures with different composition and sell NPK mixtures under the brand name "Ajay" in the state of Andhra Pradesh, Telangana, Karnataka and Orissa. We manufacture varied NPK mixture crop nutrient products that cater to the different needs in the life-cycle of a crop suiting varied soil conditions. The various grades of NPK mixtures manufactured by our Company are as follows —

| Brand | Grade | Brand | Grade |
|--------------------|----------------------------|----------------|----------------------|
| AJAY 10 – 26 – 26@ | NPK $10 - 26 - 26$ mixture | AJAY 20-20-0* | NPK 20–20–0 mixture |
| AJAY 14-35-14* | NPK 14-35-14 mixture | AJAY 19-19-19* | NPK 19–19–19 mixture |
| AJAY 15-15-15@ | NPK 15-15-15 mixture | AJAY 18-18-9@ | NPK 18–18–9 mixture |
| AJAY 17-17-17* | NPK 17-17-17 mixture | AJAY 20-10-10@ | NPK 20–10–10 mixture |
| AJAY 22-0-11* | NPK 22-0-11 mixture | AJAY 14-28-14@ | NPK 14-28-14 mixture |

^{*} Trademark registered

The various brands for our micro nutrients and bio-products are as follows -

Micro nutrients:

| Brand | Brand | Brand | Brand |
|--------------|---------------------|--------------------|--------------------|
| | MEGA MIX-F4* | MEGAMAG* | ANNADATA SETRIGHT# |
| MEGA MIX-F6* | MEGA MIN TECHNICAL* | MEGA ZINC(FOLIAR)@ | AKSHAYA GOLD@ |
| | MEGA ZINC 33%@ | MEGA MIX-F1* | JIVAN* |

^{*} Trademark registered

Bio-products:

| Brand | Brand | Brand | Brand |
|--------------|----------|----------------|----------|
| ERADICATOR@ | PHOSCAL# | SONA PLUS* | HUMID^ |
| EXTRA POWER# | STORM# | Mr. GREEN* | FLORISE* |
| | | GROW | |
| DILUBOR* | ASSAULT# | GREEN* ATTACK@ | |

[`]Application has been made for trademark registration.

[@] Application for trademark has not been made.

[^] Application has been made for trademark registration.

[@] Application for trademark has not been made.

[#]Application for trademark registration has been refused.

| MR.GREEN | | | FLOWERS MORE |
|-------------|--------------|------------|--------------|
| (Granules)* | FLOWER GAIN# | GROW RICH# | FERTILIZERS* |
| SONA* | | | |

^{*} Trademark registered

For further details please refer to our chapter titled "Government and Other Approvals" appearing on page 449 of this Red Herring Prospectus.

Single Super Phosphate:

Single Super Phosphate ("SSP") is used in large quantities for replenishing "P" (Phosphorus) in the soil which gets depleted steadily with each crop. Our Company manufactures SSP in both, powder as well as granulated form. Powder form of SSP gets dissolved immediately in irrigation water, of which some parts are used by plants and the balance goes to the sub soil alongwith the water making it useless. The powder can be used only whilst sowing the seeds. It cannot be used on the growing crops as it gets deposited on the leaves of the plants and being slightly acidic, it burns them. Granulated SSP can be used harmlessly on the standing/ growing crops with the advantage being that it is available to the crops for longer time, because it gets dissolved slowly in water.

Manufacturing Process - Powder SSP

The main raw materials for manufacturing of SSP are rock phosphate (crystal rock phosphate with P2O5 in the range of 31% to 33% or beneficial rock phosphate with P2O5 in the range of 32% to 34%) and sulphuric acid (spent sulphuric acid or diluted sulphuric acid of desired strength). Rock phosphate is stored in yard and sulphuric acid in fabricated tanks. The process of manufacturing of SSP involves chemical reactions between rock phosphate and sulphuric acid. Tractor mounted bulls are used for feeding rock phosphate into rock hopper which is passed through a pin-gate and transferred to the grinding mill through conveyor belts. The conveyor belt is equipped with suspended electromagnet to remove all magnetic materials. From the grinding mill, the grinded phosphate powder is further carried to the acidulation section through bucket elevators. The feed in the acidulation section is regulated by the volumetric variable speed screw feeder. In the acidulation mixer, acid and grinded rock phosphate are mixed together with the help of paddles where about 65% reactions take place. The acidulation mixer discharges 'slurry' to den, a slow rotating machine where reaction is completed upto 90% and noxious gases go to scrubber section where gases are scrubbed in presence of water and finally pollution free gases go to the atmosphere with the help of induced draft ("ID") fan and chimney. In the den, slurry consisting of mono calcium phosphate, gypsum, silica and un-reacted rock phosphate gets hardened. The slurry is cured for necessary period with necessary reshuffling to achieve desired chemical reaction. The hardened slurry is discharged to a godown through a cutter in powder form. This powder remains in piles for eight to ten days to complete the reaction. Thereafter, once the powder is ready and it is carried to the bagging hopper for packing and dispatch.

Manufacturing Process – Granular SSP

SSP powder is fed into the granulator drum where the powder gets converted into granules with the addition of water droplets. These granules are fed to the dryer and dried by blowing hot air. Later on dried granules are fed to a cooler drum and conveyed to screens where 1 to 4 mm granules are collected for packing. The outlet of the drier drum and the inlet of the cooler drum remain connected with a series of ID fans and chimney to remove the dust particles and make the air cleaner, before releasing the same in the atmosphere.

Raw Material

There are two basic raw materials namely, rock phosphate and sulphuric acid which are used for manufacturing of SSP. Our Company's entire raw material requirement of rock phosphate is primarily imported from Jordan and Egypt. Sulphuric acid, which is manufactured internally, is used for captive consumption. Further, dilute sulphuric acid (80% concentration), which is a by-product in the LABSA manufacturing process is also utilised as a raw material.

Marketing

[^] Application has been made for trademark registration.

[@] Application for trademark has not been made.

[#]Application for trademark registration has been refused.

We manufacture SSP in our manufacturing facilities at Biccavolu in the East Godavari district of Andhra Pradesh and in Koppal district, Karnataka and sell SSP under the brand name "Annadata" in the states of Andhra Pradesh, Telangana, Karnataka, Orissa, Kerala and Maharashtra.

3. VETERINARY FEED SUPPLEMENTS

With a view to diversify into further value added products with common raw materials, our Company forayed into manufacturing of veterinary feed supplements Di calcium phosphate, which is one of the most popular type of the veterinary feed supplement used in feed grade of animals.

Manufacturing Process

A feed grade Di Calcium Phosphate ("**DCP**") is manufactured by reacting rock phosphate with dilute sulphuric acid at precise conditions to produce phosphoric acid. After separation and washing of the un-reacted mass namely, gypsum and other unwanted impurities, the purified phosphoric acid is obtained. This phosphoric acid is reacted with calcium source (hydrated lime 90-95% purity) to produce DCP. The water insoluble DCP precipitates out which is further passed through plate and frame filter press (leaf filters) and dried, blended, sieved and tested for uniform batch characteristics. We manufacture DCP in powder form.

Raw Materials

Major raw materials for manufacturing of DCP are rock phosphate, sulphuric acid and hydrated lime. As stated earlier, rock phosphate is primarily imported from Jordan and Egypt and also selectively sourced locally. Further, sulphuric acid which is manufactured by our Company is primarily used for captive consumption. We primarily source hydrated lime from the state of Rajasthan, India.

Marketing

We manufacture DCP in our manufacturing facilities at Biccavolu in East Godavari district of Andhra Pradesh and in Koppal district, Karnataka and sells under the brand name "ABHAYA CAL MIX" (trademark registered). The DCP that our Company manufactures is also sold through our Kisan Seva Kendras network and also to institutional clients like state milk federation bodies.

4. CHEMICALS

Sulphuric acid is a major raw material in the phosphate fertiliser industry and one of the largest-volume industrial chemicals produced in the world with large-scale industrial uses. Other important applications are in petroleum refining, steel pickling, rayon and staple fiber, alum, explosives, detergents, plastics and fibers etc.

With an objective to secure continuous supply of raw material at a stable price for manufacturing of SSP and DCP, our Company ventured into manufacturing of sulphuric acid. In order to extend our application for usage of sulphuric acid manufactured in-house, we expanded our offering into related products including oleum, dimethyl sulphate and linear alkyl benzene sulphonic acid ("LABSA"), oleum, dimethyl sulphate and LABSA are basically used in variety of chemical and fertilizer industries.

We manufacture oleum which is an important sulphonating agent as well as dehydrating agent used in the production of organic intermediates in many industries. We also use oleum as a raw material for manufacturing of dyes and fertilisers. Dimethyl sulphate is a versatile chemical and is one of the most efficient agent for many organic chemicals and an important raw material for the dyestuff, pharmaceuticals and aromatics industry.

Manufacturing Process

Sulphuric Acid

Sulphuric acid is manufactured with double contact double absorption process to achieve higher efficiencies in the conversion and higher yields of product. Sulphur is the only raw material for manufacturing sulphuric acid. The main steps in the manufacture of sulphuric acid by the contact process from elemental sulphur consists of burning of elemental sulphur to sulphur dioxide and then converting it to sulphur trioxide in the presence of vanadium pentaoxide catalyst and finally absorbed in the sulphuric acid to produce high concentrated sulphuric acid. Higher concentration thus formed is brought up to 98-98.5% by adding water.

Sulphur is melted in the sulphur melting pit (MP-104) indirect heat by steam at 6-8 kg/cm2/g pressure. The temperature of molten sulphur is maintained at about $125^{\circ}C-140^{\circ}C$ and the molten sulphur is kept agitated by an agitator in the melting pit so that the solid impurities do not settle down in the melting pit. Molten Sulphur is filtered in a horizontal sulphur filter and stored in clean sulphur pits and finally sent to the pumping zone area. Clean sulphur is pumped to the sulphur burner by sulphur pumps (P-101 A/B) where it is burnt in excess of dry air to give sulphur dioxide. Flow of sulphur is regulated by a steam jacketed valve and the molten sulphur is sprayed under pressure inside the sulphur burner. Dry air is fed to the sulphur burner after scrubbing it with sulphuric acid. The combustion gases from the sulphur burner containing 10% SO₂ at a temperature of around $970^{\circ}C$ are cooled down to $410^{\circ}C$, in the waste heat boiler. Cooled gases are then passed through the hot gas filter where any dirt, dust etc. is removed, which may choke the catalyst beds.

Sulphur combustion is an exothermic reaction and the heat so generated is utilised to produce steam in waste heat boiler. The outlet gases from the boiler enter into first stage of the four stage converter, where V2O5 catalyst is used. The conversion of SO_2 to SO_3 will takes place in the four stage converter and it is also an exothermic process.

The heat liberated due to exothermic reaction is recovered after each stage of conversion. The gases from the first stage are passed through a super-heater to raise steam at 42kg/cm2 (g) and 430°C . The gases are cooled and then passed to second stage for further conversion. The heat from the second stage is utilized to raise the temperature of gases from intermediate absorption tower to the reaction temperature of gases in the hot heat exchanger. The gases are then transferred to the third stage where the gases are first cooled down to $180^{\circ}\text{C} - 200^{\circ}\text{C}$ in an economiser and get divided into two streams: one stream of sulphuric acid and the other stream goes for preparation of oleum. The flow is controlled by flapper valves. One stream of sulphuric acid gases goes to the inter-pass absorber tower ("**IPAT**") where the SO₃ gases are absorbed in 98.4% circulating sulphuric acid. The temperature of the gases from IPAT outlet is raised to the reaction temperature of 420°C after passing them through cold heat exchangers and hot heat exchangers. Final absorption is carried out after the fourth stage of conversion. The gases from the fourth stage are cooled to $150^{\circ}\text{C} - 180^{\circ}\text{C}$ in the cold heat exchanger and absorbed in sulphuric acid in the final absorption tower.

Double absorption process generates very large quantities of super heated steam at a pressure of 42 Kg/cm2(g) with a temperature of about 420° C from the waste heat recovery boiler. This steam is used for generation of power, used in the condensing type turbine. The steam generated out of the manufacturing units is sufficient to produce 1.5 MW at Biccavolu facility, East Godavari, Andhra Pradesh and 1 MW at Koppal facility, Karnataka.

Oleum

The second stream of SO₃ gases get absorbed in the oleum tower and its solubility depends upon the temperature and the concentration of the circulating oleum. Oleum concentration rises to 30% where circulation of oleum in the oleum tower is carried out with proper cooling of oleum in the plate heat exchanger. 30% oleum from the oleum process tank is passed through a 'shell & tube' type heat exchanger before feeding to oleum evaporators. In the oleum evaporators, 30% oleum is heated with steam (4-5 kg/cm2) and pure SO₃ gas is stripped off so that 30% oleum gets reduced to 20% oleum. SO₃ gas is liquified in the condensers. Hot 20% oleum is sent back to the oleum tower via 'shell & tube' type heat exchanger called a pre-heater. Water is used to liquify the gas in the condenser. We primarily produce 23% grade Oleum. To produce 23% oleum, sulphuric acid and 30% oleum are mixed in 23% oleum process tank in requisite proportions. After thorough mixing, 23% oleum is cooled in a trombone M.S. pipe cooler and then transferred to 23% storage tanks. With the help of dispatch pumps, 23% oleum may be filled in the tankers directly.

Dimethyl Sulphate

Dimethyl Sulphate ("**DMS**") is used as a methylation agent and is essential in several chemical applications. It is also used as a solvent, stabilizer, sulfonation agent and catalyst. Its end applications are found in crop protection products, pharmaceuticals, water treatment and rubber chemicals, surfactants, fabric softeners, colouring agents, etc.

DMS is produced by synthesis of methanol with liquid SO₃. Methanol is pumped continuously into methanol vaporizer and the resulting vapours of methanol are fed into a reactor containing alumina catalyst. At 250°C, methanol vapours react with alumina to get converted to Di-methyl-Ether ("**DME**"). These vapours of DME are fed into a stripping column along with water and unreacted methanol (15 to 20%). The resultant compound is pure DME which is retrieved from the top of the column and water plus methanol mixture that is retrieved from

the bottom of the column which is further taken to methanol recovery column to get pure methanol for re-use. The pure DME gas is then fed into a sulphonater containing liquid SO₃ to get technical di-methyl sulphate ("**TDMS**") (min 94 to 95%). This TDMS is purified by vaccum distillation to get pure DMS (min. 99.5%).

Linear Alkyl Benzene Sulphonic Acid ("LABSA")

LABSA is one of the major active ingredients for the production of soaps, synthetic detergent powders and liquids like laundry powders, laundry liquids, dish washing liquids, other house hold cleaners, etc. It is also used as industrial applications like emulsifiers and for use in herbicides, wetting agent with other surfactant in soap for foaming and emulsion polymerization. Further, it finds application in crop protection products to improve the spray-ability.

Our Company produces LABSA with 90% active ingredient. LABSA is produced by reaction of linear alkyl benzene ("LAB") with sulphuric acid. LABSA is produced in a two stage reaction process. The first stage consists of exothermic reaction of LAB with sulphuric acid into a reactor for around 8 hours at a temperature ranging between 30°C to 60°C. On reaching 60°C, the compound is cooled till temperature reaches 50°C. To control the temperature, cold water from the chilling towers is passed through the jackets of the reactors. On reaching 50°C, the second stage of hydrolysis is commenced by slowly adding water to the compound and the temperature is increased up to 70°C. At this temperature, the reaction process will be stopped and the compound will be allowed to settle. During hydrolysis, excess SO₃ present in the compound may be converted into dilute acid. After hydrolysis in the reactor, the compound will form in two layers, based on specific gravities viz., diluted acid and LABSA. The diluted acid will first be decanted out into a dilute acid batch tank and then to dilute acid storage tank. The second layer i.e., LABSA will be transferred to the LABSA storage tank.

Raw Materials

Major raw materials for manufacturing of sulphuric acid, dimethyl sulphate, oleum and LABSA are sulphur, demineralised water, liquid sulphur trioxide (SO₃), methanol and linear alkali benzene. We usually source these raw materials from spot markets domestically as well as internationally. We are importing sulphur from Middle East Countries.

Marketing

Sulphuric acid, apart from captive utilisation, along with other sulphuric acid based chemicals are sold to corporate and dealers in bulk.

5. Seeds

Seed is the basic and most critical input for sustainable agriculture. The response of other agricultural inputs depends on the quality of seeds used to a large extent. In the year 2009, with an objective to have presence across the agri-value chain, our Promoters had established 'Sri Sai Swarupa Seeds Private Limited', which was made a wholly owned subsidiary of our Company with effect from Fiscal year 2014. Our seeds business is research driven wherein we develop, produce, process and sell seeds across variety of field crop and vegetable crops. Our major crop seeds are paddy, maize, BT cotton, sunflower, wheat, mustard, sorghum sudan grass, grams in field crops and okra, chillies, tomato, brinjal, water melon, gourds, cole crops and leafy vegetables in the vegetable crops. We seek to produce open pollinated varieties of notified varieties, company research based self-varieties and hybrid seeds having high yield potentiality with abiotic and biotic stress tolerance. We have a DSIR accredited research laboratory where we have built a large repository of germplasm and from which we have developed wide varieties of hybrid and research varieties of seeds. We have developed, produced and commercialised seeds of different durations that are suitable for varying agro climatic conditions, soil conditions, drought and pest and diseases tolerance across different geographic regions in India. As on March 31, 2019, we produce 83 varieties of seeds crops for which we have received centralized seed license certifications for various different field and vegetable crops.

Research and Development:

We collect germplasm material from various sources, including research institutions from both public and private sector and from farmer's field as a local race collection and catalogue them on the basis of their unique traits. We store these germplasm lines in our germplasm bank under controlled environmental conditions. From these germplasm pools, we have developed different research varieties and hybrids through conventional

breeding. After thorough evaluation of products in different locations, both in state agriculture universities and by in-house multi location testing, we release various varieties or hybrids of different crops into the market.

Production Processes:

We supply breeder seed of hybrids or open pollinated varieties which are developed through research and development processes for production of quality foundation seed. A foundation seed is a parental seed to produce large scale production of hybrid seeds or varieties through contractual arrangements with seed growing farmers under the supervision of skilled production staff. Under these contractual arrangements, we retain ownership of the entire crop. We choose the location for production of the seeds across India, based on the agroclimatic conditions required for different crops, availability of skilled labour and other related infrastructure.

Seed Processing and Conditioning:

Once produced, we bring the seeds to our processing facilities which are located at Warangal, Telangana. We process and condition the seeds to enhance their physical parameters. Seed processing is based on physical parameters like seed size, length, weight, shape, texture of seed, colour and other quality parameters. During this process, we remove unwanted material, all under sized broken, damaged and malformed seeds along with dust to maintain good physical quality using different processing machineries. We have a maize cob drying facility to reduce the moisture level to optimum conditions to facilitate long term storage of seeds. We treat the seeds with chemicals, which is a prophylactic treatment against seeds borne and soil borne diseases and insects to protect the plant in early seedling stage. Seed treatment chemicals differ based on types of crops. These chemically treated seeds are called, treated seeds.

Quality Control:

After arrival of raw seeds from hybrid seeds production area, we draw samples from each lot and those seeds are sent to our seed testing lab where tests to check germination, genetic purity, physical purity and vigour to maximise seed yield are conducted by seed technology experts.

Supply Chain Management:

A strong supply chain management system is essential for us to ensure timely availability of our products to meet the demand for our products, which in turn requires quick turnaround time and high level of coordination between our production, storage facilities and our distributors. Our supply chain management system closely monitors and manages our operational processes, transportation and logistics and the storage space at our facilities in order to optimize our inventory position, reduce costs and to enhance our flexibility to adapt to changing patterns in consumer behavior and demand for our products.

Marketing:

We distribute our products for marketing through our brand "APURVA SEEDS" (trademark registered by our Subsidiary) across various states of India through our Kisan Seva Kendras as well as the existing network of dealers. For effective distribution of seeds, our subsidiary utilizes the depot network of our Company across India. Our marketing team and market development team visit the farmer's field and provide proper guidelines regarding agronomic package of practice to reap good yields. We also identify our product field and conduct farmer's field day to create awareness about products at the end of each crop sowing season. These extended services also play an important role in the product development and help us launch new products in a timely manner. We source BT Cotton genotype from Xylem Seeds Private Limited for marketing of genotypes in our brands. Further, through public private partnership mode, we also have a memorandum of understanding with Central Rice Research Institute, Cuttack ("CRRI") for production and commercialization of CRRI developed Paddy Hybrid (CRHR 32 or CR Dhan 701).

Our Manufacturing Facilities

Our Company operates three manufacturing facilities *viz*. one each at Balabhadrapuram and Biccavolu in East Godavari district of Andhra Pradesh and one in Koppal district, Karnataka and our seed processing unit is located in Warangal district, Telangana which is operated under our wholly-owned subsidiary, Sri Sai Swarupa Seeds Private Limited. We also have a waste heat recovery power plant at Biccavolu, Andhra Pradesh unit as well as Koppal, Karnataka unit generating power in order to optimally use the steam generated during the

manufacturing of sulphuric acid. The aggregate capacities of our waste heat recovery power plants is 2.5 MW (1.5 MW at Biccavolu facility in East Godavari, Andhra Pradesh and 1 MW at Koppal facility, Karnataka), which caters to our captive power requirements at our manufacturing facilities.

| Facility | Survey No. And Address | Area and type of construction | |
|--------------------------|---|------------------------------------|--|
| Biccavolu Facility | Survey No. 24/1, 2, 28/1, 23/1, 2, 21/2, 3, | 31 acres and 945 cents; includes | |
| | 30/1 and 23/3, Nallamilli Road, | RCC framed structure comprising | |
| | Biccavolu,East Godavari, Andhra | of 3 floors and sheds with AC | |
| | Pradesh, India | sheet roofs | |
| Balabhadrapuram Facility | Survey No. 248/4, 248/B-3, 248/B-2, | 3 acres and 24 cents; includes RCC | |
| | Door No. 8 – 256,Tata Nagar, | framed structure comprising of 1 | |
| | Balabhadrapuram, East Godavari, Andhra | floor and sheds with AC sheet | |
| | Pradesh, India | roofs | |
| Koppal Facility | Survey No. 108/2&3, and 109/2, 6,8 & 10, | 36 acres and 15 cents; includes | |
| | 108/4 & 5, 109/1, 2, 4, 5, 7, 9, 11, 12, 13 | Administrative building with RCC | |
| | and 14, 110/5 & 6 Halavarthy, Koppal, | roof comprising of 3 floors and | |
| | Karnataka, India | sheds with AC sheet roofs | |
| Warangal Facility (under | Survey No. 424/2, 3 & 5, Ananthsagar, | 2 acres and 525 cents; includes | |
| our Subsidiary) | Hasanparthy, Warangal | RCC framed structure comprising | |
| • | | of 3 floors with AC sheet roofs | |

Capacity and Capacity Utilisation for last 3 years

| Segment | Fisca | 1 2016 | Fiscal 2017 | | Fiscal 2018 | |
|----------------|-----------|-------------|-------------|-------------|-------------|-------------|
| | Installed | Capacity | Installed | Capacity | Installed | Capacity |
| | | | | | | |
| | Capacity | Utilisation | Capacity | Utilisation | Capacity | Utilisation |
| | | | | | | |
| | (MTPA) | (%) | (MTPA) | (%) | (MTPA) | (%) |
| Crop | 21,560 | 55.93 | 21,560 | 56.80 | 21,560 | 56.54 |
| Protection | | | | | | |
| Crop Nutrients | 5,55,000 | 38.03 | 5,55,000 | 30.28 | 5,55,000 | 24.11 |
| Veterinary | 34,560 | 98.25 | 34,560 | | 34,560 | 98.90 |
| Feed | | | | 98.91 | | |
| Supplements | | | | | | |
| Chemicals | 1,75,800 | 42.68 | 1,75,800 | 53.16 | 1,75,800 | 33.84 |

Utilities

Power: We have a connected load capacity of 100 KVA and 750 KVA for Balabhadrapuram facility and Biccavolu facility, respectively, from Eastern Power Distribution Company of A.P. Limited unit and 950 KVA for Koppal unit certified by the Electrical Inspectorate, Government of Karnataka.

In addition to the power drawn from the power distribution companies, our Company has also set-up a waste heat recovery plant at Biccavolu, Andhra Pradesh unit as well as Koppal, Karnataka unit, generating power in order to optimally use the steam generated during the manufacturing of sulphuric acid. We have a generating capacity of 1.5 MW and 1 MW at Biccavolu, Andhra Pradesh and Koppal, Karnataka respectively. The Biccavolu and Koppal plants have been approved by Electrical Inspectorate, Government of Andhra Pradesh and Electrical Inspectorate, Government of Karnataka respectively.

Further, as an alternative power source we also have DG sets of 1,000 KVA at Biccavolu facility and 63 KVA at Balabhadrapuram facility and 500 KVA at Koppal facility. The DG sets at Biccavolu and Balabhadrapuram facilities have been approved by Electrical Inspectorate, Government of Andhra Pradesh and the DG set at Koppal facility has been approved by Electrical Inspectorate, Government of Karnataka.

Water: Our total water requirement for consumption as sanctioned by the Pollution control authority is approximately about 748.00 kilo litres per day at Biccavolu facility, 2.00 kilo litres per day at Balabhadrapuram

facility and 482 kilo litres per day at the Koppal facility. We have 3 tubewells at Biccavolu facility, 2 tubewells at Balabhadrapuram facility and 2 tubewells at Koppal facility. Our Company has received the requisite permission from Ground Water Departments of Government of Andhra Pradesh and Government of Karnataka respectively. Further, water discharged during the manufacturing process is recycled for reuse. Our Company has also built rain water harvesting facilities at Biccavolu unit in Andhra Pradesh and Koppal unit in Karnataka. Biccavolu facility has 2 rain water harvesting tanks, each with capacity of 7,500 kilo litres, while the Koppal facility has 1 rain water harvesting tank with a capacity of 35,000 kilo litres.

Fuel: We use diesel for DG sets (generators) at our manufacturing facilities which are used as a standby arrangement for power. At present, we have 2 DG sets at Biccavolu facility with a total capacity of 1,000 KVA, 1 DG set at Balabhadrapuram facility with a total capacity of 63 KVA and 1 DG set at Koppal facility with a total capacity of 500 KVA.

Effluent Treatment and Disposal

The production process emanates effluents which are treated and discharged by existing effluent treatment plants. We have set up effluent treatment plants at Biccavolu facility in Andhra Pradesh and Koppal facility in Karnataka for treating the waste water that is discharged during the manufacturing of sulphuric acid. Effluent treatment plant is designed to treat all liquid effluents from the sulphuric acid plant. Normally liquid effluents are acidic due to leakages and seepages of acid from pumps, cooler and tanks. Liquid effluents are treated with milk of lime to neutralize the acidity. It is further ensured that any liquid effluent from plant has a pH between 6.5 to 8.5 only. Milk of lime is prepared in the slurry tank using powder hydrated lime and a measured quantity of milk of lime is added to it. Gases emanating from the stacks are treated in venture scrubber with a caustic soda solution to remove any unheated or unabsorbed SO₂ or SO₃ gases. We have also installed appropriate instruments and devised systems in our sulphuric acid plants to substantially bring down the noise and air pollution levels during plant start-ups and operations.

The various categories of effluent streams from different sections of the fertiliser plants and from the pesticide plants are collected through an exclusive epoxy lined drainage system into the equalisation tanks at effluent treatment plant. The effluents from various sections of the plant will have wide variations in their pH values and therefore, the first step in the effluent treatment plant is the pH correction. Our effluent treatment plant consists of two equalisation tank cum neutralization tanks where the pH is corrected to 7.5 to 8.0 by the addition of causticlye/milk of lime or hydrochloric acid. Two on-line pH meters are provided for the continuous monitoring of the inlet effluents to the effluent treatment plants and the neutralised effluents in the equalisation tanks.

The effluent from the equalisation tanks is then pumped through an on-line flow meter into a primary clarifier, where suspended solids in the effluent are settled down to the bottom of the clarifier by the addition of a suitable flocculent. The clarifier is of hi rate solid contact clarifier type with a sloppy bottom to collect the suspended solids to the bottom. The sludge settled at the bottom of the clarifier is drawn to the sludge drying beds for drying. The clear and treated effluent will be obtained from the clarifier overflow and it is collected into an aeration tank to decrease the odour after which it then goes to a secondary clarifier for the separation of fine solids which then overflows and it is finally collected into a treated effluent storage pond. The treated effluent is then pumped to the on-land irrigation system within the plant premise for the green belt development.

Environment Protection Measures

Our Company has deployed certain techniques to keep the surroundings clean of chemical impurities. Few of the techniques adopted by our Company are -

Alkali scrubbing system in sulphuric acid: During the normal operation of the sulphuric acid plant, the intermediate pass absorption tower and final absorption towers are sufficient for the complete absorption of the SO₃ produced from the processed gases and control the emissions effectively. However, additionally, we have set-up an alkali scrubbing system that takes care of any excessive emissions during the start-up periods and intermediate prolonged stoppages. We keep this alkali scrubbing system operating continuously for enhanced protection. The alkali scrubbing system consists of a dilute caustic solution tank, a venturi scrubber, a packed scrubbing tower and a caustic circulation pump. The unconverted SO₂ emissions during the start-up periods are scrubbed with dilute caustic soda solution in the venturi scrubber and in the packed tower. The residual gases after passing through the final absorption tower are treated with dilute caustic soda solution in the alkali scrubbing system by passing through the venturi scrubber and the packed towers. The residual gases of about 24,000 Nm3/hr, treated in the alkali scrubbing system, will be let out into the atmosphere through a chimney of

1,000 mm diameter of 50 mtr Height.

On-Line Analysers: An on-line analyser or the monitor for SO₂ emissions has been commissioned for the continuous monitoring of stack gases from the sulphuric acid plant; and an on-line monitor for measuring the pH of the Scrubber solution during the operation of the scrubber is also installed for effective operation of alkali scrubber.

Continuous Ambient Air Quality Monitoring ('CAAQM'): We have installed one CAAQM station in the Biccavolu unit, Andhra Pradesh to continuously monitor the ambient air quality. With CAAQM we are able to analyse the particulate matter (pm 10 and pm 2.50) and gases like sulphur dioxide, sulphur tri-oxide, nitrogen oxides, etc. in the ambient air. This enables us to control the operating parameters, thereby managing pollution.

Quality Control

We have a quality control laboratory at our Biccavolu facility, Balabhadrapuram facility, Warangal facility and our Koppal facility which monitors the quality of our major raw materials and finished goods. Our laboratory is equipped with various instruments like, electronic analytical balance, ph meter, muffle furnace, water distillation plant, magnetic stirrer, vaccum oven, vaccum pump, spectro-photometer, ion analyser, universal tensile tester, bulk density sieve shaker, conductivity meter, gutzeit apparatus, kjeldhal appartatus, etc. The raw materials and the finished products are subjected to various physical and chemical tests to check that they meet the required specifications.

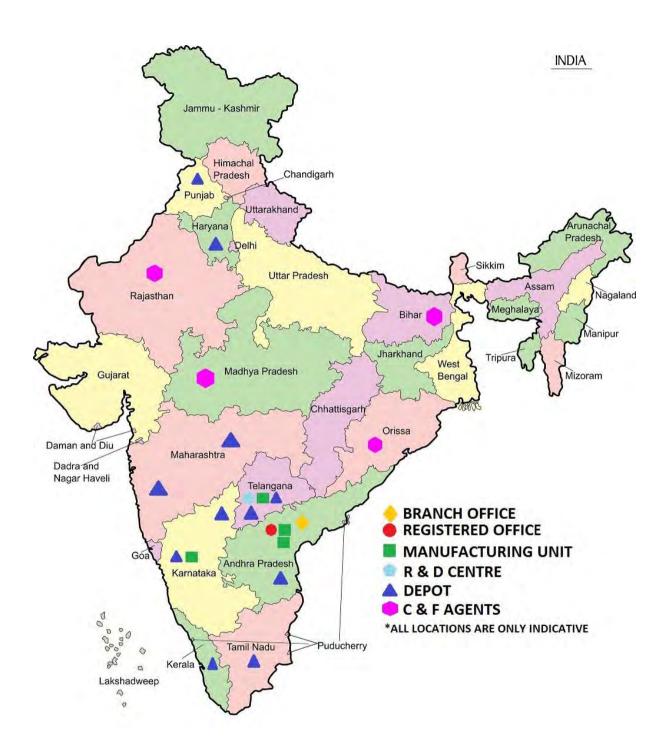
Further, we have received quality control certifications relating to our products and manufacturing facilities including EMS 14001:2015 certificate for operating as environmental management system for Biccavolu facility, Balabhadrapuram facility and Koppal facility with a scope of manufacturing and supply of pesticides, fertilizers, chemicals, API's and animal nutrients; OHSAS 18001:2007 certificate for operating as occupational health and safety management system for Balabhadrapuram facility, Biccavolu facility and Koppal facility having scope of manufaturing and supply of pesticides, fertilizers, chemicals, API's and animal nutrients; ISO 9001:2015 certificate for operating as quality management system for Balabhadrapuram facility and Bicaavolu facility with a scope of manufacturing and supply of pesticides, fertilizers, chemicals, bulk drugs and animal nutrients; license as per IS 5470:2002 for the product dicalcium phosphate animal feed grade for Biccavolu facility and license as per IS 1664:2002 for the product Mineral Mixture supplementing cattle feed type 1 and 2 for Biccavolu facility.

Marketing and Distribution

Our Company has a focused centralised marketing team consisting of 145 members as on March 31, 2019. The marketing function is structured region-wise to design and implement various marketing initiatives introduced by our Company for varied products which is further co-ordinated by a dedicated central office co-ordination cell. The focus of the marketing team of our Company to draw up a detailed marketing strategy based on the type of products and the markets catered to. We usually follow a two pronged marketing approach – one being direct approach to end customers; and second being, reaching out to current as well as prospective dealer network. Some of our direct marketing initiatives include (i) installation of stalls at kisan melas or fairs organised by agricultural departments across India; (ii) vehicle campaigning / farmer meets explaining the various products of our Company, application procedures and the related benefits; (iii) television commercials across regional and local channels; (iv) newspaper advertisements across regional and local newspaper; and (v) hoardings across the key markets. In order to provide support services to our end customers and dealers we have also set-up a dedicated toll-free helpline for delivering product information, technical details, etc. Further, with an objective to reach out to dealers, we have organised periodic dealer meets for product launch; new activities and entertainment initiatives.

We sell our products through a mix of Company operated retail outlets known as Kisan Seva Kendras and dealer network. As on March 31, 2019, we have 126 Kisan Seva Kendras based in East and West Godavari, Krishna, Srikakulam, Vizayanagaram and Visakhapatnam districts of Andhra Pradesh, Warangal district of Telangana and Koppal, Bellary, Raichur and Gadag districts of Karnataka. Further, we also sell our products through a wide distribution network of approximately 8,000 dealers spread across India to whom we sell from our 11 depots and 4 C & F Agents.

For details on our Company's footprint, please refer the geographical representation given below (not to scale):



Human Resources

Our human resource policies are aimed towards creating a skilled and motivated work force. We believe in recognizing talent and potential in our employees and encouraging them to take additional responsibilities. Based on performance, we calibrate our employees and reward performance and loyalty by preferring in-house promotions to lateral hiring. We conduct functional and behavioural training for our employees to develop skills set in each employee that complements their key responsibility areas, and helping them perform with improved efficiency. We also train our employees to assume cross-functional responsibilities.

Our total employee benefit expenses, as a percentage of our total revenue, on consolidated basis, for Fiscals 2014, 2015, 2016, 2017 and 2018 is 2.48%, 3.60%, 4.99%, 5.71% and 5.36% respectively. We provide continuous training to our customer sales representatives working at our retail chain Kisan Seva Kendras, from time to time, to ensure that our employees have the skills to meet our customers' demands, explain our customers about our products and its specification and help them choose the correct product for their agriculture. Further, to provide motivation to our employees, we follow a system of performance-linked incentives, linking individual performances to targets for employees both at the frontend and at the backend. To ensure performance and quality of work of our employees, we have a performance appraisal system, with a view to reward them and also to set a corrective mechanism to understand the support required and developmental needs of the employees to meet their targets. The performance appraisal for each employee is conducted on a half yearly basis and if an employee's performance meets the expected levels, such employee will be eligible for an increase in salary.

Our employees are not unionized and our operations have not been interrupted by any work stoppage, strike, lockout, demonstration or other labour or industrial disturbance. We have not experienced any industrial disputes and further our attrition level has been commensurate with the industry standards. Our work processes and skilled resources together with our strong management team have enabled us to successfully implement our growth plans.

Our employees contribute significantly to our business operations. As on March 31, 2019, we had a total workforce of 1,332 (including 130 contract labourers) across our Registered Office, manufacturing units, depots and Kisan Seva Kendras.

The break-up of employees of our Company can be summarised as follows:

| Category | Balabhadrapuram unit / Registered | Biccavolu Unit | Koppal Unit | Kisan Seva Kendras | Depots |
|--------------------------------|--------------------------------------|-------------------|----------------|-----------------------|--------|
| | Office | | | Stores | |
| Management | 3 | 0 | 0 | 0 | 0 |
| Accounts | 13 | 4 | 8 | 0 | 0 |
| Managerial & Supervisory staff | 16 | 9 | 15 | 30 | 0 |
| Administration | 38 | 67 | 23 | 31 | 24 |
| Marketing | 97 | 0 | 48 | 0 | 0 |
| Skilled / semi - Skilled | 18 | 210 | 86 | 275 | 6 |
| Unskilled workers | 7 | 119 | 59 | 0 | 0 |
| Contract labourers | 20 | 50 | 60 | 0 | 0 |
| Total | 212 | 459 | 299 | 336 | 30 |

The breakdown of our employees by remuneration for Fiscal 2019, is summarized in the following table:

| Remuneration Amount (₹) per annum | Number of Employees | | |
|-----------------------------------|---------------------|--|--|
| 500,000 to 1,000,000 | 35 | | |
| 1,000,000 to 5,000,000 | 11 | | |
| Above 5,000,000 | Nil | | |

For the Fiscal 2018, our Company had employed 130 contract laborers across our Registered Office and manufacturing units. Our Company is in compliance with the Contract Labour (Regulation and Abolition) Act, 1970 and Rules made thereunder.

Competition

For agri input products, the Indian agrochemicals market is highly fragmented in nature. The market for the production, distribution and retailing of agrochemicals is competitive in India. Certain competitors may be larger than us and may have significantly greater financial resources than us. As a result, to remain competitive in our markets, we continuously strive to reduce our costs of production, transportation and distribution and improve our operating efficiencies. We believe, some of our major competitors are Coromandel International Limited, Chambal Fertilisers and Chemicals Limited, Rallis India Limited, PI Industries Limited, Insecticides India Limited, Dhanuka Agritech Limited, etc. The basis of competition includes availability of products, product range and price of agrochemicals.

Corporate Social Responsibility ("CSR")

Our Company's CSR Policy was adopted on June 12, 2015 in accordance with Section 135 of the Companies Act, 2013, Companies (Corporate Social Responsibility Policy) Rules, 2014 and Schedule VII of the Companies Act, 2013. This policy is aimed at addressing specific social concerns, contributing to local communities where our Company has presence and involving our Company's employees in our Company's CSR initiatives. The Companies Act, 2013 introduced provisions relating to CSR, pursuant to which our Company is required to spend, in each financial year, at least 2.0% of its average net profits during the three immediately preceding financial years towards one of the specified CSR activities. Our Company has incurred ₹ 1.39 million for the Fiscal 2016, ₹ 1.42 million for the Fiscal 2017 and ₹ 0.19 million for the Fiscal 2018.

As part of the CSR initiatives, our Company supported initiatives in rural development that included spending on drinking water plants and other projects like sports, school books, green belt development etc.

Our Company was required to spend $\stackrel{?}{\underset{?}{?}}$ 6.50 million in Fiscal 2018 towards CSR activities. However, the actual expense incurred by us was $\stackrel{?}{\underset{?}{?}}$ 0.19 million. The reason for such shortfall is due to lack of identification of projects.

Insurance

Our operations are subject to hazards inherent to manufacturing facilities such as risk of equipment failure, work accidents, fire, earthquakes, flood and other force majeure events and explosions including hazards that may cause injury and loss of life, severe damage to and the destruction of property and equipment and environmental damage.

Our principal types of insurance coverage include standard fire and special perils insurance policy which covers hazardous and non-hazardous goods stored in warehouses, retail shops, manufacturing units and also covers property lost or damaged due to earthquakes and motor vehicle insurance policy. Further, we have worker's welfare insurance policy which covers employees working for our Company and money insurance policy which covers the cash in safe in the retail shops of our Company.

Intellectual Property

We do not own our corporate logo "T" and have obtained non-exclusive rights to use it from KPR Foundation, a trust through a Trademark License Agreement dated September 24, 2015 for a royalty of 0.05% of net sale of our Company per annum. KPR Foundation has filed the application for the registration of corporate logo before Registrar of Trademarks, Chennai and the same is approved and registered as on date of this Red Herring Prospectus. This agreement expires on September 23, 2020 and there can be no assurance that we will be able to renew this agreement on the same terms or at all. The current trustees of KPR Foundation are Papa Reddy Kovvuri, Venkata Mukunda Reddy Karri and Rajasekhar Reddy Kovvuri.

As on March 31, 2019, our Company has 72 Trademarks registered in its name and has 2 applications pending with the Trademark Registry, Chennai for the products manufactured by us.

Further, our Subsidiary has 12 trademarks registered in its name with the Trademarks Registry, Chennai, for the products manufactured by our Subsidiary. For further details in relation to the risk relating to our intellectual property, please refer to the section titled "*Risk Factors*" on page 18 of this Red Herring Prospectus.

Our Properties

Our Registered office which is situated at Door No. 8-256, Tata Nagar, Balabhadrapuram – 533 343, Andhra Pradesh is owned by our Company. Our Company has set up three manufacturing facilities, located at Balabhadrapuram and Biccavolu, both in East Godavari in Andhra Pradesh; and Koppal, in Karnataka, all of which are owned by the Company. In addition to the same, we have land at Aurangabad, Maharashtra and Trichy, Tamil Nadu for any future expansion opportunity. Further, as on March 31, 2019, our Company has 11 depots, across India through which we distribute our products to dealers. Out of the 11 depots, we own 3 depots and have taken 8 depots on leasehold basis from third parties. In addition to our depots, we have 4 C & F arrangements with various parties. We also operate 126 Company operated retail chain stores under the name of "Kisan Seva Kendra" which are based in East and West Godavari districts, Krishna district, Srikakulam district, Vizianagaram district and Visakhapatnam district of Andhra Pradesh, Warangal district of Telangana and Koppal, Raichur, Gadag and Bellary district of Karnataka. Out of the 126 Kisan Seva Kendras, we own 1 Kisan Seva Kendras and have taken 125 Kisan Seva Kendras on short term or long term lease hold basis from third parties.

The aggregate rent paid by our Company on consolidated basis for the Fiscal 2018 for all short-term and long-term leases is ₹ 37.92 million.

KEY REGULATIONS AND POLICIES

The following is an overview of the important laws, regulations and policies which are relevant to our business in India. The description of law, regulations and policies set out below are not exhaustive, and are only intended to provide general information to Bidders and is neither designed nor intended to be a substitute for professional legal advice.

Except as otherwise specified in this Red Herring Prospectus, taxation statutes such as the Income Tax Act, 1961 and Goods and Service Tax, various labour laws and other miscellaneous laws apply to us as they do to any other Indian company. The statements below are based on the current provisions of Indian law, and the judicial and administrative interpretations thereof, which are subject to change or modification by subsequent legislative, regulatory, administrative or judicial decisions.

BUSINESS RELATED LAWS

The Fertilizer (Control) Order, 1985

The Government of India has passed the Fertilizer (Control) Order, 1985 ("Order") in exercise of the powers conferred to it under Section 3 of the Essential Commodities Act, 1955. As per the provisions of this Order, the Government of India has wide powers to regulate the trade in fertilizers across India. As per provision 7 of the Order, no person shall sell or carry on the business of selling fertilizer without obtaining prior permission of the state government. The state government under provision 10 has the power to issue license for trading in fertilizers for a period of three years, which may be renewed, suspended or cancelled at its discretion. Under provision 8, any person intending to sell or offer for sale as industrial dealer has to make an application in Form A together with the certificate of source in form O and thereafter the controller shall grant registration in Form B. Further, Provision 15 states that the state government has power to issue a certificate of manufacture, without which no person can carry on the business of manufacture of mixtures of fertilizers, organic fertilizer and biofertilizer which shall be valid for period of 3 (three) years. The Government of India also has the power to regulate prices and also has the power to direct manufacturers/importers to sell fertilizers to particular States, in order to ensure fair and equitable access to farmers across India.

The Insecticides Act, 1968 and Insecticides Rules, 1971

The Insecticides Act, 1968 ("Insecticides Act") is an Act to regulate import, manufacture, sale, transport, distribution and use of insecticides with a view to prevent risk to human beings or animal and other matters connected therewith. Insecticides Rules, 1971 were formulated under the Insecticides Act. Any person desiring to import or manufacture any insecticide is required to apply to the registration committee for the registration of such insecticide under section 9(1) and as per the Insecticides Rules 6, the application shall be made in Form I and there shall be a separate application for each such insecticide. The certificate of registration granted shall be in form II or IIA. Any person desiring to manufacture or sell, stock or exhibit for sale or distribute any insecticide may make an application to the licensing officer for the grant of license within 17 months from the date of such commencement under section 13(1) in form III and form IV as per Insecticides Rule 9. A license granted shall be valid for the period specified therein and the same needs to be renewed from time to time. Section 27 states that no person shall himself, or by any person on his behalf, import or manufacture any misbranded insecticide, any insecticide which for the time being has been prohibited under the Insecticides Act. As per the Insecticides Act, the insecticides, which are manufactured need to be packaged, labelled, transported and stored according to the procedure enumerated under the Insecticides Act.

Pesticides Management Bill, 2017

The Pesticides Management Bill, 2017 ("Pesticides Bill") is proposed as a step towards promoting safe use of pesticides and seeks to regulate the manufacture, inspection, testing and distribution of pesticides. The Pesticides Bill replaces the Insecticides Act, 1968. It establishes a system of licensing as well as the setting up of a registration committee to register pesticides. It establishes a central pesticides board to advise the government on matters related to pesticide regulation, manufacture, use and disposal and registration committee to register pesticides. No pesticide can be registered unless tolerance limits for its residues on crops and commodities are specified under the Food Safety and Standards Act, 2006. Further, it also establishes a procedure to license manufacturers, distributors and retailers of pesticides, to be administered by state governments. However, the Pesticides Bill is currently pending in Rajya Sabha.

Drugs and Cosmetics Act, 1940 and Drugs and Cosmetics Rules, 1945

The Drugs and Cosmetics Act, 1940 regulates the import, manufacture, distribution and sale of drugs and cosmetics. The Central Government has passed the Drugs and Cosmetics Rules, 1945 in exercise of powers conferred by sections 6(2), 12, 33 and 33-N of the Drugs and Cosmetics Act, 1940. Pursuant to rule 69 of the Drugs and Cosmetics Rules 1945, application for grant or renewal of license to manufacture for sale or for distribution of drugs, other than those specified in Schedules C and C(1) shall be made to the licensing authority appointed by the state government in form 24F. License granted under Form 25 shall be valid for period of five years according to Rule 72. Further Rule 85 of the rules states that a licensee may be directed to stop manufacture, sale or distribution of the said drugs if the licensee fails to comply with any of the conditions of the license or any provisions of the Act or rules.

The Essential Commodities Act, 1955

The Essential Commodities Act, 1955 (the "Essential Commodities Act") provides for the regulations relating to production, supply, distribution, trade and commerce of the commodities that are declared as essential, for maintaining or increasing supplies of any essential commodity or for securing their equitable distribution and availability at fair prices. Fertilisers and heavy chemicals (whether organic or inorganic) are categorized as essential commodities under the Essential Commodities Act. The ministries/ departments of central government have issued control orders for regulating production, distribution, and quality aspects pertaining to the commodities which are essential and administered by them.

The Seeds (Control) Order, 1983

The Seeds (Control) Order, 1983 (the "Seeds Control Order") issued under the Essential Commodities Act necessitates every person carrying on the business of selling, exporting, or importing seeds to obtain a license. Provision 3(1) of the Seeds Control Order states that no dealer shall sell, export or import seeds in contravention to the terms and conditions of the license granted under the Seeds Control Order. As per Provision 6, every license granted shall be valid for a period of three years from the date of its issue unless previously suspended or cancelled.

In order to obtain a license for selling exporting or importing of seeds, an application shall be made in duplicate in the prescribed form A along with the prescribed fee to the licensing authority under provision 4 and the licensing authority, if it thinks fit, grants a license in form B under provision 5. The license can be renewed by the holder of the license under provision 7 by making an application for renewal in form C together with a fee of ₹ 20.

Under the Seeds Control Order, every dealer is required to maintain books, accounts and records relating to his business as directed by the state government. He shall also submit a monthly return relating to his business for the preceding month by the 5th day of every month.

Pursuant to the Seeds Control (Amendment) Order, 2006, every dealer of seeds in notified kind or variety or other than notified kind or variety of seeds shall ensure that the standards of quality of seeds claimed by him shall conform to the standards prescribed for the notified kind or variety of seeds under Section 6 of the Seeds Act, 1966 (54 of 1966) and any other additional standards relating to size, colour and content of the label as may be specified.

The Seeds Act, 1966

The Seeds Act, 1966 (the "Seeds Act") regulates the quality of certain seeds for sale. The central government may set up a central seed committeefor the purpose of advising the central government and state governments on matters arising out of the Seeds Act. After consultation with the committee, if the central government is of the opinion that it is necessary to regulate the quality of seed of any kind or variety to be sold for purposes of agriculture, it may, by notification in the official Gazette, declare such kind or variety to be a notified kind or variety for the purposes of this act. The state government or the central government may by notification in the official gazette establish certification agency to grant certificate under section 9 for any person selling, keeping for sale, offering to sell, bartering or otherwise supplying any seed of any notified kind or variety. If any person contravenes any provision under the Seeds Act, then the person shall be punishable with fine which may extend to ₹500 for the first offence and for the second offence imprisonment for term which may extend to 6 months or fine which may extend to ₹1000, or with both under section 19 of the Seeds Act.

The Seeds (Amendment) Act, 1972, enables the central government to establish a central seed certification board, by notification in the official gazette for advising the central government and the state governments on all matters relating to certification and to co-ordinate the functioning of the agencies under the Seeds Act.

The Seeds Rules, 1968

The Seeds Rules, 1968 (the "**Seeds Rules**") contain provisions pursuant to the Seeds Act. It contains provisions relating to certification, selling, fastening, dispatch and analysis of samples of seeds. The certification agency outlines the procedure for submission of applications and for growing, harvesting, processing, storage of seeds which are going to be certified. Certification of seeds ensures that the seed lots are of a certain variety and standard. For obtaining a certificate, the applicant must make an application in form I in line with the procedure outlined by the certification agency for submission of applications under rule 15 and thereafter the certificate is granted by the certification agency in form II under rule 17. The Seeds Rules requires each container to be marked or labeled when a seed of a notified kind or variety is offered for sale.

The Seeds Bill, 2011

The Seeds Bill, 2011 (the "Seeds Bill"), as amended, was first introduced in the year 2004. The Seeds Bill was passed in the Lok Sabha. However, the Bill is pending to be passed in the Rajya Sabha. The bill was introduced for keeping a check on the quality of seeds produced for sale. Under the Seeds Bill, every kind or variety of seed which is intended to be sold shall be registered. Where the seed of a registered kind or variety is sold to a farmer, the producer, vendor or distributor shall disclose the expected performance of such kind or variety under a given set of conditions. In case the performance is not up to the set standards, the farmer may claim compensation from such producer, vendor or distributor, as determined by the compensation committee. The Seeds Bill provides for the setting up of the compensation committee as prescribed by the central government. It also provides for appellate mechanism against the decisions of the compensation committee.

The National Seeds Policy, 2002 ("National Seeds Policy")

The Seeds Act, Seeds (Control) Order and the New Policy on Seeds Development, 1988 (the "New Policy on Seeds Development") form the basis of promotion and regulation of the Indian seeds industry. The New Policy on Seeds Development led to phenomenal development. The main objectives of the National Seeds Policy were to provide an appropriate climate for the seeds industry in order to utilize the available and prospective opportunities, protecting the interests of Indian farmers and the conservation of agro-biodiversity.

The India seed programme under the National Seeds Policy aims to stimulate the rate of seed production. It also looks into the matters relating to assurance of the quality of the seeds produced, its marketing and distribution, and infrastructure facilities. With the financial support of NABARD, commercial and co-operative banks, the seed industry is getting a boost. Various incentives are being provided to the domestic seed industry. Importation and exportation of seeds is also encouraged. The National Seeds Policy is said to double the food production of India.

New Policy on Seed Development, 1988

This policy aims to provide farmer the best planting material available in the world so as to increase productivity and thereby increasing farm income and export earnings. This policy covers the import of seeds of coarse cereals/ pulses/ oil seeds; vegetable and flower seeds; bulbs/tubers of flowers; cuttings/ saplings, etc, of flowers; and seeds and planting material of fruits. The import of seeds of coarse cereals/pulses/oil seeds is permitted for a period not exceeding two years by companies that have technical/financial collaboration with companies abroad, provided that the latter agree to supply parental lines/nucleus or breeder seed technology to the Indian firm within two years of first shipment of commercial consignment.

Andhra Pradesh Factories and Establishments (National, Festival and Other Holidays) Act, 1974

The Act applies to the factories established in the state of Andhra Pradesh wherein every employee shall be allowed in each calendar year a holiday of one whole day on the 26th January, 1st May, the 15th August and the 2nd October and four other holidays each of one whole day for such festivals. Where an employee works on any holiday allowed under Section 3, he shall, at his option, be entitled to twice the wages for such day and to avail himself of a substituted holiday with wages on one of the three days immediately before or after the day on

which he so works.

Every employer shall maintain a register and it shall be produced whenever it is required by the inspector having jurisdiction over the area, however no separate register needs to be maintained if the inspector having jurisdiction over the area in which the factory establishment is situated is satisfied that the particulars required are contained in any other register maintained by the employer. A strict vigil is reserved on the employers by imposing a penalty of one hundred and fifty rupees and for a second and subsequent offence may extend to seven hundred and fifty rupees.

The Karnataka Industrial Establishments (National and Festival Holidays) Act, 1963

The Act provides for the grant of national & festival holidays to persons employed in industrial establishments in the State of Karnataka.

The Act applies to any industrial establishment in the State of Karnataka wherein employees are entitled for national holidays on 26th January, 1st May, 15th August, 2nd October and 1st November plus other five festival holidays in each calendar year. But, in case of undertakings of GoI, the number of such holidays will be seven. In case of general elections to the Lok Sabha and Vidhana Sabha and in case of any bye election, a holiday shall be given to all employees on polling day. Where an employee works on any holiday allowed under Section 3, he shall, at his option, be entitled to twice the wages for such day and to avail himself of a substituted holiday with wages on one of the three days immediately before or any other day at the same rate. The penalty imposed to an employer who contravenes the provisions of the Act may be fined up to one hundred and twenty-five rupees and for the second offence may extend to two hundred and fifty rupees.

The Apprentices Act, 1961

The Apprentices Act, 1961 ("Apprentices Act") is an Act to provide regulation and control of training of persons who are undergoing course of training in any industry or establishment pursuant to a contract of apprenticeship. Further, the Apprenticeship Act states that for a person to be qualified as apprentice to undergo apprenticeship training, the person shall not be less than 14 years and not less than 18 years for designated traders related to hazardous industries and have to comply with standards of education and physical fitness as may be prescribed. No person can be engaged as an apprentice to undergo apprenticeship training unless that person has entered into a contract with the employer. The contract of apprenticeship has to be sent by the employer within 30 days to the Apprenticeship Adviser who registers the contract within 30 days from the date of the receipt.

Conservation of Foreign Exchange and Prevention of Smuggling Activities Act, 1974

Conservation of Foreign Exchange and Prevention of Smuggling Activities Act, 1974 ("COFEPOSA Act") is an Act to prevent detention in certain cases for the purposes of conservation and augmentation of foreign exchange and prevent smuggling activities. COFEPOSA Act provides for the Central or State Government not below the rank of Joint Secretary or Secretary respectively to pass orders for detention of any person to prevent him from (i) smuggling goods, (ii) abetting the smuggling of goods, (iii) engaging in transporting or concealing or keeping smuggled goods; (iv) dealing in, smuggled goods otherwise than by engaging in transporting or concealing or keeping smuggled goods; and (v) harbouring persons engaged in smuggling goods or in abetting the smuggling of goods. The detention order may be executed for the execution of warrants of arrest under the Code of Criminal Procedure, 1973. The maximum period of detention for cases in which the persons may be detained for period longer than three months without obtaining the opinion of Advisory Board is 2 (two) years and to the cases in which the persons may be detained for period longer than three months without obtaining the opinion of Advisory Board is not applicable is 1 (one) year.

ENVIRONMENTAL LAWS

Environment Protection Act, 1986

The Environment Protection Act, 1986 (the "Environment Protection Act") contains provisions for the protection and improvement of the environment on the whole. Environmental legislations such as the Water (Prevention and Control of Pollution) Act 1974 ("Water Act") as amended, the Air (Prevention and Control of Pollution) Act, 1981 ("Air Act") as amended, and the Environment Protection Act, 1986 ("Environment Act") as amended must be complied with while undertaking manufacturing projects.

Under the Environmental Protection Act, the central government executes various functions including coordination of the activities performed by the state governments, planning and execution of nation-wide programmes for the prevention and control of environmental pollution, laying down standards for the emission or discharge or environmental pollutants, providing safeguards against accidents causing environmental pollutions.

Environment (Protection) Rules, 1986

The Rules set standards for emissions or discharge of environmental pollutants from the industries, operations or processes, for protecting and improving the quality of the environment and preventing and abating environmental pollution.

Prohibitions and restrictions on the location of industries and the carrying on processes and operations in different areas are laid down by the Central Government after considering factors such as standards for quality of environment in its various aspects laid down for an area, the maximum allowable limits of concentration of various environmental pollutants (including noise) for an area, the likely emission or discharge of environmental pollutants from an industry, process or operation proposed to be prohibited or restricted, the topographic and climatic features of an area. The biological diversity of the area which, in the opinion of the Central Government needs to be preserved, amongst other factors.

Manufacture, Storage and Import of Hazardous Chemical Rules, 1989

The Manufacture, Storage and Import of Hazardous Chemical Rules, 1989 ("Hazardous Chemical Rules") were made in exercise of the powers conferred under section 6, 8 and 25 of the Environment (Protection) Act, 1986 for the industrial activity in which a hazardous chemical maybe involved. Under Rule 7, an occupier has to submit a written report to the concerned authority about the notification of sites containing the threshold quantity or more of an additional hazardous chemical. Also, Rule 10 prohibits the occupier to undertake an industrial activity unless he has prepared a safety report on that industrial activity and that report has to be submitted to the concerned authority at least ninety days before commencing that activity. Further it is stated that every container of hazardous chemical has to be clearly labelled or marked.

Water (Prevention and Control of Pollution) Act, 1974

Water (Prevention and Control of Pollution) Act, 1974 (the "Water Act") aims to prevent and control water pollution. The Water Act provides for the constitution of a central pollution control board ("CPCB") and state pollution control boards ("SPCBs").

The CPCB, constituted by the Central Government, performs scores of functions which comprise advising the central government in matters relating to prevention and management of water pollution, coordinating the activities of the SPCBs and resolving disputes among them, if any, taking care of the water pollution by organizing programmes through mass media, collecting data relating to water pollution and the stipulation of measures for the prevention and control of water pollution. The streams and wells are required to be maintained according to the standards prescribed by the CPCB. The SPCBs are in turn responsible for the planning of programs for the prevention and management of pollution of streams and wells, collecting and disseminating information relating to water pollution and its prevention and control, inspection of sewage or trade effluents, works and plants for their treatment and to review the specifications and data relating to plants set up for treatment and purification of water and laying down or annulling standards for treatment of trade effluents to be discharged. This legislation prohibits any person from establishing any industry, operation or process or any treatment and disposal system, which is likely to discharge trade effluents into a stream, well or sewer without the prior consent of the relevant SPCB.

Water (Prevention and Control of Pollution) Cess Act, 1977

Water (Prevention and Control of Pollution) Cess Act, 1977 ("Water Cess Act"), as amended states that every person carrying on any industry is required to pay cess for the purpose specified in the Water Cess Act. The cess shall be calculated on the basis of water consumed by those persons at such rate as specified in the Water Cess Act. However, these persons shall be entitled to a rebate of 25% if they install any plant for the treatment of sewage or trade effluent, provided they do not consume water in excess of the maximum quantity prescribed for that category of industries and also comply with the provisions relating to restrictions on new outlets and

discharges under the Water Act or any standards laid down under the Environment Act. For recording the amount of water consumption, every industry is required to install meters as prescribed. Non-payment of cess within the specified time may lead to imposition of penalty. In case if any person, liable to pay cess under the Water Cess Act, wilfully or intentionally evades or attempts to evade the payment of such cess, shall be punishable with imprisonment which may extend to six months or a fine which may extend to ₹1,000/- or both.

Air (Prevention and Control of Pollution) Act, 1981

Air (Prevention and Control of Pollution) Act, 1981 ("Air Act") envisages the prevention, control and abatement of air pollution, by the establishment of boards for conferring on and assigning to such boards powers and functions as prescribed under the Air Act. Pursuant to the provisions of the Air Act, as amended, no person shall establish or operate any industrial plant in an air pollution control area without the prior consent of the state board. No person operating any industrial plant in any air pollution control area is permitted to discharge the emission of any air pollutant in excess of the standards laid down by the SPCBs. Any contravention to the provisions of the Air Act may lead to imprisonment of up to six years and a fine as may be deemed appropriate.

The CPCB and the SPCBs constituted under the Water Act are to perform functions under the Air Act for the prevention and control of air pollution. The Air Act aims to prevent and control air pollution. It is mandated under the Air Act that no person may, without the prior consent of the relevant SPCB, establish or operate any industrial plant in an air pollution control area.

Environment Impact Assessment Notifications

The Environment Impact Assessment Notification S.O.60(E), issued on January 27, 1994 ("1994 Notification") under the provisions of the Environment Act, as amended, prescribes that for the construction of certain power projects specified in the 1994 Notification, in the case of new projects. The environmental clearance must be obtained from the ministry of environment and forest ("MoEF") according to the procedure specified in the 1994 Notification. No construction work, preliminary or other, relating to the setting up of a project can be undertaken until such clearance is obtained.

The clearance granted is valid for a period of five years from the commencement of the construction or operation of the project. The project developer / manager concerned are required to submit a half yearly report to the impact assessment authority to enable it to effectively monitor the implementation of the recommendations and conditions subject to which the environmental clearance has been given. If no comments from the impact assessment authority are received within the time limits specified above, the project will be deemed to have been approved by the project developer / manager.

On September 14, 2006, the Environmental Impact Assessment Notification S.O. 1533 ("2006 Notification") superseded the 1994 Notification. Under the 2006 Notification, the environmental clearance process for new projects consists of four stages – screening, scoping, public consultation and appraisal. After completion of public consultation, the applicant is required to make appropriate changes in the draft environment impact assessment report and the environment management plan. The final environment impact assessment report has to be submitted to the concerned regulatory authority for appraisal. The regulatory authority is required to give its decision within 105 days of the receipt of the final environment impact assessment report.

Hazardous Waste (Management and Handling) Rules, 1989

Hazardous Waste (Management and Handling) Rules, 1989 ("Hazardous Waste Rules") provides that it is the responsibility of the occupier and the operator of the premises to look into matters relating to proper collection, reception, treatment, storage and disposal of hazardous wastes. The occupier, transporter and operator of a facility shall be liable for damages caused to the environment resulting due to improper handling and disposal of hazardous waste. For this, the occupier shall obtain an authorization from the relevant SPCBs. The SPCBs are empowered to cancel the authorization issued under the Hazardous Waste Rules if such persons fail to comply with any of the provisions of the Hazardous Waste Rules. Penalty for the contravention of the provisions of the Hazardous Waste Rules includes imprisonment up to 5 (five) years and imposition of fine as may be specified in the Environment Act or both.

Hazardous and Other Wastes (Management and Transboundary Movement) Rules, 2016.

The Hazardous and Other Wastes (Management and Transboundary Movement) Rules, 2016 notified by the

Union environment ministry on Sunday replaces its older version made in 2008. The new rules distinguish hazardous waste from others such as waste tyre, paper waste, metal scrap and used electronic items. The rules recognize the latter as a resource for recycling and reuse supplementing industrial processes, thereby reducing the load on the country's resources.

Among other items banned for import are waste edible fats and oil of animals, household waste, tyres for direct re-use purpose, solid plastic wastes, including PET bottles, waste electrical and electronic assemblies scrap and other chemical wastes especially in solvent form.

The rules make state governments responsible for environmentally sound management of hazardous and other wastes and mandate them to set up industrial space or sheds for recycling, pre-processing and other utilization of hazardous or other waste.

Waste Management hierarchy in the sequence of priority of prevention, minimization, reuse, recycling, recovery, co-processing; and safe disposal has been incorporated. All the forms under the rules for permission import/export, filing of annual returns, transportation, etc. have been revised significantly, indicating the stringent approach for management of such hazardous and other wastes with simultaneous simplification of procedure.

The basic necessity of infrastructure to safeguard the health and environment from waste processing industry has been prescribed as Standard Operating Procedure (SOPs), specific to waste type, which has to be complied by the stakeholders and ensured by SPCB/PCC while granting such authorisation.

The import of metal scrap, paper waste and various categories of electrical and electronic equipment for re-use purposehas been exempted from the need of obtaining Ministry's permission.

The basic necessity of infrastructure to safeguard the health and environment from waste processing industry has been prescribed as Standard Operating Procedure (SOPs) specific to waste type.

The Explosives Act, 1884 and Explosives Rules, 2008

The Explosives Act, 1884 ("**Explosives Act**") is an act which regulates the manufacture, possession, use, sale of explosives. In exercise of the powers conferred under the Explosives Act and in supersession of Explosives Rules, 1983, the central government makes the Explosives Rules, 2008 ("**Explosives Rules**") to regulate or prohibit, except under and in accordance with the conditions of a license granted as provided by those rules, the manufacture, possession, use, sale, transport, import and export of explosives, or any specified class of explosives.

Where a person makes an application for license, the prescribed authority shall, subject to the provisions of the Explosives Act, either grant the license or refuse to grant the same. Under rule 7 of the Explosives Rules, the licensing authority shall grant a license where it is required for the purpose of manufacture of explosives if the licensing authority is satisfied that the person by whom license is required possesses technical know-how and experience in the manufacture of explosives and where it is required for any other purpose, if the licensing authority is satisfied that the person by whom license is required has a good reason for obtaining the same. Rule 106 states that the licensing authority may grant a license for a period of 6 months for import export of explosives or for 5 years in case of manufacture of explosives.

Public Liability Insurance Act, 1991

Public Liability Insurance Act, 1991 ("**Public Liability Act**") provides for the public liability insurance for the purpose of providing immediate relief to the persons affected by accident occurring while handling any hazardous substance and for matters connected therewith. Under the Public Liability Act, every owner or controller of hazardous substances is required to take out one or more insurance policies providing for contracts of insurance stating that he is insured against the liability to give relief before he starts handling the hazardous substance. Consecutively, he is required to renew the abovementioned policies from time to time before their expiry so that the insurance policies remain valid throughout the period during which such hazardous waste is handled.

The Public Liability Act empowers the central government to establish the environment relief fund by notification in the official gazette. Pursuant to the provisions of the Public Liability Insurance Rules, 1991,

every owner or handler is obliged to contribute to the environment relief fund a sum equal to the premium payable to the insurer. Every contribution to the environmental relief fund shall be payable to the insurer, together with the amount of premium.

LABOUR LAWS

Factories Act, 1948

Factories Act, 1948 ("Factories Act") regulates the provisions relating to labour in factories. The Factories Act defines a factory as any premises on which ten or more workers are employed or were employed on any day of the preceding twelve months and on which an electronic manufacturing process is carried on. Further, it also includes any premises on which twenty or more workers are employed or were employed on any day of the preceding twelve months and on which a manufacturing process is ordinarily carried on without the use of electricity. The applicant needs to submit the prior plans and obtain the approval of the respective state government for the establishment, registration and licensing of factories. The provisions for the same are contained in the rules made by the respective state governments.

The Factories Act defines occupier of a factory as the person who has ultimate control over the factory. In case of a company, any one of the directors shall be deemed to be the occupier. Fifteen days before the occupier begins to use the factory premises, he shall send a notice to the chief inspector in writing containing details of the factory (name and situation) and the occupier (name and address). The occupier is responsible for varied functions including the health, safety and welfare of the workers, maintenance of the plant and systems operating in the factory, safety and risk-free environment in relation to the use, handling, storage and transport of substances, monitoring the work environment. The Factories Act provides for provisions relating to health and safety, cleanliness and safe working conditions. Employment of women and children in the factories is prohibited under the Factories Act. Violations to any of the provisions of the Factories Act or the rules framed there under may lead to the imprisonment of the occupier or the manager of the factory for a term not exceeding two years and/or with a fine of ₹1,00,000 or both. If any continuing violation after conviction is observed, a fine of up to ₹1,000 per day of violation may be levied.

The ministry of labour and employment proposes to amend the Factories Act, 1948 vide office memorandum dated June 5, 2014, wherein, it is proposed to redefine the term "hazardous process" as a process in which a hazardous substance is used and the term "hazardous substance" would have the same meaning as assigned in the Environment Protection Act, 1986. An occupier would now be required to take permission from the state government for expansion of a factory within certain prescribed limits. Various safety precautions have been taken by the state government to prevent persons to enter any confined space unless a written certificate has been given by a competent person and such person is wearing a suitable breathing apparatus. The occupier of a factory which is engaged in a hazardous process is required to inform the chief inspector within 30 days before the commencement of such process. An inquiry committee will be appointed by the central government to inquire into the standards of health and safety observed in the factory.

The following is an indicative list of labour laws applicable to the business and operations of Indian companies engaged in manufacturing activities:

- Payment of Gratuity Act, 1972;
- Workmen's Compensation Act, 1923;
- The Contract Labour (Regulation and Abolition) Act, 1970;
- The Contract Labour (Regulation and Abolition) Central Rules, 1971;
- The Employees Provident Fund and Miscellaneous Provisions Act, 1952 ("Act") and the schemes formulated the reunder;
- Employees State Insurance Act, 1948;
- The Maternity Benefits Act, 1961;
- The Industrial Employment (Standing Orders) Act, 1946;
- The Minimum Wages Act, 1948;
- The Payment of Bonus Act, 1965;
- Payment of Wages Act, 1936;
- Child Labour (Prohibition and Regulation) Act, 1986;
- The Sexual Harassment of Women at Workplace (Prevention, Prohibition and Redressal) Act, 2013;
- Equal Remuneration Act, 1976;

- Employees Compensation Act, 1923;
- Telangana Labour Welfare Fund Act, 1987;
- Andhra Pradesh Labour Welfare Fund Act, 1987; and
- Karnataka Labour Welfare Fund Act, 1965

INTELLECTUAL PROPERTY RIGHTS

The Information Technology Act, 2000

The Information Technology Act, 2000 has been enacted to provide legal recognition for transactions carried out by means of electronic data interchange and other means of electronic communication, commonly referred to as "Electronic Commerce", which involve the use of alternatives to paper-based methods of communication and storage of information etc. Additionally, the said Act also provides for civil and criminal liabilities including fines and imprisonment for various computer related offences. These include offences relating to unauthorized access to computer systems; it also recognizes contracts concluded through electronic means, creates liability for failure to protect sensitive personal data and gives protection to intermediaries in respect of third party information liability. It also provides civil and criminal Liabilities. The Information Technology Act also provides punishment for offences committed outside India.

The Department of Information and technology under the Ministry of Communications & information Technology, Government of India, has notified the Information Technology (Reasonable Security Practices and Procedures and Sensitive Personal Data or Information) Rules 2011 which gives directions for the collection, disclosure, transfer and protection of sensitive personal data by a body corporate or any person acting on behalf of a body corporate. The said Rules also require the body corporate to provide a privacy policy for handling and dealing on personal information, including sensitive personal data.

Intellectual Property Rights

Intellectual property rights in India enjoy protection under both statutory and under common law. The key legislations governing intellectual property in India are the Copyright Act, 1957 and the Trade Marks Act, 1999. India is also a party to several international agreements for the protection of intellectual property rights.

The Trademarks Act, 1999

The Trademarks Act, 1999 ("**TM Act**") provides for the application and registration of trademarks in India. The purpose of the TM Act is to grant exclusive rights to marks such as a brand, label and heading and to obtain relief in case of infringement for commercial purposes as a trade description. The registration of a trademark is valid for a period of 10 years, and can be renewed in accordance with the specified procedure.

Application for trademark registry has to be made to Controller-General of Patents, Designs and TM Act who is the Registrar of Trademarks for the purposes of the TM Act. The TM Act prohibits any registration of deceptively similar trademarks or chemical compound among others. It also provides for penalties for infringement, falsifying and falsely applying trademarks.

Trade Marks Rules, 2017

In March, 2017, the Trade Mark Rules, 2017 ("**Trade Mark Rules**") were notified, in supersession of the Trade Marks Rules, 2002. The Trade Mark Rules brought with them some changes in the application process, in terms of an increase in application fees and common formats for multiple kinds of applications. However, the e-filing process has been incentivized by providing for lower application fees.

Indian Copyright Act, 1957

The Indian Copyright Act, 1957 ("Copyright Act") governs copyright protection in India. Under the Copyright Act, copyright may subsist in original literary, dramatic, musical or artistic works, cinematograph films, and sound recordings. Following the issuance of the International Copyright Order, 1999, subject to certain exceptions, the provisions of the Copyright Act applies to nationals of all member states of the World Trade Organization.

While copyright registration is not a prerequisite for acquiring or enforcing a copyright, registration creates a

presumption favouring ownership of the copyright by the registered owner. Copyright registration may expedite infringement proceedings and reduce delay caused due to evidentiary considerations. Once registered, the copyright protection of a work lasts for 60 years. The remedies available in the event of infringement of a copyright under the Copyright Act include civil proceedings for damages, account of profits, injunction and the delivery of the infringing copies to the copyright owner.

The Patents Act, 1970 ("Patent Act")

The purpose of the Patent Act in India is to protect inventions. Patents provide the exclusive rights for the owner of a patent to make, use, exercise, distribute and sell a patented invention. The patent registration confers on the patentee the exclusive right to use, manufacture and sell his invention for the term of the patent. An application for a patent can be made by (a) person claiming to be the true and first inventor of the invention; (b) person being the assignee of the person claiming to be the true and first inventor in respect of the right to make such an application; and (c) legal representative of any deceased person who immediately before his death was entitled to make such an application.

TAXATION LAWS

A. Finance Act, 2018

The Finance Act, 2018 received the assent of the President on March 31, 2018 and came into force on April 1, 2018 to give effect to the financial proposals of the Central Government for the financial year 2018-2019. The Finance Act contains necessary amendments in the direct taxes (e.g. income tax and wealth tax) and indirect taxes (e.g. excise duties, custom duties and service tax) signifying the policy decisions of the Union Government for the financial year 2018-2019.

B. Goods and services tax

The Constitution (One Hundred and First Amendment) Act, 2016 which received presidential assent on September 8, 2016 paved the way for introduction of goods and services tax ("**GST**") by making provisions with respect to goods and services tax. Accordingly, the following GST acts have been enacted:

- Central Goods and Services Tax Act, 2017
- Integrated Goods and Services Tax Act, 2017
- Union Territory Goods and Services Tax Act, 2017, and
- Goods and Services Tax (Compensation to States) Act, 2017.

C. Taxes on professions, trades, callings and employments

Every person engaged in any profession, trade, callings and employment is liable to pay tax at the rate prescribed by the respective state government. It is considered necessary to levy tax on profession, trade callings and employment in order to augment state revenues. Every state is empowered by the Constitution of India to make laws relating to levy of taxes on professions, trades, callings and employments that shall serve as the governing provisions in that state.

D. Other Tax Related Legislations

The following is an indicative list of tax laws applicable to the business and operations of the Company:

- Income Tax Act, 1961 and Income Tax Rules, 1962;
- The Customs Act, 1962:
- The Central Excise Act, 1944;
- Central Excise Tariff Act, 1985;
- Customs Tariff Act, 1975;
- Taxation Laws (Amendment) Act, 2017.

OTHER LAWS

The Consumer Protection Act, 1986

The Consumer Protection Act, 1986 (the "Consumer Protection Act") provides better protection to the

interests of consumers. This is enabled with the establishment of consumer councils and other authorities for the settlement of consumers' disputes and matters connected therewith. The Consumer Protection Act protects the consumers against any unfair/restrictive trade practice that has been adopted by any trader or service provider or if the goods purchased by him suffer from any defect or deficiency. In case of consumer disputes, the same can be referred to the redressal forums set up by the government such as the national commission, the state commission and the district forums. Such redressal forums have the authority to grant the following reliefs, that is, removal of defects, replacement of goods, compensation to the consumer, etc.

The Foreign Trade (Regulation and Development) Act, 1992

The Foreign Trade (Regulation and Development) Act, 1992 (the "Foreign Trade Act") was enacted to provide for the development and regulation of foreign trade by facilitating imports into and augmenting exports from India. The Foreign Trade Act prohibits anybody from undertaking any import or export except under an importer-exporter code number granted by the director general of foreign trade pursuant to section 7. Hence, every entity in India engaged in any activity involving import/export is required to obtain an importer exporter code ("IEC") unless specifically exempted from doing so. The IEC shall be valid until it is cancelled by the issuing authority.

The Indian Boilers Act, 1923

The Indian Boilers Act, 1923 ("Boilers Act"), as amended, contains provisions relating to steam-boilers. The Boilers Act prohibits any owner of a boiler to use the boiler or permit it to be used without previous registration. For registration, the owner is required to make an application to the inspector along with the prescribed fee. The inspector shall, after measuring and examining the boiler and determining in the maximum pressure in the prescribed manner, report the same to the chief inspector. The chief inspector may register the boiler or refuse the same with reasons.

Pursuant to the application for registration, the certificate for the use of the boiler is issued for a period not exceeding twelve months provided that a certificate in respect of an economiser or an unfired boiler which forms an integral part of a processing plant in which steam is generated solely by the use of oil, asphalt or bitumen as a heating medium may be issued for a period not exceeding twenty four months. When the certificate authorizing the use of the boiler expires or there is an addition, renewal or any structural alteration to the boiler or an accident occurs to the boiler, the owner shall apply for the renewal of the certificate. Any owner using the boiler without a certificate shall be punishable with fine which may extend to five hundred rupees, and in the case of a continuing offence, with an additional fine which may extend to one hundred rupees for each day after the first day of convicting the owner for continuing offence.

Electricity Act, 2003 ("Electricity Act") and Electricity Rules, 2005

Electricity Act is an act to consolidate the laws relating to generation, transmission, distribution, trading and use of electricity. The Electricity Rules, 2005 were formulated in exercise of the powers under 176 of the Electricity Act. The Electricity Act states that, no person other than central transmission utility or state transmission utility, or a licensee shall transmit or use electricity at a rate exceeding 250 watts and 100 volts which is a factory within the meaning of Factories Act, 1948 without giving before the transmission or use of electricity not less than 7 days' notice in writing of his intention to the electrical inspector and to the district magistrate or the commissioner of police, as the case may be, containing the particulars of electrical installation or plant and the nature and purpose of supply of such electricity.

The Legal Metrology Act, 2009 and the Legal Metrology (Packaged Commodities) Rules, 2011

The Legal Metrology Act, 2009 ("Legal Metrology Act") governs the standards/ units/denominations used for weights and measures as well as for goods which are sold or distributed by weights, measure or number. It also states that any transaction/ contract relating to goods/ class of goods shall be as per the weight/ measurements/ numbers prescribed by the Legal Metrology Act. Every unit of weight or measure shall be in accordance with the metric system based on the international system of units. Using or keeping any weight or measure otherwise than in accordance with the provisions of the Legal Metrology Act is an offence, as is tampering or altering any reference standard, secondary standard or working standard. Moreover, the Legal Metrology Act prohibits any person from quoting any price, issuing a price list, cash memo or other document, in relation to goods or things, otherwise than in accordance with the provisions of the Legal Metrology Act. The Legal Metrology (Packaged Commodities) Rules, 2011 ("Legal Metrology Rules") was also enacted under the Legal Metrology Act.

According to the Legal Metrology Rules, no person shall pre-pack or cause or permit to be pre-packed any commodity for sale, distribution or delivery unless a declaration is made on the package as required under the Legal Metrology Rules. Every manufacturer, packer and importer who pre-packs or imports any commodity for sale, distribution or delivery is required to be registered. On September 7, 2016, the Indian Ministry of Consumer Affairs, Food, and Public Distribution's Department of Legal Metrology amended the Legal Metrology Rules.

Petroleum Act, 1934 and Petroleum Rules, 2002

The Petroleum Act, 1934 ("Petroleum Act") regulates the import, transport and storage of petroleum. Under the Petroleum Rules, 2002 ("Petroleum Rules") no person shall import, transfer or store petroleum except under and in accordance with a license granted under these rules. Every person desiring to obtain a license to import and store petroleum shall submit to the licensing authority an application for registration in form XV or in special form, within the prescribed time limit. On expiry of a license, the applicant has to make an application for renewal of license. A license may be renewed by the authority empowered to grant such a license, provided that a license which has been granted by the chief controller may be renewed without alteration, by a controller duly authorized by the chief controller. Pursuant to Section 23, whoever contravenes any of the provisions of the Petroleum Act shall be punishable with simple imprisonment which may extend to one month, or with fine which may extend to ₹ 1000 or with both.

Food Safety and Standards Act, 2006

The Food Safety and Standards Act, 2006 ("Food Safety Act") regulates the manufacture, storage, distribution, sale and import of food products including wines, liquor and alcoholic beverages. Every person involved in the business of carrying out any of the activities related to inter alia manufacture, processing, packaging, storage, transportation, or distribution of food is required to procure a license in accordance with the Food Safety Act read with Food safety and Standards (Licensing and Registration of Food Businesses), Regulations 2011. Pursuant to the Food Safety Act, every manufacturer is required to procure a license by or before August 04, 2012. Pursuant to the Food Safety Act, any manufacturer who is required to obtain a license, manufactures any article of food without a license shall be punishable with imprisonment for a term which may extend to 6 months and also a fine which may extend to ₹ 5,00,000.

Bureau of Indian Standards Act, 2016 ("BIS Act") the rules framed thereunder

The BIS Act provides for the establishment of a national standards body for the harmonious development of the activities of standardisation, conformity assessment and quality assurance of goods, articles, processes, systems and services. The BIS Act provides for the functions of the bureau which includes, among others (a) recognize as an Indian standard, any standard established for any article or process by any other institution in India or elsewhere; (b) specify a standard mark to be called the, Bureau of Indian Standards Certification Mark, which shall be of such design and contain such particulars as may be prescribed to represent a particular Indian standard; and (c) make such inspection and take such samples of any material or substance as may be necessary to see whether any article or process in relation to which the standard mark has been used conforms to the Indian Standard or whether the standard mark has been improperly used in relation to any article or process with or without a license.

The Arms Act, 1959 and the rules framed thereunder

The Arms Act, 1959 ("Arms Act") and The Arms Rules, 1962, made in exercise of the powers conferred by sections 5, 9, 10, 11, 12, 13, 16, 17, 18, 21, 41 and 44 of the Arms Act, deals with the provisions relating to the licenses for storage and import of sulphur. According to section 13 (1) and rule 51, an application for the grant of a license has to be made in form A to the licensing authority and such application shall contain such particulars and be accompanied by such fee, if any, as may be prescribed. Thereafter, license in form II, form III, form IV, form V or form VI is granted for period of 3 years by the licensing authority. Every license at its expiration and subject to same conditions, at the time of granting the license, may be renewed by the renewing authority.

Shops and Commercial Establishments Acts

Shops and Establishments Acts are state enactments being different for every state of India. The Act is intended for the regulation of conditions of work, number of days of leave and employment in shops, commercial

establishments and other establishments. Every establishment not regulated/ being under the purview of Factories Act, 1948 has to be registered under the respective state Shops and Establishments Act.

Regulation of Foreign Investment in India

Foreign investment in India is governed primarily by the provisions of the FEMA, and the rules, regulations and notifications thereunder, as issued by the RBI from time to time. The RBI, in exercise of its power under the FEMA, has notified the Foreign Exchange Management (Transfer or Issue of Security by a Person Resident Outside India) Regulations, 2017 by Notification No. FEMA 20(R)/ 2017-RB dated November 7, 2017 ("FEMA Regulations") to prohibit, restrict or regulate, transfer by or issue security to a person resident outside India. As laid down by the FEMA Regulations, no prior consents and approvals is required from the RBI, for Foreign Direct Investment ("FDI") under the "automatic route" within the specified sectoral caps. In respect of all industries not specified as FDI under the automatic route, and in respect of investment in excess of the specified sectoral limits under the automatic route, approval may be required from the RBI.

HISTORY AND CERTAIN CORPORATE MATTERS

Our Company was incorporated as "K.P.R. Fertilisers Private Limited" on January 2, 2007 as a private limited company under the Companies Act, 1956 with the Registrar of Companies, Andhra Pradesh. Our Company was converted into a public limited company and the name of our Company was changed to "K.P.R. Fertilisers Limited" pursuant to fresh certificate of incorporation consequent upon change of name on conversion to public limited company dated December 19, 2008 issued by the Registrar of Companies, Andhra Pradesh. The name of our Company was then changed to "K.P.R. Agrochem Limited" vide Certificate of Incorporation pursuant to change of name dated September 21, 2015 was issued by Registrar of Companies, Andhra Pradesh and Telangana. The corporate identity number of our Company is U24129AP2007PLC052216.

The changes to the name of our Company were undertaken upon conversion of our Company from a private limited company to a public limited company and subsequently to align the name of our Company with the variety of products manufactured by our Company.

One of our Promoters, Rajasekhar Reddy Kovvuri along with other partners entered into a partnership and formed a firm namely M/s. Mega Chemicals and Fertilisers on January 17, 2000 primarily to carry on the business of agrochemicals and fertilisers. Pursuant to a Partnership Deed – Change in Constitution dated March 1, 2003, our Promoters Venkata Mukunda Reddy Karri and Papa Reddy Kovvuri also became partners amongst other partners of M/s. Mega Chemicals and Fertilisers. The business of M/s. Mega Chemicals and Fertilisers including its customers, dealers, fixed assets and unsecured loanswere transferred to our Company with effect from April 10, 2007, pursuant to the memorandum of understanding between our Company and M/s. Mega Chemicals and Fertilisers dated April 10, 2007.

For further details, please refer to the paragraphs titled "Details regarding acquisition of business/undertakings, mergers, amalgamation" and "Shareholders' and Other Agreements" mentioned below on page 218 of this chapter.

Change in registered office of our Company

The registered office of our Company was originally located at S. No. 24/2, Nallamilli Road, Biccavolu Mandal, Biccavolu, East Godavari – 533 343, Andhra Pradesh, India. The table below sets forth details of change in registered office since its incorporation:

| Date of Change | Old address | New address | |
|-----------------------|---|---|--|
| January 12, 2009 | S. No. 24/2, Nallamilli Road, Biccavolu | Plot No. 20, 21, Block No. 9, Door No. 4- | |
| | Mandal, Biccavolu, East Godavari - 533 | 3 10-188, 189, Auto Nagar, Vanasthalipuram, | |
| | 343, Andhra Pradesh, India. | Hyderabad – 500 070, Telangana*, India | |
| March 15, 2011 | Plot No. 20, 21, Block No. 9, Door No. 4- | 8-2-41, Stone Valley Apartments, C Block, | |
| | 10-188, 189, Auto Nagar, | C – 2, Road No. 4, Banjara Hills, Hyderabad | |
| | Vanasthalipuram, Hyderabad – 500 070, | - 500 034, Telangana*, India | |
| | Telangana*, India. | | |
| March 1, 2014 | 8-2-41, Stone Valley Apartments, C Block, | Door No. 8-256, Tata Nagar, | |
| | C – 2, Road No. 4, Banjara Hills, | Balabhadrapuram, East Godavari – 533 343, | |
| | Hyderabad, Telangana* – 500 034, Andhra | Andhra Pradesh, India | |
| | Pradesh, India | | |

^{*}Erstwhile Andhra Pradesh

The Registered Office was changed due to administrative and operational convenience.

MAIN OBJECTS OF OUR COMPANY

The main objects of our Company, as contained in our Memorandum of Association, are as follows:

1. To establish, carry on in India or elsewhere the business to manufacture, produce, process, formulate, mix, disinfect, refine, wash, dilute, concentrate, compound, segregate, pack, repack, and remove, heat, grade, freeze, fermentate, reduce, improve, buy, sell, resell, import, export, trade, barter, transport, store, forward, distribute, dispose, develop, handle, manipulate, market, procure, supply, treat, work, and to act as principal, agent, broker, representative, consultant, collaborator, consign, adatia, stockists, liasioner, in wholesale or retail, job worker or otherwise, to deal in Micro nutrients Fertilisers, water soluble fertilisers

and all types, classes and kinds of natural or manmade fertilisers or otherwise, manures, mixtures of Fertilisers, whether nitrogenous, phosphatic, potash or otherwise such as single super phosphate, triple super phosphate, rock phosphate, silica fluoride, lime rock phosphate, urea, gypsum, di ammonium phosphate, mono ammonium phosphate, Seeds and other allied items.

- 2. To establish and carry on the business of manufacturing, producing, processing, importing, exporting, trading and dealing whether as principal or agents, in pesticides, Bio Pesticides, insecticides, fungicides, germicides, weedicides, herbicides, sprays, technical's and remedies of all kinds for agricultural fruit growing, gardening or other purposes or as remedies for men or animals and whether produced from vegetables, mineral, general, animal or any other matter or by any other process, whether chemical, mechanical, electrical or otherwise and other allied items.
- 3. To establish, carry on in India or elsewhere the business, to manufacture, process, produce, formulate, mix, disinfect, wash, dilute, concentrate, compound, segregate, pack, repack and remove, heat, grade, store, forward, distribute, dispose, develop, broke, representative, agents, distributors, in wholesale or retail, consultant, collaborator, adatia, stockists, liasioner, job worker, import, export or otherwise to deal in all types of Organic chemicals, industrial chemicals, inorganic chemicals, agro chemicals, heavy water, and their compounds, formulations, preparations, acids, solvents, oils, solutions, derivatives, fluids, products, by products, residues, catalysts, re agents, intermediaries, equipment, derivatives, mixtures, concentrates, lumps, powders, granules, blends, Di Methylene sulphate, Oleum, sulphuric acid, nitric acid, phosphoric acid, hydrochloric acid, silicon dioxide, soda ash, caustic soda, venedium pentoxide, silicon fluoride, chlorine based chemicals, calcium chloride, and other organic sails, Mono calcium phosphate, di calcium phosphate (animal feed grade, pharma grade and all other grades), tri calcium phosphates, Active Pharmaceutical Ingredients (API), and other allied items, by products, derivates, compounds, source materials, ingredients, and other allied items and Power."

The main objects of our Company enable us to carry on the current business as well and the activities proposed to be undertaken pursuant to the Objects of the Issue. For further details please refer to the chapter titled "Objects of the Issue" on page 117 of this Red Herring Prospectus.

Amendments to the Memorandum of Association

Since incorporation, the following amendments have been made to the Memorandum of Association of our Company:

| Date of shareholder's resolution | Nature of amendments |
|----------------------------------|--|
| March 15, 2007 | Change in Clause V |
| | The Authorised Share Capital of our Company was increased from ₹ 10 million divided into 1 million Equity Shares of ₹ 10 each to ₹ 40 million divided into 4 million Equity Shares of ₹ 10 each. |
| February 18, 2008 | Change in Clause V |
| | The Authorised Share Capital of our Company was increased from ₹ 40 million divided into 4 million Equity Shares of ₹ 10 each to ₹ 120 million divided into 12 million Equity Shares of ₹ 10 each. |
| September 25, 2008 | Change in Clause I |
| | Conversion of private company into public company and subsequent change of name from K.P.R. Fertilisers Private Limited to K.P.R. Fertilisers Limited. |
| | Change in Clause V |
| | The Authorised Share Capital of our Company was increased from ₹ 120 million divided into 12 million Equity Shares of ₹ 10 each to ₹ 200 million divided into 20 million Equity Shares of ₹ 10 each. |
| November 25, 2008 | Change in Clause III (C) |
| | Clause III (C) 9 to 12 were inserted as follows: |

Date of shareholder's Nature of amendments resolution

- "9. To promote, establish, generate, accumulate, transmit, distribute, purchase, use, sell and supply electricity, power or any other energy from conventional/ non conventional energy source, on a commercial basis or/and for self consumption, or/and on co-generation and to construct, lay down, establish, operate and maintain power/energy generating stations, including buildings, structures, works, machineries, equipments, cables and to undertake or to carry on the business of managing, owning, controlling, erecting, commissioning, operating, running, leasing or transferring to third persons, power plants and plants based on conventional or non – conventional energy sources, solar energy plants, wind energy plants, mechanical, electrical, hydel, civil engineering works and similar related projects and to supply power to industries or otherwise.
- 10. To carry on the business of seeds procurement, treating and disposal to farmers, dealers or otherwise.
- 11. To carry on the business as manufacturers, dealers and traders in all types of packaging materials of every description, including paper, jute, cotton, fibre, hessian, wood, rubber, polythene, metal foil and or of synthetic nature, required for industries and others.
- 12. To carry on the business as selling and purchasing agents, distributors, representatives, manufacturers or dealers, merchants, importers, traders, contractors, warehousemen, to buy, sell, import, export, barter exchange, stock, make advances upon, pledge, or otherwise deal in goods, stores, consumable articles, chattels and effects of all kinds in any place and to transact every kind of agency, business and generally to engage in any business or transaction which may seem directly or indirectly conducive to the interests of the Company."

February 10, 2014

Change in Clause V

The Authorised Share Capital of our Company was increased from ₹ 200 million divided into 20 million Equity Shares of ₹ 10 each to ₹ 900 million divided into 90 million Equity Shares of ₹ 10 each.

August 14, 2015

Change in Clause I

Change of name from K.P.R. Fertilisers Limited to K.P.R. Agrochem Limited.

Change in Clause III

Clause III (A) 1 and 2 were substituted as follows:

- "1. To establish, carry on in India or elsewhere the business to manufacture, produce, process, formulate, mix, disinfect, refine, wash, dilute, concentrate, compound, segregate, pack, repack, and remove, heat, grade, freeze, fermentate, reduce, improve, buy, sell, resell, import, export, trade, barter, transport, store, forward, distribute, dispose, develop, handle, manipulate, market, procure, supply, treat, work, and to act as principal, agent, broker, representative, consultant, collaborator, consign, adatia, stockists, liasioner, in wholesale or retail, job worker or otherwise, to deal in Micro nutrients Fertilisers, water soluble fertilisers and all types, classes and kinds of natural or manmade fertilisers or otherwise, manures, mixtures of Fertilisers, whether nitrogenous, phosphatic, potash or otherwise such as single super phosphate, triple super phosphate, rock phosphate, silica fluoride, lime rock phosphate, urea, gypsum, di ammonium phosphate, mono ammonium phosphate, Seeds and other allied items.
- 2. To establish and carry on the business of manufacturing, producing, processing, importing, exporting, trading and dealing whether as principal or agents, in pesticides, Bio Pesticides, insecticides, fungicides, germicides, weedicides, herbicides, sprays, technical's and remedies of all kinds for agricultural fruit growing, gardening or other purposes or as remedies for men or animals and

Date of shareholder's Nature of amendments resolution

whether produced from vegetables, mineral, general, animal or any other matter or by any other process, whether chemical, mechanical, electrical or otherwise and other allied items.

3. To establish, carry on in India or elsewhere the business, to manufacture, process, produce, formulate, mix, disinfect, wash, dilute, concentrate, compound, segregate, pack, repack and remove, heat, grade, store, forward, distribute, dispose, develop, broke, representative, agents, distributors, in wholesale or retail, consultant, collaborator, adatia, stockists, liasioner, job worker, import, export or otherwise to deal in all types of Organic chemicals, industrial chemicals, inorganic chemicals, agro chemicals, heavy water, and their compounds, formulations, preparations, acids, solvents, oils, solutions, derivatives, fluids, products, by products, residues, catalysts, re agents, intermediaries, equipment, derivatives, mixtures, concentrates, lumps, powders, granules, blends, Di Methylene sulphate, Oleum, sulphuric acid, nitric acid, phosphoric acid, hydrochloric acid, silicon dioxide, soda ash, caustic soda, venedium pentoxide, silicon fluoride, chlorine based chemicals, calcium chloride, and other organic sails, Mono calcium phosphate, di calcium phosphate (animal feed grade, pharma grade and all other grades), tri calcium phosphates, Active Pharmaceutical Ingredients (API), and other allied items, by products, derivates, compounds, source materials, ingredients, and other allied items and Power.'

Change in Clause V

The Authorised Share Capital of our Company was increased from ₹ 900 million divided into 90 million Equity Shares of ₹ 10 each to ₹ 1,250 million divided into 125 million equity shares of ₹ 10 each.

Major Events, Milestones, Achievements and Awards

The table below sets forth some of the key events, milestones, achievements and awards in our history since its incorporation.

| Fiscal Year | Events/ Milestones | | | |
|-------------|--|--|--|--|
| 2007 | Acquisition of the business of M/s. Mega Chemicals and Fertilisers and expansion of | | | |
| | manufacturing facility at Balabhadrapuram, Andhra Pradesh. | | | |
| 2008 | Our Company was converted from a private company to a public company and started | | | |
| | manufacturing facility at Biccavolu, Andhra Pradesh. | | | |
| 2009 | Commissioned 1,500 KW capacity wind power plant at village Kasthurirengapuram, Taluka | | | |
| | Radhapuram, District Tirunelveli, Tamil Nadu. | | | |
| | Received IS1664:2002 certifications for manufacture of mineral mixture and IS 5470:2002 for | | | |
| | manufacture of Di calcium phosphate animal feed grade from the Bureau of Indian Standards. | | | |
| 2010 | Expansion completed at manufacturing facility at Biccavolu, Andhra Pradesh for SSP, NPK, | | | |
| | DCP and Sulphuric Acid. | | | |
| 2011 | Commissioned manufacturing facility at Koppal, Karnataka for SSP, NPK, DCP and Sulphuric | | | |
| | Acid. | | | |
| 2012 | Received ISO 9001: 2008 certification for the manufacture and supply of pesticides, fertilisers, | | | |
| | sulphuric acid, API's and animal nutrients. | | | |
| 2014 | Sri Sai Swarupa Seeds Private Limited became wholly owned subsidiary of our Company | | | |
| | pursuant to acquisition. | | | |
| 2015 | Received OHSAS 18001:2007 certificate of registration for operating as occupational health and | | | |
| | safety management system for manufacturing and supply of pesticides, fertilizers, chemicals | | | |
| | APIs and animal nutrients. | | | |
| | Received EMS 14001:2015 certificate of registration for operating environment management | | | |
| | system for manufacturing and supply of pesticides, fertilizers, chemicals API's and animal | | | |
| | nutrients. | | | |

Other Details regarding our Company

Details regarding the description of our Company's activities, services, products, market, growth, technology, managerial competence, standing with reference to prominent competitors, major suppliers, distributors and customers, segment, capacity/facility creation, capacity built-up, location of manufacturing facilities, marketing and competition, please refer to the chapters titled "Our Business", "Our Management" and "Management's Discussion and Analysis of Financial Conditions and Results of Operations" on pages 180, 222 and 410 respectively, of this Red Herring Prospectus.

Our Company had filed its earlier draft red herring prospectus dated December 21, 2015 with the Securities and Exchange Board of India ("SEBI") and Stock Exchanges on December 23, 2015 for comments, and for which the final observations were received by us vide SEBI's letter bearing reference No. SRO/RD/Issues/0010239/1/2016 dated April 5, 2016. Subsequently, our Company did not proceed with the issue. As per the 'objects of the issue' as stated in the earlier draft red herring prospectus filed by our Company in December 2015, our Company had intended to utilize a portion of the net proceeds of the issue for setting-up 100 new Kisan Seva Kendras during Fiscals 2016 and 2017 in the states of Andhra Pradesh and Karnataka. During the said period, our Company set up 36 new Kisan Seva Kendras by funding it out of its internal accruals. Further in view of the changing landscape of the industry which our Company operates in and the shift in strategy of our Company to focus on dealer network, other than as stated above, none of the objects as stated in the earlier draft red herring prospectus as filed on December 21, 2015 by our Company were implemented by us.

Injunction or Restraining Order

Our Company is not operating under any injunction or restraining order.

Total Number of Shareholders of our Company

As on the date of this Red Herring Prospectus, there are thirty six (36) shareholders in our Company. For further details our shareholding pattern, please refer the chapter titled "Capital Structure" on page 97 of this Red Herring Prospectus.

Details regarding acquisition of business/undertakings, mergers, amalgamation

Except the acquisition of businesses of M/s. Mega Chemicals and Fertilisers by our Company on April 10, 2007, our Company has neither acquired any entity, business or undertakings nor has undertaken any mergers, amalgamation. For further details, please refer to the paragraph titled "*Shareholders' and Other Agreements*" mentioned below on page 219 of this chapter.

Raising of capital in the form of equity or debt

Other than as disclosed under the chapter titled "Capital Structure" on page 97 of this Red Herring Prospectus, our Company has not raised any capital in the form of equity. For details on the debt facilities of our Company, please refer the chapter titled "Financial Indebtedness" on page 429 of this Red Herring Prospectus.

Revaluation of assets

Our Company has not revalued its assets since incorporation and has not issued any Equity Shares (including bonus shares) by capitalizing any revaluation reserves.

Time and Cost Overrun

Our Company has not experienced any significant time and cost overrun in relation to the setting up of our manufacturing facilities.

Changes in the activities of our Company during the last five years

There has been no change in the activities of our Company during the last five years which may have had a material effect on the profit or loss account of our Company including discontinuance of line of business, loss of markets and similar factors.

Defaults or Rescheduling of Borrowings with Financial Institutions/ Banks

There are no defaults or rescheduling of borrowings from financial institutions or banks or conversion of loans into equity in relation to our Company.

Lock-out or Strikes

There have been no lock-outs or strikes at any of the manufacturing units of our Company since inception.

Shareholders' and Other Agreements

Except as disclosed below, there are no other material agreements, apart from those entered into in the ordinary course of business carried on or intended to be carried on by us:

Memorandum of Understanding dated April 10, 2007 between our Company and M/s. Mega Chemicals and Fertilisers, represented by its managing partner Rajasekhar Reddy Kovvuri

Our Company has entered into a memorandum of understanding dated April 10, 2007 with M/s. Mega Chemicals and Fertilisers pursuant to which the business of M/s. Mega Chemicals and Fertilisers including its customers, dealers, fixed assets, unsecured loan, were transferred to our Company with effect from April 10, 2007. In consideration of transfer of business of M/s. Mega Chemicals and Fertilisers including its customers, dealers, fixed assets, unsecured loan, our Company agreed to pay ₹ 15.61 million to M/s. Mega Chemicals and Fertilisers. Pursuant to the memorandum of understanding, M/s. Mega Chemicals and Fertilisers would cease to carry on its business.

Material Agreements

Other than as mentioned in "History and Certain Corporate Matters – "Details regarding acquisition of business/undertakings, mergers, amalgamation" and "Shareholders' and Other Agreements" on page 214, our Company has not entered into any material contract other than in the ordinary course of business carried on or intended to be carried on by our Company in the last two years preceding this Red Herring Prospectus.

Guarantees provided by our Promoters

Except as mentioned in this Red Herring Prospectus, our Promoters have not given any guarantees to third parties in respect of our Company and the Equity Shares that are outstanding as of the date of filing of this Red Herring Prospectus. For further information, see the chapter titled "Financial Indebtedness" on page 429.

Holding Company

As on the date of this Red Herring Prospectus, our Company does not have a holding company.

Subsidiaries

As of the date of this Red Herring Prospectus, we have one Subsidiary. For details regarding our Subsidiary, please refer the chapter titled "Our Subsidiary" on page 220.

Associate company and Joint venture

As of the date of this Red Herring Prospectus, our Company does not have any associate company or joint ventures.

Strategic and Financial Partners

As on date of this Red Herring Prospectus, our Company does not have any strategic and financial partners.

OUR SUBSIDIARY

As of the date of this Red Herring Prospectus, our Company has one subsidiary, the details of which are as follows:

Sri Sai Swarupa Seeds Private Limited ("SSSSPL")

Corporate Information

SSSSPL was incorporated under the Companies Act, 1956 as a private limited company *vide* Certificate of Incorporation dated February 25, 2009 issued by Assistant Registrar of Companies, Andhra Pradesh. The corporate identity number of SSSSPL is U01119AP2009PTC062869. The registered office of SSSSPL is located at Door No. 8-256, Tata Nagar, Balabhadrapuram, East Godavari – 533 343, Andhra Pradesh, India. Our Company acquired 100% shareholding in SSSSPL on November 16, 2013.

Nature of business

The main objects of SSSSPL include, *inter alia*, to cultivate, grow, breed, improve, develop, import or export all kinds of seeds, flowers, agricultural products, vegetables and fruits; to carry on hydroponics and undertake research to improve the quality and quantity of cereals, fibres, oil – seeds, medicinal plants and to conduct genetic and agronomic research; to manufacture agricultural machinery parts and accessories, tools, materials and substances and to set up farms, houses and orchids for the farmers. Presently, SSSSPL is engaged in cultivation and breeding of all kinds of seeds.

Capital Structure

The authorized share capital of SSSSPL is $\stackrel{?}{\underset{?}{?}}$ 15.70 million divided into 1.57 million equity shares of $\stackrel{?}{\underset{?}{?}}$ 10 each. The issued, subscribed and paid- up share capital of SSSSPL is $\stackrel{?}{\underset{?}{?}}$ 9.00 million divided into 9,00,000 equity shares of $\stackrel{?}{\underset{?}{?}}$ 10 each.

Nature and Extent of Interest of our Promoters

Our Promoters are interested in SSSSPL to the extent of their shareholding and directorship in SSSSPL and in any dividend distribution and corporate benefits which may be made by SSSSPL in the future.

Shareholding pattern

The shareholding pattern of SSSSPL as on the date of this Red Herring Prospectus is as follows:

| Name of Shareholder | Number of Shares held | % of holding |
|------------------------------|-----------------------|--------------|
| K.P.R. Agrochem Limited | 8,99,970 | 100.00# |
| Papa Reddy Kovvuri* | 10 | Negligible |
| Venkata Mukunda Reddy Karri* | 10 | Negligible |
| Rajasekhar Reddy Kovvuri* | 10 | Negligible |
| Total | 9,00,000 | 100.00% |

^{*}K.P.R. Agrochem Limited holds the beneficial interest in such shares.

Financial Performance of SSSSPL

Certain details of the audited financials of SSSSPL for the Fiscals 2018, 2017 and 2016 respectively are set forth below:

(₹ in million, except per share data)

| Particulars | Fiscal 2018 | Fiscal 2017 | Fiscal 2016 |
|--|-------------|-------------|-------------|
| Share capital (face value of ₹ 10 per share) | 9.00 | 9.00 | 9.00 |
| Reserves and surplus | 67.72 | 53.75 | 43.91 |
| Total Revenue | 300.63 | 294.33 | 284.91 |
| Profit/(Loss) after tax | 13.97 | 9.84 | 8.30 |
| Earnings per share (Basic and diluted) (₹) | 15.52 | 10.94 | 9.23 |
| Net asset value per share (₹) | 85.24 | 69.73 | 58.79 |

[#]including beneficial interest.

There exist no significant observations of the auditors in relation to the aforementioned financial statements.

Interest of the Subsidiary in our Company

SSSSPL does not have any interest in our Company's business or any other interests in our Company other than as stated in the chapters "Our Business" and "Related Party Transactions", on pages 180 and 254, respectively of this Red Herring Prospectus.

Amount of accumulated profit/ (losses) not accounted for by our Company

There are no accumulated profits or losses of our Subsidiary that are not accounted for by our Company in its consolidated financial statements.

Other confirmations

As on date of this Red Herring Prospectus, SSSSPL, (i) is not listed nor has been refused listing on any stock exchange in India or abroad; or (ii) has not made any public or rights issue of equity shares in the last three years (iii) has not become a sick company as specified under SICA; or (iv) is not under winding up proceedings, (v) has not become defunct; (vi) has not made an application to the RoC, in the five years preceding from the date of filing this Prospectus with SEBI, for striking off its name; or (vii) has not received any significant notes on the financial statements from the auditors.

Significant sale or purchase between our Subsidiary and our Company

Except as disclosed in "Related Party Transactions" on page 254, SSSSPL is not involved in any sales or purchases with our Company where such sales or purchases exceed, in the aggregate of 10% of the total sales or purchases of our Company.

Interest in the properties acquired or proposed to be acquired by our Company

SSSSPL does not have interest in any property acquired by our Company in the two years preceding the filing of this Red Herring Prospectus or proposed to be acquired by the Company as of the date of this Red Herring Prospectus.

Common Pursuits

SSSSPL is engaged in line of business that is synergistic to our Company. However, there is no conflict of Interest between SSSSPL and our Company.

Business interest between our Company and the Subsidiary

Except as stated in "Related Party Transactions" on page 254, there are no related business transactions of our Company with SSSSPL. For details on the significance of related party transactions on the financial performance of the Company, please see "Our Business" and "Management's Discussion and Analysis of Financial Condition and Results of Operations" on pages 180 and 410 of this Red Herring Prospectus, respectively.

Sale or purchase of shares of our Subsidiary during the last six months

None of our Promoters, the members of our Promoter Group, or our Directors or their relatives (as defined under the Companies Act 2013) have sold or purchased any equity shares or other specified securities of SSSSPL during the six months immediately preceding the date of this Red Herring Prospectus.

Other confirmations

SSSSPL has not been prohibited or debarred from accessing the capital markets for any reason by SEBI or any other regulatory or governmental authority. Further, SSSSPL has not been identified as willful defaulter by any bank or financial institution or consortium thereof, in accordance with the guidelines on willful defaulters issued by the RBI.

OUR MANAGEMENT

Our Board of Directors

Our Articles of Association require us to have not less than three (3) and not more than fifteen (15) Directors. As on date of this Red Herring Prospectus, we have six Directors on our Board, which includes three executive Directors and three non-executive Independent Directors (including one woman Director).

Set forth below are details regarding our Board as on the date of this Red Herring Prospectus:

| Name, Designation, Occupation, DIN, Term and Nationality | Age (years) | Address | Other Directorship |
|--|----------------|---|---|
| Papa Reddy Kovvuri Designation: Chairman and Whole time Director Occupation: Business DIN: 01375140 Term: For a term of five years with effect from October 1, 2017 Nationality: Indian | 82 | 3-29, Kacheri Vari Street, Komaripalem, Biccavolu Mandal, East Godavari – 533 346, Andhra Pradesh, India | Andhra Sea Products Limited; K.P.R. Egg Products Limited; K.P.R. Industries (India) Limited; K.P.R. Universal Holdings Private Limited; Sri Lakshmi Egg Farming Private Limited |
| Venkata Mukunda Reddy Karri | 57 | 2-1/1, | Andhra Sea Products Limited; |
| Designation: Managing Director | | Ramannapeta,, Komaripalem, Biccavolu | K.P.R. Egg Products Limited; K.P.R. Industries (India) Limited; K.P.R. Universal Holdings Private |
| Occupation: Business | | Mandal, East | Limited; |
| DIN: 01574312 | | Godavari – 533 346, Andhra Pradesh, India | 5. Sri Lakshmi Egg Farming Private Limited |
| Term: For a term of five years with effect from October 1, 2017 | | , | |
| Nationality: Indian | | | |
| Rajasekhar Reddy Kovvuri | 41 | 2-2/3A, Bhagya Nagar, | K.P.R. Industries (India) Limited; K.P.R. Universal Holdings Private |
| Designation: Whole time Director and Executive Director | | Komaripalem, Biccavolu | Limited; 3. K.P.R. Egg Products Limited; |
| Occupation: Business | | Mandal, East Godavari – 533 346. Andhra | 4. Sri Lakshmi Egg Farming Private Limited |
| DIN: 01808276 | | 346, Andhra Pradesh, India | |
| Term: For a term of five years with effect from October 1, 2017 | | | |
| Nationality: Indian | | | |
| Venkateswara Rao Gannamani | 43 | 54-15-4,Sree | Gannamani Pushpa Agro Farms Private Limited; |
| Designation: Non-Executive and Independent Director | | Nilayam,Seetha mma Dhara,Visakhap atnam (Urban), | Sukshetra Promoters Private Limited |
| Occupation: Professional | | P&T Colony, Visakhapatnam | |

| Name, Designation, Occupation, DIN, Term and Nationality | Age (years) | Address | Other Directorship |
|--|----------------|---------------------------------|-----------------------------------|
| DIN: 00624612 | 7 | - 530003, | |
| | | Andhra Pradesh, | |
| Term: Appointed for a period up to | | India | |
| May 28, 2022 | | | |
| Nationality: Indian | | | |
| Madhavi Vakala | 44 | 40-5-8C, 1st | 1. Sri Sai Swaroopa Seeds Private |
| | | Floor, Silpa | Limited |
| Designation: Non-Executive and | | Abhisheks | |
| Independent Director | | Apartment, | |
| Occupation: Professional | | Moghalrajpuram ,Vijayawada - | |
| Occupation. 1 Totessional | | 520010 Andhra | |
| DIN: 07982029 | | Pradesh, India | |
| Term: For a term of five years with effect from November 20, 2017 | | | |
| Nationality: Indian | | | |
| Ranga Rao Gadde | 62 | 4-5-29/73A, 414 | NIL |
| | | Vidya Nagar, | |
| Designation: Non-Executive and | | Near Saibaba | |
| Independent Director | | Temple, | |
| Occupation: Retired | | Chandramouli Nagar, Guntur – | |
| Occupation: Retired | | 522 007, Andhra | |
| DIN: 08200761 | | Pradesh, India. | |
| Term: For a term of five years with effect from August 20, 2018 | | | |
| Nationality: Indian | | | |

Relationship between our Directors

None of our Directors are related to each other except the following:

| Name | Related to | Relationship |
|-----------------------------|-----------------------------|-----------------------|
| Papa Reddy Kovvuri | Venkata Mukunda Reddy Karri | Father- in – law |
| | Rajasekhar Reddy Kovvuri | Grandfather's brother |
| Venkata Mukunda Reddy Karri | Papa Reddy Kovvuri | Son- in – law |
| | Rajasekhar Reddy Kovvuri | Uncle |
| Rajasekhar Reddy Kovvuri | Papa Reddy Kovvuri | Brother's grandson |
| | Venkata Mukunda Reddy Karri | Nephew |

Brief Biographies of our Directors

Papa Reddy Kovvuri, aged 82 years, is the Chairman and Whole-time Director and a Promoter of our Company. He has experience of over four decades in the agricultural business. He has not had a formal education. He has been on the Board since the incorporation of our Company. As the Chairman and Whole-time Director of our Company, he is involved in the overall administration of existing operations of our Company.

Venkata Mukunda Reddy Karri, aged 57 years, is the Managing Director and a Promoter of our Company. He holds a Bachelor's degree in Arts from Andhra University. He has experience of over two decades in the business of agrochemical industry and related business. He has been on the Board since the incorporation of our

Company. As the Managing Director of our Company, he is involved in the business operations and marketing activities of our Company.

Rajasekhar Reddy Kovvuri, aged 41 years, is the Whole time Director and Executive Director and a Promoter of our Company. He holds a Bachelor's degree in Science (Computer Science) from University of Madras. He has experience of over a decade in the business of chemical, agrochemical and other related industry. He has been on the Board since the incorporation of our Company. As the Whole Time Director of our Company, he is involved in the strategic planning, project implementation, general management and corporate finance of our Company.

Venkateswara Rao Gannamani, aged 43 years, is the Non-Executive, Independent Director of our Company. He holds a Bachelor's degree in Commerce from Andhra University. He is a member of the Institute of Chartered Accountants of India. He has over 16 years' experience in accounts, finance, taxation and compliance work. He was appointed as an Additional Director of our Company on May 29, 2017 and regularised on September 29, 2017.

Madhavi Vakala, aged 44 years, is the Non-Executive, Independent Director of our Company. She holds a Bachelor's degree in Arts from Nagarjuna University and a Bachelor's degree in Law from Kakatiya University. She is practising as an Advocate with an experience of over 11 years. She was appointed as an Additional Director of our Company on November 20, 2017 and regularised on September 29, 2018.

Ranga Rao Gadde, aged 62 years, is the Non-Executive, Independent Director of our Company. He holds a Bachelor's degree in Science from Nagarjuna University and a Master's degree in Arts from Nagarjuna University. He has over 34 years' experience in insurance. He was appointed as an Additional Director of our Company on August 20, 2018 and regularised on September 29, 2018.

Confirmations

None of our Directors is or was a director of any listed company during the five years immediately preceding the date of filing of the Draft Red Herring Prospectus and until date, whose shares have been or were suspended from being traded on any stock exchange during the term of their directorship in such companies.

None of our Directors is or was a director on any listed company which has been or was delisted from any stock exchange during the term of their directorship in such companies.

None of the Directors have been appointed pursuant to any arrangement or understanding with major shareholders, customers, suppliers or others.

Borrowing Powers of our Board

Our Articles of Association, subject to applicable law, authorize our Board to raise or borrow money or secure the payment of any sum of money for the purposes of our Company. Our Company has, pursuant to an EGM held on March 31, 2014, resolved that in accordance with the provisions of the Companies Act, 2013, our Board is authorised to borrow, from time to time, any sum or sums of money on such terms and conditions and with or without security as the board of directors may think fit which, together with the moneys already borrowed (apart from temporary loans obtained in the ordinary course of business), may exceed the aggregate of the paid − up capital of our Company and its free reserves, that is to say, reserves not set apart for any specific purpose, provided that the total amount of money/moneys borrowed by the board shall not exceed the limit of ₹ 20,000 million.

Terms of appointment and remuneration of our whole-time Directors

Papa Reddy Kovvuri

Papa Reddy Kovvuri was appointed as a Director at the time of incorporation of our Company. Papa Reddy Kovvuri was re-appointed as our Chairman and Whole-time Director pursuant to a Shareholders resolution dated September 29, 2017 for a period of five years with effect from October 1, 2017. Pursuant to the Shareholders' resolution dated September 29, 2017, Papa Reddy Kovvuri is entitled to a remuneration of ₹ 0.50 million per month. Papa Reddy Kovvuri is entitled to perquisites as may be decided by the Board, in compliance with applicable laws.

Venkata Mukunda Reddy Karri

Venkata Mukunda Reddy Karri was appointed as a Director at the time of incorporation of our Company. Venkata Mukunda Reddy Karri was re-appointed as our Managing Director pursuant to a Shareholders resolution dated September 29, 2017 for a period of five years with effect from October 1, 2017. Pursuant to the Shareholders' resolution dated September 29, 2017, Venkata Mukunda Reddy Karri is entitled to a remuneration of ₹ 0.50 million per month. Venkata Mukunda Reddy Karri is entitled to perquisites as may be decided by the Board, in compliance with applicable laws.

Rajasekhar Reddy Kovvuri

Rajasekhar Reddy Kovvuri was re-appointed as our Whole-time Director designated as Executive Director pursuant to a Shareholders resolution dated September 29, 2017 for a period of five years with effect from October 1, 2017. Pursuant to the Shareholders' resolution dated September 29, 2017, Rajasekhar Reddy Kovvuri is entitled to a remuneration of ₹ 0.50 million per month. Rajasekhar Reddy Kovvuri is entitled to perquisites as may be decided by the Board, in compliance with applicable laws.

Sitting Fees

As per the resolution of our Board dated June 12, 2015, the sitting fee payable to each of our non-executive Directors for attending each meeting of our Board is ₹ 20,000 and for attending each meeting of all other committees of our Board is ₹ 10,000.

Payment or benefit to Directors of our Company

Except as disclosed in this Red Herring Prospectus, no amount or benefit has been paid or given within the two preceding years or is intended to be paid or given to any of the executive Directors except the normal remuneration for services rendered as a Director of our Company.

The sitting fees/other remuneration paid to our Directors in Fiscal 2019 are as follows:

1. Remuneration to Executive Directors:

The remuneration paid to the Executive Directors in the Fiscal 2019 is as follows:

Sr. No.Name of DirectorRemuneration1.Papa Reddy Kovurri6.002.Venkata Mukunda Reddy Karri6.003.Rajasekhar Reddy Kovvuri6.00

2. Remuneration to Non-Executive Directors:

The details of the sitting fees paid to the Non-Executive Directors in Fiscal 2019 are as follows:

(₹ in million)

| Sr. No. | Name of Director | Sitting Fees |
|---------|----------------------------|--------------|
| 1. | Madhavi Vakala | 0.19 |
| 2. | Venkateswara Rao Gannamani | 0.19 |
| 3. | Muralikrishna Waddiparthi* | 0.04 |
| 4. | Ranga Rao Gadde | 0.12 |

^{*}Resigned from the post of Independent Director of the Company with effect from June 12, 2018.

Compensation paid to our Directors by our Subsidiary

No remuneration was paid, or is payable, to the Directors of our Company by our Subsidiary in the Fiscal 2019.

Service Contracts entered into with the Directors

Our Company has not entered into any service contracts, pursuant to which, the Directors are entitled to benefits upon termination of employment.

Loans to Directors

There are no loans that have been availed by the Directors from our Company that are outstanding as of the date of this Red Herring Prospectus.

Other than as disclosed in the chapter titled "Financial Statements" on page 256 of this Red Herring Prospectus, none of the beneficiaries of loans and advances and sundry debtors are related to the key management personnel.

Corporate Governance

The provisions of the SEBI Listing Regulations and the Companies Act with respect to corporate governance will be applicable to us immediately upon the listing of our Equity Shares on the Stock Exchanges.

We are in compliance with the requirements of the applicable regulations, including the SEBI Listing Regulations, Companies Act and the SEBI ICDR Regulations, in respect of corporate governance including constitution of our Board and Committees thereof. Our corporate governance framework is based on an effective independent Board, separation of the Board's supervisory role from the executive management team and constitution of the Board Committees, as required under law.

Our Board is constituted in compliance with the provisions of the Companies Act and the SEBI Listing Regulations and our Company undertakes to take all necessary steps to continue to comply with all the requirements of the SEBI Listing Regulations and the Companies Act. Our Board functions either directly, or through various committees constituted to oversee specific operational areas.

As on date of this Red Herring Prospectus, our Board has six Directors, comprising three executive Directors and three non – executive and Independent Directors (including one women director).

Committees of our Board

Our Board has constituted following committees in accordance with the requirements of the Companies Act and SEBI Listing Regulations:

- a) Audit committee:
- b) Stakeholders' relationship committee;
- c) Nomination and remuneration committee;
- d) Corporate social responsibility committee; and
- e) Risk management committee;

In addition to the above, our Company has also constituted an IPO committee. Details of each of these committees are as follows:

a. Audit committee

Our audit committee was constituted pursuant to resolution of our Board dated March 29, 2009. Pursuant to a resolution of our Board dated March 16, 2015; June 12, 2015; May 29, 2017 the audit committee was reconstituted. Further, pursuant to a resolution of our Board dated November 20, 2017, the audit committee was reconstituted. The audit committee comprises of the following:

| Sr. No. | Name of Member | Designation | Nature of Directorship |
|---------|----------------------------|-------------|--|
| 1. | Venkateswara Rao Gannamani | Chairman | Non-Executive and Independent Director |
| 2. | Madhavi Vakala | Member | Non-Executive and Independent Director |
| 3. | Rajasekhar Reddy Kovvuri | Member | Whole time Director and Executive Director |

The Company Secretary shall act as the secretary of the audit committee.

The scope, functions and the terms of reference of our audit committee, is in accordance with Section 177 of the Companies Act, 2013 and Regulation 18 of the SEBI Listing Regulations and approved by our Board pursuant to its resolution dated November 28, 2015. Below is the scope, functions and the terms of reference of our audit

committee:

A. Powers of audit committee

The audit committee shall have the following powers:

- 1. To investigate any activity within its terms of reference;
- 2. To seek information from any employee;
- 3. To obtain outside legal or other professional advice; and
- 4. To secure attendance of outsiders with relevant expertise, if it considers necessary

B. Role of the audit committee

The role of the audit committee shall include the following:

- (1) Oversight of the Company's financial reporting process and the disclosure of its financial information to ensure that the financial statement is correct, sufficient and credible;
- (2) Recommendation for appointment, remuneration and terms of appointment of auditors of the Company;
- (3) Approval of payment to statutory auditors for any other services rendered by the statutory auditors;
- (4) Reviewing, with the management, the annual financial statements and auditor's report thereon before submission to the board for approval, with particular reference to:
 - a. matters required to be included in the director's responsibility statement to be included in the board's report in terms of clause (c) of sub-section (3) of Section 134 of the Companies Act, 2013;
 - b. changes, if any, in accounting policies and practices and reasons for the same;
 - c. major accounting entries involving estimates based on the exercise of judgment by management;
 - d. significant adjustments made in the financial statements arising out of audit findings;
 - e. compliance with listing and other legal requirements relating to financial statements;
 - f. disclosure of any related party transactions;
 - g. modified opinion(s) in the draft audit report;
- (5) Reviewing, with the management, the quarterly financial statements before submission to the board for approval:
- (6) Reviewing, with the management, the statement of uses / application of funds raised through an issue (public issue, rights issue, preferential issue, etc.), the statement of funds utilized for purposes other than those stated in the offer document / prospectus / notice and the report submitted by the monitoring agency monitoring the utilization of proceeds of a public or rights issue, and making appropriate recommendations to the board to take up steps in this matter;
- (7) Reviewing and monitoring the auditor's independence and performance, and effectiveness of audit process;
- (8) Approval or any subsequent modification of transactions of the Company with related parties;
- (9) Scrutiny of inter-corporate loans and investments;
- (10) Valuation of undertakings or assets of the Company, wherever it is necessary;
- (11) Evaluation of internal financial controls and risk management systems;
- (12) Reviewing, with the management, performance of statutory and internal auditors, adequacy of the internal control systems;
- (13) Reviewing the adequacy of internal audit function, if any, including the structure of the internal audit department, staffing and seniority of the official heading the department, reporting structure coverage and frequency of internal audit;
- (14) Discussion with internal auditors of any significant findings and follow up there on;
- (15) Reviewing the findings of any internal investigations by the internal auditors into matters where there is suspected fraud or irregularity or a failure of internal control systems of a material nature and reporting the matter to the board:
- (16) Discussion with statutory auditors before the audit commences, about the nature and scope of audit as well as post-audit discussion to ascertain any area of concern;
- (17) To look into the reasons for substantial defaults in the payment to the depositors, debenture holders, shareholders (in case of non-payment of declared dividends) and creditors;
- (18) To review the functioning of the whistle blower mechanism;
- (19) Approval of appointment of chief financial officer after assessing the qualifications, experience and background, etc. of the candidate;
- (20) Carrying out any other function as is mentioned in the terms of reference of the audit committee.

(21) Reviewing the utilisation of loans and/ or advances from / investment by the holding company in the subsidiary exceeding rupees 100 crore or 10% of the asset size of the subsidiary, whichever is lower including existing loans/ advances/ investments existing as on the date of coming into force of this provision.

Further, the audit committee shall mandatorily review the following information:

- (1) Management discussion and analysis of financial condition and results of operations;
- (2) Statement of significant related party transactions (as defined by the audit committee), submitted by management;
- (3) Management letters / letters of internal control weaknesses issued by the statutory auditors;
- (4) Internal audit reports relating to internal control weaknesses; and
- (5) Appointment, removal and terms of remuneration of the chief internal auditor shall be subject to review by the audit committee.
- (6) statement of deviations:
 - a. Quarterly statement of deviation(s) including report of monitoring agency, if applicable, submitted to stock exchange(s) in terms of Regulation 32(1) of the SEBI Listing Regulations.
 - b. Annual statement of funds utilized for purposes other than those stated in the offer document/prospectus/notice in terms of Regulation 32(7) the SEBI Listing Regulations.

As required under the SEBI Listing Regulations, the Audit Committee shall meet at least four times in a year, and not more than one hundred and twenty days shall elapse between two meetings. The quorum shall be two members present, or one third of the members, whichever is greater, provided that there should be a minimum of two independent directors present.

b. Stakeholders' relationship committee

Our stakeholders' relationship committee was constituted pursuant to resolution of our Board dated March 16, 2015. Further, pursuant to a resolution of our Board dated November 20, 2017, the stakeholders' relationship committee was reconstituted. The stakeholders' relationship committee comprises of the following:

| Sr. No. | Name of Member | Designation | Nature of Directorship |
|---------|-----------------------------|-------------|--|
| 1. | Madhavi Vakala | Chairman | Non-Executive and Independent Director |
| 2. | Venkata Mukunda Reddy Karri | Member | Managing Director |
| 3. | Rajasekhar Reddy Kovvuri | Member | Whole time Director and Executive Director |

The Company Secretary shall act as the secretary of the stakeholders' relationship committee.

The scope and function of the stakeholders' relationship committee is in accordance with Section 178 of the Companies Act, 2013 and the SEBI Listing Regulationsand approved by our Board pursuant to its resolution dated November 28, 2015. The terms of reference, powers and scope of the stakeholders' relationship committee of our Company include:

- 1. To look into the redressal of grievances of shareholders, debenture holders and other security holders of the Company including complaints related to transfer/ transmission of shares, non-receipt of annual report, non-receipt of declared dividends, issue of new/ duplicate certificates, general meetings etc.;
- 2. To review measures taken for effective exercise of voting rights by shareholders;
- 3. To review adherence to the service standards adopted by the Company in respect of various services being rendered by the registrar and share transfer agent;
- 4. To review various measures and initiatives taken by the Company for reducing the quantum of unclaimed dividends and ensuring timely receipt of dividend warrants/ annual reports/ statutory notices by the shareholders of the Company.

The quorum of the meeting shall be either two members or one third of the members of the committee whichever is greater.

c. Nomination and remuneration committee

Our nomination and remuneration committee was constituted pursuant to resolution of our Board dated June 12, 2015 and reconstituted on May 29, 2017 and November 20, 2017 respectively. Further, pursuant to a resolution

of our Board dated August 20, 2018, the nomination and remuneration committee was reconstituted. The nomination and remuneration committee comprises of the following:

| Sr. No. | Name of Member | Designation | Nature of Directorship |
|---------|----------------------------|-------------|--|
| 1. | Venkateswara Rao Gannamani | Chairman | Non-Executive and Independent Director |
| 2. | Ranga Rao Gadde | Member | Non-Executive and Independent Director |
| 3. | Madhavi Vakala | Member | Non-Executive and Independent Director |

The Company Secretary shall act as the secretary of the nomination and remuneration committee.

The scope and function of the nomination and remuneration committee is in accordance with Section 178 of the Companies Act, 2013 and SEBI Listing Regulations and approved by our Board pursuant to its resolution dated November 28, 2015. Set forth below are the terms of reference, powers and role of our nomination and remunerationcommittee:

- 1. Formulation of the criteria for determining qualifications, positive attributes and independence of a director and recommend to the board of directors a policy relating to, the remuneration of the directors, Key Managerial Personnel and other employees;
- 2. The level and composition of remuneration is reasonable and sufficient to attract, retain and motivate directors of the quality required to run the company successfully;
- 3. Formulation of criteria for evaluation of performance of independent directors and the board of directors;
- 4. Devising a policy on diversity of board of directors;
- 5. Identifying persons who are qualified to become directors and who may be appointed in senior management in accordance with the criteria laid down and recommend to the board of directors their appointment and removal;
- 6. To extend or continue the term of appointment of the independent director, on the basis of the report of performance evaluation of independent directors.
- 7. To recommend to the board, all remuneration, in whatever form, payable to senior management.

The quorum of the meeting shall be either two members or one third of the members of the committee whichever is greater.

d. Corporate social responsibility committee

Our corporate social responsibility committeewas constituted pursuant to resolution of our Board dated March 16, 2015. Pursuant to a resolution of our Board dated June 12, 2015, the corporate social responsibility committeewas reconstituted. Further, pursuant to a resolution of our Board dated November 20, 2017, the corporate social responsibility committee was reconstituted. The corporate social responsibility committee comprises of the following:

| Sr. No. | Name of Member | Designation | Nature of Directorship |
|---------|--------------------------|-------------|--|
| 1. | Papa Reddy Kovvuri | Chairman | Chairman and Whole time Director |
| 2. | Rajasekhar Reddy Kovvuri | Member | Whole time Director and Executive Director |
| 3. | Madhavi Vakala | Member | Non-Executive and Independent Director |

The Company Secretary shall act as the secretary of the corporate social responsibility committee.

The terms of reference, powers and scope of the corporate social responsibility committee of our Company is in accordance with Section 135 of the Companies Act, 2013. The terms of reference of the Corporate Social Responsibility Committee include the following

To formulate and recommend to the Board, a corporate social responsibility policy which shall indicate the activities to be undertaken by the Company as specified in Schedule VII as amended from time to time;

- 1. To recommend the amount of expenditure to be incurred on the activities referred to in clause (a) subject to the limit provided under Section 135 of the Companies Act;
- 2. To monitor the corporate social responsibility policy of our Company from time to time;
- 3. To institute a transparent monitoring mechanism for implementation of the CSR projects or programs or activities undertaken by the company;
- 4. Any other matter as the corporate social responsibility committee may deem appropriate after approval of

the Board of Directors or as may be directed by the Board of Directors from time to time.

The quorum of the meeting shall be either two members or one third of the members of the committee whichever is greater.

e. Risk management committee

Our risk management committee was constituted pursuant to resolution of our Board dated June 12, 2015 passed by the Directors of our Company. Further, pursuant to a resolution of our Board dated May 29, 2017 and November 20, 2017, the risk management committee was reconstituted. The risk management committee comprises of the following:

| Sr. No. | Name of Member | Designation | Nature of Directorship |
|---------|-----------------------------|-------------|--|
| 1. | Venkateswara Rao Gannamani | Chairman | Non-Executive and Independent Director |
| 2. | Madhavi Vakala | Member | Non-Executive and Independent Director |
| 3. | Venkata Mukunda Reddy Karri | Member | Managing Director |

The Company Secretary shall act as the secretary of the risk management committee.

The terms of reference, powers and role of the risk management committee of our Company include the following:

- 1. To recommend risk management plan to the Board for implementation;
- 2. To monitor and review the risk management plan;
- 3. To lay down procedures to inform Board members about the risk assessment and minimization procedures;
- 4. To develop and implement the risk management policy for the company, identification therein of elements of risk, if any, which in the opinion of the Board may threaten the existence of the company; and
- 5. To perform such other functions which are appropriate and necessary to manage the risk.

f. IPO committee

The IPO committee was constituted pursuant to resolution of our Board dated August 14, 2015 passed by the Directors of our Company. Further, pursuant to a resolution of our Board dated November 20, 2017, the IPO committee was reconstituted. The IPO committee comprises of the following:

| Sr. No. | Name of Member | Designation | Nature of Directorship |
|---------|-----------------------------|-------------|--|
| 1. | Venkata Mukunda Reddy Karri | Chairman | Managing Director |
| 2. | Rajasekhar Reddy Kovvuri | Member | Whole time Director and Executive Director |
| 3. | Madhavi Vakala | Member | Non-Executive and Independent Director |

The Company Secretary shall act as the secretary of the IPO committee.

The terms of reference, powers and role of the IPO committee include the following:

- 1. to issue, offer and allot the Equity Shares, and to do other matters in connection with or incidental to the IPO including the Offer for Sale, including determining the anchor investor ("Anchor Investor") portion and allocate such number of Equity Shares to Anchor Investors in accordance with the SEBI ICDR Regulations;
- 2. authorisation to any director or directors of the Company or other officer or officers of the Company, including by the grant of power of attorney, to do such acts, deeds and things as such authorized person in his/her/its absolute discretion may deem necessary or desirable in connection with the issue, offer and allotment of the Equity Shares;
- 3. giving or authorising any concerned person to give such declarations, affidavits, certificates, consents and authorities as may be required from time to time;
- 4. seeking, if required, any approval, consent or waiver from the Company's lenders, and/or parties with whom the Company has entered into various commercial and other agreements, and/or any/all concerned government and regulatory authorities in India, and/or any other approvals, consents or waivers that may be required in connection with the issue, offer and allotment of the Equity Shares;

- 5. deciding the pricing and terms of the Equity Shares, and all other related matters, including the determination of the minimum subscription for the Issue, in accordance with applicable laws;
- 6. deciding the pricing, the terms of the issue of the Equity Shares, and all other related matters regarding the pre-IPO placement, including the execution of the relevant documents with the investors;
- 7. taking on record the approval of the offer for sale by the Selling Shareholders;
- 8. approval of the draft red herring prospectus ("**DRHP**"), the red herring prospectus ("**RHP**") and the prospectus ("**Prospectus**") (including amending, varying or modifying the same, as may be considered desirable or expedient) in relation to the IPO including the Offer for Sale as finalized in consultation with the BRLM, in accordance with all applicable laws, rules, regulations and guidelines;
- 9. seeking the listing of the Equity Shares on any recognised stock exchange, submitting the listing application to such stock exchange and taking all actions that may be necessary in connection with obtaining such listing;
- 10. finalisation of an arrangement for the submission of the DRHP to be submitted to the SEBI and the Stock Exchange(s) for receiving comments, the RHP and the Prospectus to be filed with the Registrar of Companies, and any corrigendum, amendments supplements thereto;
- 11. authorisation of the maintenance of a register of holders of the Equity Shares;
- 12. finalisation of the basis of allotment of the Equity Shares;
- 13. acceptance and appropriation of the proceeds of the IPO; and
- 14. to do any other act and/or deed, to negotiate and execute any document(s), application(s), agreement(s), undertaking(s), deed(s), affidavits, declarations and certificates, and/or to give such direction as it deems fit or as may be necessary or desirable with regard to the IPO.
- 15. to decide on the actual size (including any reservation for employees, employees or shareholders of promoting companies/ group companies and/or any other reservations or firm allotments as may be permitted), timing, pricing, reservation and discounts, if any, and all the terms and conditions of the issue of the Equity Shares for the IPO, including the price, and to accept any amendments, modifications, variations or alterations thereto;
- 16. to invite the existing shareholders of the Company to participate in the IPO to offer for sale Equity Shares held by them at the same price as in the IPO;
- 17. to finalise, settle, execute and deliver or arrange the delivery of the syndicate agreement, underwriting agreement, escrow agreement and all other documents, deeds, agreements, memorandum of understanding and other instruments whatsoever with the registrar to the IPO, legal advisors, auditors, stock exchanges, BRLM and any other agencies/intermediaries in connection with the IPO with the power to authorise one or more officers of the Company to execute all or any of the afore stated documents;
- 18. to finalise, settle, approve and adopt the Draft Red Herring Prospectus, the Red Herring Prospectus, the Prospectus, and the preliminary and final international wrap for the IPO and take all such actions as may be necessary for filing of these documents including incorporating such alterations/corrections/ modifications as may be required by SEBI or any other relevant governmental and statutory authorities;
- 19. to make applications, if necessary, to the Foreign Investment Promotion Board, the Reserve Bank of India or to any other statutory or governmental authorities in connection with the IPO and, wherever necessary, incorporate such modifications/ amendments/ alterations/ corrections as may be required in the Draft Red Herring Prospectus, the Red Herring Prospectus and the Prospectus;
- 20. to open and operate bank account(s) of the Company in terms of the escrow agreement for handling of refunds for the IPO and to authorise one or more officers of the Company to execute all documents/deeds as may be necessary in this regard;
- 21. to approve code of conduct as may be considered necessary by the IPO Committee or as required under applicable laws, regulations or guidelines for the Board, officers of the Company and other employees of the Company;
- 22. to approve a suitable policy on insider trading as required under applicable laws, regulations and guidelines;
- 23. to seek, if required, the consent of the Company's lenders, parties with whom the Company has entered into various commercial and other agreements, and any other consents that may be required in connection with the IPO, if any;
- 24. approving any corporate governance requirement that may be considered necessary by the Board or the IPO Committee or as may be required under applicable laws, regulations or guidelines in connection with the IPO.
- 25. to open and operate bank accounts of the Company in terms of Section 40(3) of the Companies Act, 2013 and to authorise one or more officers of the Company to execute all documents/deeds as may be necessary in this regard;
- 26. to determine and finalise the floor price/price band for the IPO, approve the basis for allocation and

- confirm allocation of the Equity Shares to various categories of persons as disclosed in the Draft Red Herring Prospectus, the Red Herring Prospectus and the Prospectus, in consultation with the BRLM and do all such acts and things as may be necessary and expedient for, and incidental and ancillary to, the IPO:
- 27. to issue receipts/allotment letters/confirmation of allocation notes either in physical or electronic mode representing the underlying Equity Shares in the capital of the Company with such features and attributes as may be required and to provide for the tradability and free transferability thereof as per market practices and regulations, including listing on one or more Indian stock exchange(s), with power to authorise one or more officers of the company to sign all or any of the afore stated documents;
- 28. to make applications for listing of the shares in one or more Indian stock exchange(s) for listing of the Equity Shares of the Company and to execute and to deliver or arrange the delivery of necessary documentation to the concerned stock exchange(s);
- 29. to do all such deeds and acts as may be required to dematerialize the Equity Shares of the Company and to sign and/or modify, as the case may be, agreements and/or such other documents as may be required with National Securities Depository Limited, Central Depository Services (India) Limited, registrar and transfer agents and such other agencies, as may be required in this connection with power to authorise one or more officers of the Company to execute all or any of the afore stated documents;
- 30. to authorize and approve the incurring of expenditure and payment of fees, commissions, remuneration and expenses in connection with the IPO;
- 31. to do all such acts, deeds, matters and things and execute all such other documents, etc. as it may, in its absolute discretion, deem necessary or desirable for such purpose, including without limitation, determine the anchor investor portion and allocation to anchor investors, finalise the basis of allocation and to allot the shares to the successful allottees as permissible in law, issue of share certificates in accordance with the relevant rules;
- 32. to settle all questions, difficulties or doubts that may arise in regard to such issues or allotment as it may, in its absolute discretion deem fit;
- 33. to take such action, give such directions, as may be necessary or desirable as regards the IPO and to do all such acts, matters, deeds and things, including but not limited to the allotment of Equity Shares against the valid applications received in the IPO, as are in the best interests of the Company;
- 34. to execute and deliver any and all other documents or instruments and doing or causing to be done any and all acts or things as the IPO committee may deem necessary, appropriate or advisable in order to carry out the purposes and intent of the foregoing or in connection with the IPO and any documents or instruments so executed and delivered or acts and things done or caused to be done by the IPO committee shall be conclusive evidence of the authority of the IPO committee in so doing; and
- 35. to delegate any power (s) specified herein to any Director/ KMP/Officer of the company for any specific purpose.

Shareholding of Directors in our Company

As on date of filing of this Red Herring Prospectus, except as stated below, none of our other Directors hold any Equity Shares of our Company:

| Name of Director | Number of Equity Shares (pre – Issue) | Percentage |
|-----------------------------|---------------------------------------|------------|
| Papa Reddy Kovvuri | 336,840 | 0.39% |
| Venkata Mukunda Reddy Karri | 566,260 | 0.66% |
| Rajasekhar Reddy Kovvuri | 556,240 | 0.65% |

Shareholding of Directors in our Subsidiary

As on date of this Red Herring Prospectus, our Directors hold the following number of equity shares of SSSSPL, our Subsidiary:

| Name of Director | Number of Equity Shares |
|------------------------------|-------------------------|
| Papa Reddy Kovvuri* | 10 |
| Venkata Mukunda Reddy Karri* | 10 |
| Rajasekhar Reddy Kovvuri* | 10 |

^{*}K.P.R. Agrochem Limited holds the beneficial interest in such shares.

Interest of our Directors

Our executive Directors may be deemed to be interested to the extent of remunerationpaid to them for services rendered as a Director of our Company and reimbursement of expenses, if any, payable to them. For details of remuneration paid to our Directors, see "Terms of appointment and remuneration of our whole-time Directors" above.

Our Directors have no interest in the promotion of our Company other than in the ordinary course of business. Our Directors may also be regarded as interested to the extent of Equity Shares held by them in our Company, if any, details of which have been disclosed above under the heading "Shareholding of Directors in our Company". All of our Directors may also be deemed to be interested to the extent of any dividend payable to them and other distributions in respect of the Equity Shares. Our Directors, other than the executive Directors, may also be deemed to be interested to the extent of sitting fee payable to them.

Our Directors may also be interested to the extent of Equity Shares, if any, held by the entities in which they are associated as promoters, directors, partners, proprietors or trustees or held by their relatives or that may be subscribed by or allotted to the companies, firms, ventures, trusts in which they are interested as promoters, directors, partners, proprietors, members or trustees, pursuant to this Issue.

Except as stated above and in the "*Related Party Transactions*" on page 254 of this Red Herring Prospectus, our Directors do not have any other interest in the business of our Company.

Interest as to Property

Our Directors confirm that they have no interest in any property acquired by our Company during the last two years from the date of filing of this Red Herring Prospectus or any property proposed to be purchased by our Company.

Bonus or Profit Sharing Plan for our Directors

None of our Directors are a party to any bonus or profit sharing plan.

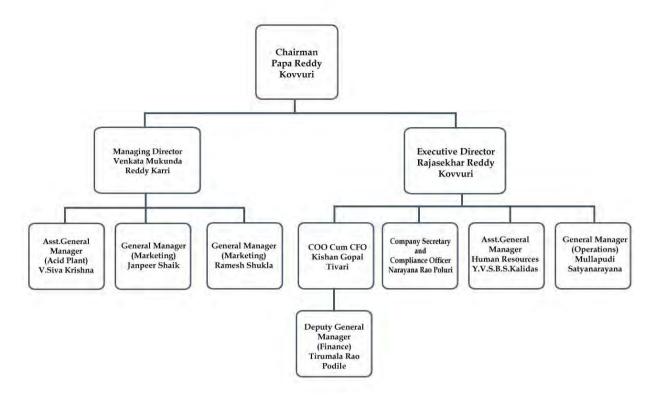
Changes in our Board during the Last Three Years

Except as disclosed below, there have been no changes in our Board during the last three years.

| Name of Director | Date of | Date of Cessation | Reason |
|------------------|-------------------|-------------------|---|
| | Appointment | | |
| Jyothi Prasad | = | March 8, 2017 | Resigned due to pre-occupation |
| Padmaja | March 21, 2017 | - | Appointed as an Additional Director and |
| Nandigana | | | regularised on September 29, 2017 |
| Srinivasan | - | May 20, 2017 | Resigned due to pre-occupation |
| Raghavachari | | | |
| Venkateswara | May 29, 2017 | - | Appointed as an Additional Director and |
| Rao Gannamani | | | regularised on September 29, 2017 |
| Padmaja | = | November 20, 2017 | Resigned due to pre-occupation |
| Nandigana | | | |
| Madhavi Vakala | November 20, 2017 | - | Appointed as an Additional Director and |
| | | | regularised on September 29, 2018 |
| Muralikrishna | = | June 12, 2018 | Resigned due to expiry of the tenure of |
| Waddiparthi | | | appointment in terms of sanction accorded |
| | | | by The Bar Council of India. |
| Ranga Rao Gadde | August 20, 2018 | - | Appointed as an Additional Director and |
| | | | regularised on September 29, 2018 |

Management Organization Structure

Set forth is the organization structure of our Company:



Our Key Managerial Personnel

Set forth below are the details of our Key Managerial Personnel in addition to our executive Directors as on the date of filing of this Red Herring Prospectus.

Kishan Gopal Tivari, aged 46 years, is the Chief Operating Officer cum Chief Financial Officer of our Company. He holds a Bachelor's degree in Commerce from Madras University. He has over 15 years of experience in finance, accounts & business operations. He joined Sri Lakshmi Poultry Complex as Manager (Finance) on April 14, 2003. Subsequently he worked with our Company as the chief operating officer from November 18, 2007 to February 28, 2015. He has rejoined our Company on September 1, 2016 as Chief Operating Officer and was further appointed as Chief Operating Officer cum Chief Financial Officer on September 9, 2017. He is responsible for the management of the financial aspects & business operations of our Company. He received a gross remuneration of ₹ 1.51 million in Fiscal 2019.

Narayana Rao Poluri, aged 80 years, is the Company Secretary and Compliance Officer of our Company. He holds a Bachelor's degree in Arts and Bachelor's degree in Law from Osmania University. He holds a Bachelor's degree in Commerce from Andhra University and Master's degree in Commerce from Sri Venkateswara University. He is a member of the Institute of Company Secretaries of India and the Institute of Cost and Works Accountants of India. He has over 40 years of experience in accounts, finance and compliance work. He joined our Company on September 30, 2010 as a Company Secretary and Chief Financial Officer and currently holds the designation of Company Secretary and Compliance Officer. Prior to joining our Company, he worked with The Andhra Pradesh Paper Mills Limited and Coastal Papers Limited. He is currently responsible for handling secretarial matters in our Company. He received a gross remuneration of ₹ 0.75 million in Fiscal 2019.

Tirumala Rao Podile, aged 38 years, is the Deputy General Manager (Finance) of our Company. He holds a Bachelor's degree in Commerce and Master's degree in Commerce from Nagarjuna University. He has over 17 years of experience in accounts, finance and compliance work. He joined our Company on June 1, 2016 as Manager – Accounts. Prior to joining our Company, he worked with K.P.R.Industries (India) Limited, Kumar & Giri Chartered Accountants and LR Subba Reddy & Co Chartered Accountants. He is currently responsible for handling financial & accounting matters in our Company. He received a gross remuneration of ₹ 0.91 million in Fiscal 2019.

Y. V. S. B. S. Kalidas, aged 55 years, is the Assistant General Manager (Human Resources) of our Company. He holds a Bachelor's degree in Commerce from Andhra University. He holds a Diploma in Labour Laws with Administrative Laws from Annamalai University and a Diploma in Industrial Relations and Personnel Management from Bhartiya Vidya Bhavan. He has over 23 years of experience in human resources management. He joined our Company on June 27, 2009 as a Manager (Human Resources) and currently holds the designation of Assistant General Manager (Human Resources). Prior to joining our Company, he worked with Godavari Ceramics Limited, Triveni Glass Limited, Sri Luxmi Tulasi Agro Paper (Private) Limited, Silica Ceramica (Private) Limited, Balabalajee Textiles Limited and Naturol Bioenergy Limited. He is currently responsible for human resources and administrative functions in our Company. He received a gross remuneration of ₹ 0.69 million in Fiscal 2019.

Mullapudi Satyanarayana, aged 55 years, is the General Manager (Operations) of our Company. He holds a Bachelor's degree in Science from Andhra University and a Master's degree in Science (Chemistry) from Kalinga University. He has approximately 33 years of experience in Agrochemical Sector. He joined our Company on September 4, 2012 asGeneral Manager (Operations) of our Company. Prior to joining our Company, he worked with Venkatarama Chemicals Limited, Inter Labs (India) Private Limited and Vensa Laboratories Private Limited. He is currently responsible for operation of our manufacturing facility at Koppal. He received a gross remuneration of ₹ 1.30 million in Fiscal 2019.

Janpeer Shaik, aged 64 years, is the General Manager (Marketing) of our Company. He holds a Bachelor's degree in Commerce from Andhra University. He has over 31 years of experience in sales and marketing. He joined our Company on January 2, 2007 as a marketing executive and currently holds the designation of General Manager (Marketing). Prior to joining our Company, he was working with Mega Chemicals and Fertilisers. He is currently responsible for marketing of our products. He received a gross remuneration of ₹ 1.63 million in Fiscal 2019.

Ramesh Shukla, aged 49 years, is the General Manager (Marketing) of our Company. He holds a Diploma in Technical from the Institute of Engineers (India). He has over 21 years of experience in supply chain management. He joined our Company on February 1, 2009 as a General Manager (Marketing). Prior to joining our Company, he worked with Brindavan Phosphates Private Limited. He is currently responsible for marketing and distribution of our products. He received a gross remuneration of ₹ 0.84 million in Fiscal 2019.

V. Siva Krishna, aged 39 years, is the Assistant General Manager (Acid Plant) of our Company. He holds a Bachelor's degree in Chemical Engineering from Nagarjuna University. He has over 14 years of experience in chemical industry. He joined our Company on December 27, 2018. Prior to joining our Company, he worked with The Andhra Sugars Limited. He is currently responsible for operations of our acid plant. He received a gross remuneration of ₹ 0.20 million in Fiscal 2019.

All our Key Managerial Personnel are permanent employees of our Company.

Relationship of Key Managerial Personnel with our Directors, Promoters and / or other Key Managerial Personnel

Except as stated below, none of our Key Managerial Personnel are related to each other or to our Promoters or to any of our Directors.

| Name | Related to | Relationship |
|-----------------------------|-----------------------------|-----------------------|
| Papa Reddy Kovvuri | Venkata Mukunda Reddy Karri | Father- in – law |
| | Rajasekhar Reddy Kovvuri | Grandfather's brother |
| Venkata Mukunda Reddy Karri | Papa Reddy Kovvuri | Son- in – law |
| | Rajasekhar Reddy Kovvuri | Uncle |
| Rajasekhar Reddy Kovvuri | Papa Reddy Kovvuri | Brother's grandson |
| | Venkata Mukunda Reddy Karri | Nephew |

Shareholding of the Key Managerial Personnel

Except as stated below, as on date of this Red Herring Prospectus, none of our Key Managerial Personnel hold any Equity Shares of our Company.

| Name of Director | Number of Equity Shares | Percentage (in %) |
|------------------|-------------------------|-----------------------|
| Name of Director | Number of Eduly Shares | i ei ceinage (iii /o) |

| Name of Director | Number of Equity Shares | Percentage (in %) |
|-----------------------------|-------------------------|-------------------|
| Papa Reddy Kovvuri | 336,840 | 0.39% |
| Venkata Mukunda Reddy Karri | 566,260 | 0.66% |
| Rajasekhar Reddy Kovvuri | 556,240 | 0.65% |

Bonus or Profit Sharing Plan for our Key Managerial Personnel

None of our Key Managerial Personnel are a party to any bonus or profit sharing plan.

Interest of Key Managerial Personnel

Except our Executive Directors, none of our Key Managerial Personnel have any interest in our Company or Subsidiary other than to the extent of the remuneration or benefits to which they are entitled to from our Company and reimbursement of expenses incurred by them during the ordinary course of business, as per their terms of appointment.

Changes in Key Managerial Personnel in the Last Three Years

Set forth below are the changes in our Key Managerial Personnel in the last three years immediately preceding the date of filing of this Red Herring Prospectus:

| Name | Designation | Date of change | Reason |
|--------------------------------|----------------------|-------------------|--------------------|
| Kishan Gopal Tivari | COO | September 1, 2016 | Appointment |
| Bojjireddy Satyanarayana Reddy | CFO | August 31, 2017 | Resignation |
| Kishan Gopal Tivari | COO cum CFO | September 9, 2017 | Appointment as COO |
| | | | cum CFO |
| K Bhanu Prakash Reddy | Deputy General | November 15, 2018 | Resignation |
| | Manager (Acid Plant) | | |
| V. Siva Krishna | Assistant General | December 27, 2018 | Appointment |
| | Manager (Acid Plant) | | |

Employees' Stock Option Plan

As on date of this Red Herring Prospectus, our Company does not have any employee stock option plan or purchase schemes for our employees.

Payment or Benefit to officers of our Company

Except as stated otherwise in this Red Herring Prospectus and any statutory payments made by our Company, no non-salary amount or benefit has been paid, in two preceding years, or given or is intended to be paid or given to any of our Company's officers except remuneration of services rendered as Directors, officers or employees of our Company.

Except statutory benefits upon termination of their employment in our Company or superannuation, no officer of our Company is entitled to any benefit upon termination of such officer's employment in our Company or superannuation. Contributions are made regularly by our Company towards provident fund and employee state insurance.

Loans taken by Directors/Key Management Personnel

Our Company has not granted any loans to the Directors and/or Key Management Personnel as on the date of this Red Herring Prospectus.

Arrangements and Understanding with Major Shareholders

None of our Key Managerial Personnel or Directors have been appointed pursuant to any arrangement or understanding with our major shareholders, customers, suppliers or others.

OUR PROMOTERS, PROMOTER GROUP AND GROUP ENTITIES

A. OUR PROMOTERS

Our Promoters are Papa Reddy Kovvuri, Venkata Mukunda Reddy Karri, Rajasekhar Reddy Kovuri, Satyanarayana Reddy Kovvuri (S/o. Veera Raghava Reddy Kovvuri), Satyanarayana Reddy Kovvuri (S/o. Ramachandra Reddy Kovvuri) and Cresco Technology LLP. Our Promoters currently hold 24,488,360 Equity Shares, constituting 28.65% of our pre-Issue issued, subscribed and paid-up equity share capital of our Company.

Details of our individual Promoters



PAPA REDDY KOVVURI

Papa Reddy Kovvuri, aged 82 years, is the Chairman and Whole time Director of our Company.

Driving license number: Not available **Voter identification number:** BBW1978311

Address: 3-29, Kacheri Vari Street, Komaripalem, Biccavolu Mandal, East Godavari – 533 346, Andhra Pradesh, India.

For further details of his education, experience, positions / posts held in the past and other directorships and special achievements, see the chapter "Our Management" on page 222 of this Red Herring Prospectus.



VENKATA MUKUNDA REDDY KARRI

Venkata Mukunda Reddy Karri, aged 57 years, is the Managing Director of our Company.

Driving license number: Not available **Voter identification number:** AP/8/50/111273

Address: 2-1/1, Ramannapeta, Komaripalem, Biccavolu, East Godavari – 533 346, Andhra Pradesh, India.

For further details of his education, experience, positions / posts held in the past and other directorships and special achievements, see the chapter "Our Management" on page 222 of this Red Herring Prospectus.



RAJASEKHAR REDDY KOVVURI

Rajasekhar Reddy Kovvuri, aged 41 years, is the Whole time Director and Executive Director of our Company.

Driving license number: AP00520160006227 **Voter identification number:** BBW1936889

Address:2-2/3A, Bhagya Nagar, Komaripalem, Biccavolu Mandal, East Godavari – 533 346, Andhra Pradesh, India

For further details of his education, experience, positions / posts held in the past and other directorships and special achievements, see the chapter "Our Management" on page 222of this Red Herring Prospectus.



SATYANARAYANA REDDY KOVVURI (S/O. RAMACHANDRA REDDY KOVVURI)

Satyanarayana Reddy Kovvuri, aged 40 years, is a promoter of our Company. He has done his Master's in Business Administration from Maharishi Institute of Management, Hyderabad. He looks after the affairs of Sri Kodandarama Boiled and Raw Rice Mills.

Driving license number: Not available **Voter identification number:** BBW1214949

Address: 2-1-1/1, Bhagyanagar Street, Komaripalem, East Godavari – 533346, Andhra Pradesh, India.



SATYANARAYANA REDDY KOVVURI (S/O. VEERA RAGHAVA REDDY KOVVURI)

Satyanarayana Reddy Kovvuri, aged 51 years, is a promoter of our Company. He has passed matriculation and looks after the affairs of Sri Kodandarama Boiled and Raw Rice Mills.

Driving license number: DLRAP0051592117 **Voter identification number:** BBW1937291

Address: 5-107, Aravindan Gari Veedi, Komaripalem, East Godavari – 533346, Andhra Pradesh, India.

Our Company confirms that the permanent account number, bank account number and passport number of our individual Promoters have been submitted to the Stock Exchanges at the time of filing the Draft Red Herring Prospectus.

Relation between our individual Promoters

| Name | Relationship |
|--|---|
| Papa Reddy Kovvuri | Father -in – law of Venkata Mukunda Reddy Karri, grandfather's brother of Rajasekhar Reddy Kovvuri, father's brother of Satyanarayana Reddy Kovvuri (s/o. Veera Raghava Reddy Kovvuri) and grandfather's brother of Satyanarayana Reddy Kovvuri (s/o. Ramachandra Reddy Kovvuri). |
| Venkata Mukunda Reddy Karri | Son- in — law of Papa Reddy Kovvuri and uncle of Rajasekhar Reddy Kovvuri, brother -in — law of Satyanarayana Reddy Kovvuri (s/o. Veeraraghava Reddy Kovvuri) and uncle of Satyanarayana Reddy Kovvuri (s/o. Ramachandra Reddy Kovvuri). |
| Rajasekhar Reddy Kovvuri | Brother's grandson of Papa Reddy Kovvuri, nephew of Venkata Mukunda Reddy Karri, brother's son of Satyanarayana Reddy Kovvuri (s/o. Veeraraghava Reddy) and cousin of Satyanarayana Reddy Kovvuri (s/o. Ramachandra Reddy Kovvuri). |
| Satyanarayana Reddy Kovvuri (S/o. Ramachandra Reddy Kovvuri) | Brother's son of Papa Reddy Kovvuri, brother- in – law of Venkata Mukunda Reddy Karri, father's brother of Rajasekahr Reddy Kovvuri and father's brother of Satyanarayana Reddy (S/o. Veera Raghava Reddy Kovvuri). |
| Satyanarayana Reddy Kovvuri (S/o. Veera Raghava Reddy Kovvuri) | Brother's grandson of Papa Reddy Kovvuri, nephew of Venkata Mukunda Reddy Kovvuri, cousin of Rajasekhare Reddy, cousin's son of Satyanarayana Reddy Kovvuri (S/o. Ramachandra Reddy Kovvuri). |

Cresco Technology LLP

Cresco Technology LLP ("Cresco Technology") was incorporated as a private limited company under the Companies Act, 1956, in the name of 'Cresco Technology Private Limited' *vide* a certificate of incorporation dated July 2, 1999 issued by the Assistant Registrar of Companies, NCT of Delhi and Haryana at Delhi under the Companies Act, 1956. Thereafter, the company was converted into a limited liability partnership under the Limited Liability Partnership Act, 2008 and the name of Cresco Technology was subsequently changed to "Cresco Technology LLP" *vide* certificate of registration on conversion dated September 24, 2015 issued by Registrar, Andhra Pradesh. The LLP identification number of Cresco Technology is AAE-8158.

The registered office of Cresco Technology is situated at Door No. 8-256, Tata Nagar, Balabhadrapuram – 533 343, Andhra Pradesh, India. Satyanarayana Reddy Karri, Satyanarayana Reddy Kovvuri and Venkata Dhanasekhar Reddy Karri are the designated partners of Cresco Technology LLP. Cresco Technology is constituted for manufacturing and trading related activities. However, Cresco Technology has not yet commenced any operations.

Details of Partners of Cresco Technology are as follows:

| Sr. No. | Name of the Partners | | Partners Capital (In ₹) |
|---------|---------------------------------|--------------------|-------------------------|
| 1. | Rajasekhar Reddy Kovvuri | | 5,72,50,000 |
| 2. | Satyanarayana Reddy Karri | | 3,95,00,000 |
| 3. | Venkata Dhanasekhar Reddy Karri | | 3,47,50,000 |
| 4. | Satyanarayana Reddy Kovvuri | | 3,40,00,000 |
| 5. | Mangayamma Kovvuri | | 70,00,000 |
| 6. | Vinodha Bala Kovvuri | | 50,00,000 |
| 7. | Jyothirmai Seshukumari Kovvuri | | 20,00,000 |
| 8. | Vijaya Reddy Kovvuri | | 20,00,000 |
| 9. | Surayamma Kovvuri | | 20,00,000 |
| 10. | Vijaya Lakshmi Karri | | 20,00,000 |
| 11. | Sudhatri Kovvuri | | 15,00,000 |
| 12. | Anjana Devi Kovvuri | | 15,00,000 |
| | , | Total contribution | 188,500,000 |

Key financial parameters for the last five financial years are as follows:

(₹ in Millions)

| Particulars | For the year ended March | For the year ended | For the year ended March |
|----------------------|--------------------------|--------------------|--------------------------|
| | 31, 2018 | March 31, 2017 | 31, 2016 |
| Partner's capital | 188.50 | 188.50 | 188.50 |
| Total income | - | 8.10 | - |
| Net profit/loss | (0.11) | 7.32 | (160.38) |
| Reserves and surplus | (146.29) | (146.29) | (146.29) |
| Partners capital | (153.17) | (153.06) | (160.38) |
| Current A/c | | | |

(₹ in Millions)

| Particulars | For the year ended March 31, | For the year ended March |
|--|------------------------------|--------------------------|
| | 2015 | 31, 2014 |
| Share capital | 188.50 | 188.50 |
| Reserves and surplus | (154.21) | 16.76 |
| Total income | 3.99 | 26.87 |
| Profit/ loss after tax | (170.97) | 5.01 |
| Earnings per share (basic and diluted) (₹ per share) | (9.07) | 0.27 |
| Net asset value per share (₹ per share) | 1.82 | 10.89 |

There has been no change in the control or management of Cresco Technology LLP in the three years preceding this Red Herring Prospectus.

As on date of this Red Herring Prospectus, Cresco Technology LLP holds 16.20 million Equity Shares in our Company.

Our Company confirms that the permanent account number, bank account number, the registration number of Cresco Technology LLP and the address of the Registrar of Companies where Cresco Technology LLP is registered have been submitted to the Stock Exchanges at the time of filing of the Draft Red Herring Prospectus.

Interest of our Promoters

Interest in promotion of our Company

Our Company is promoted by Papa Reddy Kovvuri, Venkata Mukunda Reddy Karri, Rajasekhar Reddy Kovvuri, Satyanarayana Reddy Kovvuri (s/o. Veera Raghava Reddy Kovvuri), Satyanarayana Reddy Kovvuri (s/o. Late Ramachandra Reddy Kovvuri) and Cresco Technology LLP, who hold 336,840 Equity Shares, 566,260 Equity Shares, 556,240 Equity Shares, 3,321,060 Equity Shares, 3,507,960 Equity Shares and 16,200,000 Equity Shares, respectively as of the date of this Red Herring Prospectus.

Some of our Promoters are interested in our Company to the extent of the promotion of our Company and to the extent of their shareholdings and directorships in our Company and the shareholding of their relatives in our Company and the dividend declared and due, if any, and employment related benefits paid by our Company. For further details, see "Capital Structure" and "Our Management" on pages 97 and 222, respectively. Our promoters may also be interested to the extent of providing personal guarantees for some of the loans taken by our Company. For further details, please see "Capital Structure - Shareholding of our Promoters and Promoter Group" on page 97 and "Related Party Transactions" on page 254 of this Red Herring Prospectus.

Some of our Promoters are also interested in our Company to the extent of being Executive Directors of our Company and the remuneration and reimbursement of expenses payable to them in such capacities. For further details in this regard, please see "Our Management" on page 222 of this Red Herring Prospectus.

Interest in the properties of our Company

Except as disclosed in the paragraph titled "Our Properties" under the chapter titled "Our Business" on page 180 of this Red Herring Prospectus, our Promoters do not have any interest in any property acquired by or proposed to be acquired by our Company two years prior to filing of the Draft Red Herring Prospectus. Details in connection with property acquired by our Company from our Promoters in the last two Fiscals, if any, are disclosed in the chapter titled "Related Party Transactions" on page 254 of this Red Herring Prospectus.

Interest as members of our Company

Our Promoters are interested to the extent of their shareholding, the dividend declared in relation to such shareholding, if any, by our Company. For further details in this regard, see the chapter titled "Capital Structure" on page 97 of this Red Herring Prospectus.

Other Interest

Our Promoters are not interested in any transaction in acquisition of land or property, construction of building and supply of machinery, or any other contract, agreement or arrangement entered into by the Company and no payments have been made or are proposed to be made in respect of these contracts, agreements or arrangements.

Further, Papa Reddy Kovvuri, Venkata Mukunda Reddy Karri, Rajasekhar Reddy Kovvuri are also directors on the board and members of certain Promoter Group entities and may be deemed to be interested to the extent of the payments made by our Company, if any, to these Promoter Group entities.

Payment of benefits to our Promoters and Promoter Group during the last two years

Other than the benefits mentioned in the related party transactions as per Ind AS 24 there has been no payment of any amount of benefits to our Promoters or the members of our Promoter Group during the last two years from the date of the Draft Red Herring Prospectus nor is there any intention to pay or give any benefit to our Promoters or Promoter group as on the date of the Draft Red Herring Prospectus. For further details, please refer to the chapter titled "*Related Party Transactions*" on page 254 of this Red Herring Prospectus.

Change in Management and control of our Company

There has been no change in management and control of our Company in the three years preceding the date of the Draft Red Herring Prospectus. However, pursuant to resolution dated November 10, 2017 passed by our Board of Directors, two persons namely Satyanarayana Reddy Kovvuri (s/o. Ramachandra Reddy Kovvuri) and Satyanarayana Reddy Kovvuri (s/o. Veera Raghava Reddy Kovvuri), forming part of our Promoter Group were reclassified to be included as Promoters of our Company.

Litigation involving our Promoters

For details of legal and regulatory proceedings involving our Promoters, see "Outstanding Litigations and Material Developments" on page 434 of this Red Herring Prospectus.

Guarantees

Except as stated in the chapters "Financial Indebtedness" and "Related Party Transactions" on pages 429 and 254, respectively, our Promoters have not given any guarantee to a third party as on the date of this Red Herring Prospectus.

Other Confirmations

None of our Promoters, Promoter Group (Immediate relatives of our Promoters as defined under sub-clause (zb. ii) sub-regulation (1) Regulation 2 of the SEBI ICDR Regulations) and Group Entities have been declared as a wilful defaulter by the RBI or any other government authority and there are no violations of securities laws committed by them in the past or are currently pending against them.

Further, none of our Promoters or members of our Promoter Group or any company of which they are promoters, directors or persons in control have been debarred, or restricted from accessing the capital markets for any reasons, by SEBI or any other authorities.

Details of Companies / Firms from which our Promoters have disassociated

Our Promoters have disassociated from the following companies/ firms in last three years.

| Sr. No. | Name of the Promoter | Company/Firm | Reasons for disassociation | |
|------------|-----------------------------------|--|---|--|
| 1 | Papa Reddy Kovvuri | Aravind Seeds Private Limited | Papa Reddy Kovvuri has gifted his shareholding to his family members | |
| | | K.P.R. Chemicals Limited | Papa Reddy Kovvuri has gifted his shareholding to his family members | |
| | | K.P.R. India Private Limited Papa Reddy Kovvuri has gifted his shareholdi his family members | | |
| | | Mega Encon Private Limited Papa Reddy Kovvuri alongwith other shareho have disassociated from Mega Encon P Limited by selling their entire shareholding Mega Encon Private Limited to certain individual third parties. Mega Encon Private Limited currently engaged in any business activities. | | |
| | | Sri Lakshmi Egg Farming Private Limited | Papa Reddy Kovvuri has gifted his shareholding to his family members | |
| | | K.P.R. Egg Products Limited | Papa Reddy Kovvuri has gifted his shareholding to his family members | |
| | | K.P.R. Rice Mills | Papa Reddy Kovvuri has gifted his capital to his family members | |
| 2 | Venkata Mukunda Reddy Karri | Aravind Seeds Private Limited | Venkata Mukunda Reddy Karri has gifted his shareholding to his family members | |
| | | K.P.R. Chemicals Limited | Venkata Mukunda Reddy Karri has gifted his | |

| Sr. No. | Name of the Promoter | Company/Firm | Reasons for disassociation |
|------------|--|---|---|
| 110. | Tiomotei | K.P.R. India Private Limited | shareholding to his family members Venkata Mukunda Reddy Karri has gifted his |
| | | Mega Encon Private Limited | Shareholding to his family members Venkata Mukunda Reddy Karri alongwith other shareholders have disassociated from Mega Encon Private Limited by selling their entire shareholding in Mega Encon Private Limited to certain individual third parties. Mega Encon Private Limited is not currently engaged in any business activities. |
| | | Sri Lakshmi Egg Farming Private Limited | Venkata Mukunda Reddy Karri has gifted his shareholding to his family members Venkata Mukunda Reddy Karri has gifted his |
| | | Surya Jyothi Seeds Private Limited K.P.R. Egg Products Limited | shareholding to his family members Venkata Mukunda Reddy Karri has gifted his |
| 3 | Rajasekhar Reddy Kovvuri | Aravind Seeds Private Limited | shareholding to his family members Rajasekhar Reddy Kovvuri has gifted his shareholding to his family members |
| | | K.P.R. Chemicals Limited | Rajasekhar Reddy Kovvuri has gifted his shareholding to his family members |
| | | K.P.R. India Private Limited | Rajasekhar Reddy Kovvuri has gifted his shareholding to his family members |
| | | Mega Encon Private Limited | Rajasekhar Reddy Kovvuri alongwith other shareholders have disassociated from Mega Encon Private Limited by selling their entire shareholding in Mega Encon Private Limited to certain individual third parties. Mega Encon Private Limited is not currently engaged in any business activities. |
| | | Sri Lakshmi Egg Farming Private Limited | Rajasekhar Reddy Kovvuri has gifted his shareholding to his family members |
| | | Surya Jyothi Seeds Private Limited | Rajasekhar Reddy Kovvuri has gifted his shareholding to his family members |
| | | K.P.R. Egg Products Limited | Rajasekhar Reddy Kovvuri has gifted his capital to his family members |
| | | K.P.R. Rice Mills | Rajasekhar Reddy Kovvuri has gifted his shareholding to his family members |
| 4 | Satyanarayana Reddy Kovvuri (s/o. Veera Raghava Reddy Kovvuri) | Webcode Infotech Limited | Satyanarayana Reddy Kovvuri alongwith other shareholders have disassociated from Webcode Infotech Limited in June 30, 2017 by selling their entire shareholding in Webcode Infotech Limited to certain individual third parties. Webcode Infotech Limited is not currently engaged in any business activities. |
| 5 | Satyanarayana Reddy Kovvuri (s/o. Ramachandra Reddy Kovvuri) | Webcode Infotech Limited | Satyanarayana Reddy Kovvuri alongwith other shareholders have disassociated from Webcode Infotech Limited in June 30, 2017 by selling their entire shareholding in Webcode Infotech Limited to certain individual third parties. Webcode Infotech Limited is not currently engaged in any business activities. |

Except as mentioned above, our Promoters have not disassociated themselves from any company or firm during the three years preceding the Draft Red Herring Prospectus.

Related Party Transactions

Except as stated in the chapter titled "Related Party Transactions" on page 254 of this Red Herring Prospectus, our Company has not entered into any related party transactions with our Promoters, during the last five Fiscal Years. Our Promoters are also directors on the boards, or are members, or are partners, of certain Promoter Group entities and may be deemed to be interested to the extent of the payments made by our Company, if any, to these Promoter Group entities.

Further, none of our sundry debtors are related to our Promoters in any manner other than as stated in chapter titled "Related Party Transactions" on page 254 of this Red Herring Prospectus.

B. OUR PROMOTER GROUP

In addition to our Promoters, the following individuals, companies, partnerships and HUFs form part of our Promoter Group in terms of SEBI ICDR Regulation 2(1)(zb) of the SEBI ICDR Regulations:

a) Individuals forming part of the Promoter Group:

| Sr. No. | Name of the individuals |
|---------|---------------------------------|
| 1. | Mangayamma Kovvuri |
| 2. | Venkat Reddy Kovvuri |
| 3. | Lakshmi Kantham Karri |
| 4. | Satyanarayana Reddy Kovvuri* |
| 5. | Surayamma Karri |
| 6. | Vijaya Lakshmi Karri |
| 7. | Bhagyavathi Sathi |
| 8. | Varalakshmi Chirla |
| 9. | Venkata Reddy Nallamilli |
| 10. | Mahalakshmi Kovvuri |
| 11. | Surayamma Kovvuri |
| 12. | Satyanarayana Reddy Karri |
| 13. | Vanaja Tetala |
| 14. | Vinodhabala Kovvuri |
| 15. | Venkata LakshmiSathi |
| 16. | Sushmitha Reddy Kovvuri |
| 17. | Sanvitha Reddy Kovvuri |
| 18. | Satyanarayana Reddy Padala |
| 19. | Jaya Lakshmi Padala |
| 20. | Sunitha Vogireddy |
| 21. | Jyothirmai Seshu Kumari Kovvuri |
| 22. | Vijaya Reddy Kovvuri |
| 23. | Sujatha Sathi |
| 24. | Manikyamma Tetala |
| 25. | Anjana Devi Kovvuri |
| 26. | Sudhatri Kovvuri |
| 27. | Amila Chinta |
| 28. | Bhandhavi Karri |
| 29. | Ojasri Karri |
| 30. | Ojasri Kovvuri |
| 31. | Anjana Devi Kovvuri |
| 32. | Ranganayakamma Kovvuri |
| 33. | Aravindam Tadi |
| 34. | Veera Venkata Kumari Tadi |

^{*}Son of Papa Reddy Kovvuri

(b) Companies, partnerships and HUFs forming part of the Promoter Group:

| Sr. No. | Name of the entity |
|---------|--|
| 1. | Shree Lakshmi Egg Products Private Limited |

| Sr. No. | Name of the entity |
|---------|---|
| 2. | K.P.R. Egg Products Limited |
| 3. | K.P.R. India Private Limited |
| 4. | K.P.R. Industries (India) Limited |
| 5. | K.P.R. Universal Holdings Private Limited |
| 6. | K.P.R. Power Limited |
| 7. | K.P.R. Chemicals Limited |
| 8. | K.P.R. Infraprojects Private Limited |
| 9. | Adithya Vardhana Seeds Private Limited |
| 10. | Aravind Seeds Private Limited |
| 11. | Surya Jyothi Seeds India Private Limited |
| 12. | Sri Lakshmi Egg Farming Private Limited |
| 13. | M/s. K.P.R. Rice Mills |
| 14. | M/s. K.P.R. Egg Merchants |
| 15. | M/s. Sri Kodandarama Boiled and Raw Rice Mill |
| 16. | Papa Reddy Kovvuri HUF |
| 17. | Venkata Mukunda Reddy Karri HUF |
| 18. | Kovvuri Rajasekhar Reddy HUF |
| 19. | KPR Foundation |

Shareholding of the Promoter Group in our Company

For details in relation to the shareholding of our Promoters and Promoter Group as on the date of this Red Herring Prospectus, see "Capital Structure" on page 97 of this Red Herring Prospectus.

Other Confirmations

Our Promoters and members of our Promoter Group have not been prohibited from accessing or operating in capital markets or restrained from buying, selling or dealing in securities under any order or direction passed by SEBI or any other regulatory or governmental authority. Further, there have been no violations of securities laws committed by any of them in the past or are currently pending against them.

Our Promoters, relatives of our Promoters and members of our Promoter Group have not been declared as wilful defaulters as defined under the SEBI ICDR Regulations.

Our Promoters are not and have never been a promoter, director or person in control of any other company which is prohibited from accessing or operating in capital markets under any order or direction passed by SEBI or any other regulatory or governmental authority.

C. Our Group Entities

Unless otherwise specified, all information in this section is as of the date of this Red Herring Prospectus.

As per the requirements of SEBI ICDR Regulations, for the purpose of identification of 'group companies', our Company considered companies as covered under the applicable accounting standards (i.e. Ind AS 24 issued by the Ministry of Corporate Affairs) on a consolidated basis, or other companies as considered material by our Board. Pursuant to the policy approved in the meeting of the Board of Directors of the Company held on March 25, 2019, the group entities shall be considered to be material if such companies are covered under the applicable accounting standards (i.e. Ind AS 24 issued by the Ministry of Corporate Affairs) on a consolidated basis and such entities in which our Promoters holds individually or jointly, more than twenty per cent of issued, subscribed and paid up share capital or voting rights of such entities.

The companies, firms and other ventures, other than our Subsidiary described in the chapter titled "Our Subsidiary" on page 220 of this Red Herring Prospectus, which form part of our Group Entities, are as follows:

| Sr. No. | Name of the Group Entities |
|---------|---|
| | Companies |
| 1. | K.P.R. Infraprojects Private Limited |
| 2. | K.P.R. Universal Holdings Private Limited |

| Sr. No. | Name of the Group Entities | | | |
|---------|---|--|--|--|
| 3. | K.P.R. Industries (India) Limited | | | |
| 4. | Adithya Vardhan Seeds Private Limited | | | |
| 5. | K.P.R. Chemicals Limited | | | |
| 6. | K.P.R. India Private Limited | | | |
| 7. | Sri Lakshmi Egg Farming Private Limited | | | |
| 8. | Surya Jyothi Seeds India Private Limited | | | |
| | Partnership Firms | | | |
| 9. | M/s. K.P.R. Rice Mills | | | |
| 10. | M/s. K.P.R. Egg Merchants | | | |
| 11. | M/s. Sri Kodandarama Boiled and Raw Rice Mill | | | |
| | HUF's | | | |
| 12. | Papa Reddy Kovvuri HUF | | | |
| 13. | Venkata Mukunda Reddy Karri HUF | | | |
| 14. | Kovvuri Rajasekhar Reddy HUF | | | |
| | Trusts | | | |
| 15. | KPR Foundation | | | |

No equity shares of our Group Entities are listed on any stock exchange and they have not made any public or rights issue of securities in the preceding three years.

A. Details of top five Group Entities on the basis of turnover

1. M/S. K.P.R. RICE MILLS ("KPRM")

Corporate Information

KPRM was constituted on May 10, 1983 under the Indian Partnership Act, 1932. KPRM was reconstituted on February 12, 1996, January 23, 2010, August 12, 2016 and April 01, 2017 respectively and received the firm registration no. 20 of 2003 by the Registrar of Firms, Andhra Pradesh on March 6, 2003. KPRM is engaged in the business of purchasing and milling paddy on mazury system and leasing rice mills. The office of KPRM is situated at 1-51/1, Biccavole Mandal, East Godavari, Komaripalem - 533 346, Andhra Pradesh, India.

Interest of our Promoters

The profit sharing ratio of our Promoters in KPRM is as follows:

| Name of Partners | Profit Sharing Ratio (%) |
|--|--------------------------|
| Satyanarayana Reddy Kovvuri (S/o. Ramachandra Reddy Kovvuri) | 15.00 |
| Satyanarayana Reddy Kovvuri (S/o. Veera Raghava Reddy Kovvuri) | 13.00 |

Financial Information

(₹ in million)

| Particulars | | For Fiscal | | |
|--------------------------|----------|------------|--------|--|
| | 2018 | 2017 | 2016 | |
| Partners' Capital | 106.01 | 104.70 | 82.03 | |
| Total Sales | 1,087.55 | 537.57 | 642.11 | |
| Profit/ (Loss) after tax | 0.87 | (12.69) | 2.17 | |

2. Sri Lakshmi Egg Farming Private Limited ("SLEFPL")

 $Corporate\ Information$

SLEFPL was incorporated on August 7, 2012 as "Sri Lakshmi Egg Farming Private Limited" under the provisions of the Companies Act, 1956 *vide* Certificate of Incorporation issued by the Registrar of Companies, Andhra Pradesh. The corporate identity number of SLEFPL is U01403AP2012PTC082341. The registered office of SLEFPL is situated at 5-8, Balabhadrapuram, Biccavole Mandal, Andhra Pradesh 533 343, India.

SLEFPL is incorporated for setting up, constructing or acquiring poultry farms, dairy farms, piggery, aqua

ponds and to buy, sell, products, dairy products, aqua products and feeds of all varieties, including processing and treating of all such produce.

Interest of our Promoters

Papa Reddy Kovvuri holds 90,300 equity shares constituting 1.00%, Venkata Mukunda Reddy Karri holds 90,400 equity shares constituting 1.00%, Rajasekhar Reddy Kovvuri holds 90,300 equity shares constituting 1.00%, Satyanarayana Reddy Kovvuri (s/o. Veera Raghava Reddy Kovvuri) holds 430,800 equity shares constituting 4.77% and Satyanarayana Reddy Kovvuri (s/o. Ramachandra Reddy Kovvuri) holds 982,114 equity shares constituting 10.88% respectively of issued and paid up share capital of SLEFPL.

Further, our Promoters, Papa Reddy Kovvuri, Venkata Mukunda Reddy Karri, Rajasekhar Reddy Kovvuri, and Satyanarayana Reddy Kovvuri (s/o. Veera Raghava Reddy Kovvuri) are also directors on the board of SLEFPL and may be deemed to be interested to the extent of fees, if any, payable to them for attending meetings of the board or a committee thereof as well as to the extent of other remuneration, reimbursement of expenses payable to them.

Financial Information

(₹ in million, except per share data)

| | | (* **** ****************************** | pr per situi e data) |
|--------------------------------------|------------|---|----------------------|
| Particulars | For Fiscal | | |
| | 2018 | 2017 | 2016 |
| Equity Capital | 90.30 | 90.30 | 90.30 |
| Reserves and Surplus | 12.55 | 8.22 | 5.71 |
| Revenue from operations | 641.94 | 666.51 | 571.41 |
| Other income | 5.83 | 5.44 | 3.02 |
| Profit/(Loss) after tax | 4.33 | 2.51 | 1.58 |
| Earnings per share – Basic (₹) | 0.48 | 0.28 | 0.18 |
| Earnings per share – Diluted (₹) | 0.48 | 0.28 | 0.18 |
| Net Asset Value per equity share (₹) | 11.39 | 10.91 | 10.63 |

^{*}Note - NAV calculated excluding share application money

3. SRI KODANDARAMA BOILED AND RAW RICE MILL ("SKBRRM")

Corporate Information

SKBRRM was constituted *vide* partnership deed dated August 8, 1995 bearing registration no. 05743 of 1995 issued by the Registrar of Firms, Hyderabad under the Indian Partnership Act, 1932 and further re-constituted vide partnership deed dated January 18, 2011 and April 01, 2017. SKBRRM is engaged in the business of purchase and milling of paddy and sale of rice and its by-products. The office of SKBRRM is situated at Pandalapaka Village, Biccavole Mandal, East Godavari Village, Andhra Pradesh, India.

Interest of our Promoters

The profit sharing ratio of our Promoters in SKBRRM is as follows:

| Name of Partners | Profit Sharing Ratio (%) |
|---|--------------------------|
| Satyanarayana Reddy Kovvuri (s/o. Ramachandra Reddy Kovvuri) | 10.96 |
| Satyanarayan Reddy Kovvuri (s/o. Veera Raghava Reddy Kovvuri) | 7.53 |
| Papa Reddy Kovvuri | 2.74 |

Financial Information

(₹ in million)

| Particulars | For Fiscal | | |
|--------------------------|------------|--------|---------|
| | 2018 | 2017 | 2016 |
| Partners' Capital | 120.43 | 92.44 | 61.43 |
| Total Sales | 578.72 | 659.36 | 506.48 |
| Profit/ (Loss) after tax | 5.19 | 19.96 | (25.52) |

4. M/S. K.P.R. EGG MERCHANTS ("KPREM")

Corporate Information

KPREM was constituted *vide* partnership deed dated September 24, 2010 bearing registration no. 79 of 2011 issued by the Registrar of Firms, Kakinada under the Indian Partnership Act, 1932. KPREM is engaged in the business of wholesale and retail trading in eggs and other poultry products. The office of KPREM is situated at 3-1, Canal Street, Balabhadrapuram, Biccavole Mandal, East Godavari – 533 345, Andhra Pradesh, India.

Interest of our Promoters

The profit sharing ratio of our Promoters in KPREM is as follows:

| Name of Partners | Profit Sharing Ratio (%) |
|-----------------------------|--------------------------|
| Venkata Mukunda Reddy Karri | 25.00 |
| Rajasekhar Reddy Kovvuri | 25.00 |

Financial Information

(₹ in million)

| Particulars | For Fiscal | | |
|--------------------------|------------|--------|--------|
| | 2018 | 2017 | 2016 |
| Partners' Capital | 23.90 | 19.55 | 16.27 |
| Total Sales | 485.39 | 547.72 | 515.87 |
| Profit/ (Loss) after tax | 1.94 | 1.68 | 1.61 |

5. K.P.R. INDIA PRIVATE LIMITED ("KPRIPL")

Corporate Information

KPRIPL was incorporated on March 12, 2009 as "K.P.R. Resorts Private Limited" under the provisions of the Companies Act, 1956 *vide* Certificate of Incorporation issued by the Registrar of Companies, Andhra Pradesh. The name was consequently changed to K.P.R. India Private Limited *vide* a Certificate of Incorporation pursuant to change of name dated October 13, 2014 issued by the Registrar of Companies, Hyderabad. The corporate identity number of KPRIPL is U36912AP2009PTC063028. The registered office of KPRIPL is situated at Site No. 24-2 Nallamilli Road, Biccavolu, Guntur - 533 343, Andhra Pradesh, India.

KPRIPL is incorporated to carry on the business of manufactures, buyers, dealers, sellers, distributors, importers, and exporters of all types of goods, merchandise, chattel, produce, things and commodities including FMCG (Fast-Moving Consumer Goods) Goods.

Interest of our Promoters

Papa Reddy Kovvuri holds 3,750 equity shares constituting 1.00%, Venkata Mukunda Reddy Karri holds 3,750 equity shares constituting 1.00%, and Rajasekhar Reddy Kovvuri holds 3,750 equity shares constituting 1.00%, respectively of the issued and paid up share capital of KPRIPL.

Financial Information

(₹ in million, except per share data)

| Particulars | For Fiscal | | |
|--------------------------------------|------------|---------|--------|
| | 2018 | 2017 | 2016 |
| Equity Capital | 3.75 | 3.75 | 3.75 |
| Reserves and Surplus | (12.51) | (11.17) | (4.66) |
| Total Sales | 3.06 | 59.18 | 37.81 |
| Other income | 0.03 | 0.03 | - |
| Profit/(Loss) after tax | (1.34) | (6.51) | (2.14) |
| Earnings per share – Basic (₹) | (3.69) | (17.82) | (5.71) |
| Earnings per share – Diluted (₹) | (3.69) | (17.82) | (5.71) |
| Net Asset Value per equity share (₹) | (23.36) | (19.77) | (2.43) |

B. Details of our Group Entities with negative net worth

K.P.R. Infraprojects Private Limited and K.P.R. India Private Limited are the Group Entities of our Company with negative net worth. For details of K.P.R. India Private Limited, see above paragraph titled "Details of top five Group Entities on the basis of turnover" on page 245 of this Red Herring Prospectus.

K.P.R. INFRAPROJECTS PRIVATE LIMITED ("K.P.R. Infra")

Corporate Information

K.P.R. Infra was incorporated on March 13, 2009 as "K.P.R. Warehousing Private Limited", under the Companies Act, 1956 vide Certificate of Incorporation issued by the Assistant Registrar of Companies, Andhra Pradesh. The name of K.P.R. Infra was consequently changed to K.P.R. Infraprojects Private Limited *vide* a Certificate of Incorporation consequent to change of name dated January 15, 2013 issued by the Registrar of Companies, Andhra Pradesh. The corporate identity number of K.P.R. Infra is U74900AP2009PTC063035. The registered office of K.P.R. Infra is situated at Site No. 24 – 2, Nallamilli Road, Biccavolu – 533 343, Andhra Pradesh, India.

K.P.R. Infra is in the business of development of infrastructure works, consultancy business and construction of various structures besides warehousing.

The authorised capital of K.P.R. Infra is ₹ 0.10 million and issued, subscribed and paid up capital is ₹ 0.10 million.

Interest of our Promoters

Infra. Venkata Mukunda Reddy Karri and Rajasekhar Reddy Kovvuri each holds 3,500 equity shares of constituting 35% each of issued and paid up share capital of K.P.R. Infra.

Financial Information

(₹ in million, except per share data)

| Particulars | For Fiscal | | |
|--------------------------------------|------------|------------|------------|
| | 2018 | 2017 | 2016 |
| Equity Capital | 0.1 | 0.1 | 0.1 |
| Reserves and Surplus | (20.57) | (19.19) | (14.81) |
| Total Sales | = | - | = |
| Other income | = | - | 0.07 |
| Profit/(Loss) after tax | (1.38) | (4.37) | (6.92) |
| Earnings per share – Basic (₹) | (138.03) | (436.80) | (692.33) |
| Earnings per share – Diluted (₹) | (138.03) | (436.80) | (692.33) |
| Net Asset Value per equity share (₹) | (2,046.82) | (1,908.79) | (1,471.99) |

C. Details of other Group Entities

1. K.P.R. INDUSTRIES (INDIA) LIMITED ("K.P.R. Industries")

Corporate Information

K.P.R. Industries was incorporated as "K.P.R. Industries (India) Limited" under the provisions of the Companies Act, 1956 *vide* Certificate of Incorporation dated October 7, 2011 issued by the Registrar of Companies, Andhra Pradesh and received the Certificate of Commencement of business on December 28, 2011. The corporate identity number of K.P.R. Industries is U24233AP2011PLC076877. The registered office of K.P.R. Industries is situated at Survey No. 1,2,3,4, Kanedumetta Road, Balabhadrapuram – 533 343, Andhra Pradesh, India.

K.P.R. Industries is enabled under its objects to carry on the business of, *inter alia*, manufacturing, distributing all types of agro chemicals, fine and speciality chemicals, industrial chemicals, medicinal chemicals including all types of plant foods, micro nutrients, pesticides, insecticides, fungicides together with its by products, auxiliary products and intermediate products. K.P.R. Industries is not engaged in any business activities as on the date of this Red Herring Prospectus.

K.P.R. Industries had availed certain financial assistance from its lenders for implementation of a project for manufacture of caustic soda. However, due to cost overruns, delay in implementation of the aforesaid project and subsequent inability to complete the same, K.P.R. Industries was unable to service these loans availed from its lenders. Consequently, such loan accounts of K.P.R. Industries were declared as non-performing assets by the consortium of such lender banks. Thereafter, K.P.R. Industries received notices under section 13(2) of the SARFAESI Act, 2002.

K.P.R. Industries and its shareholders have entered into a business transfer agreement dated February 18, 2019 ("BTA") with Grasim Industries Limited ("Grasim") for transfer of the business of K.P.R. Industries as a going concern by way of a slump sale basis. Pursuant to the BTA, K.P.R. Industries has transferred certain assets and identified liabilities, rights, obligations, title, claims, demands, privileges and licenses forming part of the business undertaking more specifically provided in the BTA to Grasim for a lump-sum purchase consideration paid to the lenders of K.P.R. Industries under a one-time settlement ("OTS"). Pursuant to the OTS, the lenders have considered the payment made by Grasim under the BTA in lieu of full discharge of total outstanding dues of K.P.R. Industries. Pursuant to an email dated February 25, 2019, we have filed the 'no objection' received from Bank of India; Syndicate Bank; Indian Overseas Bank and State Bank of India (the lenders to K.P.R. Industries) who have filed their objection to the Issue, with SEBI. For further details, see risk factor titled "One of our Group Entities K.P.R. Industries (India) Limited and some of our Promoters, being guarantors, had received notices under section 13(2) of the SARFAESI Act, 2002 and had availed certain financial assistance from its lenders and defaulted on payment obligations under the loan facilities availed from such lenders due to cost overruns, delay in implementation of the project and was consequently, declared and classified as non-performing assets." on page 28 of this Red Herring Prospectus.

Further, for details relating to legal proceedings involving K.P.R. Industries, please refer to the chapter titled "Outstanding Litigations and Material Developments" on page 434 of this Red Herring prospectus.

Interest of our Promoters

Papa Reddy Kovvuri holds 15,363,140 equity shares constituting 13.73%, Venkata Mukunda Reddy Karri holds 14,921,310 equity shares constituting 13.33%, Rajasekhar Reddy Kovvuri holds 15,461,000 equity shares constituting 13.82%, Satyanarayana Reddy Kovvuri (s/o. Veera Raghava Reddy Kovvuri) holds 566,310 equity shares constituting 0.51% and Satyanarayana Reddy Kovvuri (s/o. Ramachandra Reddy Kovvuri) holds 227,000 equity shares constituting 0.20% respectively of issued and paid up share capital of K.P.R. Industries.

Further, our Promoters, Papa Reddy Kovvuri, Venkata Mukunda Reddy Karri and Rajasekhar Reddy Kovvuri, are also directors on the board of K.P.R. Industries and may be deemed to be interested to the extent of their shareholding, any dividend thereof and fees, if any, payable to them for attending meetings of the board or a committee thereof as well as to the extent of other remuneration, reimbursement of expenses payable to them.

2. ADITHYA VARDHANA SEEDS PRIVATE LIMITED ("AVSPL")

Corporate Information

AVSPL was incorporated on March 2, 2009 as "Adithya Vardhana Seeds Private Limited" under the provisions of the Companies Act, 1956 *vide* Certificate of Incorporation issued by the Assistant Registrar of Companies, Andhra Pradesh. The corporate identity number of ASPL is U01403AP2009PTC062933. The registered office of AVSPL is situated at Door No. 8-256, Tata Nagar, Balabhadrapuram – 533 343, Andhra Pradesh, India.

AVSPL is incorporated with the main object of processing of seeds. However, AVSPL has not commenced operation.

Interest of our Promoters

Venkata Mukunda Reddy Karri holds 4,000 equity shares constituting 40 per cent of issued and paid up share capital of AVSPL.

3. K.P.R. CHEMICALS LIMITED ("KPRCL")

Corporate Information

KPRCL was incorporated on June 29, 2009 as "KPR Chemicals Private Limited" under the provisions of the Companies Act, 1956 *vide* Certificate of Incorporation issued by the Assistant Registrar of Companies, Andhra Pradesh. KPRCL has obtained fresh certificate of incorporation on October 28, 2010 from Registrar of Companies, Andhra Pradesh pursuant to conversion into Public Limited Company. The corporate identity number of KPRCL is U24110TG2009PLC064175. The registered office of KPRCL is situated at 8-2-41, Stone Valley Apartments, Road No.4, Banjara Hills, Hyderabad – 500 034.

The main objects as per the memorandum of association of KPRCL is to manufacture various types of chemicals. It is presently not carrying out any business activities.

Interest of our Promoters

Papa Reddy Kovvuri, Venkata Mukunda Reddy Karri, Rajasekhar Reddy Kovvuri and Cresco Technology LLP holds 4,000 equity shares constituting negligible percentage, 3,000 equity shares constituting negligible percentage, and 19,335,465 equity shares constituting 22.94% of the issued and paid up share capital of KPRCL.

For details relating to legal proceedings involving KPRCL, please refer to the chapter titled "Outstanding Litigations and Material Developments" on page 434 of this Red Herring prospectus.

4. K.P.R. UNIVERSAL HOLDINGS PRIVATE LIMITED ("K.P.R. Universal")

Corporate Information

K.P.R. Universal was incorporated on January 16, 2012 as "K.P.R. Universal Holdings Private Limited" under the provisions of the Companies Act, 1956 *vide* Certificate of Incorporation issued by the Registrar of Companies, Andhra Pradesh. The corporate identity number of K.P.R. Universal is U74900AP2012PTC078596. The registered office of K.P.R. Universal is situated at Door No. 8-256, Tata Nagar, Balabhadrapuram – 533 343, Andhra Pradesh, India.

K.P.R. Universal is incorporated for investment in shares of other companies.

Interest of our Promoters

Papa Reddy Kovvuri holds 3,992,000 equity shares constituting 14.70%, Venkata Mukunda Reddy Karri holds 4,050,000 equity shares constituting 14.91%, Rajasekhar Reddy Kovvuri holds 6,494,288 equity shares constituting 23.91%, Satyanarayana Reddy Kovvuri (s/o. Veera Raghava Reddy Kovvuri) holds 2,010,000 equity shares constituting 7.40% and Satyanarayana Reddy Kovvuri (s/o. Ramachandra Reddy Kovvuri) holds 2,073,000 equity shares constituting 7.63% respectively of issued and paid up share capital of K.P.R. Universal.

Further, our individual Promoters, namely, Papa Reddy Kovvuri, Venkata Mukunda Reddy Karri and Rajasekhar Reddy Kovvuri, are also directors on the board of K.P.R. Universal and may be deemed to be interested to the extent of fees, if any, payable to them for attending meetings of the board or a committee thereof as well as to the extent of other remuneration, reimbursement of expenses payable to them.

5. SURYA JYOTHI SEEDS INDIA PRIVATE LIMITED ("Surya Jyothi")

Corporate Information

Surya Jyothi was incorporated on March 11, 2009 as "Surya Jyothi Seeds India Private Limited" under the provisions of the Companies Act, 1956 *vide* Certificate of Incorporation issued by the Registrar of Companies, Andhra Pradesh. The corporate identity number of Surya Jyothi is U01403AP2009PTC063007. The registered office of Surya Jyothi is situated at 24/2, Nallamilli Road, Biccavolu – 533 343, Andhra Pradesh, India.

The main objects as per the memorandum of association of Surya Jyothi are *inter alia* to cultivate, grow, produce, breed, improve, develop, export, or otherwise act as distributor, wholesaler, retailer in all kinds of seeds, flowers, agricultural products, vegetables and fruits and to carry on business as farmers, horticulturists, seedmen, nursery men.

Interest of our Promoters

Venkata Mukunda Reddy Karri holds 10,000 equity shares constituting 0.99% and Rajasekhar Reddy Kovvuri holds 10,000 equity shares constituting 0.99% respectively of the issued and paid up equity share capital of Surya Jyothi.

Further, our individual Promoter, namely, Satyanarayana Reddy Kovvuri (s/o. Ramachandra Reddy Kovvuri) is also a director on the board of Surya Jyothi and may be deemed to be interested to the extent of fees, if any, payable to them for attending meetings of the board or a committee thereof as well as to the extent of other remuneration, reimbursement of expenses payable to him.

6. PAPA REDDY KOVVURI HUF

Information

Papa Reddy Kovvuri HUF was formed on May 30, 1955. The PAN of Papa Reddy Kovvuri HUF is AAJHP8798P.

Interest of our Promoters

Papa Reddy Kovvuri is the Karta of Papa Reddy Kovvuri HUF.

7. VENKATA MUKUNDA REDDY KARRI HUF

Information

Venkata Mukunda Reddy Karri HUF was formed on May 21, 1961. The PAN of Venkata Mukunda Reddy Karri HUF is AAGHV1786E.

Interest of our Promoters

Venkata Mukunda Reddy Karri is the Karta of Venkata Mukunda Reddy Karri HUF.

8. KOVVURI RAJASEKHAR REDDY HUF

Information

Kovvuri Rajasekhar Reddy HUF was formed on March 28, 1977. The PAN of Kovvuri Rajasekhar Reddy HUF is AAEHK5327G.

Interest of our Promoters

Kovvuri Rakjasekhar Reddy is the Karta of Kovvuri Rakjasekhar Reddy HUF.

9. KPR FOUNDATION

Constitutional Information

KPR Foundation is a trust created pursuant to irrevocable trust deed dated August 24, 2015. The settlors of KPR Foundation are Papa Reddy Kovvuri, Venkata Mukunda Reddy Karri and Rajasekhar Reddy Kovvuri. The registered office of KPR Foundation is Door No. 8 – 256, Tata Nagar, Balabhadrapuram, East Godavari – 533 343 Andhra Pradesh, India. KPR Foundation has been set up to manage the "trust property" and assign or license the same to any other person or company for use on such royalty as the trustees may in its absolute discretion decide. "Trust property" comprises of current and future rights and title and interest in the invention and all intellectual property rights in the invention including the patents, the trademarks and the documentation (i.e. more particularly the logo "P").

Interest of our Promoter

Papa Reddy Kovvuri, Venkata Mukunda Reddy Karri and Rajasekhar Reddy are the trustees of KPR Foundation.

Other declarations and disclosures

None of our Group Entities are listed on any stock exchange and they have not made any public or rights issue (as defined under the SEBI ICDR Regulations) of securities in preceding three years.

Further, none of our Group Entities have been debarred from accessing the capital market for any reasons by SEBI or any other authorities nor have been identified as Wilful Defaulters.

For details relating to legal proceedings involving our Promoters and Group Entities, please refer to the chapter titled "Outstanding Litigations and Material Developments" on page 434 of this Red Herring prospectus.

Loss making Group Entities

Certain Group Entities have incurred losses in the last Fiscal. The profit/ loss figures for the preceding three financial years of such Group Entities are as follows:

(₹ in million)

| Name of loss making Group Entities | Profit/(L | Fiscal | |
|---|-----------|--------|--------|
| | 2018 | 2017 | 2016 |
| K.P.R. Infraprojects Private Limited | (1.38) | (4.36) | (6.92) |
| K.P.R. Universal Holdings Private Limited | (0.06) | (0.43) | (0.54) |
| Adithya Vardhana Seeds Private Limited | (0.05) | (0.05) | - |
| K.P.R. India Private Limited | (1.35) | (6.51) | (2.14) |
| Surya Jyothi Seeds India Private Limited | (3.75) | (4.24) | 0.04 |

Sick or Defunct Companies

Neither our corporate promoter nor any of the companies forming part of our Group Entities have become sick companies under the Sick Industrial Companies (Special Provisions) Act, 1985 and or are under winding up. Further, none of our Group Entities have become defunct and no application has been made in respect of any of them, to the respective registrar of companies where they are situated, for striking off their names, in the five years immediately preceding the date of this Red Herring Prospectus.

Common Pursuits/ Conflict of Interests among the Group Entities with our Company

K. P. R. Industries (India) Limited, pursuant to its Memorandum of Association, is authorised to carry out common business objects with our Company which is, *inter alia*, business of manufacturing, distributing all types of agro chemicals, industrial chemicals, pesticides, fungicides, their intermediate products and by products, however, it is not carrying out any business activities as on the date of this Red Herring Prospectus.

Further, Adithya Vardhana Seeds Private Limited is also enabled by the main object clause of its memorandum of association to carry on activities which may be similar to that of our Subsidiary Company.

However, we have not entered into any non-compete agreement with these Group Entities.

Related Party Transactions

Except, as disclosed in the chapter titled "Related Party Transactions" on page 254 of this Red Herring Prospectus, there are no related party transactions with our Group Entities.

Sales or Purchase between our Group Entities and our Company

Except, as disclosed in the chapter titled "Financial Information" on page 256 of this Red Herring Prospectus, there are no sales or purchase between any of our Group Entities and our Company where such sales or purchases exceed in value in the aggregate 10% of the total sales or purchases of our Company.

Business Interest of Group Entities

Further, our Company has obtained non-exclusive rights to use our corporate logo from KPR Foundation through a Trademark License Agreement dated September 24, 2015 for a royalty of 0.05% of net sale of our

Company per annum.

Except as stated above and as mentioned in the chapter titled "*Related Party Transactions*" on page 254 of this Red Herring Prospectus, none of our Group Entitieshave any business interest in our Company.

Nature and Extent of Interest of our Group Entities

a) In the promotion of our Company

None of our Group Entities have any interest in the promotion or any business interest or other interests in our Company, except to the extent identified chapter titled "*Related Party Transactions*" on page 254 of this Red Herring Prospectus.

b) In the properties acquired or proposed to be acquired by our Company in the past two years before filing the Draft Red Herring Prospectus with SEBI

Our Group Entities are not interested in the properties acquired or proposed to be acquired by our Company in the two years preceding the filing of the Draft Red Herring Prospectus.

c) In transactions for acquisition of land, construction of building and supply of machinery of our Company

Our Group Entities are not interested in any transactions for the acquisition of land, construction of building or supply of machinery of our Company.

RELATED PARTY TRANSACTIONS

For details of related party transactions during the last five fiscal years, as per the requirements under Ind AS 24 "Related Party Disclosures" issued by the Ministry of Corporate Affairs, see "Financial Statements – Annexure: 39- Restated Consolidated Summary Statement of Significant Transactions with Related Parties" and "Financial Statements – Annexure: 39- Restated Standalone Summary Statement of Significant Transactions with Related Parties" on page 310 and 387 respectively of this Red Herring Prospectus.

DIVIDEND POLICY

The declaration and payment of dividends will be recommended by the Board of Directors and approved by the shareholders of our Company, in their discretion, and will depend on a number of factors, including but not limited to our Company's earnings, general financial condition, capital requirements, results of operations, contractual obligations and overall financial position, Articles of Association, and other factors considered relevant by the Board of Directors. The Board may also from time to time pay interim dividends. All dividend payments are made in cash to the shareholders of our Company. In addition, our Company's ability to pay dividends may be impacted by a number of factors, including restrictive covenants under the loan or financing arrangements our Company may enter into to finance fund requirements for its business activities. Our Board, in its meeting held on January 25, 2018, has adopted the dividend distribution policy.

The dividends declared by our Company in the last five fiscals and for the nine months period ended December 31, 2018, as per the audited restated financial information are as given below:

| Particulars | Nine months period ended December 31, 2018 | Fiscal 2018 | Fiscal 2017 | Fiscal 2016 | Fiscal 2015 | Fiscal 2014 |
|----------------------------------|---|----------------|----------------|----------------|----------------|----------------|
| Face value per share (₹) | 10.00 | 10.00 | 10.00 | 10.00 | 10.00 | 10.00 |
| Dividend (₹ million) | - | - | - | 42.73 | 42.73 | 21.07 |
| Dividend (in ₹ per share) | - | - | - | 0.50 | 0.50 | 1.00 |
| Dividend tax (₹ million) | - | - | - | 8.70 | 8.70 | 3.58 |
| Equity Share Capital (₹ million) | 854.64- | 854.64- | 854.64 | 854.64 | 854.64 | 854.64 |
| Rate of dividend (%) | - | - | - | 5 | 5 | 10 |

The amounts paid as dividends in the past are not necessarily indicative of our dividend policy or dividend amounts, if any, in the future.

In the event any dividend is declared on the Equity Shares which forms part of the Offer for Sale, until the date on which our Company allots the Equity Shares in the Issue on the basis of allocation finalised by our Company, and the Book Running Lead Manager in consultation with the Designated Stock Exchange and the Registrar to the Issue, such dividend shall be to the credit of the Selling Shareholders. However, in case of any dividend declared on the Issued Shares post the Allotment of the Issued Shares pursuant to the Issue, such dividend shall be payable to the Allottees for the entire period for which the dividend is being declared and the Selling Shareholders will have no proportionate entitlements to such dividend for the period for which the Issued Shares were held by them prior to the Issue.

SECTION VI: FINANCIAL INFORMATION

FINANCIAL STATEMENTS

- 1. Report of the Auditors on the Restated Standalone Financial Information of our Company as at and for the nine months period ended December 31, 2018 and each of the years ended March 31, 2018, March 31, 2017, March 31, 2016, March 31, 2015 and March 31, 2014; and
- 2. Report of the Auditors on the Restated Consolidated Financial Information of our Company as at and for the nine months period ended December 31, 2018 and each of the years ended March 31, 2018, March 31, 2017, March 31, 2016, March 31, 2015 and March 31, 2014.

RESTATED STANDALONE FINANCIAL STATEMENTS

EXAMINATION REPORT ON RESTATED STANDALONE FINANCIAL STATEMENTS AS REQUIRED UNDER SECTION 26 OF COMPANIES ACT, 2013, READ WITH RULE 4 OF COMPANIES (PROSPECTUS AND ALLOTMENT OF SECURITIES) RULES, 2014

TO THE BOARD OF DIRECTORS OF

K.P.R Agrochem Limited

8-256, Tata Nagar, Balabhadrapuram, East Godavari, Andhra Pradesh -533 343

Dear Sirs.

- 1. We have examined the attached Restated Standalone Financial Statements comprising Restated Standalone Summary Statement of Assets and Liabilities; Restated Standalone Summary Statement of Profit and Loss; Restated Standalone Cash Flow Statement; Restated Standalone Summary Statement of Changes in Equity and other financial information of K.P.R. Agrochem Limited ("the Company") as at and for the nine months period ended December 31, 2018 and as at financial years ended March 31, 2018, March 31, 2017, March 31, 2016, March 31, 2015 and March 31, 2014 together with the annexures and notes thereto ("the Restated Standalone Financial Statements"), as approved by the Board of Directors of the Company at their meeting held on January 28, 2019 for the purpose of inclusion in the offer document prepared by the Company in connection with its proposed Initial Public Offer (IPO) prepared in terms of the requirements of:
 - a) Section 26 of the Companies Act, 2013 ("**the Act**") read with Rule 4 of Companies (Prospectus and Allotment of Securities) Rules, 2014 ("the Rules) to the extent applicable and
 - b) the Securities and Exchange Board of India (Issue of Capital and Disclosure Requirements) Regulations, 2018, provisions of Securities and Exchange Board of India Act, 1992 ("ICDR Regulations") read with SEBI Circular No. SEBI/HO/CFD/DIL/CIR/P/2016/47 dated March 31, 2016 on clarification regarding applicability of Indian Accounting Standards to disclosure in offer documents.

The preparation of the Restated Standalone Financial Information is the responsibility of the Management of the Company for the purpose set out in paragraph 9 below. The Management's responsibility includes designing, implementing and maintaining adequate internal control relevant to the preparation and presentation of the Restated Standalone Financial Information. The Management is also responsible for identifying and ensuring that the Company complies with the Rules and ICDR Regulations.

- 2. We have examined such Restated Standalone Financial Statements taking into consideration
 - a) The terms of reference and terms of our engagement agreed upon with you in accordance with our engagement letter dated January 28, 2019 in connection with the proposed IPO of the Company and;
 - b) The Guidance Note on Reports in Company Prospectuses (Revised 2016) issued by the Institute of Chartered Accountants of India ("ICAI") ("The Guidance Note").
- 3. These Restated Standalone Financial Information have been compiled by the Management from:
 - a) The audited Standalone financial statements of the Company as at and for the nine months ended December 31, 2018, prepared in accordance with Indian Accounting Standards (Ind AS) prescribed under section 133 of the Companies Act, 2013 read with Companies (Indian Accounting Standards) Rules, 2015 and Companies (Indian Accounting Standards) (Amendment) Rules, 2016 and other relevant provisions of the Act, and on which we have expressed an unmodified audit opinion vide our report dated January 28, 2019 which have been approved by the Board of Directors at their Board meeting held on January 28, 2019.

- b) The audited Standalone financial statements of the Company as at and for the year ended March 31, 2018 prepared in accordance with Indian Accounting Standards (Ind AS) prescribed under section 133 of the Companies Act, 2013 read with Companies (Indian Accounting Standards) Rules, 2015 and Companies (Indian Accounting Standards) (Amendment) Rules, 2016 and other relevant provisions of the Act, which has been approved by the Board of Directors at their Board meeting held on September 3, 2018. The audit for the financial year 2017-18 was conducted by us and these audited Standalone financial statements have been adjusted for the differences in the accounting principles adopted by the Company on transition to Ind AS, which have also been examined by us;
- c) The audited Standalone financial statements have been compiled by the Management for and as at financial years ended March 31, 2017, March 31, 2016, March 31, 2015 and March 31, 2014 which have been approved by Board of directors at their meetings held on August 24, 2017, July 31, 2016, July 17, 2015 and July 30, 2014 respectively, which is prepared in accordance with Companies (Accounting Standards) Rules, 2006, as amended, other accounting principles generally accepted in India and the other relevant provisions of the Act. These audited Standalone financial statements have been adjusted for the differences in the accounting principles adopted by the Company on transition to Ind AS which have been examined by us;
- d) Audit of the financial statements for the fiscal year 2015 and 2014 was conducted by previous statutory auditors M/s Kumar & Giri, Chartered Accountants. For the purpose of restated Standalone financial statements, we have relied upon the financial statements audited by M/s. Kumar & Giri, Chartered Accountants for the fiscals 2015 and 2014.
- 4. Based on our examination, in accordance with the requirements of Section 26 of Part I of Chapter III of the Act read with the Rules, the SEBI ICDR Regulations and the Guidance Note, as amended from time to time and in terms of our engagement agreed with you, we further report that:
 - a) The Restated Standalone Summary Statement of Assets and Liabilities of the Company as at December 31, 2018, March 31, 2018, March 31, 2017, March 31, 2016, March 31, 2015 and March 31,2014 examined by us, as set out in **Annexure 1** to this examination report are after making adjustments and regrouping as in our opinion were appropriate and more fully described in the statement of significant accounting policies in **Annexure 5** and the Statement of Adjustments to the audited financial statements in **Annexure 6**.
 - b) The Restated Standalone Summary Statement of Profit and Loss of the Company for the nine months period ended December 31, 2018 and for the years ended March 31, 2018, March 31, 2017, March 31, 2016, March 31, 2015 and March 31,2014 examined by us, as set out in **Annexure 2** to this examination report are after making adjustments and regrouping as in our opinion were appropriate and more fully described in the statement of significant accounting policies in **Annexure 5** and the Statement of Adjustments to the audited financial statements in **Annexure 6**.
 - c) The Restated Standalone Summary Statement of Cash Flows of the Company for the nine months period ended December 31, 2018 and for the years ended March 31, 2018, March 31, 2017, March 31, 2016, March 31, 2015 and March 31,2014 examined by us, as set out in **Annexure 3** to this examination report are after making adjustments and regrouping as in our opinion were appropriate and more fully described in the statement of significant accounting policies in **Annexure 5** and the Statement of Adjustments to the audited financial statements in **Annexure 6**.
 - d) The Restated Standalone Summary Statement of Changes in Equity of the Company for the nine months period ended December 31, 2018 and for the years ended March 31, 2018, March 31, 2017, March 31, 2016, March 31, 2015 and March 31,2014 examined by us, as set out in **Annexure 4** to this examination report are after making adjustments and regrouping as in our opinion were appropriate and more fully described in the statement of significant accounting policies in **Annexure 5** and the Statement of Adjustments to the audited financial statements in **Annexure 6**.

- e) Based on the above, the Restated Standalone Financial Statements have been made after incorporating:
 - (i) adjustments for the changes, if any, in accounting policies retrospectively in respective financial years to reflect the same accounting treatment as per the changed accounting policy for all the reporting period /years.
 - (ii) adjustments for prior period and other material amounts in the respective financial years to which they relate.
 - (iii) other remarks/comments in the Companies (Auditor's Report) Order, as applicable ("the Order"), as amended, issued by the Central Government of India in terms of sub section (4A) of section 227 of the act, on financial statements of the company as at and for the nine months period ended December 31, 2018 and as at and for the years ended March 31, 2018, March 31, 2017, March 31, 2016, March 31, 2015 and March 31,2014 which do not require any corrective adjustments in the restated Standalone financial statements are mentioned in Non Adjusting items under **Annexure 6.**
 - (iv) do not contain any extra-ordinary items that need to be disclosed separately in the Restated Standalone Financial Information and do not contain any qualifications or emphasis of matter requiring adjustments.
- 5. At the Company's request, we have also examined the following Restated Standalone Financial Information of the Company set out in the **Annexures 7 48**, proposed to be included in the offer document, prepared by the management and approved by the Board of Directors on January 28, 2019 as at and for the nine months period ended December 31, 2018 and as at and for the years ended March 31, 2018, March 31, 2017, March 31, 2016, March 31, 2015 and March 31,2014.
 - (a) Annexure 7 Restated Standalone Summary Statement of Property, plant and equipment
 - (b) Annexure 8 Restated Standalone Summary Statement of Capital Work-in-progress
 - (c) Annexure 9 Restated Standalone Summary Statement of Other Intangible Assets
 - (d) Annexure 10 Restated Standalone Summary Statement of Non Current Investments
 - (e) Annexure 11 Restated Standalone Summary Statement of Trade Receivables
 - (f) Annexure 12 Restated Standalone Summary Statement of Long Term Loans & Advances.
 - (g) Annexure 13- Restated Standalone Summary Statement of Inventories
 - (h) Annexure 14 Restated Standalone Summary Statement of Cash and Cash Equivalence.
 - (i) Annexure 15 Restated Standalone Summary Statement of Short Term Loans and Advances
 - (j) Annexure 16 Restated Standalone Summary Statement of Other Current Assets
 - (k) Annexure 17 Restated Standalone Summary Statement of Equity Share Capital.
 - (l) Annexure 18 Restated Standalone Summary Statement of Other Equity.
 - (m) Annexure 19 Restated Standalone Summary Statement of Long Term Borrowings.
 - (n) Annexure 20 Restated Standalone Summary Statement of Trade Payables
 - (o) Annexure 21 Restated Standalone Summary Statement of Provisions
 - (p) Annexure 22 Restated Standalone Summary Statement of Deferred Tax Liability (Net)
 - (q) Annexure 23 Restated Standalone Summary Statement of Short Term Borrowings
 - (r) Annexure 24 Restated Standalone Summary Statement of Other Current Liabilities
 - (s) Annexure 25 Restated Standalone Summary Statement of Short Term Provisions
 - (t) Annexure 26 Restated Standalone Summary Statement of Revenue from Operations
 - (u) Annexure 27 Restated Standalone Summary Statement of Other Income
 - (v) Annexure 28 Restated Standalone Summary Statement of Cost of Materials Consumed
 - (w) Annexure 29 Restated Standalone Summary Statement of Purchase of Trading Goods
 - (x) Annexure 30 Restated Standalone Summary Statement Of Changes In Inventories Of Finished Goods, Work In Progress And Stock In Trade.
 - (y) Annexure 31 Restated Standalone Summary Statement of Employee Benefit Expense.
 - (z) Annexure 32 Restated Standalone Summary Statement of Finance Cost
 - (aa) Annexure 33 Restated Standalone Summary Statement of Other Expenses
 - (bb) Annexure 34 Restated Standalone Summary Statement of Exceptional Items
 - (cc) Annexure 35 Restated Standalone Summary Statement of Profit/(Loss) from Discontinuing Operations

- (dd) Annexure 36 Statement of Tax Shelter
- (ee) Annexure 37 Restated Standalone Summary Statement of Dividends paid/Proposed by the Company
- (ff) Annexure 38 Restated Standalone Statement of Capitalization Statement
- (gg) Annexure 39 Restated Standalone Summary Statement of Significant Transactions with Related Parties
- (hh) Annexure 40 Restated Standalone Summary Statement of Contingent Liabilities.
- (ii) Annexure 41 Restated Standalone Summary Statement of Accounting Ratios.
- (jj) Annexure 42 Restated Standalone Summary Statement of Employee Benefits.
- (kk) Annexure 43 Restated Standalone Summary Statement of Segment Report.
- (II) Annexure 44 Restated Standalone Summary Statement of Finance Lease.
- (mm) Annexure 45 Restated Standalone Summary Statement of Earnings per Share.
- (nn) Annexure 46 Restated Standalone Summary Statement of Details of Discontinued Operations.
- (oo) Annexure 47 Restated Standalone Summary Statement of Un-hedged Foreign Currency Exposure.
- (pp) Annexure 48 Restated Standalone Summary Statement of Additional Information Pursuant to the Part II of Schedule III of the Companies Act, 2013.
- 6. In our opinion, the above financial information contained in Annexure 1 to 48 accompanying this report read along with the basis of preparation and significant accounting policies (Refer Annexure 5) are prepared after making material adjustments (Refer Annexure 6) and regroupings as considered appropriate and have been prepared in accordance with Section 26 of the Companies Act, 2013 read with The Companies (Prospectus and Allotment of Securities) Rules, 2014, to the extent applicable, the SEBI Regulations, the Guidance Note issued in this regard by the ICAI, as amended from time to time, and in terms of our engagement as agreed with you.
- 7. This report should not in any way be construed as a reissuance or re-dating of any of the previous audit reports issued by us or by other firm of chartered accountants, nor should this report be construed as a new opinion on any of the Standalone financial statements referred to herein.
- 8. We have no responsibility to update our report for events and circumstances occurring after the date of the report.
- 9. Our report is intended solely for use of the management for inclusion in the offer document in connection with the proposed issue of equity shares of the Company. Our report should not be used, referred to or distributed for any other purpose except with our prior consent in writing.

For M M REDDY & CO., Chartered Accountants

Firm Registration Number: 0103718 Peer Review Certificate Number: 011591

M. Madhusudhana Reddy

Partner

Membership Number: 213077

Place: Hyderabad Date: March 20, 2019

K.P.R. AGROCHEM LIMITED

ANNEXURE 1 - RESTATED STANDALONE SUMMARY STATEMENT OF ASSETS AND LIABILITIES

(Rs. in Millions)

| | | | | Asa | at | | |
|-------------------------------------|-------------|----------------------|-------------------|-------------------|-------------------|-------------------|-------------------|
| Particulars | Annxure No. | December 31, 2018 | March 31, 2018 | March 31, 2017 | March 31, 2016 | March 31, 2015 | March 31, 2014 |
| (1) ASSETS | | | | | | | |
| Non-current assets | | | | | | | |
| (a) Property, Plant and Equipment | 7 | 2,131.92 | 2,279.90 | 2,425.29 | 2,431.28 | 2,166.34 | 2,132.61 |
| (b) Capital work-in-progress | 8 | 0.38 | - | 1.43 | 4.38 | 35.76 | 40.35 |
| (c) Goodwill | | - | - | - | - | - | - |
| (d) Other Intangible assets | 9 | 0.44 | 0.49 | 0.55 | 0.61 | - | - |
| (e) Financial Assets | | | | | | | |
| (i) Investments | 10 | 12.60 | 12.60 | 117.99 | 117.99 | 117.99 | 127.15 |
| (ii) Trade receivables | 11 | 428.35 | 392.70 | 371.02 | 352.90 | 180.10 | 128.75 |
| (iii) Loans | 12 | 129.55 | 127.03 | 111.85 | 71.97 | 14.48 | 41.62 |
| (2) Current assets | | | | | | | |
| (a) Inventories | 13 | 2,818.23 | 2,830.84 | 3,142.50 | 2,527.21 | 1,891.78 | 2,050.95 |
| (b) Financial Assets | | | | | | | |
| (i) Trade receivables | 11 | 2,346.72 | 2,291.36 | 2,115.67 | 1,960.17 | 2,500.65 | 2,281.57 |
| (ii) Cash and cash equivalents | 14 | 131.30 | 145.86 | 158.06 | 185.68 | 183.04 | 175.92 |
| (iii) Loans | 15 | 145.80 | 133.48 | 106.24 | 291.58 | 199.62 | 124.10 |
| (c) Other current assets | 16 | 33.71 | 25.04 | 22.62 | 26.96 | 6.42 | 2.73 |
| Total Assets | | 8,179.00 | 8,239.30 | 8,573.22 | 7,970.73 | 7,296.19 | 7,105.75 |
| EQUITY AND LIABILITIES | | | | | · | | |
| Equity | | | | | | | |
| (a) Equity Share capital | 17 | 854.64 | 854.64 | 854.64 | 854.64 | 854.64 | 854.64 |
| (b) Other Equity | 18 | 1,591.67 | 1,325.85 | 1,043.29 | 825.73 | 642.54 | 419.28 |
| LIABILITIES | | | | | | | |
| Non-current liabilities | | | | | | | |
| (a) Financial Liabilities | | | | | | | |
| (i) Borrowings | 19 | 616.71 | 803.44 | 520.72 | 672.05 | 1,093.23 | 1,440.47 |
| (b) Provisions | 21 | 16.46 | 14.35 | 13.58 | 11.45 | 6.81 | 2.79 |
| (c) Deferred tax liabilities (Net) | 22 | 358.93 | 355.58 | 315.56 | 326.24 | 302.88 | 277.52 |
| Current liabilities | | | | | | | |
| (a) Financial Liabilities | | | | | | | |
| (i) Borrowings | 23 | 2,263.87 | 2,437.95 | 2,631.30 | 2,508.15 | 2,368.23 | 2,050.86 |
| (ii) Trade payables | 20 | 1,844.01 | 1,831.32 | 2,736.41 | 2,035.86 | 1,398.03 | 1,530.24 |
| (b) Other current liabilities | 24 | 403.78 | 476.42 | 357.85 | 574.56 | 440.63 | 333.70 |
| (c) Provisions | 25 | 228.93 | 139.75 | 99.86 | 162.05 | 189.20 | 196.26 |
| Total Equity and Liabilities | | 8,179.00 | 8,239.30 | 8,573.22 | 7,970.73 | 7,296.19 | 7,105.75 |

The above statement should necessarily be read with the basis of preparation and significant accounting policies appearing in Annexure 5 to the Restated Standalone Financial information and statement of adjustments to audited standalone financial statements appearing in Annexure 6

K.P.R. AGROCHEM LIMITED

ANNEXURE 2 - RESTATED STANANDALONE SUMMARY STATEMENT OF PROFIT AND LOSS

(Rs. in Millions)

| | (Rs. in Millions) | | | | | | | VIIIIons) |
|---------|--|----------------|-------------------|-------------------|-------------------|-------------------|-------------------|-------------------|
| | | | | ed | | | | |
| | Particulars | Annxure No. | December 31, 2018 | March 31, 2018 | March 31, 2017 | March 31, 2016 | March 31, 2015 | March 31, 2014 |
| I | Revenue From Operations | 26 | 4,620.83 | 5,720.15 | 5,564.84 | 5,529.21 | 5,738.27 | 5,929.47 |
| II | Other Income | 27 | 10.52 | 14.75 | 75.34 | 15.71 | 31.31 | 29.49 |
| III | Total Income (I+II) | | 4,631.35 | 5,734.90 | 5,640.17 | 5,544.92 | 5,769.57 | 5,958.96 |
| IV | EXPENSES | | | | | | | |
| | Cost of materials consumed | 28 | 3,113.87 | 3,831.72 | 2,748.65 | 3,598.70 | 3,797.65 | 3,571.01 |
| | Purchases of Stock-in-Trade | 29 | 53.18 | 93.84 | 986.86 | 227.65 | 2.64 | 415.29 |
| | Changes in inventories of finished goods, Stock-in - Trade and work-in-progress | 30 | 27.49 | 26.39 | 86.55 | (134.32) | 163.65 | 175.85 |
| | Employee benefits expense | 31 | 230.33 | 317.21 | 331.53 | 281.86 | 206.49 | 147.03 |
| | Finance costs | 32 | 358.35 | 454.48 | 538.66 | 497.59 | 484.15 | 496.18 |
| | Depreciation and amortization expense | 7 & 9 | 148.54 | 204.95 | 196.18 | 172.69 | 140.36 | 129.88 |
| | Other expenses | 33 | 355.70 | 443.49 | 488.40 | 550.90 | 591.15 | 568.57 |
| | Total expenses (IV) | | 4,287.46 | 5,372.08 | 5,376.83 | 5,195.07 | 5,386.08 | 5,503.81 |
| V | Profit/(loss) before exceptional items and tax (I- IV) | | 343.88 | 362.81 | 263.34 | 349.85 | 383.49 | 455.14 |
| VI | Exceptional Items | 34 | - | - | - | - | 6.64 | 47.72 |
| VII | Profit/(loss) before tax (V-VI) | | 343.88 | 362.81 | 263.34 | 349.85 | 376.85 | 407.43 |
| VIII | Tax expense: | | | | | | | |
| | (1) Current tax | | 99.72 | 74.28 | 56.45 | 91.87 | 81.18 | 116.81 |
| | (2) MAT Credit | | (25.01) | (34.05) | - | - | - | - |
| | (3) Deferred tax | | 3.35 | 40.02 | (10.68) | 23.35 | 25.36 | 24.04 |
| IX | Profit (Loss) for the period from continuing operations (VII-VIII) | | 265.81 | 282.56 | 217.57 | 234.62 | 270.31 | 266.58 |
| X | Profit/(loss) from discontinued operations | 35 | - | - | - | - | - | 3.74 |
| XI | Tax expense of discontinued operations | | - | - | - | - | - | 1.27 |
| XII | Profit/(loss) from Discontinued operations (after tax) | | | | | | | 2.47 |
| AII | (X-XI) | | | | _ | | | 2.47 |
| XIII | Profit/(loss) for the period (IX+XII) | | 265.81 | 282.56 | 217.57 | 234.62 | 270.31 | 269.04 |
| XIV | Other Comprehensive Income | | - | - | - | - | - | - |
| | A (i) Items that will not be reclassified to profit or loss | | - | - | - | - | - | - |
| | (ii) Income tax relating to items that will not be reclassified to profit or loss | | - | - | - | - | - | - |
| | B (i) Items that will be reclassified to profit or loss | | - | - | - | - | - | - |
| | (ii) Income tax relating to items that will be reclassified to profit or loss | | - | - | - | - | - | - |
| XV | Total Comprehensive Income for the period (XIII+XIV)(Comprising Profit (Loss) and Other Comprehensive Income for the period) | | 265.81 | 282.56 | 217.57 | 234.62 | 270.31 | 269.04 |
| XVI | Earnings per equity share (for continuing operation): | | | | | | | |
| | (1) Basic | | 3.11 | 3.31 | 2.55 | 2.75 | 3.16 | 3.15 |
| | (2) Diluted | | 3.11 | 3.31 | 2.55 | 2.75 | 3.16 | 3.15 |
| XVII | Earnings per equity share (for discontinued operation): | | | | | | | |
| | (1) Basic | | - | _ | - | _ | _ | _ |
| | (2) Diluted | | - | - | - | - | - | - |
| XVIII | Earnings per equity share(for discontinued & continuing operations) | | | | | | | |
| | (1) Basic | | 3.11 | 3.31 | 2.55 | 2.75 | 3.16 | 3.15 |
| | (2) Diluted | | 3.11 | 3.31 | 2.55 | 2.75 | 3.16 | 3.15 |
| | eave statement should necessarily be used with the best | I | | gnificant oc | | ioing appaga | 5.10 | 5.15 |

The above statement should necessarily be read with the basis of preparation and significant accounting policies appearing in Annexure 5 to the Restated Standalone Financial information and statement of adjustments to audited standalone financial statements appearing in Annexure 6.

K.P.R. AGROCHEM LIMITED

ANNEXURE 3 - RESTATED STANDALONE SUMMARY OF CASH FLOW STATEMENT

(Rs. in Millions)

| | (Rs. in Millio | | | | villions) | |
|---|---------------------------|-----------|-----------|-----------|-----------|-----------|
| | For the Period/Year ended | | | | | |
| PARTICULARS | December | March 31, |
| | 31, 2018 | 2018 | 2017 | 2016 | 2015 | 2014 |
| A Cash Flow from Operating Activities | | | | | | |
| Profit/(Loss) Before Tax, as restated | 343.88 | 362.81 | 263.34 | 349.85 | 376.85 | 412.86 |
| Adjustments for : | | | | | | |
| Depreciation and Amortisation Expense | 148.54 | 204.95 | 196.18 | 172.69 | 140.36 | 129.88 |
| Mat Credit Entitlement | 25.01 | 34.05 | - | - | - | - |
| (Profit)/Loss on Sale of Fixed Assets | (1.18) | 1.06 | 0.78 | 0.14 | 0.85 | 45.88 |
| (Profit)/Loss on Sale of Investments | - | - | - | - | 6.64 | 2.49 |
| Provision for Doubtful debts | 1.89 | 2.51 | 2.91 | 2.70 | 10.83 | 7.32 |
| Finance Cost | 358.35 | 454.48 | 538.66 | 497.59 | 484.15 | 507.17 |
| Interest Income | (8.96) | (13.28) | (13.26) | (14.40) | (12.55) | (15.39) |
| Operating Profit/(Loss) before Working Capital Adjustments | 867.53 | 1,046.58 | 988.62 | 1,008.57 | 1,007.13 | 1,090.21 |
| Adjustments for : | | | | | | |
| (Increase)/ Decrease in Inventories | 12.60 | 311.66 | (615.29) | (635.43) | 159.17 | 372.03 |
| (Increase)/ Decrease in Trade receivables | (92.91) | (199.91) | (176.54) | 364.94 | (281.29) | (422.35) |
| (Increase)/ Decrease in Short Term Loans and Advances | (12.31) | (27.25) | 185.34 | (91.96) | | |
| (Increase)/Decrease in Long Term Loans & Advances | 37.58 | 13.56 | (92.34) | (83.38) | | (2.92) |
| (Increase)/ Decrease in Other Current Assets | (8.67) | (0.33) | 7.27 | (19.13) | | |
| Increase/ (Decrease) in Trade Payables | 12.71 | (905.07) | 700.56 | 637.85 | (132.19) | (129.65) |
| Increase/ (Decrease) in Other Current Liabilities | (66.80) | 111.88 | (231.51) | 131.25 | 112.87 | (3.28) |
| Increase/ (Decrease) in Short Term Provisions | 2.79 | 8.32 | 7.09 | 5.61 | 0.70 | 0.43 |
| Proceeds from Long Term Provisions | 2.11 | 0.78 | 2.13 | 4.64 | 4.02 | 0.66 |
| Cash Generated from/(Used in) Operations | 754.62 | 360.22 | 775.32 | 1,322.96 | | |
| Direct Taxes Paid | (53.44) | (71.45) | (21.84) | (98.74) | | |
| Net Cash Flow from/(Used in) Operating Activities (A) | 701.18 | 288.77 | 753.48 | 1,224.22 | 698.94 | 801.87 |
| B Cash Flow from Investing Activities | | | | _, | | |
| Purchase of Fixed Assets | (1.71) | (60.35) | (188.88) | (407.88) | (171.19) | (112.57) |
| Sale of Fixed Assets | 2.00 | 1.23 | 0.91 | 0.90 | ` ' | 99.50 |
| Purchase of Investments | | - | - | - | - | (12.60) |
| (Investments in)/Sale in Subsidiaries and Associates | 0.00 | 105.39 | _ | _ | 2.52 | - |
| Interest Income | 8.96 | 11.19 | 10.34 | 13.00 | 16.24 | 15.39 |
| Investment Subsidy Received | _ | - | _ | _ | 4.38 | - |
| Net Cash Flow from/(Used in) Investing Activities (B) | 9.25 | 57.45 | (177.64) | (393.99) | (147.22) | (10.28) |
| C Cash Flow from Financing Activities | ,, | 0.11.0 | (177701) | (6,50,5) | (11/122) | (10120) |
| Proceeds from/(Repayment of) Long Term Borrowings from Banks & | | | | | | |
| Financial Institutions | (198.69) | 282.71 | (151.33) | (171.18) | 287.66 | (359.32) |
| Proceeds/(Repayments) from Short Term Borrowings | (174.08) | (174.35) | 236.50 | 140.20 | 184.75 | 95.51 |
| Long Term Borrowings Received / (Repaid) to Related Party | 11.96 | - | 230.30 | (250.00) | (634.90) | (179.53) |
| Short Term Borrowings Received / (Repaid) to Related Party | - 11.50 | (19.00) | (113.35) | (0.27) | 132.62 | |
| Dividends Paid (Including Tax thereon) | _ | (17.00) | (51.43) | (51.43) | | |
| Interest Paid | (364.18) | (447.80) | (523.85) | (494.91) | | |
| Net Cash Flow from/(Used in) Financing Activities (C) | (724.99) | (358.43) | (603.46) | (827.60) | (544.61) | |
| Net Increase /(Decrease) in Cash and Cash Equivalents (A+B+C) | (14.56) | (12.21) | (27.61) | 2.63 | 7.11 | (192.23) |
| Cash and Cash Equivalents at the Beginning of the Period/Year | 145.86 | 158.06 | 185.68 | 183.04 | 175.92 | |
| Cash and Cash Equivalents at the End of the Period/Year* | | | | | | |
| *Cash and Cash Equivalents at the End of the Period/Year (Refer | 131.30 | 145.86 | 158.06 | 185.68 | 183.04 | 175.92 |
| Annexure No.14) | | | | | | |
| Cash on Hand | 2.43 | 4.17 | 4.10 | 3.45 | 3.97 | 1.92 |
| Balances with banks | 2.43 | 4.1/ | 4.10 | 3.43 | 3.71 | 1.92 |
| Current Accounts | 1.46 | 4.17 | 5.59 | 29.87 | 59.91 | 21.52 |
| | | | | | | |
| Balances held as Margin Money against Bank Guarantees | 127.40 | | 148.37 | 152.36 | | |
| | 131.30 | 145.86 | 158.06 | 185.68 | 183.04 | 175.92 |

The above statement should necessarily be read with the basis of preparation and significant accounting policies appearing in Annexure 5, Notes to the Restated Standalone Financial Information and Statement of adjustments to audited financial statements appearing in Annexure 6.

ANNEXURE 4 - RESTATED STANDALONE SUMMARY STATEMENT OF CHANGES IN EQUITY

(Rs in Millions)

Equity Share Capital As on December 31, 2018

| Balance at the beginning of April 1, 2018 | Changes in equity share capital during the year/period | Balance at the end of December 31, 2018 |
|---|---|--|
| 854.64 | - | 854.64 |
| 854.64 | - | 854.64 |

Other Equity

| | | Equity | | Reserves a | nd Surplus | | | |
|---|--|--------------|--------------------|----------------------------------|--------------------------------|----------------------|--|----------|
| Particulars | Share application money pending allotment | component of | Capital Reserve | Securities Premium Reserve | Other Reserves (general) | Retained Earnings | Other items of Other Comprehensive Income | Total |
| Balance at the beginning of April 1, 2018 | 1 | - | 7.35 | - | 29.16 | 1,289.35 | - | 1,325.85 |
| Transfer to retained earnings | - | - | - | - | - | - | - | - |
| Any other change (to be specified) | - | - | - | - | - | - | - | - |
| Add: Net Profit / (Loss) after tax from Statement of Profit & Loss | - | - | - | - | - | 265.81 | - | 265.81 |
| Appropriations: | - | - | - | - | - | - | - | - |
| Proposed Equity Dividends | - | - | - | - | - | - | - | - |
| Tax on Proposed Equity Dividends | - | - | - | - | - | - | - | - |
| Balance at the end of December 31, 2018 | - | - | 7.35 | - | 29.16 | 1,555.16 | - | 1,591.67 |

Equity Share Capital As on March 31, 2018

| Balance at the beginning of April 1, 2018 | Changes in equity share capital during the year | Balance at the end of March 31, 2018 |
|---|--|--|
| 854.64 | - | 854.64 |
| 854.64 | - | - 854.64 |

Other Equity

| | | Equity | | Reserves a | nd Surplus | | Other items of | |
|---|--|--------------|--------------------|----------------------------------|--------------------------------|----------------------|--|----------|
| Particulars | Share application money pending allotment | component of | Capital Reserve | Securities Premium Reserve | Other Reserves (general) | Retained Earnings | Other Comprehensive Income (specify nature) | Total |
| Balance at the beginning of April 1, 2017 | - | 1 | 7.35 | - | 29.16 | 1,006.79 | 1 | 1,043.29 |
| Transfer to retained earnings | - | - | - | - | - | - | - | - |
| Any other change (to be specified) | - | - | - | - | - | - | - | - |
| Add: Net Profit / (Loss) after tax from Statement of Profit & Loss | - | - | - | - | - | 282.56 | - | 282.56 |
| Appropriations: | - | - | - | - | - | - | - | - |
| Proposed Equity Dividends | - | - | - | - | - | - | - | - |
| Tax on Proposed Equity Dividends | - | - | - | - | - | - | - | - |
| Balance at the end of March 31, 2018 | - | - | 7.35 | - | 29.16 | 1,289.35 | • | 1,325.85 |

ANNEXURE 4 - RESTATED STANDALONE SUMMARY STATEMENT OF CHANGES IN EQUITY

(Rs in Millions)

Equity Share Capital As on March 31, 2017

| Balance at the beginning of | Apri 1, 2016 | Changes in equity share capital during the year | Balance at the end of March 31, 2017 |
|-----------------------------|--------------|--|--|
| | 854.64 | - | 854.64 |
| | 854.64 | - | 854.64 |

Other Equity

| | | Equity | | Reserves a | nd Surplus | | Other items of | |
|--|--|--------------|--------------------|----------------------------------|--------------------------------|----------------------|--|-------------|
| Particulars | Share application money pending allotment | component of | Capital Reserve | Securities Premium Reserve | Other Reserves (general) | Retained Earnings | Other Comprehensive Income (specify nature) | Total |
| Balance at the beginning of the April 1, 2016 | - | - | 7.35 | - | 29.16 | 789.22 | - | 825.73 |
| Transfer to retained earnings Any other change (to be specified) | - | - | - | - | - | - | - | - |
| Add: Net Profit / (Loss) after tax from Statement of Profit & Loss | - | - | - | - | - | 217.57 | - | 217.57 |
| Appropriations: Proposed Equity Dividends Tax on Proposed Equity Dividends | - | | - | - | - - - | - - - | - - - | - - - |
| Balance at the end of March 31, 2017 | - | - | 7.35 | - | 29.16 | 1,006.79 | - | 1,043.29 |

Equity Share Capital As on March 31, 2016

| Balance at the beginning of April 1, 2015 | Changes in equity share capital during the year | Balance at the end of March 31, 2016 |
|---|--|--|
| 854.64 | - | 854.64 |
| - | - | - |
| 854.64 | - | 854.64 |

Other Equity

| | | Equity | | Reserves a | nd Surplus | | Other items of | |
|---|--|--------------|--------------------|------------------|----------------------|--|----------------|---------|
| Particulars | Share application money pending allotment | component of | Capital Reserve | Premium Reserves | Retained Earnings | Other Comprehensive Income (specify nature) | Total | |
| Balance at the beginning of April 1, 2015 | - | - | 7.35 | - | 29.16 | 606.03 | - | 642.54 |
| Transfer to retained earnings | - | - | - | - | - | - | - | - |
| Any other change | - | - | - | - | - | - | - | - |
| Add: Net Profit / (Loss) after tax from Statement of Profit & Loss | - | - | - | - | - | 234.62 | - | 234.62 |
| Less: Appropriations: | - | - | | | | | | - |
| Proposed Equity Dividends | - | - | - | - | - | (42.73) | - | (42.73) |
| Tax on Proposed Equity Dividends | - | - | - | - | - | (8.70) | - | (8.70) |
| Balance at the end of March 31, 2016 | - | - | 7.35 | - | 29.16 | 789.22 | - | 825.73 |

ANNEXURE 4 - RESTATED STANDALONE SUMMARY STATEMENT OF CHANGES IN EQUITY

(Rs in Millions)

Equity Share Capital As on March 31, 2015

| Balance at the beginning of April 1, 2014 | Changes in equity share capital during the year | Balance at the end of March 31, 2015 |
|---|--|--|
| 854.64 | - | 854.64 |
| - | - | - |
| 854.64 | - | 854.64 |

Other Equity

| Share application money pending allotment | | Equity | | Reserves a | Reserves and Surplus | | | |
|---|---|--------------|----------------------------------|--------------------------------|----------------------|--|-------|---------|
| | | component of | Securities Premium Reserve | Other Reserves (general) | Retained Earnings | Other items of Other Comprehensive Income (specify nature) | Total | |
| Balance at the beginning of April 1, 2014 | - | - | 2.97 | - | 29.16 | 387.15 | - | 419.28 |
| Transfer to retained earnings | - | - | 4.38 | - | - | - | - | 4.38 |
| Any other change | - | - | - | - | - | - | - | - |
| Add: Net Profit / (Loss) after tax from Statement of Profit & Loss | - | - | - | - | - | 270.31 | - | 270.31 |
| Less: Appropriations: | - | - | - | - | - | - | - | - |
| Proposed Equity Dividends | - | - | - | - | - | (42.73) | - | (42.73) |
| Tax on Proposed Equity Dividends | - | _ | - | - | - | (8.70) | - | (8.70) |
| Balance at the end of March 31, 2015 | - | - | 7.35 | - | 29.16 | 606.03 | - | 642.54 |

Equity Share Capital As on March 31, 2014

| Balance at the beginning of April 1, 2013 | Changes in equity share capital during the year | Balance at the end of March 31, 2014 |
|---|--|--|
| 854.64 | - | 854.64 |
| 854.64 | - | 854.64 |

Other Equity

| | | | | Reserves an | nd Surplus | | | |
|---|--|--|--------------------|----------------------------------|--------------------------------|----------------------|--|----------|
| Particulars | Share application money pending allotment | Equity component of compound financial instruments | Capital Reserve | Securities Premium Reserve | Other Reserves (general) | Retained Earnings | Other items of Other Comprehensive Income (specify nature) | Total |
| Balance at the beginning of April 1, 2013 | - | - | 2.97 | 173.76 | 3.00 | 707.36 | - | 887.09 |
| Transfer to retained earnings | - | - | - | - | 26.16 | - | - | 26.16 |
| Any other change | - | - | - | (173.76) | 0.00 | (538.44) | - | (712.20) |
| Add: Net Profit / (Loss) after tax from Statement of Profit & Loss | - | - | - | - | - | 269.04 | - | 269.04 |
| Less: Appropriations: | - | - | - | - | - | - | - | - |
| Transfer to General reserves | - | - | - | - | - | (26.16) | - | (26.16) |
| Proposed Equity Dividends | - | - | - | - | - | (21.07) | - | (21.07) |
| Tax on Proposed Equity Dividends | - | - | - | - | - | (3.58) | - | (3.58) |
| Balance at the end of March 31, 2014 | - | - | 2.97 | - | 29.16 | 387.15 | - | 419.28 |

ANNEXURE 5: RESTATED STANDALONE SUMMARY STATEMENT OF SIGNIFICANT ACCOUNTING POLICIES AND NOTES TO ACCOUNTS

Corporate Information:

K.P.R. Agrochem Limited (the Company) is a closely held Public Limited Company and the name of the company changed from K.P.R. Fertilisers Limited vide a fresh Certificate of Incorporation consequent to change of name dated 21st September, 2015 issued by Registrar of Companies, Andhra Pradesh and Telangana., Hyderabad. The Corporate Identification Number of our Company is U24129AP2007PLC052216. The Company is engaged in manufacture and sale of crop protection, crop nutrients, and chemicals like, pesticides, NPK mixture Fertilisers, SSP, DCP, Sulphuric Acid etc. along with co-generation of Power and trading of fertilizers & seeds. The company caters to domestic market only.

Significant Accounting Policies

1.1 Basis for Preparation of Financial Statements:

a) Compliance with Indian Accounting Standards (Ind AS)

The financial statements have been prepared in accordance with Indian Accounting Standards (Ind AS) as per the Companies (Indian Accounting Standards) Rules, 2015 notified under section 133 of the Companies Act, 2013. Up to the year ended March 31, 2017, the Company prepared financial statements in accordance with the requirements of previous GAAP, which includes Standards notified under the Companies (Accounting Standards) Rules, 2006.

The financial statements have been prepared on the historical cost basis except for certain instruments that are measured at fair values at the end of each reporting period, as explained in the accounting policies below.

Historical cost is generally based on the fair value of the consideration given in exchange for goods and services. Fair value is the price that would be received to sell an asset or paid to transfer a liability in an orderly transaction between market participants at the measurement date, regardless of whether that price is directly observable or estimated using another valuation technique.

All assets and liabilities have been classified as current or non-current as per the Company's normal operating as per the Company's normal operating cycle and other criteria set out in the schedule III of the Act. The Company has determined its operating cycle as twelve months for the purpose of current-noncurrent classification of assets and liabilities.

The financial statements are presented in Indian Rupees which is also its functional currency. All amounts have been rounded – off to the nearest rupees, unless otherwise indicated.

b) Use of estimates and judgment

In preparing these financial statements, management has made judgments, estimates and assumptions that affect the application of accounting policies and the reported amounts of assets, liabilities, income and expenses. Actual results may differ from these estimates.

Estimates and underlying assumptions are reviewed on an ongoing basis. Revisions to accounting estimates are recognized prospectively.

1.2 Property, Plant and Equipment & Depreciation

Items of Property, Plant and Equipment are stated at cost less accumulated depreciation.

Cost of an item of property, plant and equipment comprises its purchase price, including import duties and non-refundable purchase taxes, after deducting trade discounts and rebates, any directly attributable cost of bringing the item to its working condition for its intended use and estimated costs of dismantling and removing the item and restoring the site on which it is located.

The cost of a self-constructed item of property, plant and equipment comprises the cost of materials and direct labor, any other costs directly attributable to bringing the item to working condition for its intended use, and estimated costs of dismantling and removing the item and restoring the site on which it is located.

If significant parts of an item of property, plant and equipment have different useful lives, then they are accounted for as separate items (major components) of property, plant and equipment.

Any gain or loss on disposal of an item of property, plant and equipment is recognized in profit or loss.

Assets are tested for impairment whenever events or changes in circumstances indicate that the carrying amount may not be recoverable. An impairment loss is recognised for the amount by which the asset's carrying amount exceeds its recoverable amount. The recoverable amount is the higher of an asset's fair value less cost of disposal and value in use. For the purposes of assessing impairment, assets are grouped at the lowest levels for which there are separately identifiable cash inflows which are largely independent of the cash inflows from other assets or groups of assets (cash-generating units).

Depreciation on the fixed assets has been provided based on useful lives as prescribed under part C of the schedule II of the companies act, 2013.

Depreciation method, useful lives and residual values are reviewed at each financial year-end and adjusted if appropriate.

Depreciation on additions (disposals) is provided on a pro-rata basis i.e. from (upto) the date on which asset is ready for use (disposed of).

1.3 Impairment of non-financial assets

The Company's non-financial assets, other than deferred tax assets are reviewed at each reporting date to determine whether there is any indication of impairment. If any such indication exists, then the asset's recoverable amount is estimated.

For impairment testing, assets that do not generate independent cash inflows are grouped together into cash-generating units (CGUs). Each CGU represents the smallest group of assets that generates cash inflows that are largely independent of the cash inflows of other assets or CGUs.

The recoverable amount of a CGU (or an individual asset) is the higher of its value in use and its fair value less costs to sell. Value in use is based on the estimated future cash flows, discounted to their present value using a pre-tax discount rate that reflects current market assessments of the time value of money and the risks specific to the CGU (or the asset).

An impairment loss is recognised if the carrying amount of an asset or CGU exceeds its estimated recoverable amount. Impairment losses are recognised in the statement of profit and loss. Impairment loss recognised in respect of a CGU is allocated first to reduce the carrying amount of any goodwill allocated to the CGU, and then to reduce the carrying amounts of the other assets of the CGU (or group of CGUs) on a pro rata basis.

1.4 Intangible assets

Intangible assets are amortized over the estimated useful lives and assessed for impairment whenever there is an indication that the intangible asset may be impaired. The amortization period and the amortization method are reviewed at least at each financial year end. Changes in the expected useful life or the expected pattern of consumption of future economic benefits embodied in the asset is accounted for by changing the amortization period or method, as appropriate, and are treated as change in accounting estimates. The amortization expense on intangible assets with finite useful lives is recognized in profit or loss.

1.5 Cash Flow Statement:

Cash flows are reported using the indirect method, whereby profit/(loss) before extraordinary items and tax is adjusted for the effects of transactions of non-cash nature and any deferrals or accruals of past or future cash receipts or payments. The cash flows from operating, investing and financing activities of the Company are segregated based on the available information.

Cash comprises cash on hand and demand deposits with banks. Cash equivalents are short-term balances (with an original maturity of three months or less from the date of acquisition), highly liquid investments that are readily convertible into known amounts of cash and which are subject to insignificant risk of changes in value.

1.6 Operating Cycle:

The Company has adopted its normal operating cycle as twelve months based on the nature of products and the time between the acquisition of assets for processing and their realization, for the purpose of current / non-current classification of assets and liabilities.

1.7 Capital Work In Progress

Capital Work in Progress (CWIP) includes Civil Works in Progress, Plant & Equipment under erection and Preoperative Expenditure pending allocation on the assets to be acquired / commissioned, capitalized. It also includes payments made to towards technical know-how fee and for other General Administrative Expenses incurred for bringing the asset into existence.

1.8 Investments:

Investments are classified as Non-Current and Current.

Investments, which are readily realisable and are intended to be held for not more than one year from the date on which such investments are made, are classified as current investments. All other investments are classified as non-current investments.

Current investments are carried at lower of cost and fair value. Non-Current Investments are carried at cost less provision for other than temporary diminution, if any, in value of such investments.

1.9 Foreign Currency Transactions:

Foreign currency transactions are recorded at the exchange rates prevailing on the dates when the relevant transactions took place. Exchange difference arising on settled foreign currency transactions during the year and translation of assets and liabilities at the yearend are recognized in the statement of profit and loss.

In respect of Forward contracts entered into to hedge risks associated with foreign currency fluctuation on its assets and liabilities, the premium or discount at the inception of the contract is amortized as income or expense over the period of contract. Any profit or loss arising on the cancellation or renewal of forward contracts is recognized as income or expense in the period in which such cancellation or renewal is made.

1.10 Borrowing Costs:

Borrowing costs that are attributable to the acquisition or construction of qualifying assets up to the date of capitalization of such asset are capitalized as part of the cost of such assets. All other borrowing costs are charged to the Statement of Profit and Loss

1.11 Revenue Recognition:

Revenue is recognized to the extent that it is probable that the economic benefits will flow to the Company and the revenue can be reliably measured. The following specific recognition criteria must also be met before revenue is recognized:

- a) Sales Revenue is recognized on dispatch to customers as per the terms of the order. Gross sales are net of returns and applicable trade discounts and inclusive of Excise duty billed to customers.
- b) Subsidy from Government is recognized when such subsidy has been earned by the company and it is reasonably certain that the ultimate collection will be made.
- c) Interest income is recognized on a time proportion basis taking into account the amount outstanding and the applicable interest rate. Interest income is included under the head "other income" in the statement of profit and loss.

1.12 Government Grants:

All monetary Grants (Government Subsidy on Fertilizers) are recognized as income in the Statement of Profit & Loss separately when such subsidy has been earned by the company or are reasonably certain that the ultimate collection will be made.

1.13 IPO Expenditure:

Expenditure incurred in relation to Initial Public Offering of Equity Shares are Charged to the Statement of Profit and Loss over a period of 5 years from the year commencing from FY 2016-17 as the Company has withdrawn the DRHP document filed with SEBI. Such expenditure inter-alia includes payments to Book Running Lead Managers, consultants, legal expenses, other direct expenses and allocation of Common expenses.

1.14 Inventories:

Inventories at the yearend are valued as under:

| Raw Materials, Components, Consumables and | At Cost as per First in First out Method (FIFO) | | | | |
|--|---|--|--|--|--|
| Stores & Spares | | | | | |
| Work In Progress and Finished goods | At lower of net realizable value and Cost of | | | | |
| | Materials plus Cost of Conversion and other costs | | | | |
| | incurred in bringing them to the present location | | | | |
| | and condition | | | | |

- Cost of Material excludes duties and taxes which are subsequently recoverable.
- Stocks at Depots are inclusive of Duty, wherever applicable, paid at the time of dispatch from Factories.

1.15 Trade Receivables – Doubtful debts:

Provision is made in the Accounts for Debts/Advances which is in the opinion of Management are Considered doubtful of Recovery.

1.16 Retirement and other Employee Benefits:

Retirement benefit in the form of provident fund is a defined contribution scheme. The Company has no obligation, other than contribution payable to the provident fund. The Company recognizes contribution payable to the provident fund scheme as expenditure, when an employee renders related service.

Gratuity liability is a defined benefit obligation and the cost of providing the benefits under this plan is determined on the basis of actuarial valuation at each year-end. Actuarial valuation is carried out for this plan using the projected unit credit method. Actuarial gains and losses for defined benefits plan is recognized in full in the period in which they occur in the statement of profit and loss.

Accumulated leave, which is expected to be utilized within the next 12 months, is treated as short term employee benefit. The Company measures the expected cost of such absences as the additional amount that it expects to pay as a result of the unused entitlement that has accumulated at the reporting date.

The Company treats accumulated leave expected to be carried forward beyond twelve months, as long-term employee benefit for measurement purposes. Such long-term compensated absences are provided for based on the actuarial valuation using the projected unit credit method at the year-end. Actuarial gains/losses are immediately taken to the statement of profit and loss and are not deferred. The Company presents the leave as a current liability in the balance sheet, to the extent it does not have an unconditional right to defer its settlement for 12 months after the reporting date.

1.17 Leases:

Finance charges in respect of finance lease obligations are recognized as finance costs in the statement of profit and loss. In respect of operating leases for premises, which are cancellable / renewable by mutual consent on agreed terms, the aggregate lease rents payable are charged as rent in the Statement of Profit and Loss.

1.18 Insurance Claims:

Insurance Claims are accounted for on the basis of claims admitted/excepted to be admitted and to the extent that the amount recoverable can be measured reliably and it is reasonable to expect ultimate collection.

1.19 Taxes:

Tax Expense comprises of current and deferred tax.

• Current Tax:

Current Tax on Income is determined and provided on the basis of taxable income computed in accordance with the provisions of the Income Tax Act, 1961.

In the year in which 'Minimum Alternative Tax '(MAT) on book profits is applicable and paid, eligible MAT credit equal to the excess of MAT paid over and above the normally computed tax, is recognized as an asset to be carried forward for set off against regular tax liability when it is probable that future economic benefit will flow to the Company within the MAT credit Entitlement period as specified under the provisions of Income Tax Act, 1961.

• Deferred Taxes:

Deferred tax liabilities are recognized for all timing differences. Deferred tax assets are recognized for deductible timing differences only to the extent that there is reasonable certainty that sufficient future taxable income will be available against which such deferred tax assets can be realized. In situations where the Company has unabsorbed depreciation or carry forward tax losses, all deferred tax assets are recognized only if there is virtual certainty supported by convincing evidence that they can be realized against future taxable profits.

At each reporting date, the Company re-assesses unrecognized deferred tax assets. It recognizes unrecognized deferred tax asset to the extent that it has become reasonably certain or virtually certain, as the case may be, that sufficient future taxable income will be available against which such deferred tax assets can be realized.

The carrying amount of deferred tax assets are reviewed at each reporting date. The Company writes-down the carrying amount of deferred tax asset to the extent that it is no longer reasonably certain or virtually certain, as the case may be, that sufficient future taxable income will be available against which deferred tax asset can be realized. Any such write-down is reversed to the extent that it becomes reasonably certain or virtually certain, as the case may be, that sufficient future taxable income will be available.

1.20 Earnings per Share:

Basic earnings per share are calculated by dividing the net profit or loss for the period attributable to equity shareholders by the weighted average number of equity shares outstanding during the period. Partly paid equity shares are treated as a fraction of an equity share to the extent that they are entitled to participate in dividends relative to a fully paid equity share during the reporting period. The weighted average number of equity shares outstanding during the period is adjusted for events such as bonus issue, bonus element in a rights issue, share split, and reverse share split (consolidation of shares) that have changed the number of equity shares outstanding, without a corresponding change in resources.

For the purpose of calculating diluted earnings per share, the net profit or loss for the period attributable to equity shareholders and the weighted average number of shares outstanding during the period are adjusted for the effects of all dilutive potential equity shares.

1.21 Provisions, Contingent Liabilities and Contingent Assets:

The Company recognized provisions when there is present obligation as a result of past event and it is probable that there will be an outflow of resources required to settle the obligation in respect of which a reliable estimate can be made A disclosure for Contingent liabilities is made when there is a possible obligation or present obligations that may, but probably will not, require an outflow of resources. These are reviewed at each Balance Sheet date and adjusted to reflect the current best estimates. Contingent assets are neither recognized nor disclosed in the financial statements.

1.22 Prior Period and Extraordinary and Exceptional Items:

- (i) All Identifiable items of Income and Expenditure pertaining to prior period are accounted through "Prior Period Items".
- (ii) Extraordinary items are income or expenses that arise from events or transactions that are clearly distinct from the ordinary activities of the enterprise and, therefore, are not expected to recur frequently or regularly. The nature and the amount of each extraordinary item be separately disclosed in the statement of profit and loss in a manner that its impact on current profit or loss can be perceived.
- (iii) Exceptional items are generally non-recurring items of income and expenses within profit or loss from ordinary activities, which are of such, nature or incidence.

1.23 Financial Instruments

I. Financial assets:

A. Initial recognition and measurement

All financial assets and liabilities are initially recognized at fair value. Transaction costs that are directly attributable to the acquisition or issue of financial assets and financial liabilities, which are not at fair value through profit or loss, are adjusted to the fair value on initial recognition.

a) Financial assets carried at amortized cost (AC)

A financial asset is measured at amortized cost if it is held within a business model whose objective is to hold the asset in order to collect contractual cash flows and the contractual terms of the financial asset give rise on specified dates to cash flows that are solely payments of principal and interest on the principal amount outstanding.

b) Financial assets at fair value through profit or loss (FVTPL)

A Financial asset which is not classified as AC or FVOCI are measured at FVTPL e.g. investments in mutual funds. A gain or loss on a debt investment that is subsequently measured at fair value through profit or loss is recognised in profit or loss and presented net in the Statement of Profit and Loss within other gains/(losses) in the period in which it arises.

c) Financial assets at fair value through other comprehensive income (FVTOCI)

A financial asset is measured at FVTOCI if it is held within a business model whose Objective is achieved by both collecting contractual cash flows and selling financial assets and the contractual terms of the financial asset give rise on specified dates to cash flows that are solely payments of principal and interest on the principal amount outstanding.

B. Investments in subsidiaries

The Company has accounted for its investments in subsidiaries at cost and not adjusted to fair value at the end of each reporting period. Cost represents amount paid for acquisition of the said investments.

II. Financial Liabilities

A. Initial recognition

All financial liabilities are recognized at fair value.

B. Subsequent measurement

Financial liabilities are carried at amortized cost using the effective interest method. For trade and other payables maturing within one year from the balance sheet date, the carrying amounts approximate fair value due to the short maturity of these instruments

ANNEXURE 6:

Notes on adjustments for Restated Standalone Summary Statements

I. Impact of material adjustments:

The summary of the adjustments made to the audited standalone financial statements for the respective period/years and its effect on the profits of the Company for respective period/years is provided below:

(Rs. in Millions)

| Particulars Net profit after tax as per audited | Note | Period/yea r ended December 31, 2018 | For the year ended March 31, 2018 | For the year ended March 31, 2017 | For the year ended March 31, 2016 | For the year ended March 31, 2015 | For the year ended March 31, 2014 |
|--|--------|---|--|--|--|-----------------------------------|-----------------------------------|
| statement of profit | | 262.83 | 281.57 | 216.35 | 222.46 | 278.32 | 261.58 |
| and loss | | | | | | | |
| Adjustments on | | | | | | | |
| account of: | **** | 4.50 | 1.50 | 1.04 | 0.52 | (0.5.1) | 17.00 |
| Bad Debts | III(a) | 4.59 | 1.50 | 1.86 | 0.63 | (0.74) | 15.39 |
| Provision for doubtful | III(b) | | | | | | |
| debts | | - | - | - | 18.15 | (10.83) | (7.32) |
| Gratuity | III(c) | - | - | - | - | 3.21 | (0.79) |
| Bonus | III(d) | - | - | - | (0.06) | 2.55 | (0.30) |
| Foreign Exchange Fluctuation Loss | III(e) | - | - | - | 9.63 | (9.63) | - |
| Interest on Buyers | III(f) | | | | | , , | |
| Credit | , , | - | - | - | 0.33 | (0.33) | - |
| Total impact of adjustments | | 4.59 | 1.50 | 1.86 | 28.21 | (15.78) | 6.91 |
| Tax impact on | III(g) | | | | | | |
| adjustments | | 1.60 | 0.52 | 0.65 | 16.04 | (7.77) | (0.49) |
| Total adjustments | | 2.98 | 0.98 | 1.22 | 12.16 | (8.01) | 7.47 |
| Profit after tax, as restated | | 265.81 | 282.56 | 217.57 | 234.62 | 270.31 | 269.04 |

II. Restatement adjustments made in the audited opening balance of Surplus in the Statement of profit and loss as at 1 April 2013.

(Rs. in Millions)

| Particulars | Note | Amount |
|---|-------|--------|
| Surplus the Statement of profit and Loss as at 1 April 2013 | | 785.78 |
| Bad Debts | IV(a) | 23.19 |
| Gratuity | IV(b) | 2.42 |
| Bonus | IV(c) | 1.71 |
| Tax expenses –earlier years | IV(d) | 51.10 |
| Total impact of the adjustments | | 78.41 |
| Surplus in the statement of Profit and Loss as at 1 April 2013, as restated | | 707.36 |

III.Explanatory notes for the restatement adjustments

(a) Bad Debts

Trade receivables that were written off were adjusted in arriving at the profits for the year which they relate irrespective of the period/year in which the event triggering the profit and loss has occurred.

(b) Provision for doubtful debts

Provision for bad and doubtful debts on trade receivables were adjusted in arriving at the profits for the year which they relate to, irrespective of the period/year in which the event triggering the profit and loss has occurred.

(c) Gratuity

During the year ended March 31, 2015 the company has recorded the Gratuity as per Actuarial valuation in accordance with the Accounting Standard – 15 "Employee Benefits" and accordingly the same has been recognised in statement of profit and loss to reflect consistent accounting policy across all years/period presented.

(d) Bonus

During the year ended March 31, 2015 the company has a made provision bonus as per The Bonus Act,1965 and recognised to profit and loss account to reflect consistent accounting policy across all years/period presented.

(e) Foreign fluctuation loss

The foreign exchange gain or loss has been recognised in the year it pertains to, irrespective of the period/year in which the event triggering the profit and loss.

(f) Interest on Buyer's Credit

Interest on Buyers Credit has been recognised in the year it pertains to, irrespective of the period/year in which the event triggering the profit and loss.

(g) Tax impact on adjustments

Tax effects of the above restatement adjustments have been adjusted in the respective period/years.

IV. Explanatory Note on Material adjustments to opening reserves and surplus

(a) Bad Debts

Trade receivables that were written off which related to a prior period to the reporting period were adjusted in opening reserves and surplus, irrespective of the period/year in which the event triggering the profit and loss.

(b) Gratuity

Gratuity liability relating to a prior period to the reporting period has been recognised and adjusted with opening reserves.

(c) Bonus

Bonus liability prior to the reporting period has been recognised and adjusted with opening reserves.

(d) Tax expenses- earlier years

Consequent to completion of income-tax assessment for certain years, the Company paid additional taxes which were recorded in the year of completion of such assessments. As these were relating to earlier period/years, the same has been accounted for in the financial year to which the amount relates to.

V. Material regroupings

Appropriate adjustments have been made in the Restated Standalone Summary Statement of Assets and Liabilities, Restated Standalone Summary Statement of Profits and losses, Restated Standalone. Summary Statement of Cash Flow and Restated Standalone Summary Statement of Changes in Equity wherever required, by reclassification of the corresponding items of income, expenses, assets and liabilities, in order to bring them in line with the regroupings as per the audited financial statements of the Company for the year ended March 31, 2018, prepared to comply in all material respects with the requirements of Section 26 of Part I of Chapter III of the Companies Act, 2013 ("the Act") and the Securities and Exchange Board of India (Issue of Capital and Disclosure requirements) Regulations, 2018 ("ICDR Regulations").

VI. Non-adjusting items

In addition to the audit opinion on the Standalone financial statements, the auditors are required to comment upon the matters included in the Companies (Auditor's Report) Order, 2003 ("the CARO 2003 Order") issued by the Central Government of India under sub-section (4A) of Section 227 of Companies Act 1956 on the Standalone financial statements of the Company as at and for the financial years ended March 31, 2014, Companies (Auditor's Report) Order, 2015 ("the CARO 2015 Order") issued by the Central Government of India in terms of sub-section (11) of section 143 of the Act on the Standalone financial statements of the Company as at and for the financial years ended March 31, 2015 and the Companies (Auditor's Report) Order, 2016 ("the CARO 2016 Order") issued by the Central Government of India in terms of sub-section (11) of section 143 of the Act on the Standalone financial statements of the Company as at and for the financial years ended March 31, 2016, March 31, 2017, March 31, 2018 and for the nine months period ended December 31, 2018 respectively. Certain statements/comments included in audit opinion on the Standalone financial statements and the CARO, which do not require any adjustments in the Restated Standalone Financial Information, are reproduced below in respect of the financial statements presented.

Financial year ended 31st March, 2014 Clause (iii) of the CARO 2003 Order:

(a) The Company has, during the previous year granted loan to parties covered in the register maintained under section 301 of the act,

(Rs. in Millions)

| I | No. of | Balances as on | Balances as on | Maximum amount outstanding at any time |
|---|---------|----------------|----------------|--|
| | Parties | March 31, 2014 | March 31, 2013 | during the year |
| I | 3 | 66.40 | 9.73 | 51.49 |

- (b) According to the information and explanation given to us, the terms & conditions, prima facie, are not prejudicial to the interest of the company.
- (c) According to the information and explanation given to us, the company has not charged interest on such loans during the year.
- (d) In view of the above explanations given to us, we are of the opinion that there are no overdue principal and interest amounts as on March 31, 2014.
- (e) The Company has taken unsecured loans from the parties covered in the register maintained under section 301 of the act. The details of the same are as follows

(Rs. in Millions)

| No. of | Balances as on | Balances as on | Maximum amount outstanding at any time |
|---------|----------------|----------------|--|
| Parties | March 31, 2014 | March 31, 2013 | during the year |
| 5 | 940.20 | 760.67 | 964.62 |

(f) In our opinion, the other terms and conditions of the above advances are not prima facie prejudicial to the company's interests.

Clause (iv) of the CARO 2003 Order:

Internal Control: In our opinion and according to the information and explanation given to us, the internal control procedure are being strengthened on a continuous basis so as to commensurate with size of the company and nature of its business, with regard to purchase of fixed assets, purchase of inventory and sale of goods for the period.

Clause (viii) of the CARO 2003 Order:

Cost Records: Pursuant to the Companies (Cost Accounting Records) Rules, 2011 prescribed by the Central Government under section 209(1) (d) of the Companies Act, 1956, we are of the opinion that prima facie the prescribed cost records have been maintained. We have broadly reviewed the cost records maintained by the company, we have, however, not made a detailed examination of the records with the view to determine whether they are accurate or complete.

Financial year ended March 31,, 2015

Clause (vii) of the CARO 2015 Order:

- (a) The company is regular in depositing with appropriate authorities undisputed statutory dues including Provident Fund, Employees State Insurance, Income tax, Customs Duty, Wealth Tax, Sales Tax, Excise Duty, Cess and other applicable statutory dues with the appropriate authorities *though there have been slight delays in deposit of Income Tax, Provident Fund and Professional Tax*. According to the information and explanations given to us no undisputed amounts payable in respect of outstanding statutory dues as at the last day of the year ending March 31, 2015 for period exceeding 6 months from the date they became payable.
- (b) Reference is invited to Note No.30.1 regarding pending litigations with various authorities in respect of Income-tax, Customs duty, Wealth tax, Sales tax, Service tax, Excise duty, Cess.

Financial year ended March 31, 2016

Clause 6 of the CARO 2016 Order:

Pursuant to the Companies (Cost Accounting Records) Rules, 2011 prescribed by the Central Government under section 209(1) (d) of the Companies Act, 1956, we are of the opinion that prima facie the prescribed cost records have been maintained. We have broadly reviewed the cost records maintained by the company We have, however, not made a detailed examination of the records with the view to determine whether they are accurate or complete.

Clause 7 of the CARO 2016 Order:

(c) According to the records of the Company, the dues outstanding of income—tax, sales—tax, wealth—tax, service tax, customs duty, excise duty, value added tax and cess on account of any dispute, are as follows.

Central Excise Act, 1944

(Rs. in Millions)

| S.No. | Particulars | Pending Before | Amount |
|-------|--|-------------------------|--------|
| 1 | Irregular availment of Cenvat on Capital Goods | CESTAT | 7.21 |
| 2 | Mis-clasification of DCP | CESTAT | 107.93 |
| 3 | Duty on Micronutrients | Commissioner of Appeals | 17.41 |
| 4 | Misclassification of Bio-Fertilisers | Commissioner of Appeals | 6.98 |

Income Tax Act, 1961

| Asst. Year | Order Under Section | Pending Before | Amount |
|------------|---|----------------|--------|
| 2012-13 | U/S 143 (3) of the Income Tax Act 1961, | CIT (Appeals) | 1.33 |
| 2013-14 | U/S 143 (3) of the Income Tax Act 1961, | CIT (Appeals) | 12.72 |
| 2014-15 | U/S 143 (3) of the Income Tax Act 1961, | CIT (Appeals) | 47.83 |

Clause 8 of the CARO 2016 Order:

The Company has an outstanding interest and instalment dues of term loans Rs.21.88 Millions to banks and there is no outstanding dues to financial institutions or debenture holders during the year during the year.

Financial year ended March 31, 2017

Clause 6 of the CARO 2016 Order:

Pursuant to the Companies (Cost Accounting Records) Rules, 2011 prescribed by the Central Government under section 209(1) (d) of the Companies Act, 1956, we are of the opinion that prima facie the prescribed cost records have been maintained. We have broadly reviewed the cost records maintained by the company We have, however, not made a detailed examination of the records with the view to determine whether they are accurate or complete

Clause 7 of the CARO 2016 Order:

- (a) According to the information and explanations given to us and on the basis of our examination of the records of the Company, amounts deducted / accrued in the books of account in respect of undisputed statutory dues including provident fund, employees' state insurance, duty of excise income tax, sales tax, wealth tax, service tax, duty of customs, value added tax, cess and other material statutory dues have been regular in deposit *except some cases* with the appropriate authorities.
- (c) According to the records of the Company, the dues outstanding of income—tax, sales—tax, wealth—tax, service tax, customs duty, excise duty, value added tax and cess on account of any dispute, are as follows.

Central Excise Act, 1944

(Rs. in Millions)

| Particular | Issue | CESTAT | Comm. (Appeals) | Amount |
|------------------|---------------------------|--------|--------------------|--------|
| Capital goods | Irregular availment | 7.21 | - | 7.21 |
| DCP | Mis-classification | 107.93 | - | 107.93 |
| M.N. Fertilisers | Duty on Micronutrients | - | 17.41 | 17.41 |
| Bio–Fertilisers | Mis-classification | _ | 6.98 | 6.98 |

Income Tax Act, 1961

(Rs. in Millions)

| (110 III IVIIII OIII) | | | | | | | | |
|-----------------------|---------------------|----------------|--------|--|--|--|--|--|
| Asst. Year | Order Under Section | Pending Before | Amount | | | | | |
| 2012-13 | U/s 143(3) | CIT (Appeals) | 1.33 | | | | | |
| 2013-14 | U/s 143(3) | CIT (Appeals) | 12.72 | | | | | |
| 2014-15 | U/s 143(3) | CIT (Appeals) | 47.83 | | | | | |

Sales Tax (Odisha Vat Act, 2014)

(Rs. in Millions)

| Financial Year | Order Under Section | Pending Before | Amount | |
|-------------------------|---------------------|---------------------------|---------------|------|
| 2011-12 & 2013-14 | U/s 142(4) | Odisha Sales T Cuttack | Tax Tribunal, | 1.55 |

Clause 8 of the CARO 2016 Order:

The Company has outstanding instalments to the banks amounting to Rs.7.23 Millions and interest thereon of Rs.23.03 Millions.

Financial year ended March 31, 2018

Clause "vii" of the CARO 2016 Order:

- a) According to the information and explanations given to us and on the basis of our examination of the records of the Company is regular in depositing undisputed statutory dues including provident fund, employees' state insurance, income-tax, service tax, duty of customs, cess and any other statutory dues to the appropriate authorities and no undisputed amounts payable were outstanding as at 31st March, 2018 for a period of more than six months from the date they became payable.
- b) According to the information and explanations given to us and the records of the company examined by us, there are no dues of Income Tax or Sales Tax or Service Tax or duty of customs or duty of excise or value added tax or cess as at 31st March, 2018 which have not been deposited on account of a dispute except the following:

| S.No | Particulars | Period | Pending with | Amount Rs. |
|------|---|--|---|--|
| 1. | Central Excise Act, 1944 (Irregular availment of duty on Capital goods) | | CESTAT | 72,06,450 |
| 2. | Central Excise Act, 1944 (Mis-classification of duty on DCP) | | CESTAT | 14,81,67,056 |
| 2. | Central Excise Act, 1944 (Duty on Micronutrients) | | Comm. (Appeals) | 3,03,00,071 |
| 3. | Central Excise Act, 1994 (Mis-classification of Bio-Fertilisers) | | Comm. (Appeals) | 5,75,29,521 |
| 4. | Odisha Vat Act, 2014 - U/s. 42(4) | 2012-13 & 2013-14 | Odisha Sales Tax, Tribunal, Cuttack | 15,45,231 |
| 5. | Income Tax Act, 1961 - U/s 143(3) | 2012-13 2013-14 2014-15 2015-16 | CIT (Appeals) | 13,28,350 1,27,16,470 4,78,33,429 6,27,80,372 |

For the period ended December 31, 2018

Clause "vii" of the CARO 2016 Order:

- a) According to the information and explanations given to us and on the basis of our examination of the records of the Company is regular in depositing undisputed statutory dues including provident fund, employees' state insurance, income-tax, goods and service tax, duty of customs, cess and any other statutory dues to the appropriate authorities and no undisputed amounts payable were outstanding as at 31st December, 2018 for a period of more than six months from the date they became payable.
- b) According to the information and explanations given to us and the records of the company examined by us, there are no dues of Income Tax or Sales Tax or Service Tax or duty of customs or duty of excise or value added tax or cess as at 31st December, 2018 which have not been deposited on account of a dispute except the following:

| S. No | Particulars | Period | Pending with | Amount Rs. |
|-------|---|--|---|--|
| 1. | Central Excise Act, 1944 (Irregular availment of duty on Capital goods) | | CESTAT | 72,06,450 |
| 2. | Central Excise Act, 1944 (Duty on Micronutrients) | | Comm. (Appeals) | 3,03,00,071 |
| 3. | Central Excise Act, 1994 (Mis-classification of Bio-Fertilisers) | | Comm. (Appeals) | 5,75,29,521 |
| 4. | Odisha Vat Act, 2014 - U/s. 42(4) | 2012-13 & 2013-14 | Odisha Sales Tax, Tribunal, Cuttack | 15,45,231 |
| 5. | Income Tax Act, 1961 - U/s 143(3) | 2012-13 2013-14 2014-15 2015-16 | CIT (Appeals) | 13,28,350 1,27,16,470 4,78,33,429 6,27,80,372 |

ANNEXURE 7 - RESTATED STANDALONE SUMMARY STATEMENT OF PROPERTY, PLANT AND EQUIPMENT

(Rs. in Millions)

Property Plant & Equipment as on December 31, 2018

| | | | | Gross block | | | |
|----------------------------------|-----------------------------------|-----------|-----------|--|----------------------------|----------------------|--|
| Tangible assets | Balance as at April 1, 2018 | Additions | Disposals | Effect of foreign currency exchange differences | Borrowing cost capitalised | Other adjustments | Balance as at December 31, 2018 |
| (a) Land | 103.55 | - | - | - | - | - | 103.55 |
| (b) Buildings | 1,015.59 | 0.35 | - | - | - | - | 1,015.94 |
| (c) Plant and Equipment | 2,030.18 | 0.66 | - | - | - | - | 2,030.83 |
| Electrical Installation | 22.66 | 0.02 | - | - | - | - | 22.68 |
| (d) Furniture and Fixtures | 40.32 | 0.08 | - | - | - | - | 40.39 |
| (e) Vehicles | 130.49 | - | 6.60 | - | - | - | 123.89 |
| (f) Office equipment (Computers) | 44.64 | 0.23 | - | - | - | - | 44.87 |
| Total | 3,387.43 | 1.33 | 6.60 | - | - | - | 3,382.16 |
| Previous year | 3,330.65 | 61.79 | 5.01 | • | - | - | 3,387.43 |

| | | Accumulate | d depreciation a | nd impairment | | Net block | |
|----------------------------------|-----------------------------------|---|--|----------------------|--|--|---------------------------------------|
| Tangible assets | Balance as at April 1, 2018 | Depreciation / amortisation expense for the year | Eliminated on disposal of assets | Other adjustments | Balance as at December 31, 2018 | Balance as at December 31, 2018 | Balance as at December 31, 2018 |
| (a) Land | - | - | - | - | - | 103.55 | 103.55 |
| (b) Buildings | 223.79 | 38.84 | - | - | 262.63 | 753.31 | 791.80 |
| (c) Plant and Equipment | 740.80 | 92.96 | - | - | 833.76 | 1,197.07 | 1,289.38 |
| Electrical Installation | 11.75 | 2.68 | - | - | 14.43 | 8.25 | 10.92 |
| (d) Furniture and Fixtures | 13.81 | 3.19 | - | - | 17.00 | 23.39 | 26.51 |
| (e) Vehicles | 82.34 | 9.32 | 5.78 | - | 85.88 | 38.01 | 48.15 |
| (f) Office equipment (Computers) | 35.04 | 1.50 | - | - | 36.54 | 8.33 | 9.59 |
| Total | 1,107.53 | 148.49 | 5.78 | - | 1,250.24 | 2,131.92 | 2,279.90 |
| Previous year | 905.36 | 204.89 | 2.71 | - | 1,107.53 | 2,279.90 | 2,425.29 |

ANNEXURE 7 - RESTATED STANDALONE SUMMARY STATEMENT OF PROPERTY, PLANT AND EQUIPMENT

(Rs. in Millions)

| | | | | Gross block | | | |
|----------------------------------|-----------------------------------|-----------|-----------|--|----------------------------|----------------------|------------------------------------|
| Tangible assets | Balance as at April 1, 2017 | Additions | Disposals | Effect of foreign currency exchange differences | Borrowing cost capitalised | Other adjustments | Balance as at March 31, 2018 |
| (a) Land | 103.55 | 0.00 | - | - | - | - | 103.55 |
| (b) Buildings | 965.90 | 49.69 | - | - | - | - | 1,015.59 |
| (c) Plant and Equipment | 2,020.89 | 9.28 | - | - | - | - | 2,030.18 |
| Electrical Installation | 22.61 | 0.05 | - | - | - | - | 22.66 |
| (d) Furniture and Fixtures | 40.27 | 0.05 | - | - | - | - | 40.32 |
| (e) Vehicles | 133.91 | 1.59 | 5.01 | - | - | - | 130.49 |
| (f) Office equipment (Computers) | 43.52 | 1.11 | - | - | - | - | 44.64 |
| Total | 3,330.65 | 61.79 | 5.01 | • | - | • | 3,387.43 |
| Previous year | 3,142.38 | 191.83 | 3.55 | - | - | • | 3,330.65 |

| | | Accumulate | d depreciation aı | nd impairment | | Net block | |
|----------------------------------|-----------------------------------|--|--|----------------------|------------------------------------|------------------------------------|------------------------------------|
| Tangible assets | Balance as at 1 April, 2017 | Depreciation / amortisation expense for the period/year | Eliminated on disposal of assets | Other adjustments | Balance as at 31 March, 2018 | Balance as at 31 March, 2018 | Balance as at 31 March, 2017 |
| (a) Land | - | - | - | - | - | 103.55 | 103.55 |
| (b) Buildings | 173.95 | 49.84 | - | - | 223.79 | 791.80 | 791.95 |
| (c) Plant and Equipment | 617.64 | 123.16 | - | - | 740.80 | 1,289.38 | 1,403.25 |
| Electrical Installation | 9.07 | 2.68 | - | - | 11.75 | 10.92 | 13.55 |
| (d) Furniture and Fixtures | 9.74 | 4.07 | - | - | 13.81 | 26.51 | 30.53 |
| (e) Vehicles | 70.63 | 14.43 | 2.71 | - | 82.34 | 48.15 | 63.28 |
| (f) Office equipment (Computers) | 24.33 | 10.71 | - | - | 35.04 | 9.59 | 19.19 |
| Total | 905.36 | 204.89 | 2.71 | - | 1,107.53 | 2,279.90 | 2,425.29 |
| Previous year | 711.10 | 196.12 | 1.86 | - | 905.36 | 2,425.29 | 2,431.28 |

ANNEXURE 7 - RESTATED STANDALONE SUMMARY STATEMENT OF PROPERTY, PLANT AND EQUIPMENT

(Rs. in Millions)

| | | | | Gross block | | | |
|----------------------------------|-----------------------------------|-----------|-----------|--|----------------------------|----------------------|------------------------------------|
| Tangible assets | Balance as at April 1, 2016 | Additions | Disposals | Effect of foreign currency exchange differences | Borrowing cost capitalised | Other adjustments | Balance as at March 31, 2017 |
| (a) Land | 79.40 | 24.15 | - | - | - | - | 103.55 |
| (b) Buildings | 869.32 | 96.58 | - | - | - | - | 965.90 |
| (c) Plant and Equipment | 1,963.48 | 58.18 | 0.77 | - | - | - | 2,020.89 |
| Electrical Installation | 21.50 | 1.11 | - | - | - | - | 22.61 |
| (d) Furniture and Fixtures | 38.25 | 2.02 | - | - | - | - | 40.27 |
| (e) Vehicles | 132.02 | 4.68 | 2.78 | - | - | - | 133.91 |
| (f) Office equipment (Computers) | 38.41 | 5.11 | - | - | - | - | 43.52 |
| Total | 3,142.38 | 191.83 | 3.55 | - | - | - | 3,330.65 |
| Previous year | 2,707.03 | 438.62 | 3.28 | - | - | • | 3,142.38 |

| | | Accumulate | d depreciation ar | nd impairment | | Net block | |
|----------------------------------|-----------------------------------|---|--|----------------------|------------------------------------|------------------------------------|------------------------------------|
| Tangible assets | Balance as at April 1, 2016 | Depreciation / amortisation expense for the year | Eliminated on disposal of assets | Other adjustments | Balance as at March 31, 2017 | Balance as at March 31, 2017 | Balance as at March 31, 2016 |
| (a) Land | - | - | - | - | - | 103.55 | 79.40 |
| (b) Buildings | 136.26 | 37.69 | - | - | 173.95 | 791.95 | 733.06 |
| (c) Plant and Equipment | 492.43 | 125.35 | 0.14 | | 617.64 | 1,403.25 | 1,471.04 |
| Electrical Installation | 6.47 | 2.60 | - | - | 9.07 | 13.55 | 15.04 |
| (d) Furniture and Fixtures | 5.69 | 4.05 | - | - | 9.74 | 30.53 | 32.56 |
| (e) Vehicles | 56.64 | 15.70 | 1.72 | | 70.63 | 63.28 | 75.37 |
| (f) Office equipment (Computers) | 13.61 | 10.72 | - | 1 | 24.33 | 19.19 | 24.80 |
| Total | 711.10 | 196.12 | 1.86 | - | 905.36 | 2,425.29 | 2,431.28 |
| Previous year | 540.69 | 172.65 | 2.25 | - | 711.10 | 2,431.28 | 2,166.34 |

ANNEXURE 7 - RESTATED STANDALONE SUMMARY STATEMENT OF PROPERTY, PLANT AND EQUIPMENT

(Rs. in Millions)

| | | | | Gross block | | | |
|----------------------------------|-----------------------------------|-----------|-----------|--|----------------------------|----------------------|------------------------------------|
| Tangible assets | Balance as at April 1, 2015 | Additions | Disposals | Effect of foreign currency exchange differences | Borrowing cost capitalised | Other adjustments | Balance as at March 31, 2016 |
| (a) Land | 64.67 | 14.73 | - | - | - | - | 79.40 |
| (b) Buildings | 693.00 | 176.32 | - | - | - | - | 869.32 |
| (c) Plant and Equipment | 1,791.70 | 171.77 | - | - | - | - | 1,963.48 |
| Electrical Installation | 16.47 | 5.03 | - | - | - | - | 21.50 |
| (d) Furniture and Fixtures | 13.37 | 24.88 | - | - | - | - | 38.25 |
| (e) Vehicles | 114.24 | 21.06 | 3.28 | | | | 132.02 |
| (f) Office equipment (Computers) | 13.58 | 24.83 | - | - | - | - | 38.41 |
| Total | 2,707.03 | 438.62 | 3.28 | • | - | • | 3,142.38 |
| Previous year | 2,534.05 | 175.78 | 2.79 | - | - | • | 2,707.03 |

| | | Accumulate | d depreciation ar | nd impairment | | Net block | |
|----------------------------------|---------------|-----------------|-------------------|---------------|----------------|----------------|----------------|
| | Balance | Depreciation / | Eliminated on | Other | Balance | Balance | Balance |
| Tangible assets | as at | amortisation | disposal of | adjustments | as at | as at | as at |
| | April 1, 2015 | expense for the | assets | | March 31, 2016 | March 31, 2016 | March 31, 2015 |
| | | year | | | | | |
| (a) Land | - | - | - | - | - | 79.40 | 64.67 |
| (b) Buildings | 103.90 | 32.36 | - | - | 136.26 | 733.06 | 589.10 |
| (c) Plant and Equipment | 378.94 | 113.50 | - | - | 492.43 | 1,471.04 | 1,412.77 |
| Electrical Installation | 4.21 | 2.25 | - | - | 6.47 | 15.04 | 12.26 |
| (d) Furniture and Fixtures | 2.91 | 2.78 | - | - | 5.69 | 32.56 | 10.46 |
| (e) Vehicles | 43.83 | 15.06 | 2.25 | - | 56.64 | 75.37 | 70.40 |
| (f) Office equipment (Computers) | 6.90 | 6.70 | - | - | 13.61 | 24.80 | 6.67 |
| Total | 540.69 | 172.65 | 2.25 | • | 711.10 | 2,431.28 | 2,166.34 |
| Previous year | 401.44 | 140.36 | 1.11 | - | 540.69 | 2,166.34 | 2,132.61 |

ANNEXURE 7 - RESTATED STANDALONE SUMMARY STATEMENT OF PROPERTY, PLANT AND EQUIPMENT

(Rs. in Millions)

| Tangible assets | | | | Gross block | | | |
|----------------------------------|-----------------------------------|-----------|-----------|--|----------------------------|----------------------|------------------------------------|
| | Balance as at April 1, 2014 | Additions | Disposals | Effect of foreign currency exchange differences | Borrowing cost capitalised | Other adjustments | Balance as at March 31, 2015 |
| (a) Land | 61.01 | 3.66 | - | - | - | - | 64.67 |
| (b) Buildings | 639.28 | 53.72 | - | - | - | - | 693.00 |
| (c) Plant and Equipment | 1,700.91 | 90.80 | - | - | - | - | 1,791.70 |
| Electrical Installation | 15.81 | 0.66 | - | - | - | - | 16.47 |
| (d) Furniture and Fixtures | 10.34 | 3.03 | - | - | - | - | 13.37 |
| (e) Vehicles | 99.81 | 17.22 | 2.79 | - | - | - | 114.24 |
| (f) Office equipment (Computers) | 6.89 | 6.69 | - | - | - | - | 13.58 |
| Total | 2,534.05 | 175.78 | 2.79 | - | - | - | 2,707.03 |
| Previous year | 2,642.40 | 74.23 | 182.58 | - | - | • | 2,534.05 |

| | | Accumulate | d depreciation ar | nd impairment | | Net l | block |
|----------------------------------|-----------------------------------|---|--|----------------------|------------------------------------|------------------------------------|------------------------------------|
| Tangible assets | Balance as at April 1, 2014 | Depreciation / amortisation expense for the year | Eliminated on disposal of assets | Other adjustments | Balance as at March 31, 2015 | Balance as at March 31, 2015 | Balance as at March 31, 2014 |
| (a) Land | - | - | - | - | - | 64.67 | 61.01 |
| (b) Buildings | 75.67 | 28.23 | - | - | 103.90 | 589.10 | 563.61 |
| (c) Plant and Equipment | 284.28 | 94.65 | - | - | 378.94 | 1,412.77 | 1,416.62 |
| Electrical Installation | 2.33 | 1.88 | - | - | 4.21 | 12.26 | 13.48 |
| (d) Furniture and Fixtures | 1.75 | 1.16 | - | - | 2.91 | 10.46 | 8.59 |
| (e) Vehicles | 31.74 | 13.20 | 1.11 | - | 43.83 | 70.40 | 68.07 |
| (f) Office equipment (Computers) | 5.67 | 1.24 | - | - | 6.90 | 6.67 | 1.23 |
| Total | 401.44 | 140.36 | 1.11 | ı | 540.69 | 2,166.34 | 2,132.61 |
| Previous year | 308.75 | 129.88 | 37.19 | • | 401.44 | 2,132.61 | 2,333.65 |

ANNEXURE 7 - RESTATED STANDALONE SUMMARY STATEMENT OF PROPERTY, PLANT AND EQUIPMENT

(Rs. in Millions)

| Tangible assets | | | | Gross block | | | |
|----------------------------|-----------------------------------|-----------|-----------|--|----------------------------|----------------------|------------------------------------|
| | Balance as at April 1, 2013 | Additions | Disposals | Effect of foreign currency exchange differences | Borrowing cost capitalised | Other adjustments | Balance as at March 31, 2014 |
| (a) Land | 64.66 | 0.15 | 3.80 | - | - | - | 61.01 |
| (b) Buildings | 626.45 | 25.45 | 12.63 | - | - | - | 639.28 |
| (c) Plant and Equipment | 1,847.45 | 34.58 | 165.31 | - | - | - | 1,716.72 |
| Electrical Installation | - | - | - | - | - | - | - |
| (d) Furniture and Fixtures | 9.59 | 0.75 | - | - | - | - | 10.34 |
| (e) Vehicles | 87.68 | 12.97 | 0.84 | - | - | - | 99.81 |
| Total | 2,642.40 | 74.23 | 182.58 | | - | - | 2,534.05 |
| Previous year | 2,362.65 | 280.32 | 0.57 | | | | 2,642.40 |

| | | Accumulate | d depreciation ar | nd impairment | | Net block | |
|----------------------------------|-----------------------------------|---|--|----------------------|------------------------------------|------------------------------------|------------------------------------|
| Tangible assets | Balance as at April 1, 2013 | Depreciation / amortisation expense for the year | Eliminated on disposal of assets | Other adjustments | Balance as at March 31, 2014 | Balance as at March 31, 2014 | Balance as at March 31, 2013 |
| (a) Land | - | - | - | - | 0.00 | 61.01 | 64.66 |
| (b) Buildings | 56.21 | 21.18 | 1.71 | - | 75.67 | 563.61 | 570.25 |
| (c) Plant and Equipment | 224.52 | 97.55 | 35.45 | - | 286.61 | 1,430.10 | 1,622.93 |
| Electrical Installation | - | - | - | - | 0.00 | - | - |
| (d) Furniture and Fixtures | 1.12 | 0.63 | 0.00 | - | 1.75 | 8.59 | 8.47 |
| (e) Vehicles | 22.34 | 9.43 | 0.03 | - | 31.74 | 68.07 | 65.34 |
| (f) Office equipment (Computers) | 4.57 | 1.09 | 0.00 | - | 5.67 | 1.23 | 2.00 |
| Total | 308.75 | 129.88 | 37.19 | - | 401.44 | 2,132.61 | 2,333.65 |
| Previous year | 188.38 | 111.29 | 0.09 | - | 308.75 | 2,333.65 | 2,174.25 |

ANNEXURE 9 - RESTATED STANDALONE SUMMARY STATEMENT OF OTHER INTAGIBLE ASSETS

(Rs. in Millions)

Other Intangible Assets as on December 31, 2018

| | Gross block | | | | | | | | | |
|-----------------------|-----------------------------------|-----------|-----------|--|----------------------------|----------------------|--|--|--|--|
| Intangible assets | Balance as at April 1, 2018 | Additions | Disposals | Effect of foreign currency exchange differences | Borrowing cost capitalised | Other adjustments | Balance as at December 31, 2018 | | | |
| (a) Goodwill | - | - | - | = | - | - | - | | | |
| (b) Computer software | 0.64 | 1 | - | - | - | 1 | 0.64 | | | |
| Total | 0.64 | | - | - | - | | 0.64 | | | |
| Previous year | 0.64 | | | - | - | | 0.64 | | | |

| | | Accumulat | ted depreciation | and impairment | | Net block | |
|-----------------------|-----------------------------------|---|--|----------------------|--|--|------------------------------------|
| Intangible assets | Balance as at April 1, 2018 | Depreciation / amortisation expense for the year/period | Eliminated on disposal of assets | Other adjustments | Balance as at December 31, 2018 | Balance as at December 31, 2018 | Balance as at March 31, 2018 |
| (a) Goodwill | - | - | - | - | - | - | - |
| (b) Computer software | 0.15 | 0.05 | - | - | 0.20 | 0.44 | 0.49 |
| | | | | | | | |
| Total | 0.15 | 0.05 | - | • | 0.20 | 0.44 | 0.49 |
| Previous year | 0.09 | 0.06 | - | - | 0.15 | 0.49 | 0.55 |

Other Intangible Assets as on March 31, 2018

| | | | | Gross block | | | |
|-----------------------|-----------------------------------|-----------|-----------|--|----------------------------|----------------------|------------------------------------|
| Intangible assets | Balance as at April 1, 2017 | Additions | Disposals | Effect of foreign currency exchange differences | Borrowing cost capitalised | Other adjustments | Balance as at March 31, 2018 |
| (a) Goodwill | - | - | - | - | - | - | - |
| (b) Computer software | 0.64 | - | - | - | - | - | 0.64 |
| Total | 0.64 | - | - | - | - | - | 0.64 |
| Previous year | 0.64 | - | - | - | - | - | 0.64 |

| | | Accumulat | ed depreciation | and impairment | | Net l | Net block | |
|-----------------------|-----------------------------------|---|--|----------------------|------------------------------------|------------------------------------|------------------------------------|--|
| Intangible assets | Balance as at April 1, 2017 | Depreciation / amortisation expense for the year | Eliminated on disposal of assets | Other adjustments | Balance as at March 31, 2018 | Balance as at March 31, 2018 | Balance as at March 31, 2017 | |
| (a) Goodwill | - | - | - | = | - | - | - | |
| (b) Computer software | 0.09 | 0.06 | 0.00 | 0.00 | 0.15 | 0.49 | 0.55 | |
| | | | | | | | | |
| Total | 0.09 | 0.06 | 0.00 | 0.00 | 0.15 | 0.49 | 0.55 | |
| Previous year | 0.03 | 0.06 | - | - | 0.09 | 0.55 | 0.61 | |

ANNEXURE 9 - RESTATED STANDALONE SUMMARY STATEMENT OF OTHER INTAGIBLE ASSETS

(Rs. in Millions)

Other Intangible Assets as on March 31, 2017

| | Gross block | | | | | | | | |
|-----------------------|-----------------------------------|-----------|-----------|--|----------------------------|----------------------|------------------------------------|--|--|
| Intangible assets | Balance as at April 1, 2016 | Additions | Disposals | Effect of foreign currency exchange differences | Borrowing cost capitalised | Other adjustments | Balance as at March 31, 2017 | | |
| (a) Goodwill | - | - | - | - | - | - | - | | |
| (b) Computer software | 0.64 | - | - | - | - | - | 0.64 | | |
| Total | 0.64 | - | | - | - | • | 0.64 | | |
| Previous year | - | 0.64 | - | - | - | - | 0.64 | | |

| | | Accumulat | ted depreciation | and impairment | | Net block | |
|-----------------------|-----------------------------------|---|--|----------------------|------------------------------------|------------------------------------|------------------------------------|
| Intangible assets | Balance as at April 1, 2016 | Depreciation / amortisation expense for the year | Eliminated on disposal of assets | Other adjustments | Balance as at March 31, 2017 | Balance as at March 31, 2017 | Balance as at March 31, 2016 |
| (a) Goodwill | - | - | - | - | - | - | - |
| (b) Computer software | 0.03 | 0.06 | - | 0.00 | 0.09 | 0.55 | 0.61 |
| | | | | | | | |
| Total | 0.03 | 0.06 | - | 0.00 | 0.09 | 0.55 | 0.61 |
| Previous year | | | | | | | |

Other Intangible Assets as on March 31, 2016

| | | Gross block | | | | | | | | | |
|-----------------------|-----------------------------------|-------------|-----------|--|----------------------------|----------------------|------------------------------------|--|--|--|--|
| Intangible assets | Balance as at April 1, 2015 | Additions | Disposals | Effect of foreign currency exchange differences | Borrowing cost capitalised | Other adjustments | Balance as at March 31, 2016 | | | | |
| (a) Goodwill | - | - | - | - | - | - | - | | | | |
| (b) Computer software | - | 0.64 | - | - | - | - | 0.64 | | | | |
| | | | | | | | | | | | |
| Total | - | 0.64 | - | - | - | - | 0.64 | | | | |
| Previous year | - | - | - | - | - | - | - | | | | |

| | Accumulated depreciation and impairment | | | | | Net block | |
|-----------------------|---|---|--|----------------------|------------------------------------|------------------------------------|------------------------------------|
| Intangible assets | Balance as at April 1, 2015 | Depreciation / amortisation expense for the year | Eliminated on disposal of assets | Other adjustments | Balance as at 31 March, 2016 | Balance as at March 31, 2016 | Balance as at March 31, 2015 |
| (a) Goodwill | - | - | - | - | - | - | - |
| (b) Computer software | 1 | 0.03 | - | - | 0.03 | 0.61 | - |
| Total | - | 0.03 | - | - | 0.03 | 0.61 | - |
| Previous year | - | - | - | - | - | - | - |

ANNEXURE 8 - RESTATED STANDALONE SUMMARY STATEMENT OF CAPITAL WORK-IN-PROGRESS

(Rs. in Millions)

| | | | | As | at | | |
|---|-------|----------------------|-------------------|-------------------|-------------------|-------------------|-------------------|
| Particulars | | December 31, 2018 | March 31, 2018 | March 31, 2017 | March 31, 2016 | March 31, 2015 | March 31, 2014 |
| Opening balance | | - | 1.43 | 4.38 | 35.76 | 40.35 | 2.00 |
| Additions during the period | | 0.38 | - | 12.24 | 270.74 | 50.91 | 54.44 |
| Less: Capitlalised during period / year | | - | 1.43 | 15.19 | 302.12 | 55.50 | 16.09 |
| | Total | 0.38 | 0.00 | 1.43 | 4.38 | 35.76 | 40.35 |

ANNEXURE 10 - RESTATED STANDALONE SUMMARY STATEMENT OF NON CURRENT INVESTMENTS

(Rs. in Millions)

| | | | As | at | | |
|---|--------------|-----------|-----------|-----------|-----------|--------------|
| Particulars | December 31, | March 31, |
| | 2018 | 2018 | 2017 | 2016 | 2015 | 2014 |
| (i) Investments in Equity Instruments carried at cost | | | | | | |
| b) Associates | | | | | | |
| K.P.R.Industries (India) Limited | | | | | | |
| Previous Years: March, 2018, 1,05,38,600, March, 2017, | | | | | | |
| 1,05,38,600, March, 2016, 1,05,38,600, March, 2015, 1,05,38,600, | | | | | | |
| March 2014, 1,05,38,600 Equity Shares of Rs.10 Each Fully Paid up | - | - | 105.39 | 105.39 | 105.39 | 105.39 |
| V D D Chamicals Limited | | | | | | |
| K.P.R.Chemicals Limited | | | | | | |
| 9,16,400 Equity Shares of Rs. 10 Each in K.P.R.Chemicals Limited | _ | _ | _ | _ | _ | 9.16 |
| (Previous year 9,16,400 shares) | | | | | | <i>y</i> .10 |
| Total(a+b) | 12.60 | 12.60 | 117.99 | 117.99 | 117.99 | 127.15 |
| Less: Provision for diminution in value of investments | - | ı | - | - | - | - |
| Total | 12.60 | 12.60 | 117.99 | 117.99 | 117.99 | 127.15 |

ANNEXURE 11 - RESTATED STANDALONE SUMMARY STATEMENT OF TRADE RECEIVABLES

| | As at | | | | | | | | |
|---|----------------------|-------------------|-------------------|-------------------|-------------------|-------------------|--|--|--|
| Particulars | December 31, 2018 | March 31, 2018 | March 31, 2017 | March 31, 2016 | March 31, 2015 | March 31, 2014 | | | |
| Trade receivables outstanding for a period exceeding six months from the date they were due for payment | | | | | | | | | |
| Secured, considered good | - | - | - | - | - | - | | | |
| Unsecured, considered good | 428.35 | 392.70 | 371.02 | 352.90 | 180.10 | 128.75 | | | |
| Doubtful | 28.17 | 26.28 | 23.77 | 20.86 | 18.15 | 7.32 | | | |
| | 456.52 | 418.98 | 394.79 | 373.76 | 198.25 | 136.07 | | | |
| Less: Provision for doubtful trade receivables | 28.17 | 26.28 | 23.77 | 20.86 | 18.15 | 7.32 | | | |
| | 428.35 | 392.70 | 371.02 | 352.90 | 180.10 | 128.75 | | | |
| Other Trade receivables | | | | | | | | | |
| Secured, considered good | - | - | - | - | - | - | | | |
| Unsecured, considered good | 2,346.72 | 2,291.36 | 2,115.67 | 1,960.17 | 2,500.65 | 2,281.57 | | | |
| | 2,346.72 | 2,291.36 | 2,115.67 | 1,960.17 | 2,500.65 | 2,281.57 | | | |
| Less: Provision for doubtful trade receivables | 2,346.72 | 2,291.36 | 2,115.67 | - 1,960.17 | 2,500.65 | 2,281.57 | | | |
| Tota | 1 2,775.07 | 2,684.07 | 2,486.69 | 2,313.08 | 2,680.75 | 2,410.32 | | | |
| Note: Trade receivables include debts due from: | | | | | | | | | |
| | | | Figure | es as at | | | | | |
| Particulars | December 31, | March 31, | | | |
| | 2018 | 2018 | 2017 | 2016 | 2015 | 2014 | | | |
| Subsidiary Companies | | | | | | | | | |
| Sri Sai Swarupa Seeds Private Limited | - | - | - | 1.51 | 0.51 | - | | | |
| Companies in which any director is a director or member | - | - | - | - | - | - | | | |
| Sri Lakshmi Egg Farming Private Limited | - | (0.98) | (2.12) | 0.81 | 0.66 | 1.10 | | | |
| K.P.R.India Private Limited | - | 0.99 | 0.94 | 0.98 | - | - | | | |
| | - | 0.01 | (1.17) | 3.30 | 1.17 | 1.10 | | | |

ANNEXURE 12 - RESTATED STANDLONE SUMMARY STATEMENT OF LONG TERM LOANS AND ADVANCES

| | | | As | at | | |
|--|----------------------|-------------------|-------------------|-------------------|-------------------|-------------------|
| Particulars | December 31, 2018 | March 31, 2018 | March 31, 2017 | March 31, 2016 | March 31, 2015 | March 31, 2014 |
| (a) Capital advances | | | | | | |
| Unsecured, considered good | 58.25 | 55.61 | 38.39 | - | - | 6.62 |
| Less: Provision for doubtful deposits | 58.25 | 55.61 | 38.39 | - | - | 6.62 |
| 2000 Tromon for deachar adjects | 58.25 | 55.61 | 38.39 | - | _ | 6.62 |
| (b) Security deposits | | | | | | |
| Secured, considered good | | | | | | |
| Deposits with Govt. Authorities & others | 71.31 | 71.42 | 73.47 | 71.97 | 14.48 | 9.16 |
| Incentive due from State Government | - | - | - | - | - | 25.84 |
| Unsecured, considered good | - | - | - | - | - | - |
| Doubtful | - | - | - | - | - | - |
| | 71.31 | 71.42 | 73.47 | 71.97 | 14.48 | 35.00 |
| Less: Provision for doubtful deposits | 71.31 | 71.42 | 73.47 | - 71.97 | 14.48 | 35.00 |
| Tota | 1 129.55 | 127.03 | 111.85 | 71.97 | 14.48 | 41.62 |

ANNEXURE 13 - RESTATED STANDALONE SUMMARY STATEMENT OF INVENTORIES

| | | | | | (Rs. in N | 111110115) |
|--|----------------|-----------|-----------|-----------|-----------|------------|
| | | | As | at | | |
| Particulars | December 31, | March 31, | March 31, | March 31, | March 31, | March 31, |
| | 2018 | 2018 | 2017 | 2016 | 2015 | 2014 |
| (a) Raw materials | 2,471.66 | 2,447.29 | 2,720.83 | 1,993.21 | 1,498.61 | 1,463.52 |
| Goods-in-transit | - | - | - | - | - | - |
| | 2,471.66 | 2,447.29 | 2,720.83 | 1,993.21 | 1,498.61 | 1,463.52 |
| (b) Work-in-progress | 7.17 | 7.80 | 7.71 | 7.94 | 4.59 | 4.56 |
| Goods-in-transit | - | - | - | - | - | - |
| | 7.17 | 7.80 | 7.71 | 7.94 | 4.59 | 4.56 |
| (c) Finished goods (other than those acquired for trading) | 286.31 | 299.08 | 290.09 | 391.01 | 300.04 | 448.73 |
| Goods-in-transit | - | - | - | - | - | - |
| | 286.31 | 299.08 | 290.09 | 391.01 | 300.04 | 448.73 |
| (d) Stock-in-trade (acquired for trading) | 6.47 | 20.56 | 56.03 | 41.43 | 1.43 | 16.42 |
| Goods-in-transit | - | - | - | - | - | - |
| | 6.47 | 20.56 | 56.03 | 41.43 | 1.43 | 16.42 |
| (e) Stores and spares | 18.01 | 19.51 | 23.55 | 40.54 | 23.74 | 30.02 |
| Goods-in-transit | | | | | | |
| | 18.01 | 19.51 | 23.55 | 40.54 | 23.74 | 30.02 |
| (f) Loose tools | | | | | | |
| Goods-in-transit | - | - | - | - | - | - |
| | - | - | _ | - | _ | - |
| (f) Others - Packing Materials | 28.60 | 36.59 | 44.28 | 53.08 | 63.37 | 87.70 |
| Goods-in-transit | _ | - | - | - | - | _ |
| | 28.60 | 36.59 | 44.28 | 53.08 | 63.37 | 87.70 |
| | | | | | | |
| | Total 2,818.23 | 2,830.84 | 3,142.50 | 2,527.21 | 1,891.78 | 2,050.95 |

ANNEXURE 14 - RESTATED STANDALONE SUMMARY STATEMENT OF CASH AND CASH EQUIVALENTS

(Rs. in Millions)

| | | | As | at | | |
|---|--------------|-----------|-----------|-----------|-----------|-----------|
| Particulars | December 31, | March 31, |
| | 2018 | 2018 | 2017 | 2016 | 2015 | 2014 |
| (a) Cash on hand | 2.43 | 4.17 | 4.10 | 3.45 | 3.97 | 1.92 |
| (b) Cheques, drafts on hand | - | - | - | - | - | - |
| (c) Balances with banks | | | | | | |
| (i) In current accounts | 1.46 | 4.17 | 5.59 | 29.87 | 59.91 | 21.52 |
| (iii) In deposit accounts | - | - | - | - | - | - |
| (iv) In earmarked accounts | - | - | - | - | - | - |
| - Balances held as margin money or security against | 127.40 | 137.52 | 148.37 | 152.36 | 119.16 | 152.48 |
| borrowings, guarantees and other commitments | | | | | | |
| Tota | 1 131.30 | 145.86 | 158.06 | 185.68 | 183.04 | 175.92 |

${\bf ANNEXURE~15-RESTATED~STANDALONE~SUMMARY~STATEMENT~OF~SHORT~TERM~LOANS~AND~ADVANCES}$

(Rs. in Millions)

| | | | As | at | | |
|---|--------------|-----------|-----------|-----------|-----------|-----------|
| Particulars | December 31, | March 31, |
| | 2018 | 2018 | 2017 | 2016 | 2015 | 2014 |
| (a) Loans and advances to related parties | | | | | | |
| Secured, considered good | - | - | - | - | - | - |
| Unsecured, considered good | 57.36 | 37.77 | 36.56 | 37.23 | 70.09 | 49.08 |
| Doubtful | - | - | - | - | - | - |
| | 57.36 | 37.77 | 36.56 | 37.23 | 70.09 | 49.08 |
| Less: Provision for doubtful loans and advances | - | - | - | - | - | - |
| | 57.36 | 37.77 | 36.56 | 37.23 | 70.09 | 49.08 |
| (b) Loans and advances to employees, Others | | | | | | |
| Secured, considered good | - | - | - | - | - | - |
| Unsecured, considered good | 0.80 | 3.24 | 9.91 | 6.51 | 13.26 | 11.25 |
| Doubtful | - | - | - | - | - | - |
| | 0.80 | 3.24 | 9.91 | 6.51 | 13.26 | 11.25 |
| Less: Provision for doubtful loans and advances | - | - | - | - | - | - |
| | 0.80 | 3.24 | 9.91 | 6.51 | 13.26 | 11.25 |
| (c) Prepaid expenses - Unsecured, considered good | 0.45 | 1.18 | 1.05 | 2.06 | 2.07 | 1.54 |
| (d) Balances with government authorities | | | | | | |
| Unsecured, considered good | | | | | | |
| (i) VAT credit receivable | 2.55 | 5.05 | 4.85 | 11.69 | 15.53 | 12.53 |
| (ii) Service Tax credit receivable | - | - | - | - | - | - |
| (iii)Adv Tax inc. Mat credit receivable | 79.80 | 39.69 | 10.96 | 63.42 | 89.30 | 26.38 |
| | 82.35 | 44.74 | 15.80 | 75.11 | 104.83 | 38.91 |
| (e) Others (specify nature) | | | | | | |
| Secured, considered good | - | - | - | - | - | - |
| Unsecured, considered good | - | - | - | - | - | - |
| Advances for Supplies | 4.84 | 46.55 | 42.92 | 170.68 | 9.37 | 23.33 |
| Doubtful | - | - | - | - | - | - |
| | 4.84 | 46.55 | 42.92 | 170.68 | 9.37 | 23.33 |
| Less: Provision for other doubtful loans and advances | - | - | - | - | - | - |
| | 4.84 | 46.55 | 42.92 | 170.68 | 9.37 | 23.33 |
| Tr | otal 145.80 | 133.48 | 106.24 | 291.58 | 199.62 | 124.10 |

ANNEXURE 16 - RESTATED STANDALONE SUMMARY STATEMENT OF OTHER CURRENT ASSETS

| | | | As | at | | |
|----------------------------------|--------------|-------|-----------|-----------|-----------|-----------|
| Particulars | December 31, | , | March 31, | March 31, | March 31, | March 31, |
| | 2018 | 2018 | 2017 | 2016 | 2015 | 2014 |
| (a) Accruals | | | | | | |
| (i) Interest accrued on deposits | - | - | 2.09 | 5.02 | 6.42 | 2.73 |
| | - | - | 2.09 | 5.02 | 6.42 | 2.73 |
| (b) Others | | | | | | |
| (i) IPO Deffered Expenses | | | | | - | - |
| Opening Balance | 25.04 | 20.52 | 25.65 | - | - | - |
| Less:Written off during the year | 3.85 | 5.13 | 5.13 | - | - | - |
| | 21.19 | 15.39 | 20.52 | - | - | - |
| Add: Additions during the year | 12.52 | 9.65 | - | 21.94 | - | - |
| | 33.71 | 25.04 | 20.52 | 21.94 | - | - |
| 7 | otal 33.71 | 25.04 | 22.62 | 26.96 | 6.42 | 2.73 |

ANNEXURE 17 - RESTATED STANDALONE SUMMARY STATEMENT OF EQUITY SHARE CAPITAL

| Particulars | Decen | s at iber 31,)18 | | s at 31, 2018 | | s at 31, 2017 | | at 31, 2016 | | at 31, 2015 | | at 31, 2014 |
|--|------------------|-------------------------|------------------|------------------|------------------|------------------|------------------|----------------|------------------|----------------|------------------|----------------|
| | No. of Shares | Amount Rs | No. of Shares | Amount Rs | No. of Shares | Amount Rs | No. of Shares | Amount Rs | No. of Shares | Amount Rs | No. of Shares | Amount Rs |
| Authorised Equity shares of Rs 10/- each Issued, Subscribed and Paidup | 125.00 | 1,250.00 | 125.00 | 1,250.00 | 125.00 | 1,250.00 | 125.00 | 1,250.00 | 90.00 | 900.00 | 90.00 | 900.00 |
| Equity shares of Rs 10/- each | 85.46 | 854.64 | 85.46 | 854.64 | 85.46 | 854.64 | 85.46 | 854.64 | 85.46 | 854.64 | 85.46 | 854.64 |

| (a) Reconciliation of the shares and amount outstanding at the beginning and at the end of the year | Decen | s at aber 31, 018 | | s at 31, 2018 | | s at 31, 2017 | As March 3 | | As March 3 | | As March 3 | |
|---|-------|-------------------------|-------|------------------|-------|------------------|---------------|--------|---------------|--------|---------------|--------|
| Equity shares | Nos. | Amount | Nos. | Amount | Nos. | Amount | Nos. | Amount | Nos. | Amount | Nos. | Amount |
| At the beginning of the year | 85.46 | 854.64 | 85.46 | 854.64 | 85.46 | 854.64 | 85.46 | 854.64 | 85.46 | 854.64 | 85.46 | 854.64 |
| Issued during the year | - | - | - | - | - | - | - | - | - | - | - | - |
| Outstanding, at the end of the year | 85.46 | 85.46 | 85.46 | 854.64 | 85.46 | 854.64 | 85.46 | 854.64 | 85.46 | 854.64 | 85.46 | 854.64 |

(b) Terms/ rights attached to equity shares

The Company has only one class of equity shares having par value of Rs.10/- per share. Each share holder of equity shares is entitled to one

| The company has only one class of equity shares hav | B F | | - o. p | | | 1 | ., | | | | | |
|--|-------|-------------------------|--------|------------------|-------|------------------|---------------|-----------|---------------|----------------|-------|----------------|
| (c) Details of shareholders holding more than 5% shares in the Company | Decen | s at aber 31, 018 | | s at 31, 2018 | | s at 31, 2017 | As March 3 | | As March 3 | at 31, 2015 | | at 31, 2014 |
| | No's | % holding | No's | % holding | No's | % holding | No's | % holding | No's | % holding | No's | % holding |
| Equity shares | | | | | | | | | | | | |
| Cresco Technology LLP | 16.20 | 18.96% | 16.20 | 18.96% | 16.20 | 18.96% | 16.20 | 18.96% | 16.20 | 18.96% | 16.20 | 18.96% |
| Vijaya Lakshmi Karri | 5.69 | 6.65% | 5.69 | 6.65% | 5.69 | 6.65% | 2.85 | 3.34% | 2.85 | 3.34% | 2.85 | 3.34% |
| Vinodha Bala Kovvuri | 4.45 | 5.21% | 4.45 | 5.21% | 4.45 | 5.21% | 3.07 | 3.59% | 3.07 | 3.59% | 3.07 | 3.59% |
| Satyanarayana Reddy Kovvuri, S/o. Kovvuri Papa Reddy | 4.44 | 5.20% | 4.44 | 5.20% | 4.44 | 5.20% | 3.60 | 4.21% | 3.60 | 4.21% | 3.60 | 4.21% |

As per records of the Company, including its register of shareholders/ members and other declarations received from shareholders regarding

| ANNEXURE 18 - RESTATED STANDALONE SUMMARY STATEMENT OF OTHER EQUITY | Y | | | | (Rs. in I | Millions) |
|---|-------------------|-------------------|-------------------|-------------------|-------------------|-------------------|
| | | 1 | As | at | 1 | 1 |
| Particulars | December 31, 2018 | March 31, 2018 | March 31, 2017 | March 31, 2016 | March 31, 2015 | March 31, 2014 |
| a) Share Application Money | | | | | | |
| Opening Balance | - | - | - | - | - | - |
| Equity Allotment current year | - | - | - | - | - | - |
| Closing Balance | - | - | | - | - | - |
| b) Capital Reserve - Investment subsidy | | | | | | |
| Opening Balance | 7.35 | 7.35 | 7.35 | 7.35 | 2.97 | 2.97 |
| Transferred in the current year | - | - | - | - | 4.38 | - |
| Closing Balance | 7.35 | 7.35 | 7.35 | 7.35 | 7.35 | 2.97 |
| c) Securities Premium Reserve | | | | | | |
| Opening Balance | - | - | - | - | - | 173.76 |
| Transferred in the current year | - | - | - | - | - | - |
| written back in the current year | - | - | - | - | - | 173.76 |
| Closing Balance | - | - | - | - | - | - |
| d) General Reserve | | | | | | |
| Opening Balance | 29.16 | 29.16 | 29.16 | 29.16 | 29.16 | 3.00 |
| Transferred in the current year | - | - | - | - | - | 26.16 |
| written back in the current year | - | - | - | - | - | - |
| Closing Balance | 29.16 | 29.16 | 29.16 | 29.16 | 29.16 | 29.16 |
| e) Surplus/(deficit) in Statement of Profit and Loss | | | | | | |
| Opening Balance | 1,289.35 | 1,006.79 | 789.22 | 606.03 | 387.15 | 707.36 |
| Add: Net Profit / (Loss) after tax from Statement of Profit & Loss | 265.81 | 282.56 | 217.57 | 234.62 | 270.31 | 269.04 |
| Amount available for appropriations | 1,555.16 | 1,289.35 | 1,006.79 | 840.65 | 657.46 | 976.40 |
| Appropriations: | | | | | | |
| Utilised for issue of Bonus Shares | - | - | - | - | - | (538.44) |
| Transferred to Reserves | - | - | - | - | - | (26.16) |
| Proposed Equity Dividends | - | - | - | (42.73) | (42.73) | (21.07) |
| Tax on Proposed Equity Dividends | - | - | - | (8.70) | (8.70) | (3.58) |
| Closing Balance | 1,555.16 | 1,289.35 | 1,006.79 | 789.22 | 606.03 | 387.15 |
| d) Other Comprehensive income | | | | | | |
| Other Comprehensive income | - | - | - | - | _ | - |
| Closing Balance | - | - | - | - | - | - |
| Total (a+b+c+d+e+f) | 1,591.67 | 1,325.85 | 1,043.29 | 825.73 | 642.54 | 419.2 |

ANNEXURE 19 - RESTATED STANDALONE SUMMARY STATEMENT OF LONG TERM BORROWINGS

(Rs. in Millions)

| | | | As | at | | |
|---|----------------------|-------------------|-------------------|-------------------|-------------------|-------------------|
| Particulars | December 31, 2018 | March 31, 2018 | March 31, 2017 | March 31, 2016 | March 31, 2015 | March 31, 2014 |
| (a) Term loans (From banks) | | | | | | |
| Secured | 547.22 | 738.40 | 460.23 | 612.61 | 682.08 | 396.11 |
| Unsecured | | | | | | |
| | 547.22 | 738.40 | 460.23 | 612.61 | 682.08 | 396.11 |
| (b) From other parties (Financial Institution) | | | | | | |
| Secured | - | - | - | - | 100.00 | 100.00 |
| Unsecured | - | - | - | - | - | - |
| | - | - | - | - | 100.00 | 100.00 |
| (c) Loans and advances from related parties | | | | | | |
| Secured | - | - | - | - | - | - |
| Unsecured | 11.96 | - | - | - | 250.00 | 405.76 |
| | 11.96 | - | - | - | 250.00 | 405.76 |
| (b) Long-term maturities of finance lease obligations | | | | | | |
| Secured | - | - | 0.09 | 2.86 | 4.87 | 4.16 |
| Unsecured | - | - | - | - | - | - |
| | - | - | 0.09 | 2.86 | 4.87 | 4.16 |
| (c) Other loans and advances | | | | | | |
| Secured | | | | | | |
| Unsecured - Inter Corporate | 57.53 | 65.04 | 60.40 | 56.58 | 56.27 | 534.44 |
| | 57.53 | 65.04 | 60.40 | 56.58 | 56.27 | 534.44 |
| Tota | 616.71 | 803.44 | 520.72 | 672.05 | 1,093.23 | 1,440.47 |

ANNEXURE 20 - RESTATED STANDALONE SUMMARY STATEMENT OF TRADE PAYABLES

(Rs. in Millions)

| | | As at | | | | | | | | |
|--|----------------------|-------------------|-------------------|-------------------|-------------------|-------------------|----------|--|--|--|
| Particulars | December 31, 2018 | March 31, 2018 | March 31, 2017 | March 31, 2016 | March 31, 2015 | March 31, 2014 | | | | |
| Trade payables: Short term | | | | | | | | | | |
| Acceptances | | | | | | | | | | |
| Due to Small, Medium & Micro Enterprises | | 13.44 | 15.87 | 17.16 | 16.86 | - | - | | | |
| Other than Acceptances | | 1,830.58 | 1,815.45 | 2,719.24 | 2,019.00 | 1,398.03 | 1,530.24 | | | |
| | Total | 1,844.01 | 1,831.32 | 2,736.41 | 2,035.86 | 1,398.03 | 1,530.24 | | | |

ANNEXURE 21 - RESTATED STANDALONE SUMMARY STATEMENT OF PROVISIONS

| | | | As | at | | |
|--|----------------------|-------------------|-------------------|-------------------|-------------------|-------------------|
| Particulars | December 31, 2018 | March 31, 2018 | March 31, 2017 | March 31, 2016 | March 31, 2015 | March 31, 2014 |
| (a) Provision for employee benefits: | | | | | | |
| (i) Provision for gratuity (net) | 14.41 | 12.89 | 11.95 | 9.04 | 5.39 | 2.79 |
| (ii) Provision for other employee benefits (leave) | 2.05 | 1.47 | 1.63 | 2.41 | 1.42 | 0.00 |
| | 16.46 | 14.35 | 13.58 | 11.45 | 6.81 | 2.79 |
| | | | | | | |
| Total | 16.46 | 14.35 | 13.58 | 11.45 | 6.81 | 2.79 |

Restated Standalone Statement of Principal Terms and Conditions of Long Term Borrowings

| Name of the Bank/ Sanctioned Amount | Rate of Interest as per sanction Order | Rate of Interest at present | Disclosed Under long- term borrowings (Rs. in Millions) | Disclosed under other Current liabilities (Rs. in Millions) | Repayment Schedule of Loans | Securities offered |
|---|---|-----------------------------------|---|--|---|---|
| Andhra Bank -Rayavaram Sanctioned Amount Rs.550.00 | BMPLR+0.2 5% | MCLR + 2.80%+ TP (0.50%) | 8.99 | - | Repayable in 28 quarterly instalments commencing from January, 2012 | Extension of EM on immovable properties and extension of fixed block of the Company both existing and future. Corporate guarantee by Cresco Technology LLP and personal guarantees of Kovvuri Papa Reddy; Karri VenkataMukunda Reddy and KovvuriRajasekhar Reddy and guarantee of owners of collateral securities who offered their properties as securities for the loans. Please refer to Note 1 for collateral securities. |

| Name of the Bank/ Sanctioned Amount | Rate of Interest as per sanction Order | Rate of Interest at present | Disclosed Under long- term borrowings (Rs. in Millions) | Disclosed under other Current liabilities (Rs. in Millions) | Repayment Schedule of Loans | | Securities offered |
|--|---|-----------------------------------|---|--|--|----------|--|
| Andhra Bank -Rayavaram Sanctioned Amount Rs.500.00 | BR+4.25%+0 .25% | MCLR + 2.80%+ TP (0.50%) | 28.27 | 75.00 | Repayable in 20 equal quarterly instalments commencing from first date of disbursement viz October, 2014 | | fixed block of the Company both existing and future. Corporate guarantee by Cresco Technology LLP and personal guarantees of Kovvuri Papa Reddy; Karri Venkata Mukunda Reddy and Kovvuri Rajasekhar Reddy and guarantee of owners of collateral securities who offered their properties as securities for the loans. Please refer to Note 1 for collateral securities. |
| | | | | | | A | Please refer Note 2 for collateral securities obtained exclusively for corporate loan |
| Andhra Bank -Rayavaram Sanctioned Amount Rs.65.00 | BR+2%+TP(0.50%) | MCLR + 2.80%+ TP (0.50%) | 24.22 | 9.29 | Repayable in 28 quarterly instalments commencing from April 2015. | A A A A | Hypothecation of the assets created out of the project finance Hypothecation of plant and machinery, mortgage of factory constructed/ to be constructed with Andhra Bank finance Personal guarantees of Kovvuri Papa Reddy, Karri Venkata Mukunda Reddy and KovvuriRajasekhar Reddy and corporate guarantee of Cresco Technology LLP and guarantee of owners of collateral securities who offered their properties as security for the loans. Please refer to Note 1 for collateral securities. |

| Name of the Bank/ Sanctioned Amount | Rate of Interest as per sanction Order | Rate of Interest at present | Disclosed Under long- term borrowings (Rs. in Millions) | Disclosed under other Current liabilities (Rs. in Millions) | Repayment Schedule of Loans | Securities offered |
|---|---|-----------------------------------|---|--|--|--|
| Andhra Bank -Rayavaram Sanctioned Amount Rs. 80.00 | BR+2%+TP(0.50%) | MCLR + 2.80%+ TP (0.50%) | 4.61 | 15.99 | Repayable in 20 quarterly instalments commencing from January 2015. | Hypothecation of the assets created out of the project finance Hypothecation of plant and machinery, mortgage of factory constructed/ to be constructed with Andhra Bank finance Personal guarantees of Kovvuri Papa Reddy, Karri VenkataMukunda Reddy and KovvuriRajasekhar Reddy and corporate guarantee of Cresco Technology LLP and guarantee of owners of collateral securities who offered their properties as security for the loans. |
| Andhra Bank -Rayavaram Sanctioned Amount Rs.66.00 | BR+2%+TP(0.50%) | MCLR + 2.80%+ TP (0.50%) | 20.74 | 13.20 | Repayable in 60 monthly instalments commencing from April, 2016 | Please refer to Note 1 for collateral securities. Primary security charge created on the asset created out of the loan. Hypothecation of plant and machinery, mortgage of factory buildings constructed/ to be constructed with the bank's finance. extension of charge on fixed block of the Company (present and future. Personal guarantees of Kovvuri Papa Reddy, Karri VenkataMukunda Reddy and KovvuriRajasekhar Reddy and corporate guarantee of Cresco Technology LLP and guarantee of owners of collateral securities who offered their properties as security for the loans. Please refer to Note 1 for collateral securities. |

| Name of the Bank/ Sanctioned Amount | Rate of Interest as per sanction Order | Rate of Interest at present | Disclosed Under long- term borrowings (Rs. in Millions) | Disclosed under other Current liabilities (Rs. in Millions) | Repayment Schedule of Loans | | ➤ Securities offered |
|---|---|-----------------------------------|---|--|--|-----|---|
| Andhra Bank -Rayavaram Sanctioned Amount Rs.160.00 | BR+2%+TP(0.50%) | MCLR + 2.80%+ TP (0.50%) | 69.09 | 26.67 | Repayable in 24 quarterly instalments commencing from April, 2016 | > | Primary security charge created on the asset created out of the loan Hypothecation of plant and machinery, mortgage of factory buildings constructed/ to be constructed with the bank's finance. extension of charge on fixed block of the Company (present and future). Personal guarantees of Kovvuri Papa Reddy, Karri VenkataMukunda Reddy and KovvuriRajasekhar Reddy and corporate guarantee of Cresco Technology LLP and guarantee of owners of collateral securities who offered their properties as security for the loans. Please refer to Note 1 for collateral securities. |
| Andhra Bank -Rayavaram Sanctioned Amount Rs.750.00 | MCLR+2.05 %)+TP(0.25 %) | MCLR + 2.80%+ TP (0.50%) | 391.30 | 150.00 | Repayable in 20 quarterly instalments commencing from first date of disbursement vizJune 2017 | A A | Extension of EM on immovable properties and extension of fixed block of the Company both existing and future. Corporate guarantee by Cresco Technology LLP and personal guarantees of Kovvuri Papa Reddy; Karri VenkataMukunda Reddy and KovvuriRajasekhar Reddy and gurantee of owners of collateral securities who offered their properties as securities for the loans. |
| Total | | | 547.22 | 290.15 | | | |

Security details of the above mentioned loans:

Note 1:

- 1. Extent of Ac.6.39 Cts in RS No.308/J in the name of Mr. Karri Venkata Mukunda Reddy.
- 2. extent of Ac.4.50 Cts in RS No.308/J in the name of Sri Kovvuri Satyanarayana Reddy S/o. Veera Raghava Reddy
- 3. Extent of Ac.1.14 Cts in RS No.308/J in the name of Mr. Kovvuri Satyanarayana Reddy
- 4. Site with poultry sheds in R.S. no. 308-J area of 1.00 Ac at Marrabbhihali, Hospet Road, Hagaribommanahalli tq., Bellari District belonging to Mrs. G Sarada;
- 5. Site with poultry sheds and cages in R.S. no. 308-J area of 1.00 Ac at Marrabbhihali, Hospet Road, Hagaribommanahalli tq., Bellari District, belonging to Mrs. G Sarada
- 6. Site with poultry sheds and cages in R.S. no. 308-J area of 1.74 Ac at Marabbihalli, Hagaribommanahalli belonging to Mrs. G.Sarada;
- 7. Site with 5 layer sheds and cages, grower sheds and cages in S.No.308H, 308I and 309B area of AC 13.19 at Marrabbihalli of Sri K Rajasekhar Reddy;
- 8. Site with 5 layer sheds and cages, grower sheds and cages in S.No.308H, I, L and M area of AC 12.81 at Marrabbihalli Hospet Road, Hagaribommanahalli tq, Bellary Dist. of Sri Laxmi Poultry Complex Private Limited:
- 9. One Layer Shed along with other super structures in S. No. 308J of Marabbihalli Hospet Road, Hagaribommanahalli tq, Bellary dist. belonging to N. Venkata Reddy in Ac. 1.50 cts;
- 10. One Layer Shed along with other super structures in S. No. 308J/1 of Marabbihalli Hospet Road, Hagaribommanahalli tq., Bellary dist. belonging to K Satyanarayana Reddy in Ac. 1.50 cts;
- 11. One Layer Shed along with other super structures in S. No. 308J of Marabbihalli Hospet Road, Hagaribommanahalli tq., Bellary dist. belonging to N Sesha Ratnam not transferred in the name of Mrs. G Sarada in Ac. 1.50 cts;
- 12. One Layer Shed along with other super structures in S. No. 308J of Marabbihalli Hospet Road, Hagaribommanahalli tq., Bellary dist. belonging to Smt. G. Sarada in Ac. 1.50 cts;
- 13. Site with 2 grower sheds and layer cages at Marabbihalli, Hagaribommanahalli in R.S. No. 66D area of 0.44 Ac belonging to M. Aruna Devi;
- 14. Site with Poultry broomer sheds and brooder cages in R.S. no. 66D area of 0.88 Ac at Marabbihalli, Hagaribommanahalli belonging to Mrs. G Sarada;
- 15. Site with brooder, grower sheds and cages and feed mill in R.S. No. 66/DA area of 2.00 Ac at Marrabbihalli Hagaribommanahalli Bellary District belonging to K. Manga;
- 16. OneBrooder and one grower sheds along with supervisor quarters and brooder cages along with other super structures constructed in S. No.66 C/3 and C4 extent Ac.4.41 cts belonging to Sri Lakshmi Poultry Complex Private Limited;
- 17. Brooder and grower sheds along with super structures constructed in S.No.66 C/3b extent Ac.1.29 cts Marabbihal Hagaribommanahalli Bellary Dist., belonging to Kovvuri Satyanarayana Reddy S/o Veera Raghava Reddy Kovvuri;
- 18. Machinery belonging to Sri Laxmi Poultry Complex Private Limited, erected/constructed in the godown at Marabbihal Hagaribommanahalli, Bellary Dist in S. No. 307/1K and measuring Ac 1.50 cents;
- 19. Equitable mortgage of vacant site of Ac 2.34 cts (1.50+0.84) in S. No. 307/1 and 307/2 of Marabbihalli, Karnataka and 2 feed godowns constructed thereon belonging to Kovvuri Satyanarayana Reddy S/o. Veera Raghava Reddy Kovvuri;
- 20. Site with godown in RS No. 307 K Ac. 2.00 cents at Marabbihalli, Hagaribommanahalli belonging to Mrs. G. Sarada;
- 21. EMD of newly constructed layer sheds /grower sheds/ chick sheds in Ac 9.71 cts in RS No.732/A, 733/1, 731/A, 731/E and 731/D situated at Katyayanimandi Village, Kadlubal Gram Panchayat, H B Halli tq, Bellary belonging to M/s. Sri Lakshmi Poultry Complex
- 22. Site in R.S. No 308 N area Ac 2-47 cts at Marabbihalli Village, Hagarobommanahalli with 2 layer sheds along with Lager cages and other super structures belonging to G. Sarada;
- 23. Site in R.S. No 309 A area Ac 4-18 cts at Marabbihalli Village, Hagarobommanahalli alongwith layer sheds, cages and other super structures belonging to K.V. Mukunda Reddy;
- 24. Site in R.S. No 311 A area Ac 1-89 cts at Marabbihalli Village, Hagaribommanahalli with grower shed, cages and other belonging to K.V. Mukunda Reddy;
- 25. Site in R.S. No 308 O, Hissa A, area Ac 4-65 cts at Marabbihalli Village, Hagaribommanahalli belonging to G. Sarada;

- 26. Site in R.S. No: 310 area Ac 3-20 cts with layer sheds and cages alongwith other super structures at Marabbihalli Village, Hagaribommanahalli taluq, bellary dist belonging to K.V. Mukunda Reddy;
- 27. Equitable mortgage of Firm land and building situated in R.S. No: 18/2 and 18/3 with D. No. 4-140/3A, 4-141/3at Pandalapaka Village belonging to Sri Sai Laxmi Poultry Feed;
- 28. Equitable mortgage of site with five poultry sheds with machinery area 4.4 ¾ Ac in R.S. No: 276/1 at Someswaram to Rajanagaram Road, Veerampalem Pakulu Road, G. Dontamaru, Rangampet Mandal, Andhra Pradesh belonging to Sri Sai Laxmi Poultry Complex((08.03.17 by Grandhi Associates);
- 29. Site of 2710.40 sq. yards in s.no.17/8,17/9 at Door No. 4-140/3B, Near MPP school, opposite to Church, Someswaram to Rajanagaram Road, at Pandalapaka Village, Biccavilu Mandal and commercial godown constructed thereon belonging to Sri Sai Lakshmi Agros Division, proprietor K. Venkata Mukunda Reddy;
- 30. Site of 5022.10 sq. yards in S.No.18/1 at Pandalapaka and commercial godown constructed thereon belonging to Sai Lakshmi Agros Division, proprietor K. Satyanarayana Reddy;

Additional Security

- 31. Industrial land 108/4, 108/5, 109/2, 109/1, 7,4,5,9 109/11, 12 and 13, 110/5, Halavarthi, Koppal, Karnataka, Ac 17.45 belonging to the Company;
- 32. Agricultural land to the extent of Ac 7.775 situated at Block No. 39/1, Venkatapur village, Garag Hobli, Dharwad, Karnataka belonging to K.V. Mukunda Reddy;
- 33. Agricultural land to the extent of Ac 7.70 situated at Block No. 39/2, Venkatapur village, Garag Hobli, Dharwad, Karnataka belonging to K. Satyanarayana Reddy s/o K. Papa Reddy;
- 34. Agricultural land of Ac 5.90 situated at block no. 38/2 (part), Venkatapur village, Garag Hobli, Dharwad, Karnataka belonging to M.S.R. Prasad;
- 35. Agricultural land of Ac 3.175 situated at block no. 38/2B (part), Venkatapur village, Garag Hobli, Dharwad, Karnataka belonging to G.V. Subba Reddy;
- 36. Agricultural land of Ac 2.75 situated at block no. 38/2B, Venkatapur village, Garag Hobli, Dharwad, Karnataka belonging to K. Bhulok Reddy;
- 37. Agricultural land of Ac 0.875 situated at S. No. 40 (part), Venkatapur village, Garag Hobli, Dharwad, belonging to K. Bhulok Reddy;
- 38. Agricultural land of Ac 11.01 ³/₄ situated at S. No. 22/3, 22/2, 20/3, 19/2, 19/4, 20/2, 10/4, 20/3, 20/2, 10/9, 10/3 and 10/4 belonging to the Company;
- 39. Agricultural land of Ac 38.83 situated at 104, 105 situated near Chatnay Poultry and Dev cotton Products, Nallamilli Road, Balabhadrapuram, at Biccavole Mandal, Andhra Pradesh belonging to the Company;

Fixed Assets

- 40. Factory land, Ac. 31.945, bearing R. S. No. 24/1, 28/1, 23/1,2, 21/2,3, 30/1, 23/3, located at Biccavolu belonging to the Company and factory building and godowns constructed thereon
- 41. Factory land 15681.60 sq. yards bearing R.S. No. 248/4, 248/B-3, 248/B-2, D.No.9-4, located at Balabhadrapuram, Biccavolu Mandal belonging to the Company and factory building and godowns constructed thereon;
- 42. Factory land and building extent of Ac.11.02 at Koppal plant, Karnataka;
- 43. WDV of plant and machinery and other fixed assets;

Note 2:

- 1. Agricultural land in an extent of Ac. 9.52 ½ cts in R.S. No. 297/2, 297/1 situated at Kunikeri Village, Koppal, Karnataka Mr. K. Satyanarayana Reddy S/o Mr. K. V. Mukunda Reddy;
- 2. Agricultural land to an extent of Ac. 1.40 cts in R.S. No. 110/8, 110/10 situated at Kunikeri Village, Koppal taluka and District, Karnataka belonging to Mr. K. Satyanarayana Reddy s/o Mr. K.V. Mukunda Reddy;
- 3. Agricultural land to an extent of Ac. 3.27 ½ cts in R.S. No. 110/6, 110/7 situated at Kunikeri Village, Koppal, Karnataka belonging to Mr. K. Bhuloka Reddy;
- 4. Industrial land to total extent of Ac. 18.82 ½ cts in R.S. No. 32/1, 19/2, 3, 4, 28/5, 6, 7, 8, 29/1, 3, 5, 31/1, 32/1, 34/2, 38/1, situated in Biccavolu, belonging to K.P.R. Chemicals Limited.

ANNEXURE 22 - RESTATED STANDALONE SUMMARY STATEMENT OF DEFERRED TAX LIABILITY (NET)

(Rs. in Millions)

| | | | As | at | | |
|--|----------------------|-------------------|-------------------|-------------------|-------------------|-------------------|
| Particulars | December 31, 2018 | March 31, 2018 | March 31, 2017 | March 31, 2016 | March 31, 2015 | March 31, 2014 |
| Deferred tax (liability) / asset | | | | | | |
| Tax effect of items constituting deferred tax liability | | | | | | |
| On difference between book balance and tax balance of | 390.92 | 382.43 | 335.00 | 339.43 | 311.71 | 280.38 |
| fixed assets | | | | | | |
| Others | - | - | - | - | - | - |
| Tax effect of items constituting deferred tax liability | 390.92 | 382.43 | 335.00 | 339.43 | 311.71 | 280.38 |
| Tax effect of items constituting deferred tax assets Provision for compensated absences, gratuity and other | | | | | | |
| employee benefits | | | | | | |
| Leave encashment | 6.48 | 4.70 | 2.34 | 1.05 | 0.58 | 0.00 |
| Gratuity | 5.59 | 5.00 | 4.21 | 2.76 | 1.25 | 0.27 |
| Bonus | 10.72 | 8.58 | 5.15 | 2.28 | 0.83 | 0.10 |
| Provision for doubtful debts / advances | 9.20 | 8.58 | 7.75 | 7.11 | 6.17 | 2.49 |
| Tax effect of items constituting deferred tax assets | 31.99 | 26.86 | 19.44 | 13.19 | 8.83 | 2.86 |
| Net deferred tax (liability) / asset | 358.93 | 355.58 | 315.56 | 326.24 | 302.88 | 277.52 |

ANNEXURE 23 - RESTATED STANDALONE SUMMARY STATEMENT OF SHORT TERM BORROWINGS

| | | | | As | at | | |
|---|-------|-------------------|-------------------|-------------------|-------------------|-------------------|-------------------|
| Particulars | | ember 31, 2018 | March 31, 2018 | March 31, 2017 | March 31, 2016 | March 31, 2015 | March 31, 2014 |
| (a) Loans repayable on demand | | | | | | | |
| From banks | | | | | | | |
| Secured | | 2,263.87 | 2,437.95 | 2,612.30 | 2,203.11 | 1,982.82 | 2,050.86 |
| Unsecured | | | | | | | |
| | | 2,263.87 | 2,437.95 | 2,612.30 | 2,203.11 | 1,982.82 | 2,050.86 |
| (b) Loans and advances from related parties | | | | | | | |
| Secured | | | | | | | |
| Unsecured | | - | - | 19.00 | 132.35 | 132.62 | - |
| | | - | - | 19.00 | 132.35 | 132.62 | - |
| (c) Other loans and advances (specify nature) | | | | | | | |
| Secured | | - | - | - | - | - | - |
| Unsecured - Buyers credit | | - | - | - | 172.69 | 252.79 | - |
| | | - | - | - | 172.69 | 252.79 | - |
| | Total | 2,263.87 | 2,437.95 | 2,631.30 | 2,508.15 | 2,368.23 | 2,050.86 |

Restated Standalone Statement of Principal Terms and Conditions of Short Term Borrowings

| Name of the Bank/ | Outstanding as | Rate of | Repayment | Securities offe | ered | Prepayments |
|-----------------------|----------------|--------------|-------------|---|-----------------|-------------|
| Financial Institution | at 31.12.2018 | interest p.a | Schedule of | | | clauses |
| | (Rs. in | (%) | Loans | | | |
| | Millions) | | | | | |
| Andhra Bank – | 2,263.87 | MCLR + | Repayable | Current Assets of t | the Company | Nil |
| Rayavaram | | 2.80% | on Demand | (both existing and f | future) such as | |
| | | | | raw materials, world | k in progress, | |
| | | | | finished goods an | d receivables | |
| | | | | etc., | | |
| | | | | | | |
| | | | | Corporate guarante | e by Cresco | |
| | | | | Technology LLP | and personal | |
| | | | | guarantees of K | Lovvuri Papa | |
| | | | | Reddy; Karri Venl | kata Mukunda | |
| | | | | Reddy and Kovvu | ri Rajasekhar | |
| | | | | Reddy and guarante | e of owners of | |
| | | | | collateral securities | who offered | |
| | | | | their properties as | securities for | |
| | | | | the loans. | | |
| | | | | | | |
| | | | | Please refer to Note | 1 for | |
| | | | | collateral securities. | | _ |

Security details of the above mentioned loans:

Note 1:

- 1. Extent of Ac.6.39 Cts in RS No.308/J in the name of Mr. Karri Venkata Mukunda Reddy.
- 2. extent of Ac.4.50 Cts in RS No.308/J in the name of Sri Kovvuri Satyanarayana Reddy S/o. Veera Raghava Reddy
- 3. Extent of Ac.1.14 Cts in RS No.308/J in the name of Mr. Kovvuri Satyanarayana Reddy
- 4. Site with poultry sheds in R.S. no. 308-J area of 1.00 Ac at Marrabbhihali, Hospet Road, Hagaribommanahalli tq., Bellari District belonging to Mrs. G Sarada;
- 5. Site with poultry sheds and cages in R.S. no. 308-J area of 1.00 Ac at Marrabbhihali, Hospet Road, Hagaribommanahalli tq., Bellari District, belonging to Mrs. G Sarada
- 6. Site with poultry sheds and cages in R.S. no. 308-J area of 1.74 Ac at Marabbihalli, Hagaribommanahalli belonging to Mrs. G.Sarada;
- 7. Site with 5 layer sheds and cages, grower sheds and cages in S.No.308H, 308I and 309B area of AC 13.19 at Marrabbihalli of Sri K Rajasekhar Reddy;
- 8. Site with 5 layer sheds and cages, grower sheds and cages in S.No.308H, I, L and M area of AC 12.81 at Marrabbihalli Hospet Road, Hagaribommanahalli tq, Bellary Dist. of Sri Laxmi Poultry Complex Private Limited;
- 9. One Layer Shed along with other super structures in S. No. 308J of Marabbihalli Hospet Road, Hagaribommanahalli tq, Bellary dist. belonging to N. Venkata Reddy in Ac. 1.50 cts;
- 10. One Layer Shed along with other super structures in S. No. 308J/1 of Marabbihalli Hospet Road, Hagaribommanahalli tq., Bellary dist. belonging to K Satyanarayana Reddy in Ac. 1.50 cts;
- 11. One Layer Shed along with other super structures in S. No. 308J of Marabbihalli Hospet Road, Hagaribommanahalli tq., Bellary dist. belonging to N Sesha Ratnam not transferred in the name of Mrs. G Sarada in Ac. 1.50 cts:
- 12. One Layer Shed along with other super structures in S. No. 308J of Marabbihalli Hospet Road, Hagaribommanahalli tq., Bellary dist. belonging to Smt. G. Sarada in Ac. 1.50 cts;
- 13. Site with 2 grower sheds and layer cages at Marabbihalli, Hagaribommanahalli in R.S. No. 66D area of 0.44 Ac belonging to M. Aruna Devi;
- 14. Site with Poultry broomer sheds and brooder cages in R.S. no. 66D area of 0.88 Ac at Marabbihalli, Hagaribommanahalli belonging to Mrs. G Sarada;
- 15. Site with brooder, grower sheds and cages and feed mill in R.S. No. 66/DA area of 2.00 Ac at Marrabbihalli Hagaribommanahalli Bellary District belonging to K. Manga;

- 16. One Brooder and one grower sheds along with supervisor quarters and brooder cages along with other super structures constructed in S. No.66 C/3 and C4 extent Ac.4.41 cts belonging to Sri Lakshmi Poultry Complex Private Limited;
- 17. Brooder and grower sheds along with super structures constructed in S.No.66 C/3b extent Ac.1.29 cts Marabbihal Hagaribommanahalli Bellary Dist., belonging to Kovvuri Satyanarayana Reddy S/o Veera Raghava Reddy Kovvuri;
- 18. Machinery belonging to Sri Laxmi Poultry Complex Private Limited, erected/constructed in the godown at Marabbihal Hagaribommanahalli, Bellary Dist in S. No. 307/1K and measuring Ac 1.50 cents;
- 19. Equitable mortgage of vacant site of Ac 2.34 cts (1.50+0.84) in S. No. 307/1 and 307/2 of Marabbihalli, Karnataka and 2 feed godowns constructed thereon belonging to Kovvuri Satyanarayana Reddy S/o. Veera Raghava Reddy Kovvuri;
- 20. Site with godown in RS No. 307 K Ac. 2.00 cents at Marabbihalli, Hagaribommanahalli belonging to Mrs. G. Sarada;
- 21. EMD of newly constructed layer sheds /grower sheds/ chick sheds in Ac 9.71 cts in RS No.732/A, 733/1, 731/A, 731/E and 731/D situated at Katyayanimandi Village, Kadlubal Gram Panchayat, H B Halli tq, Bellary belonging to M/s. Sri Lakshmi Poultry Complex
- 22. Site in R.S. No 308 N area Ac 2-47 cts at Marabbihalli Village, Hagarobommanahalli with 2 layer sheds along with Lager cages and other super structures belonging to G. Sarada;
- 23. Site in R.S. No 309 A area Ac 4-18 cts at Marabbihalli Village, Hagarobommanahalli alongwith layer sheds, cages and other super structures belonging to K.V. Mukunda Reddy;
- 24. Site in R.S. No 311 A area Ac 1-89 cts at Marabbihalli Village, Hagaribommanahalli with grower shed, cages and other belonging to K.V. Mukunda Reddy;
- 25. Site in R.S. No 308 O, Hissa A, area Ac 4-65 cts at Marabbihalli Village, Hagaribommanahalli belonging to G. Sarada;
- 26. Site in R.S. No: 310 area Ac 3-20 cts with layer sheds and cages alongwith other super structures at Marabbihalli Village, Hagaribommanahalli taluq, bellary dist belonging to K.V. Mukunda Reddy;
- 27. Equitable mortgage of Firm land and building situated in R.S. No: 18/2 and 18/3 with D. No. 4-140/3A, 4-141/3at Pandalapaka Village belonging to Sri Sai Laxmi Poultry Feed;
- 28. Equitable mortgage of site with five poultry sheds with machinery area 4.4 ¾ Ac in R.S. No: 276/1 at Someswaram to Rajanagaram Road, Veerampalem Pakulu Road, G. Dontamaru, Rangampet Mandal, Andhra Pradesh belonging to Sri Sai Laxmi Poultry Complex((08.03.17 by Grandhi Associates);
- 29. Site of 2710.40 sq. yards in s.no.17/8,17/9 at Door No. 4-140/3B, Near MPP school, opposite to Church, Someswaram to Rajanagaram Road, at Pandalapaka Village, Biccavilu Mandal and commercial godown constructed thereon belonging to Sri Sai Lakshmi Agros Division, proprietor K. Venkata Mukunda Reddy;
- 30. Site of 5022.10 sq. yards in S.No.18/1 at Pandalapaka and commercial godown constructed thereon belonging to Sai Lakshmi Agros Division, proprietor K. Satyanarayana Reddy;

Additional Security

- 31. Industrial land 108/4, 108/5, 109/2, 109/1, 7,4,5,9 109/11, 12 and 13, 110/5, Halavarthi, Koppal, Karnataka, Ac 17.45 belonging to the Company;
- 32. Agricultural land to the extent of Ac 7.775 situated at Block No. 39/1, Venkatapur village, Garag Hobli, Dharwad, Karnataka belonging to K.V. Mukunda Reddy;
- 33. Agricultural land to the extent of Ac 7.70 situated at Block No. 39/2, Venkatapur village, Garag Hobli, Dharwad, Karnataka belonging to K. Satyanarayana Reddy s/o K. Papa Reddy;
- 34. Agricultural land of Ac 5.90 situated at block no. 38/2 (part), Venkatapur village, Garag Hobli, Dharwad, Karnataka belonging to M.S.R. Prasad;
- 35. Agricultural land of Ac 3.175 situated at block no. 38/2B (part), Venkatapur village, Garag Hobli, Dharwad, Karnataka belonging to G.V. Subba Reddy;
- 36. Agricultural land of Ac 2.75 situated at block no. 38/2B, Venkatapur village, Garag Hobli, Dharwad, Karnataka belonging to K. Bhulok Reddy;
- 37. Agricultural land of Ac 0.875 situated at S. No. 40 (part), Venkatapur village, Garag Hobli, Dharwad, belonging to K. Bhulok Reddy;
- 38. Agricultural land of Ac 11.01 ³/₄ situated at S. No. 22/3, 22/2, 20/3, 19/2, 19/4, 20/2, 10/4, 20/3, 20/2, 10/9, 10/3 and 10/4 belonging to the Company;
- 39. Agricultural land of Ac 38.83 situated at 104, 105 situated near Chatnay Poultry and Dev cotton Products, Nallamilli Road, Balabhadrapuram, at Biccavole Mandal, Andhra Pradesh belonging to the Company;

Fixed Assets

- 40. Factory land, Ac. 31.945, bearing R. S. No. 24/1, 28/1, 23/1,2, 21/2,3, 30/1, 23/3, located at Biccavolu belonging to the Company and factory building and godowns constructed thereon
- 41. Factory land 15681.60 sq. yards bearing R.S. No. 248/4, 248/B-3, 248/B-2, D.No.9-4, located at Balabhadrapuram, Biccavolu Mandal belonging to the Company and factory building and godowns constructed thereon;
- 42. Factory land and building extent of Ac.11.02 at Koppal plant, Karnataka;
- 43. WDV of plant and machinery and other fixed assets;

Note 2:

- 1. Agricultural land in an extent of Ac. 9.52 ½ cts in R.S. No. 297/2, 297/1 situated at Kunikeri Village, Koppal, Karnataka Mr. K. Satyanarayana Reddy S/o Mr. K. V. Mukunda Reddy;
- 2. Agricultural land to an extent of Ac. 1.40 cts in R.S. No. 110/8, 110/10 situated at Kunikeri Village, Koppal taluka and District, Karnataka belonging to Mr. K. Satyanarayana Reddy s/o Mr. K.V. Mukunda Reddy;
- 3. Agricultural land to an extent of Ac. 3.27 ½ cts in R.S. No. 110/6, 110/7 situated at Kunikeri Village, Koppal, Karnataka belonging to Mr. K. Bhuloka Reddy;
- 4. Industrial land to total extent of Ac. $18.82 \frac{1}{2}$ cts in R.S. No. 32/1, 19/2, 3, 4, 28/5, 6, 7, 8, 29/1, 3, 5, 31/1, 32/1, 34/2, 38/1, situated in Biccavolu, belonging to K.P.R. Chemicals Limited.

ANNEXURE 24 - RESTATED STANDALONE SUMMARY STATEMENT OF OTHER CURRENT LIABILITIES

| | | | As | at | | |
|--|----------------------|-------------------|-------------------|-------------------|-------------------|-------------------|
| Particulars | December 31, 2018 | March 31, 2018 | March 31, 2017 | March 31, 2016 | March 31, 2015 | March 31, 2014 |
| (a) Current maturities of long-term debt | 265.21 | 341.70 | 224.35 | 413.94 | 314.12 | 225.60 |
| (b) Current maturities of finance lease obligations | 0.30 | 0.71 | 3.46 | 8.43 | 7.22 | 8.13 |
| (c) Interest accrued but not due on borrowings | 0.35 | 0.70 | 1.41 | 2.50 | 3.69 | 5.82 |
| (d) Interest accrued and due on borrowings | 24.94 | 30.43 | 23.03 | 7.13 | 3.26 | 7.07 |
| (e) Interest accrued due on financial institutions | - | - | - | - | - | - |
| (f) Interest accrued but not due on financial institutions | - | - | - | 0.08 | - | - |
| (g) Capital Creditors | - | 0.97 | 6.62 | 10.15 | 12.29 | 3.16 |
| (h) Dealer Deposits | 4.70 | 4.76 | 5.96 | 3.99 | 9.14 | 8.87 |
| (i) Other payables | - | - | - | - | - | - |
| (i) Statutory remittances | | | | | | |
| Payable to Statutory Authorities | 36.66 | 25.90 | 14.72 | 5.33 | 10.68 | 4.57 |
| Contribution to PF | 3.79 | 1.79 | 1.98 | 1.74 | 0.73 | 0.67 |
| Salary & Reimbursements | 34.41 | 22.07 | 20.15 | 18.23 | 10.89 | 7.92 |
| (ii) Advances from customers | 16.78 | 20.75 | 39.64 | 84.54 | 48.34 | 45.81 |
| (iii) Audit fee payable | 2.30 | 1.84 | 2.31 | 1.78 | 0.59 | 1.06 |
| (iv) Others | 14.33 | 24.80 | 14.23 | 16.71 | 19.66 | 15.01 |
| Total | 403.78 | 476.42 | 357.85 | 574.56 | 440.63 | 333.70 |

ANNEXURE 25 - RESTATED STANDALONE SUMMARY STATEMENT OF SHORT TERM PROVISIONS

| | As at | | | | | | | |
|---|----------------------|-------------------|-------------------|-------------------|-------------------|-------------------|--|--|
| Particulars | December 31, 2018 | March 31, 2018 | March 31, 2017 | March 31, 2016 | March 31, 2015 | March 31, 2014 | | |
| (a) Provision for employee benefits: | | | | | | | | |
| (i) Provision for bonus | 8.18 | 10.39 | 9.00 | 6.82 | 2.14 | 2.01 | | |
| (ii) Provision for gratuity (net) | 2.02 | 1.80 | 1.80 | 1.30 | 0.71 | 0.42 | | |
| (iii) Provision for other employee benefits (leave) | 16.74 | 11.96 | 5.03 | 0.63 | 0.28 | 0.00 | | |
| | 26.94 | 24.15 | 15.83 | 8.74 | 3.13 | 2.43 | | |
| (b) Provision - Others: | | | | | | | | |
| (i) Provision for tax | 201.99 | 115.60 | 84.03 | 101.88 | 134.64 | 169.17 | | |
| (ii) Provision for proposed equity dividend | - | - | - | 42.73 | 42.73 | 21.07 | | |
| (iii) Provision for tax on proposed dividends | - | - | - | 8.70 | 8.70 | 3.58 | | |
| | 201.99 | 115.60 | 84.03 | 153.31 | 186.07 | 193.83 | | |
| Total | 228.93 | 139.75 | 99.86 | 162.05 | 189.20 | 196.26 | | |

ANNEXURE 26 - RESTATED STANDALONE SUMMARY STATEMENT OF REVENUE FROM OPERATIONS

(Rs. in Millions)

| | For the Year/Period Ended | | | | | | | |
|------------------------------------|---------------------------|----------------|----------------|----------------|----------------|----------------|--|--|
| Particulars | December 31, 2018 | March 31, 2018 | March 31, 2017 | March 31, 2016 | March 31, 2015 | March 31, 2014 | | |
| a Sale of products | 4,598.79 | 5,725.95 | 5,366.05 | 5,590.66 | 5,802.64 | 5,986.85 | | |
| <u>Less:</u> | | | | | | | | |
| b Excise duty | - | 35.63 | 174.78 | 199.96 | 211.34 | 216.50 | | |
| | 4,598.79 | 5,690.32 | 5,191.27 | 5,390.70 | 5,591.30 | 5,770.34 | | |
| Add: | | | | | | | | |
| c Subsidy from Government | 22.04 | 29.83 | 373.57 | 138.50 | 146.97 | 159.12 | | |
| Total | 4,620.83 | 5,720.15 | 5,564.84 | 5,529.21 | 5,738.27 | 5,929.47 | | |
| Revenue from Products Manufactured | 4,540.56 | 5,567.27 | 4,455.47 | 5,339.36 | 5,716.60 | 5,313.80 | | |
| Revenue from Products Traded | 80.27 | 152.88 | 1,109.36 | 189.85 | 21.67 | 615.67 | | |
| Total | 4,620.83 | 5,720.15 | 5,564.84 | 5,529.21 | 5,738.27 | 5,929.47 | | |

ANNEXURE 27 - RESTATED STANDALONE SUMMARY STATEMENT OF OTHER INCOME

(Rs. in Millions)

| | | | | | (1 X5. III 1 | viiiions) | | | | |
|---|----------------------|---------------------------|----------------|----------------|---------------------|----------------|--|--|--|--|
| | | For the Year/Period Ended | | | | | | | | |
| Particulars | December 31, 2018 | March 31, 2018 | March 31, 2017 | March 31, 2016 | March 31, 2015 | March 31, 2014 | | | | |
| a Interest income | 8.96 | 13.28 | 13.26 | 14.40 | 12.55 | 15.39 | | | | |
| b Net gain on foreign currency transactions and translation | - | 1.04 | 56.76 | - | - | - | | | | |
| c Other non-operating income | | | | | | | | | | |
| Insurance Claim Received | - | - | 1.77 | 0.03 | 0.48 | 0.19 | | | | |
| Rent Received | 0.21 | 0.29 | 0.14 | 0.01 | 4.08 | 5.10 | | | | |
| Income from Scrap Sales | 0.10 | 0.04 | 0.30 | 1.25 | 0.21 | 0.19 | | | | |
| Sales Tax Incentive | - | - | - | - | 12.78 | 6.57 | | | | |
| Electricity Incentive | - | - | - | - | 1.20 | 2.06 | | | | |
| Capital Incentives Received | - | - | 3.00 | - | - | - | | | | |
| Profit on Sale of Vehicles | 1.18 | - | - | | | | | | | |
| Other Income | 0.06 | 0.09 | 0.10 | 0.01 | = | - | | | | |
| Tot | al 10.52 | 14.75 | 75.34 | 15.71 | 31.31 | 29.49 | | | | |

ANNEXURE 28 - RESTATED STANDALONE SUMMARY STATEMENT OF COST OF MATERIALS CONSUMED

(Rs. in Millions)

| | | | | | (RS. III 1 | viiiions) | | | |
|---------------------------|---------------------------|----------------|----------------|----------------|----------------|----------------|--|--|--|
| | For the Year/Period Ended | | | | | | | | |
| Particulars | December 31, 2018 | March 31, 2018 | March 31, 2017 | March 31, 2016 | March 31, 2015 | March 31, 2014 | | | |
| Opening stock | 2,483.88 | 2,765.11 | 2,046.29 | 1,561.98 | 1,551.22 | 1,754.14 | | | |
| Add: Purchases | 3,130.25 | 3,550.49 | 3,467.47 | 4,083.01 | 3,808.40 | 3,368.09 | | | |
| | 5,614.13 | 6,315.60 | 5,513.76 | 5,644.99 | 5,359.62 | 5,122.23 | | | |
| Less: Closing stock | 2,500.26 | 2,483.88 | 2,765.11 | 2,046.29 | 1,561.98 | 1,551.22 | | | |
| Cost of material consumed | 3,113.87 | 3,831.72 | 2,748.65 | 3,598.70 | 3,797.65 | 3,571.01 | | | |

ANNEXURE 29 - RESTATED STANDALONE SUMMARY STATEMENT OF PURCHASE OF TRADING GOODS

| | For the Year/Period Ended | | | | | | | |
|--------------|---------------------------|----------------|----------------|----------------|----------------|----------------|--|--|
| Particulars | December 31, 2018 | March 31, 2018 | March 31, 2017 | March 31, 2016 | March 31, 2015 | March 31, 2014 | | |
| Seeds | 17.20 | 22.99 | 19.56 | 12.31 | 2.64 | 26.52 | | |
| Fertilisers | 35.98 | 52.61 | 56.55 | 208.37 | - | - | | |
| Detergents | - | - | 4.15 | 5.96 | - | - | | |
| AHC | - | 0.94 | 2.60 | 1.01 | - | - | | |
| Imported DAP | - | 17.30 | 904.01 | 0.00 | - | 388.77 | | |
| Total | 53.18 | 93.84 | 986.86 | 227.65 | 2.64 | 415.29 | | |

ANNEXURE 30 - RESTATED STANADALONE SUMMARY STATEMENT OF CHANGES IN INVENTORIES OF FINISHED GOODS , WORK IN PROGRESS AND STOCK IN TRADE

(Rs. in Millions)

| | | | For the Year/ | Period Ended | · | |
|---|----------------------|----------------|----------------|----------------|----------------|----------------|
| Particulars | December 31, 2018 | March 31, 2018 | March 31, 2017 | March 31, 2016 | March 31, 2015 | March 31, 2014 |
| Inventories at the end of the year: | | | | | | |
| Finished goods | 286.31 | 299.08 | 290.09 | 391.01 | 300.04 | 448.73 |
| Work-in-progress | 7.17 | 7.80 | 7.71 | 7.94 | 4.59 | 4.56 |
| Stock-in-trade | 6.47 | 20.56 | 56.03 | 41.43 | 1.43 | 16.42 |
| (increase) / decrease | 299.96 | 327.44 | 353.83 | 440.38 | 306.07 | 469.72 |
| Inventories at the beginning of the year: | | | | | | |
| Finished goods | 299.08 | 290.09 | 391.01 | 300.04 | 448.73 | 479.41 |
| Work-in-progress | 7.80 | 7.71 | 7.94 | 4.59 | 4.56 | 4.06 |
| Stock-in-trade | 20.56 | 56.03 | 41.43 | 1.43 | 16.42 | 162.10 |
| (increase) / decrease | 327.44 | 353.83 | 440.38 | 306.07 | 469.72 | 645.57 |
| Net (increase) / decrease | 27.49 | 26.39 | 86.55 | (134.32) | 163.65 | 175.85 |

ANNEXURE 31 - RESTATED STANDALONE SUMMARY STATEMENT OF EMPLOYEE BENEFIT EXPENSES

(Rs. in Millions)

| | For the Year/Period Ended | | | | | | | |
|--|---------------------------|----------------|----------------|----------------|----------------|----------------|--|--|
| Particulars | December 31, 2018 | March 31, 2018 | March 31, 2017 | March 31, 2016 | March 31, 2015 | March 31, 2014 | | |
| Salaries and wages | 190.33 | 258.64 | 271.42 | 210.15 | 160.81 | 113.73 | | |
| Contributions to provident and other funds | 8.91 | 11.88 | 16.31 | 13.47 | 6.57 | 4.12 | | |
| Expense on employee stock option (ESOP) scheme | - | - | - | - | - | - | | |
| Staff welfare expenses | 3.97 | 10.56 | 11.50 | 30.36 | 19.10 | 13.68 | | |
| Gratuity | 1.79 | 2.39 | 4.87 | 4.24 | 2.89 | 0.79 | | |
| Leave encashment | 5.37 | 7.16 | 4.03 | 1.33 | 1.70 | - | | |
| Bonus | 6.46 | 10.39 | 9.00 | 7.92 | 1.03 | 0.30 | | |
| Directors' Remuneration | 13.50 | 16.20 | 14.40 | 14.40 | 14.40 | 14.40 | | |
| Total | 230.33 | 317.21 | 331.53 | 281.86 | 206.49 | 147.03 | | |

ANNEXURE 32 - RESTATED STANDALONE SUMMARY STATEMENT OF FINANCE COST

| | For the Year/Period Ended | | | | | | | |
|--------------------------|---------------------------|----------------|----------------|----------------|----------------|----------------|--|--|
| Particulars | December 31, 2018 | March 31, 2018 | March 31, 2017 | March 31, 2016 | March 31, 2015 | March 31, 2014 | | |
| (a) Interest expense on: | | | | | | | | |
| (i) Borrowings | | | | | | | | |
| Term loans | 83.63 | 137.86 | 112.51 | 124.09 | 130.46 | 118.51 | | |
| Working capital | 217.26 | 263.92 | 349.16 | 286.70 | 269.08 | 286.02 | | |
| Vehicle loans | 0.03 | 0.18 | 0.68 | 1.31 | 1.31 | 1.95 | | |
| (b) LC, BG, Bank Charges | 57.43 | 52.53 | 76.31 | 85.50 | 83.30 | 89.69 | | |
| Tota | 358.35 | 454.48 | 538.66 | 497.59 | 484.15 | 496.18 | | |

ANNEXURE 33 - RESTATED STANDALONE SUMMARY STATEMENT OF OTHER EXPENSES

(Rs. in Millions)

| | For the Year/Period Ended | | | | | | | | |
|--|---------------------------|----------------|----------------|----------------|----------------|----------------|--|--|--|
| Particulars | December 31, 2018 | March 31, 2018 | March 31, 2017 | March 31, 2016 | March 31, 2015 | March 31, 2014 | | | |
| Power and fuel | 70.01 | 83.37 | 87.02 | 119.52 | 133.12 | 137.10 | | | |
| Rent including lease rentals | 28.57 | 35.64 | 35.01 | 29.78 | 20.99 | 15.42 | | | |
| Repairs and maintenance - Buildings | 1.14 | 1.16 | 2.78 | 9.13 | 23.19 | 18.86 | | | |
| Repairs and maintenance - Machinery | 11.27 | 26.85 | 35.07 | 42.14 | 50.51 | 45.92 | | | |
| Repairs and maintenance - Others | 0.92 | 1.33 | 1.42 | 2.42 | 19.44 | 7.51 | | | |
| Greenbelt Development Expenses | 0.49 | 0.69 | 0.96 | 1.69 | 3.04 | 1.48 | | | |
| Insurance | 2.77 | 3.21 | 5.08 | 5.86 | 3.55 | 4.12 | | | |
| Rates and taxes | 4.96 | 8.09 | 15.91 | 30.20 | 16.54 | 14.62 | | | |
| Communication | 4.87 | 6.77 | 7.82 | 5.61 | 4.36 | 3.02 | | | |
| Travelling and conveyance | 32.94 | 41.18 | 44.48 | 42.90 | 37.31 | 29.14 | | | |
| Printing and stationery | 2.03 | 2.72 | 3.53 | 5.30 | 3.72 | 2.24 | | | |
| Freight and forwarding (outward) | 71.20 | 86.26 | 91.89 | 89.14 | 86.87 | 74.00 | | | |
| Sales Promotion Expenses | 3.32 | 5.73 | 12.06 | 13.85 | 19.27 | 16.69 | | | |
| Business promotion | 0.92 | 1.55 | 3.18 | 3.46 | 4.55 | 2.27 | | | |
| Donations and contributions | 0.06 | 0.19 | 0.35 | - | 1.04 | - | | | |
| Legal and professional | 5.34 | 3.71 | 7.72 | 8.22 | 13.57 | 3.32 | | | |
| Payments to auditors | | | | | | | | | |
| Auditor | 1.28 | 1.70 | 1.70 | 1.72 | 0.90 | 0.90 | | | |
| for Taxation Matters | - | - | - | 0.23 | 0.22 | 0.17 | | | |
| for Other Services | - | - | - | 0.11 | 0.11 | 0.06 | | | |
| Bad trade and other receivables, loans and advances written off | - | - | 1.07 | 0.03 | 0.99 | 4.42 | | | |
| Net loss on foreign currency transactions and translation | 2.85 | - | - | 27.39 | 13.00 | 67.25 | | | |
| Loss on fixed assets sold / scrapped / written off | - | 1.06 | 0.78 | 0.14 | 0.85 | 0.66 | | | |
| Provision for doubtful trade and other receivables, loans and advances (net) | 1.89 | 2.51 | 2.91 | 2.70 | 10.83 | 7.32 | | | |
| Other Administrative Expense | 23.43 | 31.35 | 22.87 | 17.22 | 8.32 | 4.77 | | | |
| Other Manufacturing expenses | 51.06 | 55.01 | 55.88 | 46.03 | 69.78 | 65.54 | | | |
| Vehicle Maintenance | 31.49 | 39.87 | 44.43 | 42.64 | 44.74 | 41.50 | | | |
| CSR Expenses | 0.19 | 0.19 | 1.42 | | 0.31 | - | | | |
| Balances written off | - | - | - | - | - | 0.27 | | | |
| Directors Sitting Fee | 0.42 | 0.50 | 0.28 | 0.64 | - | - | | | |
| Royalty | 2.31 | 2.86 | 2.78 | | - | - | | | |
| Total | 355.70 | | 488.40 | | 591.15 | 568.57 | | | |

ANNEXURE 34 - RESTATED STANDALONE SUMMARY STATEMENT OF EXCEPTIONAL ITEMS

| | | | | | (Rs. in I | Aillions) | |
|------------------------------|--|---|---|---|-----------|-----------|--|
| | For the Year/Period Ended | | | | | | |
| Particulars | December 31, 2018 March 31, 2017 March 31, 2016 March 31, 2015 M | | | | | | |
| Loss on Sale of Fixed Assets | | | | | | | |
| Wind Mill | - | - | - | - | - | 45.22 | |
| Loss on Sale of Investments | - | - | - | - | 6.64 | 2.49 | |
| Total | - | - | - | - | 6.64 | 47.72 | |

$\textbf{ANNEXURE 35-RESTATED STANDALONE SUMMARY STATEMENT OF PROFIT/(LOSS) FOR THE PERIOD FROM DISCONTINUED \\$ OPERATION

| | For the Year/Period Ended | | | | | | | | |
|------------------------------------|---------------------------|----------------|----------------|----------------|----------------|----------------|--|--|--|
| Particulars | December 31, 2018 | March 31, 2018 | March 31, 2017 | March 31, 2016 | March 31, 2015 | March 31, 2014 | | | |
| Income from Wind Power | - | - | - | - | - | 19.02 | | | |
| Less: Expenses on Wind Power | - | - | - | - | - | - | | | |
| Operation & Maintenance Wind Power | - | - | - | - | - | 4.29 | | | |
| Depreciation | | | | | | | | | |
| Interest on Term Loan | - | - | - | - | - | 11.00 | | | |
| Total | - | - | - | - | - | 3.74 | | | |

Annexure 36 - Restated Standalone Summary Statement of Tax Shelter

| For the Year/Period Ended | | | | | | |
|---|----------|------------|-----------|--------------|-----------|-----------|
| Particulars | December | March 31, | March 31, | March 31, | March 31, | March 31, |
| | 31, 2018 | 2018 | 2017 | 2016 | 2015 | 2014 |
| Tax rate - Normal (including surcharge and education | ĺ | | | | | |
| cess where applicable | 34.94% | 34.61% | 34.61% | 34.61% | 33.99% | 33.99% |
| Tax rate - MAT (including surcharge and education | | | | | | |
| cess where applicable | 21.55% | 21.34% | 21.34% | 21.34% | 20.01% | 20.01% |
| Profit before tax, As restated (A) | 343.88 | 362.81 | 263.34 | 349.85 | 376.85 | 411.16 |
| Less: Profit From Power Plant | 48.34 | 114.85 | 82.05 | 57.16 | 52.41 | 53.69 |
| Net amount - A | 295.55 | 247.96 | 181.29 | 292.69 | 324.44 | 357.47 |
| Adjustments | | | | | | |
| Permanent differences | | | | | | |
| Disallowance U/s 40A(3) | _ | _ | _ | _ | | - |
| Loss on sale of assets | _ | _ | 0.78 | 0.14 | 0.85 | 48.37 |
| Prior Period Expenses | _ | _ | _ | _ | _ | _ |
| Other Expenses (CSR Expenses & Donations) | 0.24 | 0.19 | 1.77 | 1.39 | 0.00 | _ |
| Total Permanent differences - B | 0.24 | 0.19 | 2.55 | 1.53 | 0.85 | 48.37 |
| Timing differences | 0,21 | 0025 | | 2,00 | 0.02 | 10.07 |
| Differences between book depreciation and tax | | | | | | |
| depreciation | (25.61) | (144.12) | (32.58) | (63.65) | (16.11) | (85.41) |
| Provision for Doubtful debts | 1.89 | 2.51 | 2.91 | 20.85 | 10.83 | (03.41) |
| Provision for Bonus | 6.46 | 10.39 | 9 | 7.38 | 2.14 | |
| Provision for Gratutiy | 1.79 | 2.39 | 4.87 | 4.24 | 2.14 | _ |
| Provision for Leave Encashment | 5.37 | 7.16 | 4.03 | 1.33 | 1.70 | - |
| Preliminary Expenses | 5.57 | 7.10 | 4.03 | 1.33 | 1.70 | _ |
| | - | - | - | 2 12 | - | - |
| ROC Expenses | - | - | - | 3.13 0.64 | 10.02 | - |
| Cash Payments above 20000 - 40A(3) | (0.21) | - (11.12) | - (0.00) | | 10.03 | - |
| Allowable expenses | (0.31) | (11.13) | (8.99) | (2.68) | (0.33) | - |
| Losses Set off | - | - (122.01) | - | - | - | - |
| Total Timing differences - C | (10.41) | (132.81) | (20.76) | (28.76) | 11.15 | (85.41) |
| Net adjustments (D)=(B+C) | (10.17) | (132.62) | (18.21) | (27.23) | 12.00 | (37.04) |
| Profit after Adjustments (E)=(A+/-D) | 285.38 | 115.34 | 163.08 | 265.46 | 336.44 | 320.43 |
| Income taxable at the special rate - F | | | | | | |
| Long-term capital gain | - | - | - | - | - | 40.45 |
| Rate of tax | - | - | - | - | - | 22.66% |
| Special rate tax | - | - | - | - | - | 9.17 |
| Tax as per normal provisions | 99.72 | 39.92 | 56.44 | 91.87 | 114.37 | 108.91 |
| Total Tax as per normal provisions | 99.72 | 39.92 | 56.44 | 91.87 | 114.37 | 118.07 |
| Total Tax as per MAT | 74.10 | 74.28 | 56.20 | 74.66 | 75.41 | 82.27 |
| Less: MAT Credit u/s 115JA | - | - | - | - | 37.43 | - |
| Total tax as per restated | 99.72 | 74.28 | 56.44 | 91.87 | 76.94 | 118.07 |
| Interest as per audited financial statements | - | - | - | - | 4.24 | - |
| Total tax as per restated before restated adjustments | | | | | | |
| | 99.72 | 74.28 | 56.44 | 91.87 | 81.17 | 118.08 |
| Current tax impact on restatement adjustments | 1.60 | 0.52 | 0.65 | 9.76 | (5.36) | 2.37 |
| Tax as per Audited Computation | 98.12 | 73.96 | 55.80 | 82.11 | 86.54 | 115.71 |

Annexure 37 - Restated Standalone Summary Statement of Dividend Paid/Proposed by the Company

| | | | For the Yo | ear/Period | | |
|---|----------------------|----------------|----------------|----------------|----------------|----------------|
| Particulars | December 31, 2018 | March 31, 2018 | March 31, 2017 | March 31, 2016 | March 31, 2015 | March 31, 2014 |
| Class of Shares Face Value: Rs. 10 Per Share | | | | | | |
| Equity Share Capital | 854.64 | 854.64 | 854.64 | 854.64 | 854.64 | 854.64 |
| Number of Equity Shares | 85.46 | 85.46 | 85.46 | 85.46 | 85.46 | 85.46 |
| Dividend on Equity Shares | | | | | | |
| Rate of Dividend (%) | - | - | - | 5.00% | 5.00% | 10.00% |
| Dividend Per Share (Rs.) | - | - | - | 0.50 | 0.50 | 1.00 |
| Amount of Dividend | - | - | - | 42.73 | 42.73 | 21.07 |
| Corporate Dividend Tax | - | - | - | 8.70 | 8.70 | 3.58 |

Annexure 38 - Restated Standalone Summary Statement of Capitalisation

| PARTICULARS | Pre Issue as at December 31, 2018 | Post Issue* |
|---|--------------------------------------|-------------|
| Borrowings: | | |
| Short Term (A) | 2,263.87 | [.] |
| Long Term (B) | 882.23 | [.] |
| Total Debt (C=A+B) | 3,146.10 | [.] |
| Share Holders Fund | | |
| Share Capital (D) | 854.64 | [.] |
| Reserves and Surplus (E) | 1,591.67 | [.] |
| IPO Expenses (F) | 33.71 | |
| Total Share Holders Fund (G=D+E-F) | 2,412.59 | [.] |
| Long Term Borrowings/Equity Ratio (B/G) | 0.37 | [.] |
| Total Borrowing Equity Ratio (C/G) | 1.30 | [.] |

Note:

- 1. The above has been computed on the basis of the restated Standalone summary statements of assets and liabilities of the company as on December 31, 2018
- 2. The corresponding post IPO capitalization data for each of the amounts given in the above table is not determinable at this stage pending the completion of the Book Building process and hence the same have not been provided in the above statement
- 3. Post issue details have not been provided as the issue price of the share is not known at the date of the report.
- 4. Short term borrowings is considered as borrowing due within 12 months from the balance sheet date.
- 5. Long term borrowings is considered as borrowing other than short term borrowing, as defined above.

| | | | For the Y | ear/Period Ended | | | |
|--|---|-----------------------------------|---|--------------------------------|---|---------------------------|------------------|
| Particulars | Decemberr 31, 2018 | March 31, 2018 | March 31, 2017 | March 31, 2016 | March 31, 2015 | March 31, 2014 | |
| | | | · · · · · · · · · · · · · · · · · · · | , | , | | |
| Key Management Personnel | Kovvuri Papa Reddy | Kovvuri Papa Reddy | Kovvuri Papa Reddy | Kovvuri Papa Reddy | Kovvuri Papa Reddy | Kovvuri Papa Reddy | |
| , , | | | Karri Venkata Mukunda | Karri Venkata Mukunda | Karri Venkata Mukunda | Karri Venkata | |
| | Karri Venkata Mukunda Reddy | Karri Venkata Mukunda Reddy | Reddy | Reddy | Reddy | Mukunda Reddy | |
| | | | | | | Kovvuri Rajasekhar | |
| | Kovvuri Rajasekhar Reddy | Kovvuri Rajasekhar Reddy | Kovvuri Rajasekhar Reddy | Kovvuri Rajasekhar Reddy | Kovvuri Rajasekhar Reddy | Reddy | |
| | P.Narayana Rao | P.Narayana Rao | P.Narayana Rao | P.Narayana Rao | P.Narayana Rao | _ | |
| | B. Satyanarayana Reddy (#) | B. Satyanarayana Reddy (#) | B. Satvanaravana Reddv(#) | B. Satyanarayana Reddy(#) | - | _ | |
| | | | , | | | Kishan Gopal Tivari | |
| | Kishan Gopal Tivari (\$) | Kishan Gopal Tivari (\$) | Kishan Gopal Tivari (\$) | Kishan Gopal Tivari (\$) | Kishan Gopal Tivari (\$) | (\$) | |
| elatives of Key Management Personnel | - | - | - | - | - | - | |
| nterprises Where Control Exists | Sri Sai Swarupa Seeds private | Sri Sai Swarupa Seeds private | Sri Sai Swarupa Seeds | Sri Sai Swarupa Seeds | Sri Sai Swarupa Seeds | Sri Sai Swarupa Seeds | |
| merprises where control Empts | Limited | Limited | private Limited | private Limited | private Limited | private Limited | |
| | | | r · · · · · · | r · · · · · · | | | |
|) Mr. Kishan Gopal Tivari joined with the | e company on November 18, 2017 and | resigned as a Chief Operating Off | ficer on February 28, 2015. H | le rejoined with the company a | s a Chief Operating Officer or | n September 1, 2016 and l | he was redesigna |
| | , , , , , , | 1 8 | | , , , , , | | | |
| | ı | I | 1 | 1 | 1 | 1 | |
| Companies in which KMP and their relative | es excercise significant influence/Cont | ol and with whom transactions h | ave taken place during the Ve | ar/Period | | | |
| | | | | | | | |
| Particulars | Director's Interest | Director's Interest | Director's Interest | Director's Interest | Director's Interest | Associates | |
| | Cresco Technology LLP (Formerly | 0. | Cresco Technology LLP | Cresco Technology LLP | K.P.R Chemicals Limited | K.P.R Universal | |
| _ | known as Cresco Technology | (Formerly known as Cresco | (Formerly known as Cresco | 1. | | Holdings Private | |
| | Private Limited)) | Technology Private Limited)) | Technology Private | Technology Private | | Limited | |
| | | | Limited)) | Limited)) | | | |
| | K.P.R Universal Holdings Private | K.P.R Universal Holdings | K.P.R Universal Holdings | K.P.R Universal Holdings | Cresco Technology LLP | K.P.R Industries(india) | |
| | Limited | Private Limited | Private Limited | Private Limited | (Formerly known as Cresco | Limited | |
| - | | | | | Technology Private | | |
| | | | | | Limited)) | | |
| | K.P.R Industries(india) Limited | K.P.R India Private Limited(*) | K.P.R India Private | K.P.R India Private | K.P.R Industries(india) | K.P.R Infra Projects | |
| - | , , | | Limited(*) | Limited(*) | Limited | PrivateLimited (**) | |
| | GILLLIE E I DI | KBBI 1 | * / | ` ′ | K D D II ' III II' | K D D Cl. 1 1 | |
| - | Sri Lakshmi Egg Farming Private | K.P.R Industries(india) Limited | 1 / | K.P.R Industries(india) | K.P.R Universal Holdings | K.P.R Chemicals | |
| | Limited | | Limited | Limited | Private Limited | Limited | |
| - | | Sri Lakshmi Egg Farming | Sri Lakshmi Egg Farming | Sri Lakshmi Egg Farming | K.P.R Infra Projects | K.P.R Power Limited | |
| | | Private Limited | Private Limited | Private Limited | PrivateLimited (**) | | |
| | | | | | Aravind Seeds Private | Cresco Technology | |
| | | | | | Limited | LLP (Formerly known | |
| | | | | | | as Cresco Technology | |
| | | | | | | Private Limited)) | |
| | | | | | K.P.R Power Limited | Aravind Seeds Private | |
| | | | | | | Limited | |
| | | | | | K.P.R India Private Limited | - | |
| | | | | | (4) | | |
| | | | | | (*) | | |
| | | | | | Sri Lakshmi Egg Farming | | |
| | | | | | 12. 2 | | |
| | | | | | Sri Lakshmi Egg Farming | | |
| | | | | | Sri Lakshmi Egg Farming Private Limited | | |
| *) The Name of the Company"KPR Resor | ts Private Limited" has been changed to | KPR India Private Limited | | | Sri Lakshmi Egg Farming Private Limited Mega Encon Projects | | |
| | - | | ate Limited | | Sri Lakshmi Egg Farming Private Limited Mega Encon Projects | | |
| *) The Name of the Company"KPR Resor **) The Name of the Company"KPR Ward | - | | ate Limited | | Sri Lakshmi Egg Farming Private Limited Mega Encon Projects | | |

| Related Party Disclosures -Transactions Du | ring the Year/Period | | | | | | | |
|---|----------------------|---------------------------|----------------|----------------|----------------|----------------|----------------|--|
| Particulars | Individual/Entity | For the Year/Period Ended | | | | | | |
| | | December 31, 2018 | March 31, 2018 | March 31, 2017 | March 31, 2016 | March 31, 2015 | March 31, 2014 | |
| Purchases | | | | | | | | |
| Aravind Seeds Private Limited | Entity | - | - | - | - | 6.27 | - | |
| Sri Sai Swarupa Seeds Private Limited | Entity | 17.20 | 22.84 | 20.39 | 5.13 | 2.64 | - | |
| KPR India Private Limited | Entity | - | (0.04) | 5.50 | 1.37 | - | - | |
| Sale of Goods | | | | | | | | |
| Sri Sai Swarupa Seeds Private Limited | Entity | - | - | 1.32 | 0.92 | 0.62 | - | |
| Sri Lakshmi Egg Farming Private Limited | Entity | - | 3.66 | 9.37 | 1.23 | 0.44 | (0.37) | |
| KPR India Private Limited | Entity | - | 0.04 | 13.73 | 1.18 | 1.27 | - | |
| Amount Paid towards expenses | | | | - | | | | |
| K.P.R Universal Holdings Private Limited | Entity | - | - | - | - | 0.23 | - | |
| K.P.R Industries(india) Limited | Entity | - | - | - | - | 1.10 | - | |
| Cresco Technology LLP (Formerly known as | | | | | | | | |
| Cresco Technology Private Limited)) | Entity | - | - | - | 0.08 | 0.59 | - | |
| KPR India Private Limited | Entity | - | - | - | - | 0.17 | - | |
| K.P.R Chemicals Limited | Entity | - | - | - | - | 0.00 | - | |
| K.P.R InfraProjects Private Limited | Entity | - | - | - | - | 0.08 | - | |
| Aravind Seeds Private Limited | Entity | - | _ | - | - | 0.99 | - | |
| K.P.R Power Limited | Entity | - | - | - | - | (0.01) | - | |
| Mega Encon Projects Private Limited | Entity | - | _ | - | - | (0.01) | - | |
| Advance Given | - | | | | | , , | | |
| Sri Sai Swarupa Seeds Private Limited | Entity | 33.72 | 19.28 | 12.62 | (46.25) | 21.02 | 0.51 | |
| Advances Taken | | | | | | | | |
| Cresco Technology LLP (Formerly known as | | | | | | | | |
| Cresco Technology Private Limited) | Entity | _ | _ | _ | _ | 215.89 | _ | |
| KPR India Private Limited | Entity | _ | - | 7.28 | 1.16 | (1.44) | _ | |
| K.P.R Chemicals Limited | Entity | _ | _ | 7.20 | - | 13.35 | _ | |
| Kovvuri Raja Sekhar Reddy | Entity | | 1.55 | | _ | 13.33 | _ | |
| Amount received agaist sale of investment | | | 1.55 | | | | | |
| of KPR Industries (India) Limited | | | | | | | | |
| Kovvuri Papa Reddy | Individual | _ | 24.17 | - | - | - | | |
| Karri Venkata Mukunda Reddy | Individual | _ | 24.75 | | - | - | | |
| Kovvuri Raja Sekhar Reddy | Individual | - | 3.17 | - | - | - | | |
| K.P.R.Universal Holding Pvt Ltd | Entity | - | 32.01 | - | - | - | | |
| Č . | Entity | - | 32.01 | - | - | - | - | |
| Loan adjusted agaist sale of investments of K.P.R. Industries (India) Limited | | | | | | | | |
| Kovvuri Raja Sekhar Reddy | Individual | - | 21.29 | - | - | - | - | |
| Advances Repaid | | | | | | | | |
| K.P.R Universal Holdings Private Limited | Entity | - | - | - | 29.95 | 337.09 | - | |
| K.P.R InfraProjects Private Limited | Entity | - | - | - | - | 81.54 | = | |
| Aravind Seeds Private Limited | Entity | - | _ | - | - | 14.95 | - | |
| K.P.R Industries(india) Limited | Entity | - | - | - | - | 74.35 | 0.17 | |
| K.P.R Power Limited | Entity | _ | _ | _ | _ | 3.48 | - | |
| Sri Lakshmi Egg Farming Private Limited | Entity | - | - | - | - | - | _ | |
| Cresco Technology LLP | , | - | _ | 152.76 | 199.91 | - | _ | |
| Interest Paid | | | | 102.70 | 1,,,,,1 | | | |
| Sri Sai Swarupa Seeds Private Limited | Entity | 3.08 | 4.67 | 5.79 | 2.56 | - | _ | |
| Kovvuri Rajasekhar Reddy | Individual | - | 2.29 | 5.17 | - | - | - | |
| Karri Venkata Mukunda Reddy | Individual | 0.09 | - | - | - | _ | - | |
| Rovalty Paid | marviduai | 0.09 | - | - | - | - | - | |
| ů ů | Entity | 2.21 | 206 | 2.70 | 1 42 | _ | _ | |
| K.P.R. Foundation | Entity | 2.31 | 2.86 | 2.78 | 1.43 | - | - | |

| Related Party Disclosures -Transactions I | ouring the Year | | | | | | | |
|--|---|---------------------------|---------------------------|---------------------------|----------------------------------|--|--|--|
| Particulars | Individual/Entity | For the Year/Period Ended | | | | | | |
| 1 articulars | individual/Entity | December 31, 2018 | March 31, 2018 | March 31, 2017 | March 31, 2016 | March 31, 2015 | March 31, 2014 | |
| Remuneration | | | | | | | | |
| Kovvuri Papa Reddy | Individual | 4.50 | 5.40 | 4.80 | 4.80 | 4.80 | 4.80 | |
| Karri Venkata Mukunda Reddy | Individual | 4.50 | 5.40 | 4.80 | 4.80 | 4.80 | 4.80 | |
| Kovvuri Raja Sekhar Reddy | Individual | 4.50 | 5.40 | 4.80 | 4.80 | 4.80 | 4.80 | |
| P Narayana Rao | Individual | 0.72 | 0.96 | 0.97 | 0.85 | - | - | |
| B Satyanarayana Reddy | Individual | - | 0.94 | 2.4 | 1.52 | - | - | |
| Kishan Gopal Tivari | Individual | 1.12 | 1.65 | 0.84 | - | 1.09 | 0.84 | |
| Taxes Deducted | | | | | | | | |
| Kovvuri Papa Reddy | Individual | 1.38 | 1.56 | 1.30 | 1.30 | 2.25 | 1.30 | |
| Karri Venkata Mukunda Reddy | Individual | 1.39 | 1.57 | 1.30 | 1.30 | 2.42 | 1.31 | |
| Kovvuri Raja Sekhar Reddy | Individual | 1.39 | 1.57 | 1.30 | 1.30 | 1.76 | 1.31 | |
| Loans Repaid | | | | | | | | |
| Kovvuri Papa Reddy | Individual | - | - | - | 6.86 | 106.77 | - | |
| Karri Venkata Mukunda Reddy | Individual | - | = | = | 6.81 | 112.30 | - | |
| Kovvuri Raja Sekhar Reddy | Individual | - | - | - | (0.44) | 144.99 | - | |
| Funds Borrowed | | | | | () | ~~ | | |
| Karri Venkata Mukunda Reddy | Individual | 11.88 | _ | - | - | - | - | |
| Kovvuri Raja Sekhar Reddy | Individual | - | _ | 19.00 | - | _ | _ | |
| Expenses paid on behalf of the Company | | | | | | | | |
| Kovvuri Raja Sekhar Reddy | Individual | _ | _ | - | - | (0.06) | _ | |
| Advances paid by Company | mar radur | | | | | (0.00) | | |
| Kovvuri Raja Sekhar Reddy | Individual | - | _ | | _ | 0.26 | _ | |
| Related Party Disclosure - Outstanding Ba | | | | | _ | 0.20 | | |
| Related Fairly Disclosure - Outstanding De | diances as at Balance Sheet Bate | | L. | For the Year/Period 1 | Ended | | | |
| Particulars | Individual/Entity - | December 31, 2018 | March 31, 2018 | March 31, 2017 | March 31, 2016 | March 31, 2015 | March 31, 2014 | |
| | | December 31, 2010 | March 31, 2010 | Water 51, 2017 | March 31, 2010 | March 31, 2013 | March 31, 2014 | |
| Aravind Seeds Private Limited | Entity | | | | | | | |
| Aravina Seeds i fivate Emitted | Amount Receivable/(Payable) | | | | | | | |
| Sri Sai Swarupa Seeds Private Limited | | | | | | _ | (9.67) | |
| | | | | | | - | (9.67) | |
| ori bar owarapa seeds i irvate Eminted | Entity | | _ | | 7.84 | | , , | |
| Sil Sil Sil and Sil an | Entity Amount Receivable/ (Payable) | 57.26 | - 27 77 | - 26.56 | 7.84 | (1.51) | 0.51 | |
| • | Entity Amount Receivable/ (Payable) Amount Receivable/(Payable) | 57.36 | 37.77 | 36.56 | 7.84 37.23 | | , , | |
| K.P.R Universal Holdings Private Limited | Amount Receivable/(Payable) Amount Receivable/(Payable) Entity | | 37.77 | 36.56 | 37.23 | (1.51) 70.09 | 0.51 49.08 | |
| K.P.R Universal Holdings Private Limited | Amount Receivable/(Payable) Amount Receivable/(Payable) Entity Amount Receivable/(Payable) | 57.36 | | | | (1.51) | 0.51 | |
| • | Entity Amount Receivable/(Payable) Amount Receivable/(Payable) Entity Amount Receivable/(Payable) Entity Entity | - | 37.77 | 36.56 | 37.23 | (1.51) 70.09 (29.95) | 0.51 49.08 (367.27) | |
| K.P.R Universal Holdings Private Limited K.P.R Industries(india) Limited | Amount Receivable/(Payable) Amount Receivable/(Payable) Entity Amount Receivable/(Payable) Entity Amount Receivable/(Payable) Amount Receivable/(Payable) | | 37.77 | 36.56 | 37.23 | (1.51) 70.09 | 0.51 49.08 | |
| K.P.R Universal Holdings Private Limited | Entity Amount Receivable/(Payable) Amount Receivable/(Payable) Entity Amount Receivable/(Payable) Entity Amount Receivable/(Payable) Entity Entity | - | 37.77 | 36.56 | 37.23 | (1.51) 70.09 (29.95) | 0.51 49.08 (367.27) (75.45) | |
| K.P.R Universal Holdings Private Limited K.P.R Industries(india) Limited K.P.R Power Limited | Entity Amount Receivable/ (Payable) Amount Receivable/(Payable) Entity Amount Receivable/(Payable) Entity Amount Receivable/(Payable) Entity Amount Receivable/(Payable) Entity Amount Receivable/(Payable) | - | 37.77 | 36.56 | 37.23 | (1.51) 70.09 (29.95) | 0.51 49.08 (367.27) | |
| K.P.R Universal Holdings Private Limited K.P.R Industries(india) Limited K.P.R Power Limited Cresco Technology LLP (Formerly known as | Entity Amount Receivable/(Payable) Amount Receivable/(Payable) Entity Amount Receivable/(Payable) Entity Amount Receivable/(Payable) Entity Amount Receivable/(Payable) Entity Amount Receivable/(Payable) | - | 37.77 | 36.56 | 37.23 | (1.51) 70.09 (29.95) | 0.51 49.08 (367.27) (75.45) | |
| K.P.R Universal Holdings Private Limited K.P.R Industries(india) Limited K.P.R Power Limited | Entity Amount Receivable/(Payable) Amount Receivable/(Payable) Entity Entity Amount Receivable/(Payable) | - | 37.77 - - | 36.56 - - | 37.23 - - - | (1.51) 70.09 (29.95) | 0.51 49.08 (367.27) (75.45) | |
| K.P.R Universal Holdings Private Limited K.P.R Industries(india) Limited K.P.R Power Limited Cresco Technology LLP (Formerly known accresco Technology Private Limited)) | Entity Amount Receivable/(Payable) Amount Receivable/(Payable) Entity Amount Receivable/(Payable) Entity Amount Receivable/(Payable) Entity Amount Receivable/(Payable) Entity Amount Receivable/(Payable) Entity Amount Receivable/(Payable) Entity Amount Receivable/(Payable) | - | 37.77 | 36.56 | 37.23 | (1.51) 70.09 (29.95) | 0.51 49.08 (367.27) (75.45) | |
| K.P.R Universal Holdings Private Limited K.P.R Industries(india) Limited K.P.R Power Limited Cresco Technology LLP (Formerly known as | Entity Amount Receivable/(Payable) Amount Receivable/(Payable) Entity Entity Amount Receivable/(Payable) Entity | - | 37.77 - - - | 36.56 - - - | 37.23 - - - (152.76) | (1.51) 70.09 (29.95) - - (352.67) | 0.51 49.08 (367.27) (75.45) 3.47 | |
| K.P.R Universal Holdings Private Limited K.P.R Industries(india) Limited K.P.R Power Limited Cresco Technology LLP (Formerly known accresco Technology Private Limited)) K.P.R Chemicals Limited | Entity Amount Receivable/(Payable) Amount Receivable/(Payable) Entity Amount Receivable/(Payable) | - | 37.77 - - | 36.56 - - | 37.23 - - - | (1.51) 70.09 (29.95) | 0.51 49.08 (367.27) (75.45) | |
| K.P.R Universal Holdings Private Limited K.P.R Industries(india) Limited K.P.R Power Limited Cresco Technology LLP (Formerly known accresco Technology Private Limited)) | Entity Amount Receivable/(Payable) Amount Receivable/(Payable) Entity Entity Entity Amount Receivable/(Payable) Entity | - | 37.77 - - - - | 36.56 - - - | 37.23 - - - (152.76) | (1.51) 70.09 (29.95) - - (352.67) | 0.51 49.08 (367.27) (75.45) 3.47 (137.37) | |
| K.P.R Universal Holdings Private Limited K.P.R Industries(india) Limited K.P.R Power Limited Cresco Technology LLP (Formerly known at Cresco Technology Private Limited)) K.P.R Chemicals Limited K.P.R InfraProjects Private Limited | Entity Amount Receivable/(Payable) Amount Receivable/(Payable) Entity Amount Receivable/(Payable) | - | 37.77 - - - | 36.56 - - - | 37.23 - - - (152.76) | (1.51) 70.09 (29.95) - - (352.67) | 0.51 49.08 (367.27) (75.45) 3.47 | |
| K.P.R Universal Holdings Private Limited K.P.R Industries(india) Limited K.P.R Power Limited Cresco Technology LLP (Formerly known accresco Technology Private Limited)) K.P.R Chemicals Limited | Entity Amount Receivable/(Payable) Amount Receivable/(Payable) Entity Entity | - | 37.77 - - - - | 36.56 - - - | 37.23 - - - (152.76) | (1.51) 70.09 (29.95) - - (352.67) | 0.51 49.08 (367.27) (75.45) 3.47 (137.37) | |
| K.P.R Universal Holdings Private Limited K.P.R Industries(india) Limited K.P.R Power Limited Cresco Technology LLP (Formerly known at Cresco Technology Private Limited)) K.P.R Chemicals Limited K.P.R InfraProjects Private Limited | Entity Amount Receivable/(Payable) | - | 37.77 - - - - | 36.56 - - - - | 37.23 - - - (152.76) | (1.51) 70.09 (29.95) - - (352.67) | 0.51 49.08 (367.27) (75.45) 3.47 (137.37) 13.35 | |
| K.P.R Universal Holdings Private Limited K.P.R Industries(india) Limited K.P.R Power Limited Cresco Technology LLP (Formerly known at Cresco Technology Private Limited)) K.P.R Chemicals Limited K.P.R InfraProjects Private Limited | Entity Amount Receivable/(Payable) Amount Receivable/(Payable) Entity | - | 37.77 - - - - | 36.56 - - - | 37.23 - - - (152.76) | (1.51) 70.09 (29.95) - - (352.67) | 0.51 49.08 (367.27) (75.45) 3.47 (137.37) 13.35 (81.62) | |
| K.P.R Universal Holdings Private Limited K.P.R Industries(india) Limited K.P.R Power Limited Cresco Technology LLP (Formerly known as Cresco Technology Private Limited)) K.P.R Chemicals Limited K.P.R InfraProjects Private Limited Sri Lakshmi Egg Farming Private Limited | Entity Amount Receivable/(Payable) | - | 37.77 - - - - | 36.56 - - - - | 37.23 - - - (152.76) | (1.51) 70.09 (29.95) - - (352.67) | 0.51 49.08 (367.27) (75.45) 3.47 (137.37) 13.35 | |
| K.P.R Universal Holdings Private Limited K.P.R Industries(india) Limited K.P.R Power Limited Cresco Technology LLP (Formerly known at Cresco Technology Private Limited)) K.P.R Chemicals Limited K.P.R InfraProjects Private Limited | Entity Amount Receivable/(Payable) Amount Receivable/(Payable) Entity | - | 37.77 - - - - | 36.56 - - - - | 37.23 - - - (152.76) | (1.51) 70.09 (29.95) - - (352.67) - - 0.66 | 0.51 49.08 (367.27) (75.45) 3.47 (137.37) 13.35 (81.62) | |

| Related Party Disclosure - Outstanding | Balances as at Balance Sheet Date | | | | | | |
|--|-----------------------------------|-------------------|----------------|----------------|----------------|----------------|----------------|
| Particulars | Individual/Entity - | | | Ended | | | |
| raruculars | Individual/Entity | December 31, 2018 | March 31, 2018 | March 31, 2017 | March 31, 2016 | March 31, 2015 | March 31, 2014 |
| KPR India Private Limited | Entity | | | | | | |
| | Amount Receivable/ (Payable) for | | | | | | |
| | Purchase, Sales & Expenses | - | 0.99 | 0.94 | (0.00) | - | - |
| Mega Encon Projects Private Limited | Amount Receivable/(Payable) | - | - | - | - | - | 0.01 |
| Kovvuri Papa Reddy | Individual | - | - | - | <u> </u> | - | - |
| | Amount Payable | 1.48 | 2.19 | - | - | 3.36 | 0.81 |
| | Unsecured Loan Payable | - | - | - | - | - | (106.77) |
| Karri Venkata Mukunda Reddy | Individual | | | | | | |
| | Amount Payable | 0.07 | 2.26 | (0.05) | 0.57 | 3.89 | 3.10 |
| | Unsecured Loan Payable | 11.96 | - | - | - | - | (110.70) |
| Kovvuri Raja Sekhar Reddy | Individual | | | | | | |
| | Amount Payable | 0.25 | 5.37 | 1.06 | 3.97 | 0.03 | (2.80) |
| | Unsecured Loan Payable | - | - | 19.00 | | - | (144.99) |
| P.Narayana Rao | Individual | | | | | | |
| · | Amount Payable | 0.14 | 0.06 | 0.06 | 0.06 | - | - |
| Kishan Gopal Tivari | Individual | | | | | | |
| A | Amount Payable | 0.21 | 0.14 | 0.12 | - | - | 0.09 |
| B Satyanarayana Reddy | Individual | | | | | | |
| | Amount Payable | - | - | 0.17 | 0.003 | - | - |

<u>Annexure 40- Restated Standalone Summary Statement of Contingent Liabilities</u>

Contingent Liabilities not provided for and commitments

(Rs in Millions)

| | As at | | | | | | | | |
|--|----------------------|-----------------|-----------------|-----------------|-----------------|----------------|--|--|--|
| Nature of Contingent Liability | December 31, 2018 | March 31, 2018 | March 31, 2017 | March 31, 2016 | March 31, 2015 | March 31, 2014 | | | |
| i. Unexpired guarantees issued on behalf of | | | | | | | | | |
| the company by Banks for which the Company | | | | | | | | | |
| has provided counter guarantee | 1.07 | 14.84 | 6.02 | 5.90 | 8.42 | 8.49 | | | |
| ii. Bills discounted with banks which have not | - | - | - | - | - | - | | | |
| matured | | | | | | | | | |
| iii. Corporate Guarantees issued by Company | - | - | - | | | | | | |
| on behalf of others to Commercial Banks & | | | | | | | | | |
| Financial Institutions | | | | 13.00 | 89.00 | 89.00 | | | |
| iv. Legal Undertakings given to Customs | - | - | - | | | | | | |
| Authorities for clearing the imports | | | | - | - | - | | | |
| v. Claims against the company not | - | - | - | - | - | - | | | |
| acknowledged as debts | | | | | | | | | |
| a. Excise * | 95.04 | 243.20 | 139.52 | 139.52 | 139.52 | 139.52 | | | |
| b.Sales Tax | 1.55 | 1.55 | 1.55 | - | - | - | | | |
| c. Service Tax | - | - | - | - | - | - | | | |
| d. Income Tax ** | 124.96 | 124.96 | 61.88 | 61.88 | 1.33 | - | | | |
| e. Civil Proceedings\$ | 10.00 | 10.00 | 10.10 | 10.10 | 10.10 | 10.10 | | | |
| f. Criminal Cases# | Amount | Amount | Amount | Amount | Amount | - | | | |
| | Unascertainable | Unascertainable | Unascertainable | Unascertainable | Unascertainable | | | | |
| g. Others | - | - | | - | - | | | | |
| vi. Estimated amounts of contracts remaining | - | - | | - | - | - | | | |
| to be executed on Capital Account and not | | | | | | | | | |
| provided for | | | | | | | | | |

* Excise (Rs in Millions)

| Particular | | Issue | CESTAT | Comm.(Appeals) | Total |
|-----------------|---|------------------------|--------|----------------|-------|
| Capital Goods | | Irregular availment | 7.21 | | 7.21 |
| M.N Fertilisers | • | Duty on Micronutrients | - | 30.30 | 30.30 |
| Bio-Fertilisers | | Mis-Classification | - | 57.53 | 57.53 |
| Total | | | | | 95.04 |

** Income Tax (Rs. in Millions)

| Asst.Year | Issue Pending Befor | re Amount | | | | |
|-----------|---|-----------|--|--|--|--|
| 2012-13 | Under 143(3) of Income Tax Act CIT (Appeals) 1961 | 1.33 | | | | |
| 2013-14 | Under 143(3) of Income Tax Act CIT (Appeals) 1961 | 12.72 | | | | |
| 2014-15 | Under 143(3) of Income Tax Act CIT (Appeals) 1961 | 48.13 | | | | |
| 2014-15 | Under 143(3) of Income Tax Act CIT (Appeals) 1961 | 62.78 | | | | |
| | Total | | | | | |

Annexure 40- Restated Standalone Summary Statement of Contingent Liabilities

Contingent Liabilities not provided for and commitments

\$ Civil Proceedings (Rs in Millions)

| Particular | Pending Before | Amount |
|---------------------------------|---|--------|
| Infringement of statutory right | II Additional Judge, Vishakapattnam | 10.00 |
| | | |
| | | |
| 7 | Fotal Control | 10.00 |

Criminal Proceedings

| Particular | Pending Before | Amount |
|---|--|--------|
| It was alleged that there is a violation under the provisions of the Fertilizer Control Order read with the Essential Commodities Act for distributing low quality fertilisers. | Judicial Magistrate First Class at Arkalaguda | - |
| It was alleged that there is a violation under the provisions of the Fertilizer Control Order read with the Essential Commodities Act for distributing low quality fertilisers. | Judicial Magistrate First Class at Badrawathi | - |
| It was alleged that there is a violation under the provisions of the Fertilizer Control Order read with the Essential Commodities Act for distributing low quality fertilisers. | I Additional Chief Metropolitan, Magistrate, Visahakapatnam | - |
| It was alleged that there is a violation under the provisions of the Fertilizer Control Order read with the Essential Commodities Act for distributing low quality fertilisers. | I Additional Chief Metropolitan,Magistrate, Visahakapatnam | - |
| It was alleged that there is a violation under the provisions of the Fertilizer Control Order read with the Essential Commodities Act for distributing low quality fertilisers. | I Additional Chief Metropolitan, Magistrate, Visahakapatnam | - |
| It was alleged that there is a violation under the provisions of the Fertilizer Control Order read with the Essential Commodities Act for distributing low quality fertilisers. | I Additional Chief Metropolitan, Magistrate, Visahakapatnam | - |
| It was alleged that there is a violation under the provisions of the Fertilizer Control Order read with the Essential Commodities Act for distributing low quality fertilisers. | Judicial First Class Magistrate, Vizianagaram | - |
| It was alleged that there is a violation under the provisions of the Fertilizer Control Order read with the Essential Commodities Act for distributing low quality fertilisers. | II Additional Judicial First Class Magistrate, Eluru | - |

Annexure 40- Restated Standalone Summary Statement of Contingent Liabilities

Contingent Liabilities not provided for and commitments

Criminal Proceedings

| Particular | Pending Before | Amount |
|---|---|--------|
| It was alleged that there is a violation under the provisions of the Fertilizer Control Order read with the Essential Commodities Act for distributing low quality fertilisers. | II Additional Judicial First Class Magistrate, Eluru | - |
| It was alleged that there is a violation under the provisions of the Fertilizer Control Order read with the Essential Commodities Act for distributing low quality fertilisers. | Court of Judicial first Class Magistrate, Dharmavaram | - |
| It was alleged that there is a violation under the provisions of the Fertilizer Control Order read with the Essential Commodities Act for distributing low quality fertilisers. | IInd Metropolitan Magistrate Court, Ranga Reddy, Hyderabad | - |
| It was alleged that there is a violation under the provisions of the Fertilizer Control Order read with the Essential Commodities Act for distributing low quality fertilisers. | Addl. Judicial Magistrate First Class, Kareemnagar | - |
| It was alleged that false calim made by the Company. | Dhurva Police Station at Ranchi, Jarkhand | - |
| It was alleged that there is a violation under the provisions of the Fertilizer Control Order read with the Essential Commodities Act for distributing low quality fertilisers. | Judicial First Class Magistrate, Vizianagaram | - |
| It was alleged that there is a violation under the provisions of the Fertilizer Control Order read with the Essential Commodities Act for distributing low quality fertilisers. | Judicial First Class Magistrate, Vizianagaram | - |
| It was alleged that there is a violation under the provisions of the Fertilizer Control Order read with the Essential Commodities Act for distributing low quality fertilisers. | Court of VI Additional Judicial First Class Magistrate, Guntur | - |
| It was alleged that there is a violation under the provisions of the Fertilizer Control Order read with the Essential Commodities Act for distributing low quality fertilisers. | Chief Judicial Magistrate, Kalamnuri, Maharastra | - |

Annexure 41 - Restated Standalone Summary Statement of Accounting Ratios

| | | | As | at | | |
|--|--------------|-----------|-----------|-----------|-----------|-----------|
| Particulars | December 31, | March 31, |
| | 2018 | 2018 | 2017 | 2016 | 2015 | 2014 |
| A Net Worth, As restated | 2412.59 | 2155.45 | 1877.41 | 1658.43 | 1497.18 | 1273.92 |
| B Net profit after tax and extraordinary items, as restated | 265.81 | 282.56 | 217.57 | 234.62 | 270.31 | 269.04 |
| Weighted average number of equity shares considered (\$) (#) | | | | | | |
| C For basic earnings per share | 85.46 | 85.46 | 85.46 | 85.46 | 85.46 | 85.46 |
| D For diluted earnings per share | 85.46 | | | | | |
| Earnings per share Rs. 10 each | 05.40 | 03.40 | 03.40 | 03.40 | 05.40 | 05.40 |
| E Restated basic earnings per share (B/C) | 3.11 | 3.31 | 2.55 | 2.75 | 3.16 | 3.15 |
| F Restated diluted earnings per share (B/D) | 3.11 | 3.31 | 2.55 | 2.75 | 3.16 | 3.15 |
| G Return on net worth (%) (B/A) | 11.02 | 13.11 | 11.59 | 14.15 | 18.05 | 21.12 |
| H Number of shares considered (#) | 85.46 | 85.46 | 85.46 | 85.46 | 85.46 | 85.46 |
| I Net assets value per share of Rs.10 each (A/H) | 28.23 | 25.22 | 21.97 | 19.41 | 17.52 | 14.91 |
| J Face value (Rs.) | 10 | 10 | 10 | 10 | 10 | 10 |

Notes:

1 The above ratios are calculated as under:

- a) Basic earnings per share = Net profit/(loss) after tax, as restated attributable to shareholders / Weighted average number of shares outstanding for the year / period.
- b) Diluted earnings per share = Net profit/(loss) after tax, as restated / Weighted average number of diluted equity shares outstanding during the year / period.
- c) Return of net worth (%) = Net profit/(loss) after tax, as restated / Net worth as restated as at year or period end
- d) Net asset value per share (Rs.) = Net worth as restated / Number of equity shares as at year or period end
- 2 Weighted average number of equity shares is the number of equity shares outstanding at the beginning of the year adjusted by the number of equity shares issued during the year multiplied by the time weighting factor. The timeweighting factor is the number of days for which the specific shares are outstanding as a proportion of total number of days during the year.
- 3 Net worth for ratios mentioned in note 1(c) and 1(d) is = Equity share capital + Other Eqity (including Securities Premium, (Deficit)/surplus in Statement of Profit and Loss).
- 4 Earnings per share calculations are in accordance with Accounting Standard 20 Earnings per share, notified under the Companies (Accounting Standards) Rules 2006, as amended.
- 5 The figures disclosed above are based on the restated standalone summary statement of assets and liabilities of the Company.
- 6 The above statement should be read with the notes to Restated Standalone Summary Statements of Assets and Liabilities, Restated Standalone Summary Statements of Profit and Losses and Restated Standalone Summary Statements of Cash Flows appearing in Annexure 4 and 5.
 - (\$) The company has issued Bonus Shares duirng the F Y 2013-14, the same has been adjusted for the F Y 2012-13, 2011-12 and 2010-11.
 - (#) The Company has declared bonus shares in the ratio of 5: 1 to all existing shares holders which has been approved by the share holders in extra ordinary general meeting held on 10 February 2014 and has been alloted to the equity shareholders pursuant to the resolution passed by Board of Directors on 25 February 2014. Accordingly, the number of equity shares outstanding as on 25 February 2014 amounting to 85,464,000 and face value of shares of Rs. 10 each has been considered for computation of basis and diluted earnings per share and Net asset value per share for the year ended 31 March 2011, 2012, 2013, post adjustment for the impact of bonus issue.

Annexure 42 - Restated Standalone Summary Statement of Employee Benefits

The Company has a defined benefit gratuity plan. Every employee who has completed five years or more of service is eligible for gratuity on retirement or separation at the rate of 15 days' last drawn basic salary for each completed year of service. The scheme is unfunded.

The following tables summarize the components of net benefit expense recognized in the statement of profit and loss and the funded status and amounts recognized in the balance sheet.

Gratuity

| Particulars | December 31, 2018 | March 31, 2018 | March 31, 2017 | March 31, 2016 | March 31, 2015 | March 31, 2014 |
|--|-------------------|----------------|----------------|----------------|----------------|----------------|
| Obligation at the beginning of the year/period | 14.69 | 13.75 | 10.34 | 6.10 | 3.21 | 2.42 |
| Obligation acquired on acquisition during the year/period | - | - | - | - | - | - |
| Interest on defined benefit obligation | - | 0.92 | 0.72 | 0.47 | 0.29 | 0.19 |
| Service cost* | 1.79 | 3.25 | 2.73 | 1.56 | 1.69 | 0.99 |
| Benefits Paid | - | (1.45) | (1.46) | 0.00 | 0.00 | 0.00 |
| Actuarial (gains)/loss | - | (1.78) | 1.43 | 2.20 | 0.91 | -0.39 |
| Obligation at the year/period end | 16.48 | 14.69 | 13.75 | 10.34 | 6.10 | 3.21 |
| Plan assets at year beginning, at fair value | - | - | - | - | - | - |
| Plan assets acquired on acquisition during the year/period | - | - | - | - | - | - |
| Expected return on plan assets (estimated) | - | - | - | - | ı | ı |
| Actuarial gain / (loss) | - | - | - | - | - | - |
| Contributions | - | - | 1 | - | - | - |
| Benefits settled | - | - | - | - | - | - |
| Plan assets at year end, at fair value | - | - | - | - | - | - |
| Reconciliation of present value of the obligation and the fair value of the plan assets: | - | - | _ | _ | - | - |

| Closing obligations | 16.48 | 14.69 | 13.75 | 10.34 | 6.10 | 3.21 |
|---|-------|-------|-------|-------|------|------|
| Closing fair value of plan assets | - | - | - | - | - | - |
| Asset / (liability) recognised in the balance sheet | 16.48 | 14.69 | 13.75 | 10.34 | 6.10 | 3.21 |
| Current | 2.02 | 1.80 | 1.80 | 1.30 | 0.71 | 0.41 |
| Non Current | 14.41 | 12.89 | 11.95 | 9.04 | 5.39 | 2.79 |

Gratuity cost for the year

| | December | March | March | March | March | March |
|-------------------------------------|---------------------------|--------------------------|---------------------------|---------------------------|---------------------------|---------------------------|
| Particulars | 31, 2018 | 31, 2018 | 31, 2017 | 31, 2016 | 31, 2015 | 31, 2014 |
| Service Cost* | 1.79 | 3.25 | 2.73 | 1.56 | 1.69 | 0.99 |
| Interest Cost | - | 0.92 | 0.72 | 0.47 | 0.29 | 0.19 |
| Benefits paid | - | - | - | - | - | - |
| Actuarial (gain)/loss on obligation | - | (1.78) | 1.43 | 2.20 | 0.91 | -0.39 |
| Past service cost | - | - | - | - | - | - |
| Net gratuity cost | 1.79- | 2.39 | 4.87 | 4.24 | 2.89 | 0.79 |
| Assumptions | - | | - | - | - | - |
| Interest rate | 7.68% - 7.68 % | 6.69% - 7.68 % | 7.46% - 6.69 % | 7.77% - 7.46% | 9.19% - 7.77% | 8.06% - 9.19% |
| salary increase | 3.00% - 3.00% | 3.00% - 3.00% | 3.00% - 3.00% | 3.00% - 3.00% | 3.00% - 3.00% | 3.00% - 3.00% |
| Attrition rate | 3.00% - 3.00% | 3.00% - 3.00% | 3.00% - 3.00% | 3.00% - 3.00% | 3.00% - 3.00% | 3.00% - 3.00% |
| Mortality table | IALM (2006-08) Ult. | IALM (2006-08) Ult | IALM (2006-08) Ult. | IALM (2006-08) Ult. | IALM (2006-08) Ult. | IALM (2006-08) Ult. |

COMPENSATEDABSENCE (PL) PLAN

| Particulars | December 31, 2018 | March 31, 2018 | March 31, 2017 | March 31, 2016 | March 31, 2015 | March 31, 2014 |
|--|-------------------|----------------|----------------|----------------|----------------|----------------|
| | 31, 2016 | 31, 2018 | 31, 2017 | 31, 2010 | 31, 2015 | 31, 2014 |
| Obligation at the beginning of the year/period | 13.42 | 6.66 | 2.76 | 1.45 | - | - |
| Obligation acquired on acquisition during the year/period | - | - | - | - | - | - |
| Interest on defined benefit obligation | - | 0.13 | 0.19 | 0.11 | | - |
| Service cost* | 5.37 | 2.83 | 1.19 | 1.24 | 1.31 | - |
| Benefits Paid | - | 0.39 | (0.41) | | | |
| Actuarial (gains)/loss | - | (3.18) | (1.81) | (0.04) | 0.14 | - |
| Obligation at the year/period end | 18.79 | 6.05 | 1.93 | 2.76 | 1.45 | - |
| Plan assets at year beginning, at fair value | - | - | - | - | - | - |
| Plan assets acquired on | - | - | - | - | - | - |
| acquisition during the year/period | | 7.27 | 4.72 | 0.07 | | |
| Expected return on plan assets (estimated) | - | 7.37 | 4.73 | 0.27 | - | - |
| Actuarial gain / (loss) | - | - | - | - | - | - |
| Contributions | - | - | - | - | - | - |
| Benefits settled | - | - | - | - | - | - |
| Plan assets at year/period end, at fair value | - | 7.37 | 4.73 | 0.27 | - | - |
| Reconciliation of present value of the obligation and the fair value of the plan assets: | - | - | - | - | - | - |
| Closing obligations | 18.79 | 13.42 | 6.66 | 3.03 | 1.70 | - |
| Closing fair value of plan assets | - | - | - | - | - | - |
| Asset / (liability) recognised in the balance sheet | 18.79 | 13.42 | 6.66 | 3.03 | 1.70 | - |
| To be Included in Employee Salaries | - | - | - | - | - | - |
| Current | 16.74 | 11.96 | 5.03 | 0.63 | 0.28 | - |
| Non Current | 2.05 | 1.46 | 1.63 | 2.41 | 1.42 | - |

COMPENSATED ABSENCE FOR THE PERIOD/YEAR

| Particulars | December 31, 2018 | March 31, 2018 | March 31, 2017 | March 31, 2016 | March 31, 2015 | March 31, 2014 |
|-------------------------------------|---------------------------|---------------------------|----------------------------|----------------------------|----------------------------|----------------------------|
| Service Cost* | 5.37 | 2.83 | 1.19 | 1.24 | 1.31 | - |
| Interest Cost | - | 0.13 | 0.19 | 0.11 | - | - |
| Benefits paid | - | - | - | - | - | - |
| Actuarial (gain)/loss on obligation | - | (3.18) | (1.81) | (0.04) | 0.39 | - |
| Past service cost | - | 7.37 | 4.46 | | - | - |
| Net Cost | - | - | - | - | - | - |
| Assumptions | - | - | - | - | - | - |
| Interest rate | 7.68% - 7.68 % | 6.69% - 7.68 % | 7.46% - 6.69 % | 7.77% - 7.46% | 9.19% - 7.77% | 8.06% - 9.19% |
| salary increase | 3.00% - 3.00% | 3.00% - 3.00% | 3.00% - 3.00% | 3.00% - 3.00% | 3.00% - 3.00% | 3.00% - .P3.00% |
| Attrition rate | 3.00% - 3.00% | 3.00% - 3.00% | 3.00% - 3.00% | 3.00% - 3.00% | 3.00% - 3.00% | 3.00% - 3.00% |
| Mortality table | IALM (2006-08) Ult. | IALM (2006- 08) Ult | IALM (2006- 08) Ult. | IALM (2006- 08) Ult. | IALM (2006- 08) Ult. | IALM (2006- 08) Ult. |

^(*) The Provision for Gratuity and Leave Encashment for the period ended December 31, 2018 has been made in proportion to the Previous Year i.e., 2017-18.

Annexure 43- Restated Standalone Summary Statement of Segment Report

a. Primary Business Segments:

Business Segments:

Segments have been identified and reported taking into account the nature of products, the differing risk and returns, the organization structure and the internal financial reporting scheme.

The company has identified the following segments as its reportable segments:

- 1. Fertilizers
- 2. Chemicals
- 3. Pesticides

Annexure 43. a Restated Standalone Summary of Segment Reporting - Primary Business Segments

| Dead colour | As at December 31, 2018 | | | | | | | |
|--|-------------------------|-----------|------------|--------------|----------|--|--|--|
| Particulars | Fertilizers | Chemicals | Pesticides | Un allocated | Total | | | |
| Segment Revenue | | | | | | | | |
| External Sales | 2,848.78 | 728.95 | 1,043.10 | - | 4,620.83 | | | |
| | 2,848.78 | 728.95 | 1,043.10 | - | 4,620.83 | | | |
| Segment Result | | | | | | | | |
| Profit before Unallocated Expenses/Income | 202.69 | 51.86 | 74.22 | - | 328.77 | | | |
| Unallocated Expenses net of Unallocated Income | - | - | - | (10.52) | (10.52) | | | |
| Profit Before Exceptional Items | 202.69 | 51.86 | 74.22 | 10.52 | 339.29 | | | |
| Less : Exceptional Items | _ | _ | _ | _ | _ | | | |
| Profit Before Tax | 202.69 | 51.86 | 74.22 | 10.52 | 339.29 | | | |
| Less : Tax Expenses | | | | 76.46 | 76.46 | | | |
| Profit from Continuing Operations | 202.69 | 51.86 | 74.22 | (65.94) | 262.83 | | | |
| Add: Profit from Discontinuing Operations | _ | _ | - | - | - | | | |
| Profit for the Year | 202.69 | 51.86 | 74.22 | (65.94) | 262.83 | | | |
| Other Information | _ | - | - | - | - | | | |
| Segment Assets | 6,737.48 | 871.81 | 984.51 | 835.60 | 9,429.40 | | | |
| Segment Liabilities | 2,916.73 | 746.33 | 1,067.99 | 3,447.91 | 8,178.96 | | | |
| Capital Expenditure | _ | _ | _ | - | _ | | | |
| Depreciation | 798.16 | 276.46 | 21.77 | 154.05 | 1,250.44 | | | |

| Particulars | | A | as on March 31, 2018 | 3 | |
|--|-------------|-----------|----------------------|--------------|----------|
| Tarticulars | Fertilizers | Chemicals | Pesticides | Un allocated | Total |
| Segment Revenue | | | | | |
| External Sales | 3,551.56 | 618.42 | 1,550.16 | - | 5,720.14 |
| | 3,551.56 | 618.42 | 1,550.16 | - | 5,720.14 |
| Segment Result | , | | , | | , |
| Profit before Unallocated Expenses/Income | 215.18 | 37.47 | 93.91 | - | 346.56 |
| Unallocated Expenses net of Unallocated Income | _ | - | _ | (14.74) | (14.74) |
| Profit Before Exceptional Items | 215.18 | 37.47 | 93.91 | 14.74 | 361.30 |
| Less : Exceptional Items | _ | _ | _ | _ | _ |
| Profit Before Tax | 215.18 | 37.47 | 93.91 | 14.74 | 361.30 |
| Less : Tax Expenses | _ | _ | _ | 79.73 | 79.73 |
| Profit from Continuing Operations | 215.18 | 37.47 | 93.91 | (64.99) | 281.57 |
| Add: Profit from Discontinuing Operations | _ | | | , , | |
| Profit for the Year | 215.18 | 37.47 | 93.91 | (64.99) | 281.57 |
| Other Information | _ | - | - | - | - |
| Segment Assets | 6,634.00 | 760.49 | 1,114.63 | 842.40 | 9,351.52 |
| Segment Liabilities | 3,028.38 | 527.32 | 1,321.81 | 3,366.33 | 8,243.84 |
| Capital Expenditure | - | - | - | - | - |
| Depreciation | 713.85 | 232.58 | 18.16 | 143.09 | 1,107.68 |

| | | A | s at March 31, 2017 | | |
|--|-------------|-----------|---------------------|--------------|----------|
| Particulars | Fertilizers | Chemicals | Pesticides | Un allocated | Total |
| Segment Revenue | | | | | |
| External Sales | 4,102.28 | 445.55 | 1,017.01 | - | 5,564.84 |
| | 4,102.28 | 445.55 | 1,017.01 | - | 5,564.84 |
| Segment Result | | | | | |
| Profit before Unallocated Expenses/Income | 150.12 | 8.66 | 27.37 | - | 186.14 |
| Unallocated Expenses net of Unallocated Income | - | - | - | (75.34) | (75.34) |
| Profit Before Exceptional Items | 150.12 | 8.66 | 27.37 | 75.34 | 261.48 |
| Less: Exceptional Items | - | - | - | - | - |
| Profit Before Tax | 150.12 | 8.66 | 27.37 | 75.34 | 261.48 |
| Less: Tax Expenses | - | - | - | 45.13 | 45.13 |
| Profit from Continuing Operations | 150.12 | 8.66 | 27.37 | 30.21 | 216.35 |
| Add: Profit from Discontinuing Operations | - | - | - | - | - |
| Profit for the Year | 150.12 | 8.66 | 27.37 | 30.21 | 216.35 |
| Other Information | - | - | - | - | - |
| Segment Assets | 6,931.53 | 659.21 | 907.34 | 985.13 | 9,483.29 |
| Segment Liabilities | 4,288.92 | 465.82 | 1,063.28 | 2,761.26 | 8,579.27 |
| Capital Expenditure | 1.43 | - | - | - | 1.43 |
| Depreciation | 604.41 | 171.24 | 15.95 | 113.85 | 905.45 |

| Particulars | | A | s at March 31, 2016 | | |
|--|-------------|-----------|---------------------|--------------|----------|
| | Fertilizers | Chemicals | Pesticides | Un allocated | Total |
| Segment Revenue | | | | | |
| External Sales | 4,075.05 | 450.97 | 1,003.18 | - | 5,529.21 |
| | 4,075.05 | 450.97 | 1,003.18 | - | 5,529.21 |
| Segment Result | | | | | |
| Profit before Unallocated Expenses/Income | 316.72 | 18.26 | 57.74 | - | 392.72 |
| Unallocated Expenses net of Unallocated Income | - | - | - | 71.08 | 71.08 |
| Profit Before Exceptional Items | 316.72 | 18.26 | 57.74 | (71.08) | 321.64 |
| Less : Exceptional Items | - | - | - | - | - |
| Profit Before Tax | 316.72 | 18.26 | 57.74 | (71.08) | 321.64 |
| Less : Tax Expenses | - | - | - | 99.18 | 99.18 |
| Profit from Continuing Operations | 316.72 | 18.26 | 57.74 | (170.26) | 222.46 |
| Add: Profit from Discontinuing Operations | - | - | - | - | - |
| Profit for the Year | 316.72 | 18.26 | 57.74 | (170.26) | 222.46 |
| Other Information | - | - | - | - | |
| Segment Assets | 5,907.35 | 665.21 | 981.35 | 1,135.57 | 8,689.47 |
| Segment Liabilities | 3,920.60 | 433.88 | 965.16 | 2,663.09 | 7,982.72 |
| Capital Expenditure | 4.38 | - | - | - | 4.38 |
| Depreciation | 445.63 | 169.34 | 13.72 | 82.44 | 711.13 |

| Particulars | | A | s at March 31, 2015 | | |
|--|-------------|-----------|---------------------|--------------|----------|
| | Fertilizers | Chemicals | Pesticides | Un allocated | Total |
| Segment Revenue | | | | | |
| External Sales | 3,971.88 | 600.01 | 1,166.38 | - | 5,738.27 |
| External bailes | 3,971.88 | 600.01 | 1,166.38 | - | 5,738.27 |
| Segment Result | | | | | |
| Profit before Unallocated Expenses/Income | 293.63 | 35.92 | 73.72 | - | 403.26 |
| Unallocated Expenses net of Unallocated Income | - | - | - | 19.04 | 19.04 |
| Profit Before Exceptional Items | 293.63 | 35.92 | 73.72 | (19.04) | 384.22 |
| Less : Exceptional Items | - | - | - | 6.64 | 6.64 |
| Profit Before Tax | 293.63 | 35.92 | 73.72 | (25.68) | 377.58 |
| Less : Tax Expenses | - | - | - | 117.65 | 117.65 |
| Profit from Continuing Operations | 293.63 | 35.92 | 73.72 | - | 259.94 |
| Add: Profit from Discontinuing Operations | - | - | - | - | - |
| Profit for the Year | 293.63 | 35.92 | 73.72 | - | 259.94 |
| Other Information | _ | _ | _ | _ | - |
| Segment Assets | 5,023.91 | 827.31 | 1,190.82 | 767.62 | 7,809.66 |
| Segment Liabilities | 260.69 | 39.38 | 76.55 | 3,538.47 | 3,915.10 |
| Capital Expenditure | 35.76 | - | - | - | 35.76 |
| Depreciation | 363.19 | 110.06 | 9.58 | 57.86 | 540.69 |

| | | A | s at March 31, 2014 | | |
|--|-------------|-----------|---------------------|--------------|----------|
| Particulars | Fertilizers | Chemicals | Pesticides | Un allocated | Total |
| Segment Revenue | | | | | |
| External Sales | 4,443.44 | 432.55 | 1,053.48 | - | 5,929.47 |
| | 4,443.44 | 432.55 | 1,053.48 | - | 5,929.47 |
| Segment Result | | | | | |
| Profit before Unallocated Expenses/Income | 434.45 | 26.61 | 76.89 | - | 537.95 |
| Unallocated Expenses net of Unallocated Income | - | - | - | 78.44 | 78.44 |
| Profit Before Exceptional Items | 434.45 | 26.61 | 76.89 | | 459.51 |
| Less: Exceptional Items | - | - | - | 47.71 | 47.71 |
| Profit Before Tax | 434.45 | 26.61 | 76.89 | | 411.80 |
| Less : Tax Expenses | - | - | - | 144.93 | 144.93 |
| Profit from Continuing Operations | 434.45 | 26.61 | 76.89 | | 266.87 |
| Add: Profit from Discontinuing Operations | - | - | - | - | 2.46 |
| Profit for the Year | 434.45 | 26.61 | 76.89 | - | 269.33 |
| Other Information | | | | | |
| Segment Assets | 4,902.07 | 856.29 | 1,078.74 | 355.07 | 7,192.18 |
| Segment Liabilities | 2,681.25 | 261.01 | 635.69 | 3,532.46 | 7,110.40 |
| Capital Expenditure | 40.35 | - | - | | 40.35 |
| Depreciation | 252.35 | 91.20 | 16.40 | 41.48 | 401.44 |

Annexure 43.b.Secondary Business Segments Geographical Segments:

The Company sells its products mainly within India where the conditions prevailing are uniform. Since the sales are within India, no separate geographical segment.

Annexure 44 - Restated Standalone Summary Statement of Finance Lease

(Rs. in Millions)

| Particulars | December | March 31, |
|-----------------------|----------|-----------|-----------|-----------|-----------|-----------|
| | 31, 2018 | 2018 | 2017 | 2016 | 2015 | 2014 |
| | | | | | | |
| Amount of Finance | 0.83 | 29.72 | 29.72 | 27.97 | 25.13 | 27.64 |
| Lease | | | | | | |
| Less: lease amount | 0.52 | 29.10 | 26.05 | 15.93 | 13.30 | 12.49 |
| repaid during the | | | | | | |
| period | | | | | | |
| Amount Outstanding | 0.31 | 0.62 | 3.67 | 12.04 | 11.83 | 15.15 |
| at the end of the | 0.51 | 0.02 | 3.07 | 12.01 | 11.03 | 13.13 |
| Period | | | | | | |
| | | | | | | |
| Amount Payable not | 0.31 | 0.41 | 3.41 | 2.94 | 7.55 | 10.07 |
| later than one year | | | | | | |
| Amount Payable later | - | 0.21 | 0.27 | 9.10 | 4.28 | 5.08 |
| than one year but not | | | | | | |
| later than five years | | | | | | |
| | | | | | | |

Operating lease rents recognized in the statement of Profit & Loss during the year

Annexure 45 - Restated Standalone Summary Statement of Earnings per Share

(Rs. in Millions)

| Particulars | December 31, 2018 | March 31, 2018 | March 31, 2017 | March 31, 2016 | March 31, 2015 | March 31, 2014 |
|--|-------------------|-------------------|-------------------|-------------------|-------------------|----------------|
| Profit After Tax (Million.) | 265.81 | 282.56 | 217.57 | 234.62 | 270.31 | 269.04 |
| Weighted Average No. of Shares (Basic) | 85.46 | 85.46 | 85.46 | 85.46 | 85.46 | 85.46 |
| Weighted Average No. of Shares (Diluted) | 85.46 | 85.46 | 85.46 | 85.46 | 85.46 | 85.46 |
| EPS (Basic) | (#)3.11 | 3.31 | 2.55 | 2.75 | 3.16 | 3.15 |
| EPS (Diluted) | (#)3.11 | 3.31 | 2.55 | 2.75 | 3.16 | 3.15 |

(#) Not Annualised

Annexure 46 - Restated Standalone Summary Statement of Details of discontinued operations (Rs. in Millions)

| Particulars | Particulars | December | March | March | March | March | March 31, 2014 |
|---|---------------------------|----------|----------|----------|----------|----------|---|
| | | 31, 2018 | 31, 2018 | 31, 2017 | 31, 2016 | 31, 2015 | 31, 2014 |
| Description of the discontinuing operation(s) | - | - | | - | - | - | Power Generati on through Wind Mills |
| Business or Geographical segment(s) | - | - | | - | - | - | - |
| The date and nature of initial disclosure event | - | - | | - | - | - | - |
| The date or period in which the discontinuance is expected to be completed | - | - | - | - | - | - | - |
| The carrying amounts, as of the balance sheet date, of the total assets to be disposed of and the total liabilities to be settled | - | - | | - | - | - | - |
| The amount of the revenue and | Income | - | | - | - | - | 19.02 |
| expenses in respect of the | Expenditure | - | | - | - | - | - |
| ordinary activities attributable to the discounting | Operation& Maintenance | - | | - | - | - | 4.29 |
| operation during the current | Depreciation | - | | - | - | - | - |
| financial reporting period | Interest on Loan | - | | - | - | - | 11.00 |

| | | | | | 3.73 |
|---|---|------|---|---|------|
| - | _ | - | - | _ | 3.73 |
| | | | | | |
| | | | | | |
| | | | | | |
| | | | | | |
| | | | | | |
| | | | | | |
| | | | | | |
| | | | | | |
| | | | | | |
| | | | | | |
| | | | | | |
| | | | | | |
| - | - | - | - | - | - |
| | | | | | |
| | | | | | |
| | | | | | |
| | | | | | |
| | | | | | |
| | | | | | |
| | | | | | |
| | | | | | |
| | | | | | |
| | | | | | |
| | | | | | |
| | - | | | | |

Annexure 47 - Restated Standalone Summary Statement of Un-hedged Foreign Currency Exposure

The year/period end Foreign Currency Exposure that have not been hedged by a derivative instrument or otherwise are as below:

Un-hedged Foreign Currency

(Rs. in Millions)

| | | | | (====================================== | | | | | |
|----------------|-------------------|-------------------|-------------------|---|-------------------|-------------------|--|--|--|
| Particulars | December 31, 2018 | March 31, 2018 | March 31, 2017 | March 31, 2016 | March 31, 2015 | March 31, 2014 | | | |
| Trade Payables | 316.42 | 757.39 | 1,068.55 | 388.06 | 531.94 | 1,170.45 | | | |

Annexure 48

a) Restated Standalone Summary Statement of Additional Information Pursuant to the Part II of Schedule III to the Companies Act, 2013

Payment to Statutory Auditors

(Rs. in Millions)

| , | | (| | | | |
|-------------------------|----------------------|-------------------|-------------------|-------------------|-------------------|-------------------|
| Particulars | December 31, 2018 | March 31, 2018 | March 31, 2017 | March 31, 2016 | March 31, 2015 | March 31, 2014 |
| For Audit | 1.13 | 1.50 | 1.50 | 1.50 | 0.90 | 0,90 |
| For Taxation Matters | 0.15 | 0.20 | 0.20 | 0.20 | 0.22 | 0.17 |
| For Other Services | - | - | - | 0.10 | 0.11 | 0.06 |

Value of Imports on CIF

(Rs. in Millions)

| Particulars | December 31, 2018 | March 31, 2018 | March 31, 2017 | March 31, 2016 | March 31, 2015 | March 31, 2014 |
|---------------|----------------------|-------------------|-------------------|-------------------|-------------------|-------------------|
| Raw Materials | 11.07 | 290.85 | 349.01 | 635.23 | 766.59 | 730.83 |
| Traded Goods | - | - | 786.05 | - | - | - |
| Capital Goods | - | - | - | - | - | - |

Expenditure in Foreign Currency

(Rs. in Millions)

| Particulars | December 31, 2018 | March 31, 2018 | March 31, 2017 | March 31, 2016 | March 31, 2015 | March 31, 2014 |
|-------------|----------------------|-------------------|-------------------|-------------------|-------------------|-------------------|
| Travelling | - | - | - | - | 0.71 | 1.92 |
| Consultancy | - | - | | - | 1.42 | - |
| Others | - | - | 0.24 | 0.47 | 0.46 | - |

b) Summary Statement of CSR Expenditure

(Rs. in Millions)

| Particulars | December 31, 2018 | March 31, 2018 | March 31, 2017 | March 31, 2016 | March 31, 2015 | March 31, 2014 |
|--|-------------------|-------------------|-------------------|-------------------|-------------------|-------------------|
| Gross Amount Required to be Spent by the Company | 6.30 | 6.50 | 7.43 | 6.98 | 8.51 | - |
| Amount Spent | 0.19 | 0.19 | 1.42 | 1.39 | 0.31 | 1 |

c) Confirmation of Balances

Up to March 31, 2018, confirmations of balances from the trade receivables are yet to be received in few cases. However in the case of balances under Trade payables, Advances to suppliers & others and advances from customers are subject to confirmations. For the Period ended December 31, 2018, the Company has not sent any letter seeking balance confirmation from the trade receivables, trade payables, advances to suppliers & others and advances from customers.

RESTATED CONSOLIDATED FINANCIAL STATEMENTS

EXAMINATION REPORT ON RESTATED CONSOLIDATED FINANCIAL STATEMENTS AS REQUIRED UNDER SECTION 26 OF COMPANIES ACT, 2013, READ WITH RULE 4 OF COMPANIES (PROSPECTUS AND ALLOTMENT OF SECURITIES) RULES, 2014

TO THE BOARD OF DIRECTORS OF K.P.R Agrochem Limited

8-256, Tata Nagar, Balabhadrapuram, East Godavari, Andhra Pradesh -533 343

Dear Sirs.

- 1. We have examined the attached Restated Consolidated Financial Statements comprising Restated Consolidated Summary Statement of Assets and Liabilities; Restated Consolidated Summary Statement of Profit and Loss; Restated Consolidated Cash Flow Statement; Restated Consolidated Summary Statement of Changes in Equity and other financial information of K.P.R. Agrochem Limited ("the Company") as at and for the nine months period ended December 31, 2018 and as at financial years ended March 31, 2018, March 31, 2017, March 31, 2016, March 31, 2015 and March 31, 2014 together with the annexures and notes thereto ("the Restated Consolidated Financial Statements"), as approved by the Board of Directors of the Company at their meeting held on January 28, 2019 for the purpose of inclusion in the offer document prepared by the Company in connection with its proposed Initial Public Offer (IPO) prepared in terms of the requirements of:
 - a) Section 26 of the Companies Act, 2013 ("**the Act**") read with Rule 4 of Companies (Prospectus and Allotment of Securities) Rules, 2014 ("the Rules) to the extent applicable and
 - b) the Securities and Exchange Board of India (Issue of Capital and Disclosure Requirements) Regulations, 2018, provisions of Securities and Exchange Board of India Act, 1992 ("ICDR Regulations") read with SEBI Circular No. SEBI/HO/CFD/DIL/CIR/P/2016/47 dated March 31, 2016 on clarification regarding applicability of Indian Accounting Standards to disclosure in offer documents.

The preparation of the Restated Consolidated Financial Information is the responsibility of the Management of the Company for the purpose set out in paragraph 9 below. The Management's responsibility includes designing, implementing and maintaining adequate internal control relevant to the preparation and presentation of the Restated Consolidated Financial Information. The Management is also responsible for identifying and ensuring that the Company complies with the Rules and ICDR Regulations.

- 2. We have examined such Restated Consolidated Financial Statements taking into consideration
 - a) The terms of reference and terms of our engagement agreed upon with you in accordance with our engagement letter dated January 28, 2019 in connection with the proposed IPO of the Company and;
 - b) The Guidance Note on Reports in Company Prospectuses (Revised 2016) issued by the Institute of Chartered Accountants of India ("ICAI") ("The Guidance Note").
- 3. These Restated Consolidated Financial Information have been compiled by the Management from:
 - a) The audited Consolidated financial statements of the Company as at and for the nine months period ended December 31, 2018, prepared in accordance with Indian Accounting Standards (Ind AS) prescribed under section 133 of the Companies Act, 2013 read with Companies (Indian Accounting Standards) Rules, 2015 and Companies (Indian Accounting Standards) (Amendment) Rules, 2016 and other relevant provisions of the Act, and on which we have expressed an unmodified audit opinion vide our report dated January 28, 2019 which have been approved by the Board of Directors at their Board meeting held on January 28, 2019.

- b) The audited Consolidated financial statements of the Company as at and for the year ended March 31, 2018 prepared in accordance with Indian Accounting Standards (Ind AS) prescribed under section 133 of the Companies Act, 2013 read with Companies (Indian Accounting Standards) Rules, 2015 and Companies (Indian Accounting Standards) (Amendment) Rules, 2016 and other relevant provisions of the Act, which has been approved by the Board of Directors at their Board meeting held on September 3, 2018. The audit for the financial year 2017-18 was conducted by us and these audited Consolidated financial statements have been adjusted for the differences in the accounting principles adopted by the Company on transition to Ind AS, which have also been examined by us;
- c) The audited Consolidated financial statements have been compiled by the Management for and as at financial years ended March 31, 2017, March 31, 2016, March 31, 2015 and March 31, 2014 which have been approved by Board of directors at their meetings held on August 24, 2017, July 31, 2016, July 17, 2015 and July 30, 2014 respectively, which is prepared in accordance with Companies (Accounting Standards) Rules, 2006, as amended, other accounting principles generally accepted in India and the other relevant provisions of the Act. These audited Consolidated financial statements have been adjusted for the differences in the accounting principles adopted by the Company on transition to Ind AS which have been examined by us;
- d) Audit of the financial statements for the fiscal year 2015 and 2014 was conducted by previous statutory auditors M/s Kumar & Giri, Chartered Accountants. For the purpose of restated Consolidated financial statements, we have relied upon the financial statements audited by M/s. Kumar & Giri, Chartered Accountants for the fiscals 2015 and 2014.
- 4. Based on our examination, in accordance with the requirements of Section 26 of Part I of Chapter III of the Act read with the Rules, the SEBI ICDR Regulations and the Guidance Note, as amended from time to time and in terms of our engagement agreed with you, we further report that:
 - The Restated Consolidated Summary Statement of Assets and Liabilities of the Company as at December 31, 2018, March 31, 2018, March 31, 2017, March 31, 2016, March 31, 2015 and March 31,2014 examined by us, as set out in **Annexure 1** to this examination report are after making adjustments and regrouping as in our opinion were appropriate and more fully described in the statement of significant accounting policies in **Annexure 5** and the Statement of Adjustments to the audited financial statements in **Annexure 6**.
 - b) The Restated Consolidated Summary Statement of Profit and Loss of the Company for the nine months period ended December 31, 2018 and for the years ended March 31, 2018, March 31, 2017, March 31, 2016, March 31, 2015 and March 31,2014 examined by us, as set out in **Annexure 2** to this examination report are after making adjustments and regrouping as in our opinion were appropriate and more fully described in the statement of significant accounting policies in **Annexure 5** and the Statement of Adjustments to the audited financial statements in **Annexure 6**.
 - c) The Restated Consolidated Summary Statement of Cash Flows of the Company for the nine months period ended December 31, 2018 and for the years ended March 31, 2018, March 31, 2017, March 31, 2016, March 31, 2015 and March 31,2014 examined by us, as set out in **Annexure 3** to this examination report are after making adjustments and regrouping as in our opinion were appropriate and more fully described in the statement of significant accounting policies in **Annexure 5** and the Statement of Adjustments to the audited financial statements in **Annexure 6**.
 - d) The Restated Consolidated Summary Statement of Changes in Equity of the Company for the nine months period ended December 31, 2018 and for the years ended March 31, 2018, March 31, 2017, March 31, 2016, March 31, 2015 and March 31,2014 examined by us, as set out in **Annexure 4** to this examination report are after making adjustments and regrouping as in our opinion were appropriate and more fully described in the statement of significant accounting policies in **Annexure 5** and the Statement of Adjustments to the audited financial statements in **Annexure 6**.

- e) Based on the above, the Restated Consolidated Financial Statements have been made after incorporating:
 - (i) adjustments for the changes, if any, in accounting policies retrospectively in respective financial years to reflect the same accounting treatment as per the changed accounting policy for all the reporting period /years.
 - (ii) for prior period and other material amounts in the respective financial years to which they relate.
 - (iii) other remarks/comments in the Companies (Auditor's Report) Order, as applicable ("the Order"), as amended, issued by the Central Government of India in terms of sub section (4A) of section 227 of the act, on financial statements of the company as at and for the nine months period ended December 31, 2018 and as at and for the years ended March 31, 2018, March 31, 2017, March 31, 2016, March 31, 2015 and March 31,2014 which do not require any corrective adjustments in the restated Consolidated financial statements are mentioned in Non Adjusting items under **Annexure 6.**
 - (iv) do not contain any extra-ordinary items that need to be disclosed separately in the Restated Consolidated Financial Information and do not contain any qualifications or emphasis of matter requiring adjustments.
- 5. At the Company's request, we have also examined the following Restated Consolidated Financial Information of the Company set out in the **Annexures 7 48**, proposed to be included in the offer document, prepared by the management and approved by the Board of Directors on January 28, 2019 as at and for the nine months period ended December 31, 2018 and as at and for the years ended March 31, 2018, March 31, 2017, March 31, 2016, March 31, 2015 and March 31,2014.
 - (a) Annexure 7 Restated Consolidated Summary Statement of Property, plant and equipment
 - (b) Annexure 8 Restated Consolidated Summary Statement of Capital Work-in-progress
 - (c) Annexure 9 Restated Consolidated Summary Statement of Other Intangible Assets
 - (d) Annexure 10 Restated Consolidated Summary Statement of Non Current Investments
 - (e) Annexure 11 Restated Consolidated Summary Statement of Trade Receivables
 - (f) Annexure 12 Restated Consolidated Summary Statement of Long Term Loans & Advances.
 - (g) Annexure 13- Restated Consolidated Summary Statement of Inventories
 - (h) Annexure 14 Restated Consolidated Summary Statement of Cash and Cash Equivalence.
 - (i) Annexure 15 Restated Consolidated Summary Statement of Short Term Loans and Advances
 - (j) Annexure 16 Restated Consolidated Summary Statement of Other Current Assets
 - (k) Annexure 17 Restated Consolidated Summary Statement of Equity Share Capital.
 - (l) Annexure 18 Restated Consolidated Summary Statement of Other Equity.
 - (m) Annexure 19 Restated Consolidated Summary Statement of Long Term Borrowings.
 - (n) Annexure 20 Restated Consolidated Summary Statement of Trade Payables
 - (o) Annexure 21 Restated Consolidated Summary Statement of Provisions
 - (p) Annexure 22 Restated Consolidated Summary Statement of Deferred Tax Liability (Net)
 - (q) Annexure 23 Restated Consolidated Summary Statement of Short Term Borrowings
 - (r) Annexure 24 Restated Consolidated Summary Statement of Other Current Liabilities
 - (s) Annexure 25 Restated Consolidated Summary Statement of Short Term Provisions
 - (t) Annexure 26 Restated Consolidated Summary Statement of Revenue from Operations
 - (u) Annexure 27 Restated Consolidated Summary Statement of Other Income
 - (v) Annexure 28 Restated Consolidated Summary Statement of Cost of Materials Consumed
 - (w) Annexure 29 Restated Consolidated Summary Statement of Purchase of Trading Goods
 - (x) Annexure 30 Restated Consolidated Summary Statement Of Changes In Inventories Of Finished Goods, Work In Progress And Stock In Trade.
 - (y) Annexure 31 Restated Consolidated Summary Statement of Employee Benefit Expense.
 - (z) Annexure 32 Restated Consolidated Summary Statement of Finance Cost
 - (aa) Annexure 33 Restated Consolidated Summary Statement of Other Expenses
 - (bb) Annexure 34 Restated Consolidated Summary Statement of Exceptional Items
 - (cc) Annexure 35 Restated Consolidated Summary Statement of Profit/(Loss) from Discontinuing Operations

- (dd) Annexure 36 Statement of Tax Shelter
- (ee) Annexure 37 Restated Consolidated Summary Statement of Dividends paid/Proposed by the Company
- (ff) Annexure 38 Restated Consolidated Statement of Capitalization Statement
- (gg) Annexure 39 Restated Consolidated Summary Statement of Significant Transactions with Related Parties
- (hh) Annexure 40 Restated Consolidated Summary Statement of Contingent Liabilities.
- (ii) Annexure 41 Restated Consolidated Summary Statement of Accounting Ratios.
- (jj) Annexure 42 Restated Consolidated Summary Statement of Employee Benefits.
- (kk) Annexure 43 Restated Consolidated Summary Statement of Segment Report.
- (II) Annexure 44 Restated Consolidated Summary Statement of Finance Lease.
- (mm) Annexure 45 Restated Consolidated Summary Statement of Earnings per Share.
- (nn) Annexure 46 Restated Consolidated Summary Statement of Details of Discontinued Operations.
- (oo) Annexure 47 Restated Consolidated Summary Statement of Un-hedged Foreign Currency Exposure.
- (pp) Annexure 48 Restated Consolidated Summary Statement of Additional Information Pursuant to the Part II of Schedule III of the Companies Act, 2013.
- 6. In our opinion, the above financial information contained in Annexure 1 to 48 accompanying this report read along with the basis of preparation and significant accounting policies (Refer Annexure 5) are prepared after making material adjustments (Refer Annexure 6) and regroupings as considered appropriate and have been prepared in accordance with Section 26 of the Companies Act, 2013 read with The Companies (Prospectus and Allotment of Securities) Rules, 2014, to the extent applicable, the SEBI Regulations, the Guidance Note issued in this regard by the ICAI, as amended from time to time, and in terms of our engagement as agreed with you.
- 7. This report should not in any way be construed as a reissuance or re-dating of any of the previous audit reports issued by us or by other firm of chartered accountants, nor should this report be construed as a new opinion on any of the Consolidated financial statements referred to herein.
- 8. We have no responsibility to update our report for events and circumstances occurring after the date of the report.
- 9. Our report is intended solely for use of the management for inclusion in the offer document in connection with the proposed issue of equity shares of the Company. Our report should not be used, referred to or distributed for any other purpose except with our prior consent in writing.

For M M REDDY & CO., Chartered Accountants

Firm Registration Number: 010371S Peer Review Certificate Number: 011591

M. Madhusudhana Reddy

Partner

Membership Number: 213077

Place: Hyderabad Date: March 20, 2019

K.P.R. AGROCHEM LIMITED

ANNEXURE 1 - RESTATED CONSOLIDATED SUMMARY STATEMENT OF ASSETS AND LIABILITIES

(Rs. in Millions)

| Non-current assets | | | As at | | | | | | |
|--|-----------------------------------|-------------|---------------------------------------|----------|----------|------------|---|------------|--|
| Non-current assets | Particulars | Annxure No. | , | , | , | | , | , | |
| (a) Property, Plant and Equipment (b) Capital work-in-progress 8 0.38 - 1.43 4.38 35.76 40.3 (c) Goodwill 9 3.60 3.60 3.60 3.60 3.60 3.60 3.60 3.60 | (1) ASSETS | | | | | | | | |
| (b) Capital work-in-progress | Non-current assets | | | | | | | | |
| (c) Goodwill 9 3.60 3.60 3.60 3.60 3.60 3.60 3.60 3.60 | (a) Property, Plant and Equipment | 7 | 2,163.53 | 2,311.04 | 2,458.26 | 2,466.97 | 2,204.36 | 2,170.65 | |
| (d) Other Intangible assets 9 0.44 0.49 0.55 0.61 (e) Financial Assets (ii) Investments 10 105.39 105.39 115.39 114.5 (iii) Trade receivables 11 439.14 403.25 389.47 382.99 198.56 138.0 (iii) Loans 12 129.89 127.36 112.19 72.45 14.67 42.1 (2) Current assets (a) Inventories 13 2.905.26 2.927.96 3.237.92 2.634.43 1.965.01 2.090.5 (ii) Cash and cash equivalents 14 131.87 146.37 159.61 187.66 185.27 177.0 (iii) Loans 15 119.92 105.97 78.07 256.19 153.33 105.4 (c) Other current assets 8.357.91 8,407.28 8,733.87 8,130.34 7,403.99 7,191.6 (ii) Cash and cash equivalents 15 119.92 105.97 78.07 256.19 153.33 105.4 (c) Other current assets 8.357.91 8,407.28 8,733.87 8,130.34 7,403.99 7,191.6 (ii) Other Equity 18 1.669.36 1,393.44 1,096.80 868.88 677.75 444.6 (b) Other Equity 18 1.669.36 1,393.44 1,096.80 868.88 677.75 444.6 (b) Other Equity 18 1.669.36 1,393.44 1,096.80 868.88 677.75 444.6 (b) Other Equity 18 1.669.36 1,393.44 1,096.80 868.88 677.75 444.6 (b) Other Equity 18 1.669.36 1,393.44 1,096.80 868.88 677.75 444.6 (b) Other Equity 18 1.669.36 1,393.44 1,096.80 868.88 677.75 444.6 (b) Other Equity 18 1.669.36 1,393.44 1,096.80 868.88 677.75 444.6 (b) Other Equity 18 1.669.36 1,393.44 1,096.80 868.88 677.75 444.6 (b) Other Equity 18 1.669.36 1,393.44 1,096.80 868.88 677.75 444.6 (b) Other Equity 18 1.669.36 1,393.44 1,441.1 (b) Provisions 21 16.75 14.62 13.86 11.76 7.02 2.8 (c) Deferred tax liabilities (i) Borrowings 23 2.344.54 2.520.68 2.712.20 2.588.16 2.388.14 2.083.5 (ii) Trade payables 20 1.851.12 1.838.58 2.741.75 2.042.07 1,415.39 1,529.9 (b) Other current liabilities 24 408.82 479.35 371.34 596.21 465.80 333.8 (c) Provisions 25 232.06 143.43 103.02 166.35 195.17 200.2 | (b) Capital work-in-progress | 8 | 0.38 | - | 1.43 | 4.38 | 35.76 | 40.35 | |
| (e) Financial Assets (i) Investments (i) Investments (ii) Trade receivables (iii) Loans (iiii) Loans (iii) Loans (iii) Loans (iii) Loans (iii) Loans (iii) Loans (| (c) Goodwill | 9 | 3.60 | 3.60 | 3.60 | 3.60 | 3.60 | 3.60 | |
| (i) Investments (ii) Trade receivables (iii) Trade receivables (iii) Loans (ii) Loans (ii) Cash and cash equivalents (iii) Loans (iii) Loa | (d) Other Intangible assets | 9 | 0.44 | 0.49 | 0.55 | 0.61 | - | - | |
| (ii) Trade receivables (iii) Loans 12 129.89 127.36 112.19 72.45 14.67 42.1 129.89 127.36 112.19 72.45 14.67 42.1 129.89 127.36 112.19 72.45 14.67 42.1 129.89 127.36 112.19 72.45 14.67 42.1 129.89 127.36 112.19 72.45 14.67 42.1 129.89 127.36 112.19 72.45 14.67 42.1 129.89 127.36 112.19 72.45 14.67 42.1 129.89 127.36 112.19 72.45 14.67 42.1 129.89 127.36 112.19 72.45 14.67 42.1 129.89 127.36 112.19 72.45 14.67 42.1 129.89 127.36 112.19 72.45 14.67 42.1 129.89 127.36 1 | (e) Financial Assets | | | | | | | | |
| (iii) Loans | (i) Investments | 10 | - | - | 105.39 | 105.39 | 105.39 | 114.55 | |
| (2) Current assets (a) Inventories (b) Financial Assets (i) Trade receivables (ii) Cash and cash equivalents (iii) Loans (c) Other current assets (a) Equity Share capital (b) Other Equity (c) Deferred tax liabilities (i) Borrowings (ii) Borrowings (ii) Borrowings (iii) Borrowings (iv) | (ii) Trade receivables | 11 | 439.14 | 403.25 | 389.47 | 382.99 | 198.56 | 138.02 | |
| (a) Inventories (b) Financial Assets (i) Trade receivables (ii) Cash and cash equivalents (iii) Loans (c) Other current assets EQUITY AND LIABILITIES Equity (a) Equity Share capital (b) Other Equity (c) Equity (a) Financial Liabilities (b) Provisions (c) Provisions (d) Inancial Ciabilities (e) Provisions (e) Provisions (e) Provisions (f) Trade payables (i) Trade payables (i) Financial Liabilities (i) Borrowings (c) Provisions (c) Provisions (d) Financial Liabilities (i) Borrowings (e) Provisions (e) Provisions (i) Trade payables (i) Financial Liabilities (i) Provisions | (iii) Loans | 12 | 129.89 | 127.36 | 112.19 | 72.45 | 14.67 | 42.17 | |
| (b) Financial Assets (i) Trade receivables (ii) Cash and cash equivalents (iii) Loans (iiii) Loans (iii) Loans (iiiiii) Loans (iiii) Loans | (2) Current assets | | | | | | | | |
| (i) Trade receivables | (a) Inventories | 13 | 2,905.26 | 2,927.96 | 3,237.92 | 2,634.43 | 1,965.01 | 2,090.59 | |
| (ii) Cash and cash equivalents (iii) Loans (iii) Loans (iii) Loans (c) Other current assets (c) Other current assets (d) Total Assets Equity (a) Equity Share capital (b) Other Equity (a) Equity (a) Financial Liabilities (i) Borrowings (i) Borrowings (ii) Borrowings (ii) Borrowings (iii) Cash and cash equivalents (i) Borrowings (i) Borrowings (i) Borrowings (i) Borrowings (i) Borrowings (ii) Tade payables (i) Borrowings (iii) Tade payables (iv) Dother current liabilities (i) Borrowings (iii) Tade payables (iv) Borrowings | (b) Financial Assets | | · | · | | · | · | | |
| (iii) Loans | (i) Trade receivables | 11 | 2,430.17 | 2,356.17 | 2,164.74 | 1,988.71 | 2,531.63 | 2,306.54 | |
| (c) Other current assets Total Assets EQUITY AND LIABILITIES Equity (a) Equity Share capital 17 854.64 854.64 854.64 854.64 854.64 854.64 (b) Other Equity 18 1,669.36 1,393.44 1,096.80 868.88 677.75 444.6 (c) Deferred tax liabilities (c) Deferred tax liabilities (c) Deferred tax liabilities (d) Financial Liabilities (e) Deferred tax liabilities (e) Deferred tax liabilities (f) Borrowings (a) Financial Liabilities (d) Financial Liabilities (e) Financial Liabilities (f) Borrowings (a) Financial Liabilities (f) Financial Liabilities (| (ii) Cash and cash equivalents | 14 | 131.87 | 146.37 | 159.61 | 187.66 | 185.27 | 177.02 | |
| (c) Other current assets Total Assets EQUITY AND LIABILITIES Equity (a) Equity Share capital 17 854.64 854.64 854.64 854.64 854.64 854.64 (b) Other Equity 18 1,669.36 1,393.44 1,096.80 868.88 677.75 444.6 (c) Deferred tax liabilities (c) Deferred tax liabilities (c) Deferred tax liabilities (d) Financial Liabilities (e) Deferred tax liabilities (e) Deferred tax liabilities (f) Borrowings (a) Financial Liabilities (d) Financial Liabilities (e) Financial Liabilities (f) Borrowings (a) Financial Liabilities (f) Financial Liabilities (| (iii) Loans | 15 | 119.92 | 105.97 | 78.07 | 256.19 | 153.33 | 105.41 | |
| Reduity Redu | | _ | | | | | | 2.73 | |
| EQUITY AND LIABILITIES Equity (a) Equity Share capital (b) Other Equity LIABILITIES Non-current liabilities (i) Borrowings (c) Deferred tax liabilities (i) Borrowings (a) Financial Liabilities (i) Borrowings (c) Deferred tax liabilities (i) Borrowings (a) Financial Liabilities (i) Borrowings (c) Deferred tax liabilities (i) Borrowings (a) Financial Liabilities (b) Provisions (c) Deferred tax liabilities (i) Borrowings (a) Financial Liabilities (b) Other current liabilities (c) Deferred tax liabilities (c) Deferred tax liabilities (c) Provisions (c) Provisions (c) Provisions (c) Provisions (d) Trade payables (e) Provisions (e) Provisions (17) 854.64 | | | | | | | | 7,191.64 | |
| Equity (a) Equity Share capital (b) Other Equity (a) Financial Liabilities (i) Borrowings (a) Financial Liabilities (b) Provisions (c) Deferred tax liabilities (i) Borrowings (a) Financial Liabilities (i) Borrowings (a) Financial Liabilities (b) Provisions (c) Deferred tax liabilities (i) Borrowings (a) Financial Liabilities (i) Borrowings (a) Financial Liabilities (b) Other current liabilities (c) Provisions (c) Provisions (c) Provisions (c) Provisions (d) Financial Liabilities (e) Provisions (e) Provisions (f) Financial Liabilities (g) Financial L | | | 3,551.07 | 3,1011 | 3,100101 | 5,25 515 1 | ,,,,,,,,,,,,,,,,,,,,,,,,,,,,,,,,,,,,,,, | 1,22 210 1 | |
| (a) Equity Share capital 17 854.64 854.64 854.64 854.64 854.64 854.64 (b) Other Equity 18 1,669.36 1,393.44 1,096.80 868.88 677.75 444.6 LIABILITIES Non-current liabilities (i) Borrowings 19 618.35 803.81 520.72 672.05 1,093.44 1,441.1 (b) Provisions 21 16.75 14.62 13.86 11.76 7.02 2.8 (c) Deferred tax liabilities (Net) 22 362.27 358.72 319.54 330.22 306.63 280.7 Current liabilities (i) Borrowings 23 2,344.54 2,520.68 2,712.20 2,588.16 2,388.14 2,083.5 (ii) Trade payables 20 1,851.12 1,838.58 2,741.75 2,042.07 1,415.39 1,529.9 (b) Other current liabilities 24 408.82 479.35 371.34 596.21 465.80 353.8 (c) Provisions 25 232.06 143.43 103.02 166.35 195.17 200.2 | | | | | | | | | |
| (b) Other Equity LIABILITIES Non-current liabilities (a) Financial Liabilities (i) Borrowings (a) Equity (b) Provisions (c) Deferred tax liabilities (a) Financial Liabilities (i) Borrowings (a) Financial Liabilities (b) Provisions (c) Deferred tax liabilities (ii) Borrowings (a) Financial Liabilities (b) Provisions (c) Deferred tax liabilities (a) Financial Liabilities (b) Other current liabilities (c) Provisions (c) Provisions (c) Provisions (c) Provisions (c) Provisions (c) Provisions (d) Provisions (e) Provisions (e) Provisions (f) Roman Provis | = - | 17 | 854.64 | 854.64 | 854.64 | 854.64 | 854.64 | 854.64 | |
| Non-current liabilities 19 618.35 803.81 520.72 672.05 1,093.44 1,441.1 | | 18 | 1.669.36 | 1,393,44 | | 868.88 | 677.75 | 444.60 | |
| Non-current liabilities (a) Financial Liabilities (i) Borrowings 19 618.35 803.81 520.72 672.05 1,093.44 1,441.1 (b) Provisions 21 16.75 14.62 13.86 11.76 7.02 2.8 (c) Deferred tax liabilities (Net) 22 362.27 358.72 319.54 330.22 306.63 280.7 Current liabilities (i) Borrowings (ii) Trade payables (ii) Trade payables 20 1,851.12 1,838.58 2,741.75 2,042.07 1,415.39 1,529.9 (b) Other current liabilities 24 408.82 479.35 371.34 596.21 465.80 353.8 (c) Provisions | | | , | , | , | | | | |
| (a) Financial Liabilities (i) Borrowings 19 618.35 803.81 520.72 672.05 1,093.44 1,441.1 (b) Provisions 21 16.75 14.62 13.86 11.76 7.02 2.8 (c) Deferred tax liabilities (a) Financial Liabilities (i) Borrowings (ii) Trade payables (iii) Trade payables (b) Other current liabilities 24 408.82 479.35 371.34 596.21 465.80 3,441.17 2,002.2 | Non-current liabilities | | | | | | | | |
| (i) Borrowings 19 618.35 803.81 520.72 672.05 1,093.44 1,441.1 (b) Provisions 21 16.75 14.62 13.86 11.76 7.02 2.8 (c) Deferred tax liabilities (Net) 22 362.27 358.72 319.54 330.22 306.63 280.7 Current liabilities (i) Borrowings 23 2,344.54 2,520.68 2,712.20 2,588.16 2,388.14 2,083.5 (ii) Trade payables 20 1,851.12 1,838.58 2,741.75 2,042.07 1,415.39 1,529.9 (b) Other current liabilities 24 408.82 479.35 371.34 596.21 465.80 353.8 (c) Provisions 25 232.06 143.43 103.02 166.35 195.17 200.2 | (a) Financial Liabilities | | | | | | | | |
| (b) Provisions 21 16.75 14.62 13.86 11.76 7.02 2.8 (c) Deferred tax liabilities (Net) 22 362.27 358.72 319.54 330.22 306.63 280.7 Current liabilities (a) Financial Liabilities (i) Borrowings 23 2,344.54 2,520.68 2,712.20 2,588.16 2,388.14 2,083.5 (ii) Trade payables 20 1,851.12 1,838.58 2,741.75 2,042.07 1,415.39 1,529.9 (b) Other current liabilities 24 408.82 479.35 371.34 596.21 465.80 353.8 (c) Provisions 25 232.06 143.43 103.02 166.35 195.17 200.2 | | 19 | 618.35 | 803.81 | 520.72 | 672.05 | 1,093.44 | 1,441.15 | |
| (c) Deferred tax liabilities (Net) Current liabilities (a) Financial Liabilities (i) Borrowings (ii) Trade payables (b) Other current liabilities 22 362.27 358.72 319.54 330.22 306.63 280.7 280.7 29 2,344.54 2,520.68 2,712.20 2,588.16 2,388.14 2,083.5 2,741.75 2,042.07 1,415.39 1,529.9 408.82 479.35 371.34 596.21 465.80 353.8 (c) Provisions 25 232.06 143.43 103.02 166.35 195.17 200.2 | = | 21 | 16.75 | 14.62 | 13.86 | 11.76 | 7.02 | 2.86 | |
| Current liabilities 23 2,344.54 2,520.68 2,712.20 2,588.16 2,388.14 2,083.5 (ii) Trade payables 20 1,851.12 1,838.58 2,741.75 2,042.07 1,415.39 1,529.9 (b) Other current liabilities 24 408.82 479.35 371.34 596.21 465.80 353.8 (c) Provisions 25 232.06 143.43 103.02 166.35 195.17 200.2 | | | | | | | | 280.78 | |
| (a) Financial Liabilities (i) Borrowings 23 2,344.54 2,520.68 2,712.20 2,588.16 2,388.14 2,083.5 (ii) Trade payables 20 1,851.12 1,838.58 2,741.75 2,042.07 1,415.39 1,529.9 (b) Other current liabilities 24 408.82 479.35 371.34 596.21 465.80 353.8 (c) Provisions 25 232.06 143.43 103.02 166.35 195.17 200.2 | Current liabilities | | | | | | | | |
| (i) Borrowings 23 2,344.54 2,520.68 2,712.20 2,588.16 2,388.14 2,083.5 (ii) Trade payables 20 1,851.12 1,838.58 2,741.75 2,042.07 1,415.39 1,529.9 (b) Other current liabilities 24 408.82 479.35 371.34 596.21 465.80 353.8 (c) Provisions 25 232.06 143.43 103.02 166.35 195.17 200.2 | (a) Financial Liabilities | | | | | | | | |
| (ii) Trade payables 20 1,851.12 1,838.58 2,741.75 2,042.07 1,415.39 1,529.9 (b) Other current liabilities 24 408.82 479.35 371.34 596.21 465.80 353.8 (c) Provisions 25 232.06 143.43 103.02 166.35 195.17 200.2 | | 23 | 2,344.54 | 2,520.68 | 2,712.20 | 2,588.16 | 2,388.14 | 2,083.57 | |
| (b) Other current liabilities 24 408.82 479.35 371.34 596.21 465.80 353.8 (c) Provisions 25 232.06 143.43 103.02 166.35 195.17 200.2 | _ | | · · · · · · · · · · · · · · · · · · · | * | · · | , | , , | 1,529.92 | |
| (c) Provisions 25 232.06 143.43 103.02 166.35 195.17 200.2 | | | , | | | | · · | 353.89 | |
| | | 25 | | | | | | 200.22 | |
| | Total Equity and Liabilities | | 8,357.91 | 8,407.28 | 8,733.87 | 8,130.34 | 7,403.99 | 7,191.64 | |

The above statement should necessarily be read with the basis of preparation and significant accounting policies appearing in Annexure 5 to the Restated Consolidated Financial information and statement of adjustments to audited standalone financial statements appearing in Annexure 6

K.P.R. AGROCHEM LIMITED

ANNEXURE 2 - RESTATED CONSOLIDATED SUMMARY STATEMENT OF PROFIT AND LOSS

(Rs. in Millions)

| | (Rs. in Millions) | | | | | | | viiiioiis) | |
|-------|--|----------------|---------------------------|-------------------|-------------------|-------------------|-------------------|-------------------|--|
| | | | For the Year/Period Ended | | | | | | |
| | Particulars | Annxure No. | December 31, 2018 | March 31, 2018 | March 31, 2017 | March 31, 2016 | March 31, 2015 | March 31, 2014 | |
| I | Revenue From Operations | 26 | 4,825.32 | 5,998.13 | 5,837.38 | 5,800.87 | 5,974.38 | 6,129.30 | |
| II | Other Income | 27 | 7.44 | 10.10 | 69.62 | 13.23 | 31.31 | 29.79 | |
| III | Total Income (I+II) | | 4,832.76 | 6,008.22 | 5,907.00 | 5,814.10 | 6,005.68 | 6,159.08 | |
| IV | EXPENSES | | | | | | | | |
| | Cost of materials consumed | 28 | 3,271.33 | 4,064.42 | 2,963.47 | 3,792.90 | 3,934.72 | 3,693.70 | |
| | Purchases of Stock-in-Trade | 29 | 35.98 | 71.19 | 971.79 | 234.12 | 17.92 | 456.30 | |
| | Changes in inventories of finished goods, Stock-in - Trade and work-in-progress | 30 | 37.34 | 21.05 | 85.16 | (140.57) | 176.91 | 159.28 | |
| | Employee benefits expense | 31 | 234.09 | 322.29 | 337.02 | 290.15 | 216.23 | 152.92 | |
| | Finance costs | 32 | 367.47 | 466.93 | 550.05 | 508.73 | 487.64 | 499.41 | |
| | Depreciation and amortization expense | 7 & 9 | 150.81 | 207.71 | 198.95 | 175.49 | 143.04 | 131.72 | |
| | Other expenses | 33 | 379.26 | 476.29 | 524.59 | 590.46 | 627.20 | 590.76 | |
| | Total expenses (IV) | | 4,476.29 | 5,629.88 | 5,631.02 | 5,451.26 | 5,603.67 | 5,684.08 | |
| V | Profit/(loss) before exceptional items and tax (I- IV) | | 356.47 | 378.34 | 275.98 | 362.84 | 402.02 | 475.00 | |
| VI | Exceptional Items | 34 | - | - | - | - | 6.64 | 47.72 | |
| VII | Profit/(loss) before tax (V-VI) | | 356.47 | 378.34 | 275.98 | 362.84 | 395.37 | 427.28 | |
| VIII | 1 | | | | | | | | |
| | (1) Current tax | | 102.29 | | | 96.18 | 87.24 | 120.78 | |
| | (2) MAT Credit | | (25.27) | (34.82) | | - | - | (2.42) | |
| | (3) Deferred tax | | 3.54 | 39.18 | (10.68) | 23.59 | 25.85 | 24.83 | |
| IX | Profit (Loss) for the period from continuing operations (VII-VIII) | | 275.90 | 296.52 | 227.41 | 243.07 | 282.28 | 284.10 | |
| X | Profit/(loss) from discontinued operations | 35 | - | - | - | - | - | 3.74 | |
| XI | Tax expense of discontinued operations | | - | - | - | - | - | 1.27 | |
| XII | Profit/(loss) from Discontinued operations (after tax) $(X-XI)$ | | - | - | - | - | - | 2.47 | |
| XIII | Profit/(loss) for the period (IX+XII) | | 275.90 | 296.52 | 227.41 | 243.07 | 282.28 | 286.56 | |
| XIV | Other Comprehensive Income | | - | - | - | - | - | - | |
| | A (i) Items that will not be reclassified to profit or loss | | - | - | - | - | - | - | |
| | (ii) Income tax relating to items that will not be reclassified to profit or loss | | - | - | - | - | - | - | |
| | B (i) Items that will be reclassified to profit or loss | | - | - | - | _ | - | - | |
| | (ii) Income tax relating to items that will be reclassified to profit or loss | | - | - | - | - | - | - | |
| XV | Total Comprehensive Income for the period (XIII+XIV)(Comprising Profit (Loss) and Other Comprehensive Income for the period) | | 275.90 | 296.52 | 227.41 | 243.07 | 282.28 | 286.56 | |
| XVI | Earnings per equity share (for continuing operation): | | | | | | | | |
| | (1) Basic | | 3.23 | 3.47 | 2.66 | 2.84 | 3.30 | 3.35 | |
| | (2) Diluted | | 3.23 | 3.47 | 2.66 | 2.84 | 3.30 | 3.35 | |
| | Earnings per equity share (for discontinued | | 3.23 | 3.47 | 2.00 | 2.04 | 3.30 |] 3.33 | |
| XVII | operation): | | - | - | - | - | - | - | |
| | (1) Basic | | - | - | - | - | - | - | |
| | (2) Diluted | | _ | - | - | - | _ | _ | |
| XVIII | Earnings per equity share(for discontinued & continuing operations) | | | | | | | | |
| | (1) Basic | | 3.23 | 3.47 | 2.66 | 2.84 | 3.30 | 3.35 | |
| | (2) Diluted | | 3.23 | 3.47 | 2.66 | 2.84 | 3.30 | 3.35 | |
| 700 I | ove statement should necessarily be read with the ba | sia of mass | | | | | | | |

The above statement should necessarily be read with the basis of preparation and significant accounting policies appearing in Annexure 5 to the Restated Consolidated Financial information and statement of adjustments to audited standalone financial statements appearing in Annexure 6.

K.P.R. AGROCHEM LIMITED

ANNEXURE 3 - RESTATED CONSOLIDATED SUMMARY OF CASH FLOW STATEMENT

(Rs. in Millions)

| Net Cash Flow from/(Used in) Operating Activities (A) 716.99 303.61 769.33 1,177.56 721.35 797.85 B Cash Flow from Investing Activities (4.45) (61.35) (188.93) (407.72) (173.85) (120.91) Sale of Fixed Assets 2.00 1.27 0.91 0.90 0.83 99.51 Purchase of Investments - - - - - - (12.60) (Investments in)/Sale in Subsidiaries and Associates - 105.39 - - 2.52 - Interest Income 5.86 6.54 4.59 10.51 16.24 11.92 Investment Subsidy Received - - - - 4.38 2.50 | | (Rs. in Millions) | | | | | | | |
|--|---|-------------------|-----------|--------------------|-----------|-----------|---------------|--|--|
| A Cash Flow from Operating Activities | | | | | | | | | |
| A Cash Flow from Operating Activities Profrt/I Cash Befor Tax, as restated 38.647 378.34 275.98 362.84 395.37 431.02 Adjustments for: Depreciation and Amortisation Expense 150.81 207.71 198.95 175.40 143.04 431.82 | PARTICULARS | December | March 31, | March 31, | March 31, | March 31, | March 31, | | |
| Profil/Loss) Before Tax, as restated Adjistments for : | | 31, 2018 | 2018 | | | 2015 | 2014 | | |
| Milystments for : 15.0.8 207.71 198.95 175.49 143.04 137.2 | | | | | | | | | |
| Depreciation and Amortisation Expense | Profit/(Loss) Before Tax, as restated | 356.47 | 378.34 | 275.98 | 362.84 | 395.37 | 431.02 | | |
| Man Credit Entitlement 25.27 34.82 - 2.42 2.42 2.54 2.54 2.54 2.54 2.54 2.54 2.54 2.54 2.54 2.55 2.54 2.55 | Adjustments for : | | | | | | | | |
| CPORTID_LOSS on Sale of Fixed Assets CPORTID_LOSS on Sale of Investments CPORTID_LOSS CPORTID | Depreciation and Amortisation Expense | 150.81 | 207.71 | 198.95 | 175.49 | 143.04 | 131.73 | | |
| Cross Cros | Mat Credit Entitlement | 25.27 | 34.82 | - | - | - | 2.42 | | |
| Provision for Doubtful debts 1.89 2.51 2.91 2.90 10.83 7.32 Unrealised gain on stocks related to consolidation 0.02 0.12 0.50 (0.51) (0.24) 7.32 (1.65) | (Profit)/Loss on Sale of Fixed Assets | (1.18) | 1.09 | 0.78 | 0.14 | 0.85 | 45.88 | | |
| Provision for Doubriful debts | (Profit)/Loss on Sale of Investments | - | - | - | - | 6.64 | 2.49 | | |
| Directalised gain on stocks related to consolidation | | 1.89 | 2.51 | 2.91 | 2.90 | 10.83 | 7.32 | | |
| Finance Cost | | | | | | | | | |
| Interest Income | | | | | | | | | |
| Operating Profit/(Loss) before Working Capital Adjustments for : | | | | | | | | | |
| Adjustments for : | | | | | ` ′ | ` ′ | | | |
| Charcasey/ Decrease in Trade receivables (III.79) (207.74) (185.44) (355.55 (296.45) (456.75) (Increasey/ Decrease in Trade receivables (III.79) (207.74) (185.44) (355.55 (296.45) (456.75) (Increasey/ Decrease in Short Term Loans and Advances (III.79) (279.00) 178.12 (102.86) (47.91) (9.15) (Increasey/ Decrease in Long Term Loans & Advances (III.79) (279.00) 178.12 (102.86) (47.91) (9.15) (Increasey/ Decrease in Long Term Loans & Advances (III.79) (279.00) 178.12 (102.86) (47.91) (9.15) (Increasey/ Decrease) in Order Current Assets (III.79) (103.20) (279.00) (179.38) (3.70) (10.20) | | ** | 1,00 | - , · · | -, | -, | -, | | |
| (Increase)/ Decrease in Trade receivables (Increases)/ Decrease in Short Term Loans and Advances (I359) (27.00) 178.12 (102.86) (47.91) (9.15) (10.16) | | 22.70 | 309.96 | (603,48) | (669,42) | 125.58 | 359.58 | | |
| (Increase) Decrease in Long Term Loans and Advances (13.95) (27.90) 178.12 (102.86) (47.91) (9.15) (Increase) Decrease in Long Term Loans & Advances (8.63) (0.32) 7.22 (19.13) (7.38) 3.70 (11.62) (19.13) (7.38) 3.70 (11.62) (19.13) (7.38) 3.70 (11.62) (19.13) (7.38) 3.70 (11.62) (19.13) (7.38) 3.70 (11.62) (19.13) (7.38) 3.70 (11.62) (19.13) (7.38) 3.70 (11.62) (19.13) (7.38) 3.70 (11.62) (19.13) (7.38) 3.70 (11.62) (19.13) (7.38) 3.70 (11.62) (19.13) (7.38) 3.70 (11.62) (11.62 | | | | | | | | | |
| Chicreases in Long Term Loans & Advances | | | | | | | | | |
| Concrease in Other Current Assets (8.63) (0.32) (7.22) (19.13) (7.38) (7.38) (10.47) | | | | | | | | | |
| Increase/ (Decrease) in Trade Payables 12.55 (903.15) 699.71 626.69 (114.51) (116.47) | | | | | | | | | |
| Increase/ (Decrease) in Other Current Liabilities (64.70) 101.33 (239.68) 127.73 117.86 (9.24) Increase/ (Decrease) in Short Term Provisions 2.84 8.48 7.30 5.25 1.21 0.43 Proceeds from Long Term Provisions 2.12 0.77 2.10 4.74 4.16 0.66 Cash Generated from/(Used in) Operations (56.86) (75.02) (25.98) (102.47) (182.59) (42.46) Net Cash Flow from/(Used in) Operating Activities (A) 716.99 303.61 769.33 1,177.56 721.35 797.85 B Cash Flow from Investing Activities (44.45) (61.35) (188.93) (407.72) (173.85) (120.91) Sale of Fixed Assets (2.00) 1.27 0.91 0.90 0.03 0.93 99.39 Purchase of Fixed Assets (4.45) (61.35) (188.93) (407.72) (173.85) (120.91) Sale of Fixed Assets (2.00) 1.27 0.91 0.90 0.03 0.93 99.31 Purchase of Investments in)/Sale in Subsidiaries and Associates | | | | | | | | | |
| Increase/(Decrease) in Short Term Provisions 2.84 8.48 7.30 5.25 1.21 0.43 Proceeds from Long Term Provisions 2.12 0.77 2.10 4.74 4.16 0.66 Cash Generated from/(Used in) Operations 773.86 378.63 379.785 379.785 Purchase of Fixed Assets (4.45) (61.35) (188.93) (407.72) (173.85) (120.91) (173.85) (120.91) (173.85) (173.60) (173.85) (173.60) (173.85) (173.60) (173.85) (173.60) (173.85) (173.60) (173.85) (173.60) (173.85 | • | | | | | ` ′ | | | |
| Proceeds from Long Term Provisions | | . , | | | | | | | |
| Cash Generated from/(Used in) Operations 773.86 378.63 795.30 1,280.03 903.94 840.31 Direct Taxes Paid (56.86) (75.02) (25.98) (102.47) (182.59) (42.46) Net Cash Flow from/(Used in) Operating Activities (A) 716.99 303.61 769.33 1,177.56 797.85 B Cash Flow from Investing Activities (4.45) (61.35) (188.93) (407.72) (173.85) (120.91) Sale of Fixed Assets (4.45) (61.35) (188.93) (407.72) (173.85) (120.91) Purchase of Investments (4.45) (61.35) (188.93) (407.72) (173.85) (120.91) Purchase of Investments (4.45) (61.35) (188.93) (407.72) (173.85) (120.91) Purchase of Investments (4.45) (61.35) (188.93) (407.72) (173.85) (120.91) Purchase of Investments (4.45) (10.39) (4.45) (10.20) (1.20) (10.40 truest Income (4.45) (10.39) (4.45) (1.20) (4.45) (1.20) (1.20) (10.40 truest Income (4.45) (1.20) (4.45) (1.20) (4.45) (1.20) (4.45) (1.20) (10.40 truest Income (4.45) (4.45 | | | | | | | | | |
| Direct Taxes Paid (56.86) (75.02) (25.98) (102.47) (182.59) (42.46) (162.58) (162.47) (182.59) (42.46) (162.58) (162.47) (182.59) (182. | | | | | | | | | |
| Net Cash Flow from/(Used in) Operating Activities (A) 716.99 303.61 769.33 1,177.56 721.35 797.85 B Cash Flow from Investing Activities (4.45) (61.35) (188.93) (407.72) (173.85) (120.91) Sale of Fixed Assets (2.00 1.27 0.91 0.90 0.83 99.51 Purchase of Investments (1.05 1.05 0.00 1.27 0.91 0.90 0.83 99.51 Purchase of Investments in Investments (1.05 0.00 0.83 0.00 0.83 0.00 Purchase of Investments in Investments (1.05 0.00 0.00 0.83 0.00 0 | _ | | | | - | | | | |
| B Cash Flow from Investing Activities Purchase of Fixed Assets (4.45) (61.35) (18.893) (407.72) (173.85) (120.91) Sale of Fixed Assets (2.00 1.27) (0.91) (0.90) (0.83) (99.51) Purchase of Investments (| | | | | | | | | |
| Purchase of Fixed Assets | | 716.99 | 303.61 | 769.33 | 1,177.56 | 721.35 | 797.85 | | |
| Sale of Fixed Assets 2.00 1.27 0.91 0.90 0.83 99.51 Purchase of Investments (Investments in)/Sale in Subsidiaries and Associates - 105.39 - - 2.52 - Interest Income 5.86 6.54 4.59 10.51 16.24 11.92 Investment Subsidy Received - - - - 4.38 2.50 Net Cash Flow from/(Used in) Investing Activities (B) 3.41 51.84 (183.43) (396.31) (149.88) (19.58) C Cash Flow from Financing Activities (B) - - - - (1.84) - Proceeds from/(Repayment of) Long Term Borrowings from Banks & Financial Institutions (197.42) 283.09 (151.33) (171.39) 287.18 (352.64) Proceeds/(Repayments) from Short Term Borrowings (173.00) (172.88) 237.00 197.89 185.80 114.38 Long Term Borrowings Received / (Repaid) to Related Party 11.96 - - (250.00) (634.90) (193.37) Short Term Borrowings Received / (Repaid) to Related Party (3.14) (18.65) (112.96) (2.13) (18.77) Dividends Paid (Including Tax thereon) - - (51.43) (51.43) (24.65) (33.33) Interest Paid (373.31) (460.25) (535.24) (506.04) (493.59) (504.45) Net Cash Flow from/(Used in) Financing Activities (C) (734.91) (368.69) (613.95) (778.85) (563.22) (969.40) Net Increase / (Decrease) in Cash and Cash Equivalents (A+B+C) (14.50) (13.25) (28.05) (24.05) (25.02) (368.15) Cash and Cash Equivalents at the End of the Period/Year (14.63) (15.96) (18.76) (18.76) (18.52) (177.02) (368.15) Cash On Hand 2.59 4.45 5.11 4.53 4.74 2.09 Balances with banks (18.88 4.40 6.13 30.78 60.12 22.45 Balances held as Margin Money against Bank Guarantees 12.740 137.52 148.37 152.36 120.41 152.48 | B Cash Flow from Investing Activities | | | | | | | | |
| Purchase of Investments | Purchase of Fixed Assets | (4.45) | (61.35) | (188.93) | (407.72) | (173.85) | (120.91) | | |
| (Investments in)/Sale in Subsidiaries and Associates - 105.39 - - 2.52 - 10 | Sale of Fixed Assets | 2.00 | 1.27 | 0.91 | 0.90 | 0.83 | 99.51 | | |
| Interest Income 5.86 6.54 4.59 10.51 16.24 11.92 Investment Subsidy Received 4.38 2.50 Net Cash Flow from/(Used in) Investing Activities (B) 3.41 51.84 (183.43) (396.31) (149.88) (19.58) C Cash Flow from Financing Activities Refund of Share Application Money (1.84) Proceeds from/(Repayment of) Long Term Borrowings from Banks & Financial Institutions Fi | Purchase of Investments | - | - | - | - | - | (12.60) | | |
| Interest Income 5.86 6.54 4.59 10.51 16.24 11.92 Investment Subsidy Received 4.38 2.50 Net Cash Flow from/(Used in) Investing Activities (B) 3.41 51.84 (183.43) (196.31) (149.88) (19.58) | (Investments in)/Sale in Subsidiaries and Associates | - | 105.39 | - | - | 2.52 | - | | |
| Net Cash Flow from/(Used in) Investing Activities (B) 3.41 51.84 (183.43) (396.31) (149.88) (19.58) | Interest Income | 5.86 | 6.54 | 4.59 | 10.51 | 16.24 | 11.92 | | |
| Net Cash Flow from/(Used in) Investing Activities (B) 3.41 51.84 (183.43) (396.31) (149.88) (19.58) | Investment Subsidy Received | - | - | - | - | | | | |
| C Cash Flow from Financing Activities Refund of Share Application Money Proceeds from/(Repayment of) Long Term Borrowings from Banks & Financial Institutions Proceeds/(Repayments) from Short Term Borrowings Proceeds/(Repaid) to Related Party Proceeds/(R | - | 3.41 | 51.84 | (183.43) | (396.31) | | | | |
| Refund of Share Application Money Compared to the Proceeds from/(Repayment of) Long Term Borrowings from Banks & Financial Institutions Financial Institutions Compared to the Period/Year (Refer Annexure No.14) Cash On Hand Current Accounts Balances with banks Current Accounts Balances held as Margin Money against Bank Guarantees Cirron (17.42) Cash on Hand Cash Equivalents (A+B+C) Citato (17.42) Cash Cash Cash Equivalents (A+B+C) Current Accounts Citato (17.42) Cash Cash Cash Equivalents (Bank Current Accounts Citato (17.42) Cash Cash Cash Equivalents (Citato (17.42) Citato (17.42) Cash Cash Cash Equivalents (Citato (17.42) Citato (17 | | | | , | ` | , | * | | |
| Proceeds from/(Repayment of) Long Term Borrowings from Banks & Financial Institutions Proceeds/(Repayments) from Short Term Borrowings Long Term Borrowings Received / (Repaid) to Related Party Short Term Borrowings Received / (Repaid) to Related Party Dividends Paid (Including Tax thereon) Interest Paid Net Cash Flow from/(Used in) Financing Activities (C) Net Increase /(Decrease) in Cash and Cash Equivalents (A+B+C) Cash and Cash Equivalents at the End of the Period/Year* *Cash and Cash Equivalents at the End of the Period/Year* *Cash On Hand Cash On Hand Balances with banks Current Accounts Balances held as Margin Money against Bank Guarantees (173.00) (172.88) 283.09 (151.33) (171.39) 287.18 (352.64) (173.00) (172.88) 237.00 197.89 185.80 114.38 237.00 197.89 185.80 114.38 (197.42) 283.09 (151.33) (171.39) 287.18 (352.64) (197.42) 283.09 (151.33) (171.39) 287.18 (352.64) (197.42) (18.65) (112.96) 2.13 118.77 - (51.43) (51.43) (24.65) (33.33) (460.25) (535.24) (506.04) (493.59) (504.45) (506.04) (493.59) (504.45) (506.322) (969.40) (14.50) (13.25) (28.05) 2.40 8.25 (191.13) 368.15 Cash and Cash Equivalents at the End of the Period/Year* *Cash and Cash Equivalents at the End of the Period/Year (Refer Annexure No.14) Cash On Hand 2.59 4.45 5.11 4.53 4.74 2.09 Balances with banks Current Accounts 1.88 4.40 6.13 30.78 60.12 22.45 Balances held as Margin Money against Bank Guarantees | _ | _ | _ | - | _ | (1.84) | - | | |
| Financial Institutions Proceeds/(Repayments) from Short Term Borrowings Long Term Borrowings Received / (Repaid) to Related Party Short Term Borrowings Received / (Repaid) to Related Party Dividends Paid (Including Tax thereon) Interest Paid Net Cash Flow from/(Used in) Financing Activities (C) Net Increase / (Decrease) in Cash and Cash Equivalents (A+B+C) Cash and Cash Equivalents at the Beginning of the Period/Year Annexure No.14) Cash On Hand Balances with banks Current Accounts Balances held as Margin Money against Bank Guarantees (173.00) (172.88) 237.00 (191.39) (191.39) 287.18 (352.64) (191.39) 287.18 (352.64) (191.39) 287.18 (352.64) (191.39) 287.18 (352.64) (191.39) 287.18 (352.64) (191.39) 287.18 (352.64) (191.39) 287.18 (352.64) (191.39) 287.18 (191.39) 287.18 (352.64) (191.39) (191.39) 287.18 (352.64) (191.39) (191. | | | | | | | | | |
| Proceeds/(Repayments) from Short Term Borrowings Long Term Borrowings Received / (Repaid) to Related Party Short Term Borrowings Received / (Repaid) to Related Party Short Term Borrowings Received / (Repaid) to Related Party Short Term Borrowings Received / (Repaid) to Related Party Short Term Borrowings Received / (Repaid) to Related Party Short Term Borrowings Received / (Repaid) to Related Party Short Term Borrowings Received / (Repaid) to Related Party Short Term Borrowings Received / (Repaid) to Related Party Short Term Borrowings Received / (Repaid) to Related Party Short Term Borrowings Received / (Repaid) to Related Party Short Term Borrowings Received / (Repaid) to Related Party Short Term Borrowings Received / (Repaid) to Related Party Short Term Borrowings Received / (Repaid) to Related Party Short Term Borrowings Received / (Repaid) to Related Party Short Term Borrowings Received / (Repaid) to Related Party Short Term Borrowings Received / (Repaid) to Related Party Short Term Borrowings Received / (Repaid) to Related Party Short Term Borrowings Received / (Repaid) to Related Party Short Term Borrowings Received / (Repaid) to Related Party Short Term Borrowings Received / (Refeat) Short Term Borrowings Received / (Repaid) to Related Party Short Term Borrowings Received / (Refeat) Short Term Borrowings Received / (Repaid) to Related Party Short Term Borrowings Received / (Refeat) Short Term Borrowing Received / (Refeat) Short Term Borrowings Received / (Refeat) Shor | | (197.42) | 283.09 | (151.33) | (171.39) | 287.18 | (352.64) | | |
| Long Term Borrowings Received / (Repaid) to Related Party Short Term Borrowings Received / (Repaid) to Related Party Short Term Borrowings Received / (Repaid) to Related Party Dividends Paid (Including Tax thereon) Interest Paid (373.31) (460.25) (51.43) (51.43) (24.65) (33.33) Interest Paid Net Cash Flow from/(Used in) Financing Activities (C) Net Increase / (Decrease) in Cash and Cash Equivalents (A+B+C) (14.50) (13.25) (28.05) (28.05) (28.05) (28.05) (191.13) Cash and Cash Equivalents at the Beginning of the Period/Year (Refer Annexure No.14) Cash On Hand Cash Current Accounts Balances with banks Current Accounts Balances held as Margin Money against Bank Guarantees 11.88 | | (173.00) | (172,88) | 237.00 | 197.89 | 185.80 | | | |
| Short Term Borrowings Received / (Repaid) to Related Party Dividends Paid (Including Tax thereon) Interest Paid (373.31) (460.25) (535.24) (506.04) (493.59) (504.45) Net Cash Flow from/(Used in) Financing Activities (C) (734.91) (368.69) (613.95) (778.85) (563.22) (969.40) Net Increase /(Decrease) in Cash and Cash Equivalents (A+B+C) (14.50) (13.25) (28.05) (28.05) (28.05) (29.05) (177.02) Cash and Cash Equivalents at the Beginning of the Period/Year (14.37) (159.61) (18.37) (159.61) (18.37) (18.65) (191.13) (18.65) (191.13) (18.65) (191.13) (18.65) (191.13) (18.65) (191.13) (18.65) (191.13) (18.65) (191.13) (18.65) (191.13) (191.13) (191.14) (191.1 | | ` ′ | | 237.00 | | | | | |
| Dividends Paid (Including Tax thereon) | | | | (112 96) | | | | | |
| Interest Paid (373.31) (460.25) (535.24) (506.04) (493.59) (504.45) | | (3.17) | (10.00) | | | | | | |
| Net Cash Flow from/(Used in) Financing Activities (C) (734.91) (368.69) (613.95) (778.85) (563.22) (969.40) Net Increase /(Decrease) in Cash and Cash Equivalents (A+B+C) (14.50) (13.25) (28.05) 2.40 8.25 (191.13) Cash and Cash Equivalents at the Beginning of the Period/Year 146.37 159.61 187.66 185.27 177.02 368.15 Cash and Cash Equivalents at the End of the Period/Year (Refer Annexure No.14) 2.59 4.45 5.11 4.53 4.74 2.09 Balances with banks 1.88 4.40 6.13 30.78 60.12 22.45 Balances held as Margin Money against Bank Guarantees 127.40 137.52 148.37 152.36 120.41 152.48 | | (273 21) | (460.25) | | | | | | |
| Net Increase /(Decrease) in Cash and Cash Equivalents (A+B+C) (14.50) (13.25) (28.05) 2.40 8.25 (191.13) Cash and Cash Equivalents at the Beginning of the Period/Year 146.37 159.61 187.66 185.27 177.02 368.15 Cash and Cash Equivalents at the End of the Period/Year* 131.87 146.37 159.61 187.66 185.27 177.02 *Cash and Cash Equivalents at the End of the Period/Year (Refer Annexure No.14) 2.59 4.45 5.11 4.53 4.74 2.09 Balances with banks 1.88 4.40 6.13 30.78 60.12 22.45 Balances held as Margin Money against Bank Guarantees 127.40 137.52 148.37 152.36 120.41 152.48 | | | | | | | | | |
| Cash and Cash Equivalents at the Beginning of the Period/Year 146.37 159.61 187.66 185.27 177.02 368.15 Cash and Cash Equivalents at the End of the Period/Year (Refer Annexure No.14) 131.87 146.37 159.61 187.66 185.27 177.02 Cash On Hand Balances with banks 2.59 4.45 5.11 4.53 4.74 2.09 Current Accounts Balances held as Margin Money against Bank Guarantees 1.88 4.40 6.13 30.78 60.12 22.45 152.48 127.40 137.52 148.37 152.36 120.41 152.48 | | | ` ′ | | | | | | |
| Cash and Cash Equivalents at the End of the Period/Year* 131.87 146.37 159.61 187.66 185.27 177.02 *Cash and Cash Equivalents at the End of the Period/Year (Refer Annexure No.14) 2.59 4.45 5.11 4.53 4.74 2.09 Balances with banks 2.59 4.40 6.13 30.78 60.12 22.45 Balances held as Margin Money against Bank Guarantees 127.40 137.52 148.37 152.36 120.41 152.48 | - | | | | | | | | |
| *Cash and Cash Equivalents at the End of the Period/Year (Refer Annexure No.14) Cash On Hand Current Accounts Current Accounts Balances held as Margin Money against Bank Guarantees *Cash On the Period/Year (Refer Annexure No.14) 2.59 4.45 5.11 4.53 4.74 2.09 6.13 30.78 60.12 22.45 127.40 137.52 148.37 152.36 120.41 152.48 | | | | | | | | | |
| Annexure No.14) 2.59 4.45 5.11 4.53 4.74 2.09 Balances with banks 1.88 4.40 6.13 30.78 60.12 22.45 Balances held as Margin Money against Bank Guarantees 127.40 137.52 148.37 152.36 120.41 152.48 | - | | 146.37 | 159.61 | 187.66 | 185.27 | 177.02 | | |
| Cash On Hand 2.59 4.45 5.11 4.53 4.74 2.09 Balances with banks 1.88 4.40 6.13 30.78 60.12 22.45 Balances held as Margin Money against Bank Guarantees 127.40 137.52 148.37 152.36 120.41 152.48 | | | | | | | | | |
| Balances with banks 1.88 4.40 6.13 30.78 60.12 22.45 Current Accounts 127.40 137.52 148.37 152.36 120.41 152.48 | | | | | | | | | |
| Current Accounts 1.88 4.40 6.13 30.78 60.12 22.45 Balances held as Margin Money against Bank Guarantees 127.40 137.52 148.37 152.36 120.41 152.48 | | 2.59 | 4.45 | 5.11 | 4.53 | 4.74 | 2.09 | | |
| Balances held as Margin Money against Bank Guarantees 127.40 137.52 148.37 152.36 120.41 152.48 | | | | | | | | | |
| | | 1.88 | 4.40 | | | | | | |
| 131.87 146.37 159.61 187.66 185.27 177.02 | Balances held as Margin Money against Bank Guarantees | 127.40 | 137.52 | 148.37 | 152.36 | 120.41 | 152.48 | | |
| | | 131.87 | 146.37 | 159.61 | 187.66 | 185.27 | 177.02 | | |

The above statement should necessarily be read with the basis of preparation and significant accounting policies appearing in Annexure 5, Notes to the Restated Consolidated Financial Information and Statement of adjustments to audited financial statements appearing in Annexure 6.

ANNEXURE 4 - RESTATED CONSOLIDATED SUMMARY STATEMENT OF CHANGES IN EQUITY

(Rs. in Millions)

Equity Share Capital As on December 31, 2018

| Balance at the beginning of April 1, 2018 | Changes in equity share capital during the year/period | Balance at the end of December 31, 2018 |
|---|---|--|
| 854.64 | - | 854.64 |
| 854.64 | - | 854.64 |

Other Equity

| | | Equity | | Reserves a | nd Surplus | | Other items of | |
|--|--|--------------|--------------------|----------------------------------|--|----------------------|--|----------|
| Particulars | Share application money pending allotment | component of | Capital Reserve | Securities Premium Reserve | Other Reserves (specify nature) | Retained Earnings | Other Comprehensive Income (specify nature) | Total |
| Balance at the beginning of April 1, 2018 | - | - | 12.35 | - | 29.16 | 1,351.93 | - | 1,393.44 |
| Dividends | - | - | - | - | - | - | - | - |
| Transfer to retained earnings | - | - | - | - | - | - | - | - |
| Any other change (to be specified) | | | | | | | | |
| Add: Net Profit / (Loss) after tax from | | | | | | 275.90 | | 275.90 |
| Statement of Profit & Loss | - | - | - | - | - | 273.90 | - | 273.90 |
| Less: Unrealised gain on stocks related to | | | _ | | | 0.02 | | 0.02 |
| Consolidation | _ | - | - | - | _ | 0.02 | _ | 0.02 |
| Less: Income Tax of earlier years | - | - | - | - | - | - | - | - |
| Appropriations: | | | | | | | | |
| Proposed Equity Dividends | - | - | - | - | - | - | - | - |
| Tax on Proposed Equity Dividends | - | - | - | - | - | - | - | - |
| Balance at the end of December 31, 2018 | - | | 12.35 | 0.00 | 29.16 | 1,627.86 | - | 1,669.36 |

Equity Share Capital As on March 31, 2018

| Balance at the beginning of April 1, 2018 | Changes in equity share capital during the year | Balance at the end of March 31, 2018 |
|---|--|--|
| 854.64 | - | 854.64 |
| 854.64 | - | 854.64 |

Other Equity

| State Equity | | Equity | | Reserves a | nd Surplus | | Other items of | |
|---|--|--------------|--------------------|----------------------------------|--|----------------------|--|----------|
| Particulars | Share application money pending allotment | component of | Capital Reserve | Securities Premium Reserve | Other Reserves (specify nature) | Retained Earnings | Other Comprehensive Income (specify nature) | Total |
| Balance at the beginning of April 1, 2017 | - | - | 12.35 | - | 29.16 | 1,055.29 | - | 1,096.80 |
| Transfer to retained earnings | - | - | - | - | - | - | - | - |
| Any other change (to be specified) | | | | | | | | |
| Add: Net Profit / (Loss) after tax from Statement of Profit & Loss | - | - | - | - | - | 296.52 | - | 296.52 |
| Less: Unrealised gain on stocks related to Consolidation | - | - | - | - | - | 0.12 | | 0.12 |
| Appropriations: | - | - | - | - | - | - | - | - |
| Proposed Equity Dividends | - | - | - | - | - | - | - | - |
| Tax on Proposed Equity Dividends | - | = | - | - | - | - | - | - |
| Balance at the end of March 31, 2018 | - | - | 12.35 | - | 29.16 | 1,351.93 | = | 1,393.44 |

(Rs. in Millions)

Equity Share Capital As on March 31, 2017

| Balance at the beginning of Apri 1, 2016 | Changes in equity share capital during the year | Balance at the end of March 31, 2017 |
|--|--|--|
| 854.64 | - | 854.64 |
| 854.64 | - | 854.64 |

Other Equity

| | | Equity | | Reserves a | nd Surplus | | Other items of | |
|---|--|--|--------------------|----------------------------------|--|----------------------|--|----------|
| Particulars | Share application money pending allotment | component of compound financial instruments | Capital Reserve | Securities Premium Reserve | Other Reserves (specify nature) | Retained Earnings | Other Comprehensive Income (specify nature) | Total |
| Balance at the beginning of the April 1, 2016 | - | = | 12.35 | - | 29.16 | 827.38 | = | 868.88 |
| Transfer to retained earnings Any other change (to be specified) | - | - | - | - | - | - | - | - |
| Add: Net Profit / (Loss) after tax from Statement of Profit & Loss | - | - | - | - | - | 227.41 | - | 227.41 |
| Less: Unrealised gain on stocks related to Consolidation | - | - | - | - | - | 0.50 | - | 0.50 |
| Appropriations: | - | - | - | - | - | - | - | - |
| Proposed Equity Dividends | - | - | - | - | - | - | - | - |
| Tax on Proposed Equity Dividends | - | - | - | - | - | - | - | - |
| Balance at the end of March 31, 2017 | - | - | 12.35 | - | 29.16 | 1,055.29 | - | 1,096.80 |

Equity Share Capital As on March 31, 2016

| Balance at the beginning of April 1, 2015 | Changes in equity share capital during the year | Balance at the end of March 31, 2016 |
|---|--|--|
| 854.64 | - | 854.64 |
| 854.64 | - | 854.64 |

Other Equity

| Other Equity | | Equity | | Reserves a | nd Surplus | | Other items of | |
|---|--|--------------|--------------------|------------|------------|----------------------|--|---------|
| Particulars | Share application money pending allotment | component of | Capital Reserve | Premium | | Retained Earnings | Other Comprehensive Income (specify nature) | Total |
| Balance at the beginning of April 1, 2015 | - | - | 12.35 | - | 29.16 | 636.25 | - | 677.75 |
| Transfer to retained earnings | - | - | - | - | - | - | - | - |
| Any other change | | | | | | | | |
| Add: Net Profit / (Loss) after tax from Statement of Profit & Loss | - | - | - | - | - | 243.07 | - | 243.07 |
| Less: Unrealised gain on stocks related to Consolidation | - | - | - | - | - | (0.51) | - | (0.51) |
| Less: Appropriations: | - | - | - | - | - | - | - | - |
| Proposed Equity Dividends | - | - | - | - | - | (42.73) | - | (42.73) |
| Tax on Proposed Equity Dividends | - | - | - | - | - | (8.70) | - | (8.70) |
| Balance at the end of March 31, 2016 | - | - | 12.35 | - | 29.16 | 827.38 | - | 868.88 |

(Rs. in Millions)

Equity Share Capital As on March 31, 2015

| Balance at the beginning of April 1, 2014 | Changes in equity share capital during the year | Balance at the end of March 31, 2015 |
|---|--|--|
| 854.64 | - | 854.64 |
| 854.64 | - | 854.64 |

Other Equity

| | | Equity | Reserves and Surplus | | | | Other items of | |
|---|--|--------------|----------------------|----------------------------------|--------------------------------|----------------------|--|---------|
| Particulars | Share application money pending allotment | component of | Capital Reserve | Securities Premium Reserve | Other Reserves (general) | Retained Earnings | Other Comprehensive Income (specify nature) | Total |
| Balance at the beginning of April 1, 2014 | - | - | 7.97 | - | 29.16 | 405.63 | - | 442.76 |
| Transfer to retained earnings | - | - | 4.38 | - | - | - | - | 4.38 |
| Any other change | | | | | | | | |
| Add: Net Profit / (Loss) after tax from Statement of Profit & Loss | - | - | - | - | - | 282.28 | - | 282.28 |
| Less: Unrealised gain on stocks related to Consolidation | - | - | - | - | - | (0.24) | - | (0.24) |
| Less: Appropriations: | - | - | - | - | - | - | - | - |
| Proposed Equity Dividends | - | - | - | - | - | (42.73) | - | (42.73) |
| Tax on Proposed Equity Dividends | - | - | - | - | - | (8.70) | - | (8.70) |
| Balance at the end of March 31, 2015 | - | - | 12.35 | - | 29.16 | 636.25 | - | 677.75 |

Equity Share Capital As on March 31, 2014

| Balance at the beginning of April 1, 2013 | Changes in equity share capital during the year | Balance at the end of March 31, 2014 |
|---|--|--|
| 854.64 | - | 854.64 |
| 854.64 | - | 854.64 |

Other Equity

| | | | | Reserves an | nd Surplus | | | |
|---|--|--|--------------------|----------------------------------|--------------------------------|----------------------|--|----------|
| Particulars | Share application money pending allotment | Equity component of compound financial instruments | Capital Reserve | Securities Premium Reserve | Other Reserves (general) | Retained Earnings | Other items of Other Comprehensive Income (specify nature) | Total |
| Balance at the beginning of April 1, 2013 | 1.84 | - | 5.47 | 173.76 | 3.00 | 708.32 | - | 892.39 |
| Transfer to retained earnings | - | - | 2.50 | - | 26.16 | - | - | 28.66 |
| Any other change | - | - | - | (173.76) | - | (538.44) | - | (712.20) |
| Add: Net Profit / (Loss) after tax from Statement of Profit & Loss | - | - | - | - | - | 286.56 | - | 286.56 |
| Less: Unrealised gain on stocks related to Consolidation | - | - | - | - | - | - | - | - |
| Less: Appropriations: | - | - | - | - | - | - | - | - |
| Transfer to General reserves | - | - | - | - | - | (26.16) | - | (26.16) |
| Proposed Equity Dividends | - | - | - | - | - | (21.07) | - | (21.07) |
| Tax on Proposed Equity Dividends | - | - | - | - | - | (3.58) | - | (3.58) |
| Balance at the end of March 31, 2014 | 1.84 | - | 7.97 | - | 29.16 | 405.63 | - | 444.60 |

ANNEXURE 5: RESTATED CONSOLIDATED SUMMARY STATEMENT OF SIGNIFICANT ACCOUNTING POLICIES AND NOTES TO ACCOUNTS

Corporate Information and Significant Accounting Policies

1. Corporate Information:

K.P.R. Agrochem Limited (Holding Company) is a closely held Public Limited Company incorporated in Andhra Pradesh with Registrar of Companies, AP, Hyderabad. The name of our Company was then changed from "K.P.R. Fertilisers Limited" vide a fresh Certificate of Incorporation pursuant to change of name dated 21st September, 2015, which was issued by Registrar of Companies, Andhra Pradesh and Telangana, Hyderabad. The Corporate Identification Number of our Company is U24129AP2007PLC052216. The holding Company is engaged in manufacture and sale of crop protection, crop nutrients, and chemicals like, pesticides, NPK mixture Fertilisers, SSP, DCP, Sulphuric Acid etc. along with co-generation of Power and trading of fertilizers & seeds. The company caters to domestic market only.

Sri Sai Swarupa Seeds Private Limited (Subsidiary Company) incorporated as a private Limited company in Andhra Pradesh with Registrar of Companies, Hyderabad and engaged in the business of seed processing and sale. The Company has become subsidiary to KPR Fertilisers Limited during the Financial Year 2013-14.

Fortune Impex FZE was incorporated in UAE (United Arab Emirates). The Company was engaged in the Business of Trading in Fertilizers. The Company has become Subsidiary of KPR Fertilisers Limited during the Financial year 2011-12. The Company has ceased to be Subsidiary of KPR Ferilisers Limited during the Financial Year 2013-14.

2. Significant Accounting Policies

2.1 Basis for Preparation of Financial Statements:

The restated consolidated financial statements of the Group have been specifically prepared for inclusion in the document to be filed by the Company with the Securities and Exchange Board of India ("SEBI"), Registrar of Companies ("RoC") and Stock Exchanges in connection with the proposed Initial Public Offering ('IPO') of equity shares of the Company (referred to as the "Issue"). The Restated Consolidated Financial Information comprise of the restated consolidated statement of assets and liabilities as at December 31, 2018, March 31, 2018, March 31, 2017, March 31, 2016, March 31, 2015 and March 31, 2014 the restated consolidated statement of profit and loss, the restated consolidated statement of changes in equity and restated consolidated statement of cash flows for the period ended December 31, 2018 and years ended March 31, 2018, March 31, 2017, March 31, 2016 March 31, 2015 and March 31, 2014 and accompanying restated consolidated statements of significant accounting policies and notes to restated consolidated financial information (hereinafter collectively referred to as "the Restated Consolidated Financial Information").

The restated consolidated financial information has been prepared to comply in all material respects with the requirements of Section 26 of Part I of Chapter III of the Companies Act, 2013 ("the Act") and the Securities and Exchange Board of India (Issue of Capital and Disclosure requirements) Regulations, 2018 ("ICDR Regulations"). The 2013 Act and the SEBI Regulations require the information in respect of the assets and liabilities and profits and losses of the Company for each of the five years immediately preceding the issue of the Prospectus. This Restated Consolidated Financial Information was approved by the Board of Directors of the Company in their meeting held on January 20, 2018.

For all periods up to and including the year ended March 31, 2017, the Group prepared its financial statements in accordance with accounting standards notified under the section 133 of the Companies Act 2013, read together with paragraph 7 of the Companies (Accounts) Rules, 2014 (Indian GAAP) and have been translated into figures as per the Ind AS to align with accounting policies, exemptions and disclosures as adopted by the company on its first time adoption of Ind AS on April 1, 2017 ("transition date") according to Guidance Note issued by Institute of Chartered Accountants of India on Reports in Company Prospectus. The restated consolidated financial statement of the Group for the period ended December 31, 2018 and year ended March 31, 2018 has been prepared under Ind AS. Refer to note 47 for information on how the Group adopted Ind AS.

The Restated consolidated financial information have been prepared on the historical cost basis except for the following items:

• Net defined benefit (asset)/liability at fair value of plan assets less present value of defined benefit obligations.

The Restated Consolidated Financial Information are prepared by applying uniform accounting policies for similar transactions and other events in similar circumstances across the Company. The accounting policies have been consistently applied by the Company. The Restated Consolidated Financial Information are presented in Indian rupees (INR), rounded off to the nearest millions with two decimal except for earnings/ (losses) per share details and where mentioned otherwise.

SEBI Regulations:

- (a) Adjustments, if any, for audit qualification requiring corrective adjustment in the financial statements;
- (b) Adjustments for the material amounts in respective period/years to which they relate;
- (c) Adjustments for previous periods/years identified and adjusted in arriving at the profits of the period/years to which they relate irrespective of the period/year in which the event triggering the profit or loss occurred;
- (d) Adjustments, if any, to the profits or losses of the earlier periods/years and of the period/year in which the change in the accounting estimates have taken place is recomputed to reflect what the profits or losses of those periods/years would have been if a uniform accounting estimate were followed in each of these periods/years;
- (e) Adjustments for reclassification of the corresponding items of income, expenses, assets and liabilities, in order to bring them in line with the groupings as per the audited special purpose Consolidated financial statements of the Company as at and for the six months period ended December 31, 2018 and the requirements of the SEBI Regulations;
- (f) The resultant impact of deferred tax due to the aforesaid adjustments.

2.2 Current and non-current classification

All assets and liabilities are classified into current and non-current.

2.3 Use of estimates and judgment

In preparing these financial statements, management has made judgments, estimates and assumptions that affect the application of accounting policies and the reported amounts of assets, liabilities, income and expenses. Actual results may differ from these estimates.

Estimates and underlying assumptions are reviewed on an ongoing basis. Revisions to accounting estimates are recognized prospectively.

2.4 Property, Plant and Equipment & Depreciation

Items of Property, Plant and Equipment are stated at cost less accumulated depreciation.

Cost of an item of property, plant and equipment comprises its purchase price, including import duties and non-refundable purchase taxes, after deducting trade discounts and rebates, any directly attributable cost of bringing the item to its working condition for its intended use and estimated costs of dismantling and removing the item and restoring the site on which it is located.

The cost of a self-constructed item of property, plant and equipment comprises the cost of materials and direct labor, any other costs directly attributable to bringing the item to working condition for its intended use, and estimated costs of dismantling and removing the item and restoring the site on which it is located.

If significant parts of an item of property, plant and equipment have different useful lives, then they are accounted for as separate items (major components) of property, plant and equipment.

Any gain or loss on disposal of an item of property, plant and equipment is recognised in profit or loss.

Assets are tested for impairment whenever events or changes in circumstances indicate that the carrying amount may not be recoverable. An impairment loss is recognised for the amount by which the asset's carrying amount exceeds its recoverable amount. The recoverable amount is the higher of an asset's fair value less cost of disposal and value in use. For the purposes of assessing impairment, assets are grouped at the lowest levels for which there are separately identifiable cash inflows which are largely independent of the cash inflows from other assets or groups of assets (cashgenerating units).

Depreciation on the fixed assets has been provided based on useful lives as prescribed under part C of the schedule II of the companies act, 2013.

Depreciation method, useful lives and residual values are reviewed at each financial year-end and adjusted if appropriate.

Depreciation on additions (disposals) is provided on a pro-rata basis i.e. from (upto) the date on which asset is ready for use (disposed of).

2.5 Impairment of non-financial assets

The Company's non-financial assets, other than deferred tax assets are reviewed at each reporting date to determine whether there is any indication of impairment. If any such indication exists, then the asset's recoverable amount is estimated.

For impairment testing, assets that do not generate independent cash inflows are grouped together into cash-generating units (CGUs). Each CGU represents the smallest group of assets that generates cash inflows that are largely independent of the cash inflows of other assets or CGUs.

The recoverable amount of a CGU (or an individual asset) is the higher of its value in use and its fair value less costs to sell. Value in use is based on the estimated future cash flows, discounted to their present value using a pre-tax discount rate that reflects current market assessments of the time value of money and the risks specific to the CGU (or the asset).

An impairment loss is recognised if the carrying amount of an asset or CGU exceeds its estimated recoverable amount. Impairment losses are recognised in the statement of profit and loss. Impairment loss recognised in respect of a CGU is allocated first to reduce the carrying amount of any goodwill allocated to the CGU, and then to reduce the carrying amounts of the other assets of the CGU (or group of CGUs) on a pro rata basis.

2.6 Intangible assets

Intangible assets are amortized over the estimated useful lives and assessed for impairment whenever there is an indication that the intangible asset may be impaired. The amortization period and the amortization method are reviewed at least at each financial year end. Changes in the expected useful life or the expected pattern of consumption of future economic benefits embodied in the asset is accounted for by changing the amortization period or method, as appropriate, and are treated as change in accounting estimates. The amortization expense on intangible assets with finite useful lives is recognized in profit or loss.

2.7 Cash Flow Statement:

Cash flows are reported using the indirect method, whereby profit/(loss) before extraordinary items and tax is adjusted for the effects of transactions of non-cash nature and any deferrals or accruals of past or future cash receipts or payments. The cash flows from operating, investing and financing activities of the Company are segregated based on the available information.

Cash comprises cash on hand and demand deposits with banks. Cash equivalents are short-term balances (with an original maturity of three months or less from the date of acquisition), highly liquid investments that are readily convertible into known amounts of cash and which are subject to insignificant risk of changes in value.

2.8 Operating Cycle:

The Company has adopted its normal operating cycle as twelve months based on the nature of products and the time between the acquisition of assets for processing and their realization, for the purpose of current / non-current classification of assets and liabilities.

2.9 Capital Work In Progress

Capital Work in Progress (CWIP) includes Civil Works in Progress, Plant & Equipment under erection and Preoperative Expenditure pending allocation on the assets to be acquired / commissioned, capitalized. It also includes payments made to towards technical know-how fee and for other General Administrative Expenses incurred for bringing the asset into existence.

2.10 Investments:

Investments are classified as Non-Current and Current.

Investments, which are readily realisable and are intended to be held for not more than one year from the date on which such investments are made, are classified as current investments. All other investments are classified as non-current investments.

Current investments are carried at lower of cost and fair value. Non-Current Investments are carried at cost less provision for other than temporary diminution, if any, in value of such investments.

2.11 Foreign Currency Transactions:

Foreign currency transactions are recorded at the exchange rates prevailing on the dates when the relevant transactions took place. Exchange difference arising on settled foreign currency transactions during the year and translation of assets and liabilities at the yearend are recognized in the statement of profit and loss.

In respect of Forward contracts entered into to hedge risks associated with foreign currency fluctuation on its assets and liabilities, the premium or discount at the inception of the contract is amortised as income or expense over the period of contract. Any profit or loss arising on the cancellation or renewal of forward contracts is recognized as income or expense in the period in which such cancellation or renewal is made.

2.12 Borrowing Costs:

Borrowing costs that are attributable to the acquisition or construction of qualifying assets up to the date of capitalization of such asset are capitalized as part of the cost of such assets. All other borrowing costs are charged to the Statement of Profit and Loss.

2.13 Revenue Recognition:

Revenue is recognized to the extent that it is probable that the economic benefits will flow to the Company and the revenue can be reliably measured. The following specific recognition criteria must also be met before revenue is recognized:

- a) Sales Revenue is recognized on dispatch to customers as per the terms of the order. Gross sales are net of returns and applicable trade discounts and inclusive of Excise duty billed to customers.
- b) Subsidy from Government is recognized when such subsidy has been earned by the company and it is reasonably certain that the ultimate collection will be made.
- c) Interest income is recognized on a time proportion basis taking into account the amount outstanding and the applicable interest rate. Interest income is included under the head "other income" in the statement of profit and loss.

2.14 Government Grants:

All monetary Grants (Government Subsidy on Fertilizers) are recognized as income in the Statement of Profit & Loss separately when such subsidy has been earned by the company or are reasonably certain that the ultimate collection will be made.

.

2.15 IPO Expenditure:

Expenditure incurred in relation to Initial Public Offering of Equity Shares are Charged to the Statement of Profit and Loss over a period of 5 years from the year commencing from FY 2016-17 as the Company has withdrawn the DRHP document filed with SEBI. Such expenditure inter-alia includes payments to Book Running Lead Managers, consultants, legal expenses, other direct expenses and allocation of Common expenses.

2.16 Inventories:

Inventories at the yearend are valued as under:

| Raw Materials, Components, Consumables | At Cost as per First in First out Method (FIFO) |
|--|--|
| and Stores & Spares | |
| Work In Progress and Finished goods | At lower of net realizable value and Cost of Materials plus Cost of Conversion and other costs incurred in bringing them to the present location and condition |

- Cost of Material excludes duties and taxes which are subsequently recoverable.
- Stocks at Depots are inclusive of Duty, wherever applicable, paid at the time of dispatch from Factories.

2.17 Trade Receivables – Doubtful debts:

Provision is made in the Accounts for Debts/Advances which is in the opinion of Management are Considered doubtful of Recovery.

2.18 Retirement and other Employee Benefits:

Retirement benefit in the form of provident fund is a defined contribution scheme. The Company has no obligation, other than contribution payable to the provident fund. The Company recognizes contribution payable to the provident fund scheme as expenditure, when an employee renders related service.

Gratuity liability is a defined benefit obligation and the cost of providing the benefits under this plan is determined on the basis of actuarial valuation at each year-end. Actuarial valuation is carried out for this plan using the projected unit credit method. Actuarial gains and losses for defined benefits plan is recognized in full in the period in which they occur in the statement of profit and loss.

Accumulated leave, which is expected to be utilized within the next 12 months, is treated as short term employee benefit. The Company measures the expected cost of such absences as the additional amount that it expects to pay as a result of the unused entitlement that has accumulated at the reporting date.

The Company treats accumulated leave expected to be carried forward beyond twelve months, as long-term employee benefit for measurement purposes. Such long-term compensated absences are provided for based on the actuarial valuation using the projected unit credit method at the year-end. Actuarial gains/losses are immediately taken to the statement of profit and loss and are not deferred. The Company presents the leave as a current liability in the balance sheet, to the extent it does not have an unconditional right to defer its settlement for 12 months after the reporting date.

2.19 Leases:

Finance charges in respect of finance lease obligations are recognized as finance costs in the statement of profit and loss. In respect of operating leases for premises, which are cancellable / renewable by mutual consent on agreed terms, the aggregate lease rents payable are charged as rent in the Statement of Profit and Loss.

2.20 Insurance Claims:

Insurance Claims are accounted for on the basis of claims admitted/excepted to be admitted and to the extent that the amount recoverable can be measured reliably and it is reasonable to expect ultimate collection.

2.21 Taxes:

Tax Expense comprises of current and deferred tax.

• Current Tax:

Current Tax on Income is determined and provided on the basis of taxable income computed in accordance with the provisions of the Income Tax Act, 1961.

In the year in which 'Minimum Alternative Tax '(MAT) on book profits is applicable and paid, eligible MAT credit equal to the excess of MAT paid over and above the normally computed tax, is recognized as an asset to be carried forward for set off against regular tax liability when it is probable that future economic benefit will flow to the Company within the MAT credit Entitlement period as specified under the provisions of Income Tax Act, 1961.

• Deferred Taxes:

Deferred tax liabilities are recognized for all timing differences. Deferred tax assets are recognized for deductible timing differences only to the extent that there is reasonable certainty that sufficient future taxable income will be available against which such deferred tax assets can be realized. In situations where the Company has unabsorbed depreciation or carry forward tax losses, all deferred tax assets are recognized only if there is virtual certainty supported by convincing evidence that they can be realized against future taxable profits.

At each reporting date, the Company re-assesses unrecognized deferred tax assets. It recognizes unrecognized deferred tax asset to the extent that it has become reasonably certain or virtually certain, as the case may be, that sufficient future taxable income will be available against which such deferred tax assets can be realized.

The carrying amount of deferred tax assets are reviewed at each reporting date. The Company writes-down the carrying amount of deferred tax asset to the extent that it is no longer reasonably certain or virtually certain, as the case may be, that sufficient future taxable income will be available against which deferred tax asset can be realized. Any such write-down is reversed to the extent that it becomes reasonably certain or virtually certain, as the case may be, that sufficient future taxable income will be available.

2.22 Earnings per Share:

Basic earnings per share are calculated by dividing the net profit or loss for the period attributable to equity shareholders by the weighted average number of equity shares outstanding during the period. Partly paid equity shares are treated as a fraction of an equity share to the extent that they are entitled to participate in dividends relative to a fully paid equity share during the reporting period. The weighted average number of equity shares outstanding during the period is adjusted for events such as bonus issue, bonus element in a rights issue, share split, and reverse share split (consolidation of shares) that have changed the number of equity shares outstanding, without a corresponding change in resources.

For the purpose of calculating diluted earnings per share, the net profit or loss for the period attributable to equity shareholders and the weighted average number of shares outstanding during the period are adjusted for the effects of all dilutive potential equity shares.

2.23 Provisions, Contingent Liabilities and Contingent Assets:

The Company recognized provisions when there is present obligation as a result of past event and it is probable that there will be an outflow of resources required to settle the obligation in respect of which a reliable estimate can be made A disclosure for Contingent liabilities is made when there is a possible obligation or present obligations that may, but probably will not, require an outflow of resources. These are reviewed at each Balance Sheet date and adjusted to reflect the current best estimates. Contingent assets are neither recognized nor disclosed in the financial statements.

2.24 Prior Period and Extraordinary and Exceptional Items:

- (i) All Identifiable items of Income and Expenditure pertaining to prior period are accounted through 'Prior Period Items'.
- (ii) Extraordinary items are income or expenses that arise from events or transactions that are clearly distinct from the ordinary activities of the enterprise and, therefore, are not expected to recur frequently or regularly. The nature and the amount of each extraordinary item be separately disclosed in the statement of profit and loss in a manner that its impact on current profit or loss can be perceived.
- (iii) Exceptional items are generally non-recurring items of income and expenses within profit or loss from ordinary activities, which are of such, nature or incidence.

2.25 Financial Instruments

I. Financial assets:

A. Initial recognition and measurement

All financial assets and liabilities are initially recognized at fair value. Transaction costs that are directly attributable to the acquisition or issue of financial assets and financial liabilities, which are not at fair value through profit or loss, are adjusted to the fair value on initial recognition.

a) Financial assets carried at amortized cost (AC)

A financial asset is measured at amortized cost if it is held within a business model whose objective is to hold the asset in order to collect contractual cash flows and the contractual terms of the financial asset give rise on specified dates to cash flows that are solely payments of principal and interest on the principal amount outstanding.

b) Financial assets at fair value through profit or loss (FVTPL)

A Financial asset which is not classified as AC or FVOCI are measured at FVTPL e.g. investments in mutual funds. A gain or loss on a debt investment that is subsequently measured at fair value through profit or loss is recognised in profit or loss and presented net in the Statement of Profit and Loss within other gains/(losses) in the period in which it arises.

c) Financial assets at fair value through other comprehensive income (FVTOCI)

A financial asset is measured at FVTOCI if it is held within a business model whose Objective is achieved by both collecting contractual cash flows and selling financial assets and the contractual terms of the financial asset give rise on specified dates to cash flows that are solely payments of principal and interest on the principal amount outstanding.

B. Investments in subsidiaries

The Company has accounted for its investments in subsidiaries at cost and not adjusted to fair value at the end of each reporting period. Cost represents amount paid for acquisition of the said investments.

II. Financial Liabilities

A. Initial recognition

All financial liabilities are recognized at fair value.

B. Subsequent measurement

Financial liabilities are carried at amortized cost using the effective interest method. For trade and other payables maturing within one year from the balance sheet date, the carrying amounts approximate fair value due to the short maturity of these instruments

ANNEXURE 6:

Notes on adjustments for Restated Consolidated Summary Statements

I. Impact of material adjustments:

The summary of the adjustments made to the audited consolidated financial statements for the respective period/years and its effect on the profits of the Company for respective period/years is provided below:

(Rs. in Millions)

| (RS. III MIIIIONS) | | | | | | | |
|--|--------|--|--|--|--|--|--|
| Particulars | Note | For the Period ended December 31, 2018 | For the year ended March 31, 2018 | For the year ended March 31, 2017 | For the year ended March 31, 2016 | For the year ended March 31, 2015 | For the year ended March 31, 2014 |
| Net profit after tax as per audited statement of profit and loss | | 272.92 | 295.54 | 226.19 | 230.76 | 290.42 | 279.12 |
| Adjustments on | | | | | | | |
| account of: | | | | | | | |
| Bad Debts | III(a) | 4.59 | 1.50 | 1.86 | 0.63 | (0.74) | 15.39 |
| Provision for doubtful | III(b) | | | | | | |
| debts | | - | - | - | 18.15 | (10.83) | (7.32) |
| Gratuity | III(c) | - | - | - | = | 3.28 | (0.86) |
| Bonus | III(d) | - | - | - | (0.06) | 2.07 | (0.30) |
| Foreign Exchange Fluctuation Loss | III(e) | - | - | - | 9.63 | (9.63) | - |
| Interest on Buyers Credit | III(f) | - | - | - | 0.33 | (0.33) | - |
| Total impact of adjustments | | 4.59 | 1.50 | 1.86 | 28.68 | (16.18) | 6.91 |
| Tax impact on | III(g) | | | | | | |
| adjustments | | 1.60 | 0.52 | 1.00 | 16.37 | (8.04) | (0.54) |
| Total adjustments | | 2.98 | 0.98 | 1.22 | 12.31 | (8.14) | 7.44 |
| Profit after tax, as restated | | 275.90 | 296.52 | 227.41 | 243.07 | 282.28 | 286.56 |

II. Restatement adjustments made in the audited opening balance of Surplus in the Statement of profit and loss as at 1 April 2013.

(Rs. in Millions)

| Particulars | Note | Amount |
|---|-------|--------|
| Surplus the Statement of profit and Loss as at April 1, 2013 | | 786.73 |
| Bad Debts | IV(a) | 23.19 |
| Gratuity | IV(b) | 2.42 |
| Bonus | IV(c) | 1.71 |
| Tax expenses –earlier years | IV(d) | 51.10 |
| Total impact of the adjustments | | 78.41 |
| Surplus in the statement of Profit and Loss as at 1 April 2013, as restated | | 708.32 |

III.Explanatory notes for the restatement adjustments

(a) Bad Debts

Trade receivables that were written off were adjusted in arriving at the profits for the year which they relate irrespective of the period/year in which the event triggering the profit and loss has occurred.

(b) Provision for doubtful debts

Provision for bad and doubtful debts on trade receivables were adjusted in arriving at the profits for the year which they relate to, irrespective of the period/year in which the event triggering the profit and loss has occurred.

(c) Gratuity

During the year ended March 31, 2015 the company has recorded the Gratuity as per Actuarial valuation in accordance with the Accounting Standard – 15 "Employee Benefits" and accordingly the same has been recognised in statement of profit and loss to reflect consistent accounting policy across all years/period presented.

(d) Bonus

During the year ended March 31, 2015 the company has a made provision bonus as per The Bonus Act,1965 and recognised to profit and loss account to reflect consistent accounting policy across all years/period presented.

(e) Foreign fluctuation loss

The foreign exchange gain or loss has been recognised in the year it pertains to, irrespective of the period/year in which the event triggering the profit and loss.

(f) Interest on Buyer's Credit

Interest on Buyers Credit has been recognised in the year it pertains to, irrespective of the period/year in which the event triggering the profit and loss.

(g) Tax impact on adjustments

Tax effects of the above restatement adjustments have been adjusted in the respective period/years.

IV. Explanatory Note on Material adjustments to opening reserves and surplus

(a) Bad Debts

Trade receivables that were written off which related to a prior period to the reporting period were adjusted in opening reserves and surplus, irrespective of the period/year in which the event triggering the profit and loss.

(b) Gratuity

Gratuity liability relating to a prior period to the reporting period has been recognised and adjusted with opening reserves.

(c) Bonus

Bonus liability prior to the reporting period has been recognised and adjusted with opening reserves.

(d) Tax expenses- earlier years

Consequent to completion of income-tax assessment for certain years, the Company paid additional taxes which were recorded in the year of completion of such assessments. As these were relating to earlier period/years, the same has been accounted for in the financial year to which the amount relates to.

V. Material regroupings

Appropriate adjustments have been made in the Restated Consolidated Summary Statement of Assets and Liabilities, Restated Consolidated Summary Statement of Profits and losses, Restated Consolidated. Summary Statement of Cash Flow, Restated Consolidated. Summary Statement of Changes in Equity wherever required, by reclassification of the corresponding items of income, expenses, assets and liabilities, in order to bring them in line with the regroupings as per the audited financial statements of the Company for the year ended March 31, 2018, prepared to comply in all material respects with the requirements of Section 26 of Part I of Chapter III of the Companies Act, 2013 ("the Act") and the Securities and Exchange Board of India (Issue of Capital and Disclosure requirements) Regulations, 2018 ("ICDR Regulations")

VI. Non-adjusting items

In addition to the audit opinion on the Consolidated financial statements, the auditors are required to comment upon the matters included in the Companies (Auditor's Report) Order, 2003 ("the CARO 2003 Order") issued by the Central Government of India under sub-section (4A) of Section 227 of Companies Act 1956 on the Consolidated financial statements of the Company as at and for the financial years ended March 31, 2014, Companies (Auditor's Report) Order, 2015 ("the CARO 2015 Order") issued by the Central Government of India in terms of sub-section (11) of section 143 of the Act on the Consolidated financial statements of the Company as at and for the financial years ended March 31, 2015 and the Companies (Auditor's Report) Order, 2016 ("the CARO 2016 Order") issued by the Central Government of India in terms of sub-section (11) of section 143 of the Act on the Consolidated financial statements of the Company as at and for the financial years ended March 31, 2016, March 31, 2017, March 31, 2018 and for the six months period ended September 30, 2018 respectively. Certain statements/ comments included in audit opinion on the consolidated financial statements and the CARO, which do not require any adjustments in the Restated Consolidated Financial Information, are reproduced below in respect of the financial statements presented.

Financial year ended 31st March, 2014

Clause (iii) of the CARO 2003 Order:

(a) The Company has, during the previous year granted loan to parties covered in the register maintained under section 301 of the act.

(Rs. in Millions)

| No. Of | Balances as on | Balances as on | Maximum amount outstanding at any time |
|---------|----------------|----------------|--|
| Parties | March 31, 2014 | March 31, 2013 | during the year |
| 3 | 66.40 | 9.73 | 51.49 |

- (b) According to the information and explanation given to us, the terms & conditions, prima facie, are not prejudicial to the interest of the company.
- (c) According to the information and explanation given to us, the company has not charged interest on such loans during the year.
- (d) In view of the above explanations given to us, we are of the opinion that there are no overdue principal and interest amounts as on March 31, 2014.
- (e) The Company has taken unsecured loans from the parties covered in the register maintained under section 301 of the act. The details of the same are as follows

(Rs. in Millions)

| No. of | Balances as on | Balances as on | Maximum amount outstanding at any time |
|---------|----------------|----------------|--|
| Parties | March 31, 2014 | March 31, 2013 | during the year |
| 5 | 940.20 | 760.67 | 964.62 |

(f) In our opinion, the other terms and conditions of the above advances are not prima facie prejudicial to the company's interests.

Clause (iv) of the CARO 2003 Order:

Internal Control: In our opinion and according to the information and explanation given to us, the internal control procedure are being strengthened on a continuous basis so as to commensurate with size of the company and nature of its business, with regard to purchase of fixed assets, purchase of inventory and sale of goods for the period.

Clause (viii) of the CARO 2003 Order:

Cost Records: Pursuant to the Companies (Cost Accounting Records) Rules, 2011 prescribed by the Central Government under section 209(1) (d) of the Companies Act, 1956, we are of the opinion that prima facie the prescribed cost records have been maintained. We have broadly reviewed the cost records maintained by the company, we have, however, not made a detailed examination of the records with the view to determine whether they are accurate or complete.

Financial year ended March 31,, 2015

Clause (vii) of the CARO 2015 Order:

- (a) The company is regular in depositing with appropriate authorities undisputed statutory dues including Provident Fund, Employees State Insurance, Income tax, Customs Duty, Wealth Tax, Sales Tax, Excise Duty, Cess and other applicable statutory dues with the appropriate authorities *though there have been slight delays in deposit of Income Tax, Provident Fund and Professional Tax*. According to the information and explanations given to us no undisputed amounts payable in respect of outstanding statutory dues as at the last day of the year ending March 31, 2015 for period exceeding 6 months from the date they became payable.
- (b) Reference is invited to Note No.30.1 regarding pending litigations with various authorities in respect of Income-tax, Customs duty, Wealth tax, Sales tax, Service tax, Excise duty, Cess.

Financial year ended March 31, 2016

Clause 6 of the CARO 2016 Order:

Pursuant to the Companies (Cost Accounting Records) Rules, 2011 prescribed by the Central Government under section 209(1) (d) of the Companies Act, 1956, we are of the opinion that prima facie the prescribed cost records have been maintained. We have broadly reviewed the cost records maintained by the company We have, however, not made a detailed examination of the records with the view to determine whether they are accurate or complete.

Clause 7 of the CARO 2016 Order:

(c) According to the records of the Company, the dues outstanding of income—tax, sales—tax, wealth—tax, service tax, customs duty, excise duty, value added tax and cess on account of any dispute, are as follows.

Central Excise Act, 1944

(Rs. in Millions)

| S.No. | Particulars | Pending Before | Amount |
|-------|--|-------------------------|--------|
| 1 | Irregular availment of Cenvat on Capital Goods | CESTAT | 7.21 |
| 2 | Mis-clasification of DCP | CESTAT | 107.93 |
| 3 | Duty on Micronutrients | Commissioner of Appeals | 17.41 |
| 4 | Misclassification of Bio-Fertilisers | Commissioner of Appeals | 6.98 |

Income Tax Act, 1961

| Asst. Year | Order Under Section | Pending Before | Amount |
|------------|---|----------------|--------|
| 2012-13 | U/S 143 (3) of the Income Tax Act 1961, | CIT (Appeals) | 1.33 |
| 2013-14 | U/S 143 (3) of the Income Tax Act 1961, | CIT (Appeals) | 12.72 |
| 2014-15 | U/S 143 (3) of the Income Tax Act 1961, | CIT (Appeals) | 47.83 |

Clause 8 of the CARO 2016 Order:

The Company has an outstanding interest and instalment dues of term loans Rs21.88 Millions to banks and there is no outstanding dues to financial institutions or debenture holders during the year during the year.

Financial year ended March 31, 2017

Clause 6 of the CARO 2016 Order:

Pursuant to the Companies (Cost Accounting Records) Rules, 2011 prescribed by the Central Government under section 209(1) (d) of the Companies Act, 1956, we are of the opinion that prima facie the prescribed cost records have been maintained. We have broadly reviewed the cost records maintained by the company We have, however, not made a detailed examination of the records with the view to determine whether they are accurate or complete

Clause 7 of the CARO 2016 Order:

- (a) According to the information and explanations given to us and on the basis of our examination of the records of the Company, amounts deducted / accrued in the books of account in respect of undisputed statutory dues including provident fund, employees' state insurance, duty of excise income tax, sales tax, wealth tax, service tax, duty of customs, value added tax, cess and other material statutory dues have been regular in deposit *except some cases* with the appropriate authorities.
- (c) According to the records of the Company, the dues outstanding of income—tax, sales—tax, wealth—tax, service tax, customs duty, excise duty, value added tax and cess on account of any dispute, are as follows.

Central Excise Act, 1944

(Rs. in Millions)

| Particular | Issue | CESTAT | Comm. | Amount |
|------------------|---------------------|--------|-----------|--------|
| | | | (Appeals) | |
| | | | | |
| Capital goods | Irregular availment | 7.21 | - | 7.21 |
| DCP | Mis-classification | 107.93 | - | 107.93 |
| | Duty on | | | |
| M.N. Fertilisers | Micronutrients | = | 17.41 | 17.41 |
| | | | | |
| Bio-Fertilisers | Mis-classification | - | 6.98 | 6.98 |

Income Tax Act, 1961

| Asst. Year | Order Under Section | Pending Before | Amount |
|------------|---------------------|----------------|--------|
| 2012-13 | U/s 143(3) | CIT (Appeals) | 1.33 |
| 2013-14 | U/s 143(3) | CIT (Appeals) | 12.72 |
| 2014-15 | U/s 143(3) | CIT (Appeals) | 47.83 |

Sales Tax (Odisha Vat Act, 2014)

(Rs. in Millions)

| Financial Year | Order Under Section | Pending Before | | | | Amount | |
|-------------------------|---------------------|-------------------|-------|-----|-----------|--------|------|
| 2011-12 & 2013-14 | U/s 142(4) | Odisha Cuttack | Sales | Tax | Tribunal, | | 1.55 |

Clause 8 of the CARO 2016 Order:

The Company has outstanding instalments to the banks amounting to Rs.7.23 Millions and interest thereon of Rs.23.03 Millions

Financial year ended March 31, 2018

Clause "vii" of the CARO 2016 Order:

a) According to the information and explanations given to us and on the basis of our examination of the records of the Company is regular in depositing undisputed statutory dues including provident fund, employees' state insurance, income-tax, service tax, duty of customs, cess and any other statutory dues to the appropriate authorities and no undisputed amounts payable were outstanding as at 31st March, 2018 for a period of more than six months from the date they became payable.

b) According to the information and explanations given to us and the records of the company examined by us, there are no dues of Income Tax or Sales Tax or Service Tax or duty of customs or duty of excise or value added tax or cess as at 31st March, 2018 which have not been deposited on account of a dispute except the following:

| S.No | Particulars | Period | Pending with | Amount Rs. |
|------|---|--|---|--|
| 1. | Central Excise Act, 1944 (Irregular availment of duty on Capital goods) | | CESTAT | 72,06,450 |
| 2. | Central Excise Act, 1944 (Mis-classification of duty on DCP) | | CESTAT | 14,81,67,056 |
| 2. | Central Excise Act, 1944 (Duty on Micronutrients) | | Comm. (Appeals) | 3,03,00,071 |
| 3. | Central Excise Act, 1994 (Mis-classification of Bio-Fertilisers) | | Comm. (Appeals) | 5,75,29,521 |
| 4. | Odisha Vat Act, 2014 - U/s. 42(4) | 2012-13 & 2013-14 | Odisha Sales Tax, Tribunal, Cuttack | 15,45,231 |
| 5. | Income Tax Act, 1961 - U/s 143(3) | 2012-13 2013-14 2014-15 2015-16 | CIT (Appeals) | 13,28,350 1,27,16,470 4,78,33,429 6,27,80,372 |

For the period ended December 31, 2018

Clause "vii" of the CARO 2016 Order:

- a) According to the information and explanations given to us and on the basis of our examination of the records of the Company is regular in depositing undisputed statutory dues including provident fund, employees' state insurance, income-tax, goods and service tax, duty of customs, cess and any other statutory dues to the appropriate authorities and no undisputed amounts payable were outstanding as at 31st December, 2018 for a period of more than six months from the date they became payable.
- b) According to the information and explanations given to us and the records of the company examined by us, there are no dues of Income Tax or Sales Tax or Service Tax or duty of customs or duty of excise or value added tax or cess as at 31st December, 2018 which have not been deposited on account of a dispute except the following:

| S.No | Particulars | Period | Pending with | Amount Rs. |
|------|---|--|---|--|
| 1. | Central Excise Act, 1944 (Irregular availment of duty on Capital goods) | | CESTAT | 72,06,450 |
| 2. | Central Excise Act, 1944 (Duty on Micronutrients) | | Comm. (Appeals) | 3,03,00,071 |
| 3. | Central Excise Act, 1994 (Mis-classification of Bio-Fertilisers) | | Comm. (Appeals) | 5,75,29,521 |
| 4. | Odisha Vat Act, 2014 - U/s. 42(4) | 2012-13 & 2013-14 | Odisha Sales Tax, Tribunal, Cuttack | 15,45,231 |
| 5. | Income Tax Act, 1961 - U/s 143(3) | 2012-13 2013-14 2014-15 2015-16 | CIT (Appeals) | 13,28,350 1,27,16,470 4,78,33,429 6,27,80,372 |

ANNEXURE 7 - RESTATED CONSOLIDATED SUMMARY STATEMENT OF PROPERTY, PLANT AND EQUIPMENT

(Rs. in Millions)

Property Plant & Equipment as on December 31, 2018

| | | | | Gross block | | | |
|----------------------------------|-----------------------------------|-----------|-----------|--|----------------------------|----------------------|--|
| Tangible assets | Balance as at April 1, 2018 | Additions | Disposals | Effect of foreign currency exchange differences | Borrowing cost capitalised | Other adjustments | Balance as at December 31, 2018 |
| (a) Land | 104.11 | - | - | - | - | - | 104.11 |
| (b) Buildings | 1,031.61 | 0.35 | - | - | - | - | 1,031.95 |
| (c) Plant and Equipment | 2,056.19 | 0.67 | - | - | - | - | 2,056.85 |
| Electrical Installation | 22.66 | 0.02 | - | - | - | - | 22.68 |
| (d) Furniture and Fixtures | 41.15 | 0.08 | - | - | - | - | 41.23 |
| (e) Vehicles | 134.94 | 2.73 | 6.60 | - | - | - | 131.07 |
| (f) Office equipment (Computers) | 44.77 | 0.23 | - | - | - | - | 45.00 |
| Total | 3,435.41 | 4.08 | 6.60 | - | - | - | 3,432.89 |
| Previous year | 3,377.74 | 62.79 | 5.12 | - | - | - | 3,435.41 |

| | | Accumulate | d depreciation aı | nd impairment | | Net l | olock |
|----------------------------------|-----------------------------------|---|--|----------------------|--|---------------------------------------|------------------------------------|
| Tangible assets | Balance as at April 1, 2018 | Depreciation / amortisation expense for the year | Eliminated on disposal of assets | Other adjustments | Balance as at December 31, 2018 | Balance as at December 31, 2018 | Balance as at March 31, 2018 |
| (a) Land | - | - | - | - | - | 104.11 | 104.11 |
| (b) Buildings | 227.99 | 39.22 | - | - | 267.21 | 764.75 | 803.62 |
| (c) Plant and Equipment | 750.94 | 94.26 | - | - | 845.20 | 1,211.66 | 1,305.25 |
| Electrical Installation | 11.75 | 2.68 | - | - | 14.43 | 8.25 | 10.92 |
| (d) Furniture and Fixtures | 14.14 | 3.25 | - | - | 17.39 | 23.84 | 27.01 |
| (e) Vehicles | 84.41 | 9.84 | 5.78 | - | 88.47 | 42.60 | 50.53 |
| (f) Office equipment (Computers) | 35.16 | 1.51 | - | 1 | 36.66 | 8.33 | 9.61 |
| Total | 1,124.38 | 150.76 | 5.78 | • | 1,269.36 | 2,163.53 | 2,311.04 |
| Previous year | 919.48 | 207.65 | 2.75 | • | 1,124.38 | 2,311.04 | 2,458.26 |

ANNEXURE 7 - RESTATED CONSOLIDATED SUMMARY STATEMENT OF PROPERTY, PLANT AND EQUIPMENT

(Rs. in Millions)

Property Plant & Equipment as on March 31, 2018

| | | | | Gross block | | | |
|----------------------------------|-----------------------------------|-----------|-----------|--|----------------------------|----------------------|------------------------------------|
| Tangible assets | Balance as at April 1, 2017 | Additions | Disposals | Effect of foreign currency exchange differences | Borrowing cost capitalised | Other adjustments | Balance as at 31 March, 2018 |
| (a) Land | 104.10 | - | - | - | - | - | 104.11 |
| (b) Buildings | 981.91 | 49.69 | - | - | - | - | 1,031.61 |
| (c) Plant and Equipment | 2,046.88 | 9.31 | - | - | - | - | 2,056.19 |
| Electrical Installation | 22.61 | 0.05 | - | - | - | - | 22.66 |
| (d) Furniture and Fixtures | 41.10 | 0.05 | - | - | - | - | 41.15 |
| (e) Vehicles | 137.52 | 2.53 | 5.12 | - | - | - | 134.94 |
| (f) Office equipment (Computers) | 43.62 | 1.15 | - | - | - | - | 44.77 |
| Total | 3,377.74 | 62.79 | 5.12 | - | - | - | 3,435.41 |
| Previous year | 3,189.41 | 191.88 | 3.55 | • | - | • | 3,377.74 |

| | | Accumulate | d depreciation ar | nd impairment | | Net l | olock |
|----------------------------------|-----------------------------------|--|--|----------------------|------------------------------------|------------------------------------|------------------------------------|
| Tangible assets | Balance as at April 1, 2017 | Depreciation / amortisation expense for the period/year | Eliminated on disposal of assets | Other adjustments | Balance as at March 31, 2018 | Balance as at March 31, 2018 | Balance as at March 31, 2017 |
| (a) Land | - | - | - | - | - | 104.11 | 104.10 |
| (b) Buildings | 177.65 | 50.34 | - | - | 227.99 | 803.62 | 804.27 |
| (c) Plant and Equipment | 626.05 | 124.89 | - | - | 750.94 | 1,305.25 | 1,420.82 |
| Electrical Installation | 9.07 | 2.68 | - | - | 11.75 | 10.92 | 13.55 |
| (d) Furniture and Fixtures | 9.98 | 4.15 | - | - | 14.14 | 27.01 | 31.11 |
| (e) Vehicles | 72.31 | 14.86 | 2.75 | - | 84.41 | 50.53 | 65.22 |
| (f) Office equipment (Computers) | 24.42 | 10.74 | - | - | 35.16 | 9.61 | 19.20 |
| Total | 919.48 | 207.65 | 2.75 | - | 1,124.38 | 2,311.04 | 2,458.26 |
| Previous year | 722.45 | 198.89 | 1.86 | - | 919.48 | 2,458.26 | 2,466.97 |

ANNEXURE 7 - RESTATED CONSOLIDATED SUMMARY STATEMENT OF PROPERTY, PLANT AND EQUIPMENT

(Rs. in Millions)

Property Plant & Equipment as on March 31, 2017

| Tangible assets | | Gross block | | | | | | | | |
|----------------------------------|-----------------------------------|-------------|-----------|--|----------------------------|----------------------|------------------------------------|--|--|--|
| | Balance as at April 1, 2016 | Additions | Disposals | Effect of foreign currency exchange differences | Borrowing cost capitalised | Other adjustments | Balance as at March 31, 2017 | | | |
| (a) Land | 79.95 | 24.15 | - | - | - | - | 104.10 | | | |
| (b) Buildings | 885.33 | 96.58 | - | - | - | - | 981.91 | | | |
| (c) Plant and Equipment | 1,989.41 | 58.24 | 0.77 | - | - | - | 2,046.88 | | | |
| Electrical Installation | 21.50 | 1.11 | - | - | - | - | 22.61 | | | |
| (d) Furniture and Fixtures | 39.08 | 2.02 | - | - | - | - | 41.10 | | | |
| (e) Vehicles | 135.63 | 4.68 | 2.78 | - | - | - | 137.52 | | | |
| (f) Office equipment (Computers) | 38.51 | 5.11 | - | - | - | - | 43.62 | | | |
| Total | 3,189.41 | 191.88 | 3.55 | - | - | - | 3,377.74 | | | |
| Previous year | 2,753.59 | 439.10 | 3.28 | - | - | • | 3,189.41 | | | |

| | | Accumulate | d depreciation ar | nd impairment | | Net l | Net block | |
|----------------------------------|-----------------------------------|---|--|----------------------|------------------------------------|------------------------------------|------------------------------------|--|
| Tangible assets | Balance as at April 1, 2016 | Depreciation / amortisation expense for the year | Eliminated on disposal of assets | Other adjustments | Balance as at March 31, 2017 | Balance as at March 31, 2017 | Balance as at March 31, 2016 | |
| (a) Land | - | - | - | - | - | 104.10 | 79.95 | |
| (b) Buildings | 139.45 | 38.20 | - | - | 177.65 | 804.27 | 745.88 | |
| (c) Plant and Equipment | 499.12 | 127.08 | 0.14 | | 626.05 | 1,420.82 | 1,490.30 | |
| Electrical Installation | 6.47 | 2.60 | - | - | 9.07 | 13.55 | 15.04 | |
| (d) Furniture and Fixtures | 5.85 | 4.13 | - | - | 9.98 | 31.11 | 33.23 | |
| (e) Vehicles | 57.89 | 16.13 | 1.72 | - | 72.31 | 65.22 | 77.74 | |
| (f) Office equipment (Computers) | 13.67 | 10.75 | - | ı | 24.42 | 19.20 | 24.84 | |
| Total | 722.45 | 198.89 | 1.86 | - | 919.48 | 2,458.26 | 2,466.97 | |
| Previous year | 549.23 | 175.46 | 2.25 | - | 722.45 | 2,466.97 | 2,204.36 | |

ANNEXURE 7 - RESTATED CONSOLIDATED SUMMARY STATEMENT OF PROPERTY, PLANT AND EQUIPMENT

Property Plant & Equipment as on March 31, 2016

| | | | | Gross block | | | |
|----------------------------------|-----------------------------------|-----------|-----------|--|----------------------------|----------------------|------------------------------------|
| Tangible assets | Balance as at April 1, 2015 | Additions | Disposals | Effect of foreign currency exchange differences | Borrowing cost capitalised | Other adjustments | Balance as at March 31, 2016 |
| (a) Land | 65.23 | 14.73 | - | - | - | - | 79.95 |
| (b) Buildings | 709.01 | 176.32 | - | - | - | - | 885.33 |
| (c) Plant and Equipment | 1,817.42 | 171.99 | - | - | - | - | 1,989.41 |
| Electrical Installation | 16.47 | 5.03 | - | - | - | - | 21.50 |
| (d) Furniture and Fixtures | 14.09 | 24.99 | - | - | - | - | 39.08 |
| (e) Vehicles | 117.70 | 21.21 | 3.28 | - | - | - | 135.63 |
| (f) Office equipment (Computers) | 13.67 | 24.83 | - | - | - | - | 38.51 |
| Total | 2,753.59 | 439.10 | 3.28 | - | - | - | 3,189.41 |
| Previous year | 2,577.95 | 178.44 | 2.79 | - | - | - | 2,753.59 |

| | | Accumulate | d depreciation ar | nd impairment | | Net 1 | block |
|----------------------------------|-----------------------------------|---|--|----------------------|------------------------------------|------------------------------------|------------------------------------|
| Tangible assets | Balance as at April 1, 2015 | Depreciation / amortisation expense for the year | Eliminated on disposal of assets | Other adjustments | Balance as at March 31, 2016 | Balance as at March 31, 2016 | Balance as at March 31, 2015 |
| (a) Land | - | - | - | - | - | 79.95 | 65.23 |
| (b) Buildings | 106.58 | 32.87 | - | - | 139.45 | 745.88 | 602.43 |
| (c) Plant and Equipment | 383.89 | 115.22 | - | - | 499.12 | 1,490.30 | 1,433.52 |
| Electrical Installation | 4.21 | 2.25 | - | - | 6.47 | 15.04 | 12.26 |
| (d) Furniture and Fixtures | 2.99 | 2.86 | - | - | 5.85 | 33.23 | 11.10 |
| (e) Vehicles | 44.62 | 15.52 | 2.25 | - | 57.89 | 77.74 | 73.08 |
| (f) Office equipment (Computers) | 6.93 | 6.73 | - | - | 13.67 | 24.84 | 6.74 |
| Total | 549.23 | 175.46 | 2.25 | - | 722.45 | 2,466.97 | 2,204.36 |
| Previous year | 407.30 | 143.04 | 1.11 | - | 549.23 | 2,204.36 | 2,170.65 |

ANNEXURE 7 - RESTATED CONSOLIDATED SUMMARY STATEMENT OF PROPERTY, PLANT AND EQUIPMENT

Property Plant & Equipment as on March 31, 2015

| Tangible assets | | | | Gross block | | | |
|----------------------------------|-----------------------------------|-----------|-----------|--|----------------------------|----------------------|------------------------------------|
| | Balance as at April 1, 2014 | Additions | Disposals | Effect of foreign currency exchange differences | Borrowing cost capitalised | Other adjustments | Balance as at March 31, 2015 |
| (a) Land | 61.57 | 3.66 | - | - | - | - | 65.23 |
| (b) Buildings | 655.29 | 53.72 | - | - | - | - | 709.01 |
| (c) Plant and Equipment | 1,724.87 | 92.55 | - | - | - | - | 1,817.42 |
| Electrical Installation | 15.81 | 0.66 | - | - | - | - | 16.47 |
| (d) Furniture and Fixtures | 10.97 | 3.13 | - | - | - | - | 14.09 |
| (e) Vehicles | 102.46 | 18.03 | 2.79 | - | - | - | 117.70 |
| (f) Office equipment (Computers) | 6.99 | 6.69 | - | - | - | - | 13.67 |
| Total | 2,577.95 | 178.44 | 2.79 | - | - | - | 2,753.59 |
| Previous year | 2,677.95 | 82.57 | 182.58 | - | - | - | 2,577.95 |

| | | Accumulate | d depreciation a | nd impairment | | Net l | olock |
|----------------------------------|--|---|--|----------------------|------------------------------------|------------------------------------|------------------------------------|
| Tangible assets | Tangible assets Balance as at April 1, 2014 | Depreciation / amortisation expense for the year | Eliminated on disposal of assets | Other adjustments | Balance as at March 31, 2015 | Balance as at March 31, 2015 | Balance as at March 31, 2014 |
| (a) Land | - | - | - | - | - | 65.23 | 61.57 |
| (b) Buildings | 77.86 | 28.73 | - | - | 106.58 | 602.43 | 577.44 |
| (c) Plant and Equipment | 287.60 | 96.30 | - | - | 383.89 | 1,433.52 | 1,437.27 |
| Electrical Installation | 2.33 | 1.88 | - | - | 4.21 | 12.26 | 13.48 |
| (d) Furniture and Fixtures | 1.76 | 1.23 | - | - | 2.99 | 11.10 | 9.20 |
| (e) Vehicles | 32.09 | 13.64 | 1.11 | - | 44.62 | 73.08 | 70.37 |
| (f) Office equipment (Computers) | 5.67 | 1.27 | - | - | 6.93 | 6.74 | 1.32 |
| Total | 407.30 | 143.04 | 1.11 | • | 549.23 | 2,204.36 | 2,170.65 |
| Previous year | 312.77 | 131.72 | 37.19 | • | 407.30 | 2,170.65 | 2,365.19 |

ANNEXURE 7 - RESTATED CONSOLIDATED SUMMARY STATEMENT OF PROPERTY, PLANT AND EQUIPMENT

Property Plant & Equipment as on March 31, 2014

| | | | | Gross block | | | |
|----------------------------|-----------------------------------|-----------|-----------|--|----------------------------|----------------------|------------------------------------|
| Tangible assets | Balance as at April 1, 2013 | Additions | Disposals | Effect of foreign currency exchange differences | Borrowing cost capitalised | Other adjustments | Balance as at March 31, 2014 |
| (a) Land | 65.21 | 0.15 | 3.80 | - | - | - | 61.57 |
| (b) Buildings | 642.47 | 25.45 | 12.63 | - | - | - | 655.29 |
| (c) Plant and Equipment | 1,865.56 | 40.42 | 165.31 | - | - | - | 1,740.67 |
| Electrical Installation | - | - | - | - | - | - | - |
| (d) Furniture and Fixtures | 9.73 | 1.24 | - | - | - | - | 10.97 |
| (e) Vehicles | 88.42 | 14.88 | 0.84 | - | - | - | 102.46 |
| Total | 2,677.95 | 82.57 | 182.58 | - | - | • | 2,577.95 |
| Previous year | 2,362.65 | 280.32 | 0.57 | | | | 2,643.54 |

| | | Accumulate | d depreciation aı | nd impairment | | Net block | |
|----------------------------------|-----------------------------------|---|--|----------------------|------------------------------------|------------------------------------|------------------------------------|
| Tangible assets | Balance as at April 1, 2013 | Depreciation / amortisation expense for the year | Eliminated on disposal of assets | Other adjustments | Balance as at March 31, 2014 | Balance as at March 31, 2014 | Balance as at March 31, 2013 |
| (a) Land | - | - | - | - | 0.00 | 61.57 | 65.21 |
| (b) Buildings | 57.86 | 21.71 | 1.71 | - | 77.86 | 577.44 | 584.61 |
| (c) Plant and Equipment | 226.70 | 98.68 | 35.45 | - | 289.93 | 1,450.75 | 1,638.86 |
| Electrical Installation | - | - | - | - | 0.00 | - | - |
| (d) Furniture and Fixtures | 1.12 | 0.64 | - | - | 1.76 | 9.20 | 8.60 |
| (e) Vehicles | 22.52 | 9.60 | 0.03 | - | 32.09 | 70.37 | 65.90 |
| (f) Office equipment (Computers) | 4.57 | 1.09 | - | - | 5.67 | 1.32 | 2.00 |
| Total | 312.77 | 131.72 | 37.19 | - | 407.30 | 2,170.65 | 2,365.19 |
| Previous year | 188.40 | 120.44 | 0.09 | | 312.77 | 2,333.64 | 2,174.25 |

ANNEXURE 9 - RESTATED CONSOLIDATED SUMMARY STATEMENT OF OTHER INTAGIBLE ASSETS

(Rs. in Millions)

Other Intangible Assets as on December 31, 2018

| | | Gross block | | | | | | | | | |
|-----------------------|-----------------------------------|-------------|-----------|---|-------------------------------|----------------------|--|--|--|--|--|
| Intangible assets | Balance as at April 1, 2018 | Additions | Disposals | Effect of foreign currency exchange differences | Borrowing cost capitalised | Other adjustments | Balance as at December 31, 2018 | | | | |
| (a) Goodwill | 3.60 | - | - | - | - | - | 3.60 | | | | |
| (b) Computer software | 0.64 | - | - | - | - | - | 0.64 | | | | |
| Total | 4.24 | - | - | - | - | - | 4.24 | | | | |
| Previous year | 4.24 | - | - | - | - | - | 4.24 | | | | |

| | | Accumulated | Net block | | | | |
|-----------------------|-----------------------------------|--|--|----------------------|--|--|------------------------------------|
| Intangible assets | Balance as at April 1, 2018 | Depreciation / amortisation expense for the year/period | Eliminated on disposal of assets | Other adjustments | Balance as at December 31, 2018 | Balance as at December 31, 2018 | Balance as at March 31, 2018 |
| (a) Goodwill | - | - | - | - | - | 3.60 | 41,49,843.00 |
| (b) Computer software | 0.09 | 0.05 | - | - | 0.14 | 0.50 | - |
| Total | 0.09 | 0.05 | - | - | 0.14 | 4.10 | 41,49,843.00 |
| Previous year | 0.09 | 0.06 | - | - | 0.15 | 4.09 | 4.15 |

Other Intangible Assets as on March 31, 2018

| | | Gross block | | | | | | | | | |
|-----------------------|-----------------------------------|-------------|-----------|---|-------------------------------|----------------------|------------------------------------|--|--|--|--|
| Intangible assets | Balance as at April 1, 2017 | Additions | Disposals | Effect of foreign currency exchange differences | Borrowing cost capitalised | Other adjustments | Balance as at March 31, 2018 | | | | |
| (a) Goodwill | 3.60 | - | - | - | - | - | 3.60 | | | | |
| (b) Computer software | 0.64 | - | - | - | - | - | 0.64 | | | | |
| Total | 4.24 | - | - | - | - | - | 4.24 | | | | |
| Previous year | 4.24 | - | - | - | - | - | 4.24 | | | | |

| | | Accumulated | depreciation an | d impairment | | Net block | |
|-----------------------|---------------|-----------------|-----------------|--------------|-----------|-----------|-----------|
| | Balance | Depreciation / | Eliminated on | Other | Balance | Balance | Balance |
| Intangible assets | as at | amortisation | disposal of | adjustments | as at | as at | as at |
| | April 1, 2017 | expense for the | assets | | March 31, | March 31, | March 31, |
| | | year | | | 2018 | 2018 | 2017 |
| (a) Goodwill | - | - | - | - | - | 3.60 | 3.60 |
| (b) Computer software | 0.09 | 0.06 | - | - | 0.15 | 0.49 | 0.55 |
| Total | 0.09 | 0.06 | - | - | 0.15 | 4.09 | 4.15 |
| Previous year | 0.03 | 0.06 | - | - | 0.09 | 4.15 | 4.21 |

Other Intangible Assets as on March 31, 2017

| | | Gross block | | | | | | | | | |
|-----------------------|-----------------------------------|-------------|-----------|---|-------------------------------|----------------------|---------------------------------------|--|--|--|--|
| Intangible assets | Balance as at April 1, 2016 | Additions | Disposals | Effect of foreign currency exchange differences | Borrowing cost capitalised | Other adjustments | Balance as at March 31, 2017 | | | | |
| (a) Goodwill | 3.60 | - | - | - | - | - | 3.60 | | | | |
| (b) Computer software | 0.64 | - | - | - | - | - | 0.64 | | | | |
| Total | 4.24 | - | - | - | - | - | 4.24 | | | | |
| Previous year | - | 0.64 | - | - | - | - | 0.64 | | | | |

| | | Accumulated | depreciation and | d impairment | | Net block | |
|-----------------------|-----------------------------------|---|--|----------------------|---------------------------------------|------------------------------------|---------------------------------------|
| Intangible assets | Balance as at April 1, 2016 | Depreciation / amortisation expense for the year | Eliminated on disposal of assets | Other adjustments | Balance as at March 31, 2017 | Balance as at March 31, 2017 | Balance as at March 31, 2016 |
| (a) Goodwill | - | - | - | - | - | 3.60 | 3.60 |
| (b) Computer software | 0.03 | 0.06 | - | - | 0.09 | 0.55 | 0.61 |
| Total | 0.03 | 0.06 | - | | 0.09 | 4.15 | 4.21 |
| | - | 0.03 | - | - | 0.03 | 4.21 | 3.60 |

Other Intangible Assets as on March 31, 2016

| | Gross block | | | | | | | | | |
|-----------------------|-----------------------------------|-----------|-----------|---|-------------------------------|----------------------|------------------------------------|--|--|--|
| Intangible assets | Balance as at April 1, 2015 | Additions | Disposals | Effect of foreign currency exchange differences | Borrowing cost capitalised | Other adjustments | Balance as at March 31, 2016 | | | |
| (a) Goodwill | - | - | - | - | - | - | - | | | |
| (b) Computer software | - | 0.64 | - | - | - | - | 0.64 | | | |
| Total | - | 0.64 | - | - | - | - | 0.64 | | | |
| Previous year | 3.60 | - | - | - | - | - | 3.60 | | | |

| | | Accumulated | depreciation and | d impairment | | Net block | |
|-----------------------|---------------|-----------------|------------------|--------------|-----------|----------------|-----------|
| | Balance | Depreciation / | Eliminated on | Other | Balance | Balance | Balance |
| Intangible assets | as at | amortisation | disposal of | adjustments | as at | as at | as at |
| | April 1, 2015 | expense for the | assets | | March 31, | March 31, 2016 | March 31, |
| | | year | | | 2016 | | 2015 |
| (a) Goodwill | - | - | - | - | - | 3.60 | 3.60 |
| (b) Computer software | - | 0.03 | - | - | 0.03 | 0.61 | - |
| Total | - | 0.03 | - | - | 0.03 | 4.21 | 3.60 |
| Previous year | - | - | - | - | - | 3.60 | - |

Other Intangible Assets as on March 31, 2015

| | | Gross block | | | | | | | | | |
|-----------------------|-----------------------------------|-------------|-----------|---|-------------------------------|----------------------|---------------------------------------|--|--|--|--|
| Intangible assets | Balance as at April 1, 2014 | Additions | Disposals | Effect of foreign currency exchange differences | Borrowing cost capitalised | Other adjustments | Balance as at March 31, 2015 | | | | |
| (a) Goodwill | 3.60 | - | - | - | - | - | 3.60 | | | | |
| (b) Computer software | - | - | - | - | - | - | - | | | | |
| Total | 3.60 | - | - | - | - | - | 3.60 | | | | |
| Previous year | - | 3.60 | - | - | - | - | 3.60 | | | | |

| | | Accumulated | depreciation an | d impairment | | Net block | |
|-----------------------|-----------------------------------|---|--|-------------------|---------------------------------------|------------------------------------|---------------------------------------|
| Intangible assets | Balance as at April 1, 2014 | Depreciation / amortisation expense for the year | Eliminated on disposal of assets | Other adjustments | Balance as at March 31, 2015 | Balance as at March 31, 2015 | Balance as at March 31, 2014 |
| (a) Goodwill | - | - | - | - | - | 3.60 | - |
| (b) Computer software | - | - | - | - | - | - | - |
| Total | - | - | - | - | - | 3.60 | - |
| Previous year | - | 3.60 | - | - | - | - | 3.60 |

Other Intangible Assets as on March 31, 2014

| | | | | Gross block | | | |
|-----------------------|-----------------------------------|-----------|-----------|---|-------------------------------|----------------------|---------------------------------------|
| Intangible assets | Balance as at April 1, 2013 | Additions | Disposals | Effect of foreign currency exchange differences | Borrowing cost capitalised | Other adjustments | Balance as at March 31, 2014 |
| (a) Goodwill | - | 3.60 | - | - | - | - | 3.60 |
| (b) Computer software | - | - | - | - | - | - | - |
| Total | - | 3.60 | - | - | - | • | 3.60 |
| Previous year | - | - | - | - | - | - | - |

| | | Accumulated | Net block | | | | |
|-----------------------|-----------------------------------|---|--|----------------------|---------------------------------------|------------------------------------|---------------------------------------|
| Intangible assets | Balance as at April 1, 2013 | Depreciation / amortisation expense for the year | Eliminated on disposal of assets | Other adjustments | Balance as at March 31, 2014 | Balance as at March 31, 2014 | Balance as at March 31, 2013 |
| (a) Goodwill | - | - | - | - | - | 3.60 | - |
| (b) Computer software | = | - | - | - | - | - | - |
| Total | - | - | - | | - | 3.60 | - |
| Previous year | - | - | - | - | - | - | - |

ANNEXURE 8 - RESTATED CONSOLIDATED SUMMARY STATEMENT OF CAPITAL WORK-IN-PROGRESS

(Rs. in Millions)

| | As at | | | | | | | | |
|---|----------------------|-------------------|-------------------|-------------------|-------------------|-------------------|--|--|--|
| Particulars | December 31, 2018 | March 31, 2018 | March 31, 2017 | March 31, 2016 | March 31, 2015 | March 31, 2014 | | | |
| Opening balance | - | 1.43 | 4.38 | 35.76 | 40.35 | 2.00 | | | |
| Additions during the period | 0.38 | - | 12.24 | 270.74 | 50.91 | 54.44 | | | |
| Less: Capitlalised during period / year | - | 1.43 | 15.19 | 302.12 | 55.50 | 16.09 | | | |
| Total | 0.38 | - | 1.43 | 4.38 | 35.76 | 40.35 | | | |

ANNEXURE 10 - RESTATED CONSOLIDATED SUMMARY STATEMENT OF NON CURRENT INVESTMENTS

(Rs. in Millions)

| | | | | | (NS. III I | /111110115 <i>)</i> |
|---|--------------|-----------|-----------|-----------|------------|---------------------|
| | | | As | at | | |
| Particulars | December 31, | March 31, | March 31, | March 31, | March 31, | March 31, |
| | 2018 | 2018 | 2017 | 2016 | 2015 | 2014 |
| (i) Investments in Equity Instruments carried at cost | | | | | | |
| a) Associates | | | | | | |
| i) K.P.R.Industries (India) Limited | | | | | | |
| Previous Years: March, 2018, 1,05,38,600, March, 2017, | | | | | | |
| 1,05,38,600, March, 2016, 1,05,38,600, March, 2015, 1,05,38,600, | _ | _ | 105.39 | 105.39 | 105.39 | 105.39 |
| March 2014, 1,05,38,600 Equity Shares of Rs.10 Each Fully Paid up | | | | | | |
| ii) K.P.R.Chemicals Limited | | | | | | |
| 9,16,400 Equity Shares of Rs. 10 Each in K.P.R.Chemicals Limited | | | | | | |
| (Previous year 9,16,400 shares) | - | - | - | - | - | 9.16 |
| | | | 107.20 | 107.20 | 107.20 | 114.55 |
| Total(a+b) | - | - | 105.39 | 105.39 | 105.39 | 114.55 |
| Less: Provision for diminution in value of investments | - | - | - | - | - | - |
| Total | - | - | 105.39 | 105.39 | 105.39 | 114.55 |

ANNEXURE 11 - RESTATED CONSOLIDATED SUMMARY STATEMENT OF TRADE RECEIVABLES

| | | | | | (Rs. in I | viiiioiis) |
|--|--------------|-----------|-----------|-----------|-----------|------------|
| | | | As | at | | |
| Particulars | December 31, | March 31, |
| | 2018 | 2018 | 2017 | 2016 | 2015 | 2014 |
| Trade receivables outstanding for a period exceeding six months from | | | | | | |
| the date they were due for payment | | | | | | |
| Secured, considered good | - | - | - | - | - | - |
| Unsecured, considered good | 439.14 | 403.25 | 389.47 | 382.99 | 198.56 | 138.02 |
| Doubtful | 28.36 | 26.47 | 23.96 | 21.05 | 18.15 | 7.32 |
| | 467.50 | 429.73 | 413.43 | 404.04 | 216.71 | 145.34 |
| Less: Provision for doubtful trade receivables | 28.36 | 26.47 | 23.96 | 21.05 | 18.15 | 7.32 |
| | 439.14 | 403.25 | 389.47 | 382.99 | 198.56 | 138.02 |
| Other Trade receivables | | | | | | |
| Secured, considered good | - | - | - | - | - | - |
| Unsecured, considered good | 2,430.17 | 2,356.17 | 2,164.74 | 1,988.71 | 2,531.63 | 2,306.54 |
| | 2,430.17 | 2,356.17 | 2,164.74 | 1,988.71 | 2,531.63 | 2,306.54 |
| Less: Provision for doubtful trade receivables | _ | - | - | _ | - | _ |
| | 2,430.17 | 2,356.17 | 2,164.74 | 1,988.71 | 2,531.63 | 2,306.54 |
| Total | 2,869.31 | 2,759.42 | 2,554.21 | 2,371.70 | 2,730.18 | 2,444.56 |
| Note: Trade receivables include debts due from: | | | | | | |
| | | | As | at | | |
| Particulars | December 31, | March 31, |
| | 2018 | 2018 | 2017 | 2016 | 2015 | 2014 |
| Companies in which any director is a director or member | | | | | | |
| Sri Lakshmi Egg Farming Private Limited | - | (0.98) | (2.12) | 0.81 | 0.66 | 1.10 |
| K.P.R.India Private Limited | - | 0.99 | 0.94 | 0.98 | - | - |
| | _ | 0.01 | (1.17) | 1.79 | 0.66 | 1.10 |

ANNEXURE 12 - RESTATED CONSOLIDATED SUMMARY STATEMENT OF LONG TERM LOANS AND ADVANCES

| | | | | As a | at | · | · |
|--|-------------|----------------------|-------------------|-------------------|-------------------|-------------------|-------------------|
| Particulars | | December 31, 2018 | March 31, 2018 | March 31, 2017 | March 31, 2016 | March 31, 2015 | March 31, 2014 |
| (a) Capital advances | | | | | | | |
| Unsecured, considered good | | 58.25 | 55.61 | 38.39 | - | - | 6.62 |
| | | 58.25 | 55.61 | 38.39 | - | - | 6.62 |
| Less: Provision for doubtful deposits | | - | - | - | - | - | - |
| | Total (a) | 58.25 | 55.61 | 38.39 | - | - | 6.62 |
| (b) Security deposits | | | | | | | |
| Secured, considered good | | | | | | | |
| Deposits with Govt. Authorities & others | | 71.64 | 71.76 | 73.80 | 72.45 | 14.67 | 9.72 |
| Incentive due from State Government | | - | - | - | - | - | 25.84 |
| Unsecured, considered good | | - | - | - | - | - | - |
| Doubtful | | - | - | - | - | - | - |
| | | 71.64 | 71.76 | 73.80 | 72.45 | 14.67 | 35.56 |
| Less: Provision for doubtful deposits | | - | - | - | - | - | - |
| | Total (b) | 71.64 | 71.76 | 73.80 | 72.45 | 14.67 | 35.56 |
| Т | Total (a+b) | 129.89 | 127.36 | 112.19 | 72.45 | 14.67 | 42.17 |

ANNEXURE 13 - RESTATED CONSOLIDATED SUMMARY STATEMENT OF INVENTORIES

| | (Rs. in Millions) | | | | | | | | |
|--|----------------------|-------------------|-------------------|-------------------|-------------------|-------------------|--|--|--|
| | As at | | | | | | | | |
| Particulars | December 31, 2018 | March 31, 2018 | March 31, 2017 | March 31, 2016 | March 31, 2015 | March 31, 2014 | | | |
| (a) Raw materials | 2,535.16 | 2,509.70 | 2,787.84 | 2,072.70 | 1,550.00 | 1,474.12 | | | |
| Goods-in-transit | = | - | - | - | - | - | | | |
| | 2,535.16 | 2,509.70 | 2,787.84 | 2,072.70 | 1,550.00 | 1,474.12 | | | |
| (b) Work-in-progress | 7.17 | 7.80 | 7.71 | 7.94 | 4.59 | 4.56 | | | |
| Goods-in-transit | - | - | - | - | - | - | | | |
| | 7.17 | 7.80 | 7.71 | 7.94 | 4.59 | 4.56 | | | |
| (c) Finished goods (other than those acquired for trading) | 302.28 | 324.87 | 309.43 | 408.72 | 311.41 | 474.83 | | | |
| Goods-in-transit | - | - | - | - | - | - | | | |
| | 302.28 | 324.87 | 309.43 | 408.72 | 311.41 | 474.83 | | | |
| (d) Stock-in-trade (acquired for trading) | 6.37 | 20.47 | 56.93 | 42.07 | 2.66 | 16.42 | | | |
| Goods-in-transit | - | - | - | - | - | - | | | |
| | 6.37 | 20.47 | 56.93 | 42.07 | 2.66 | 16.42 | | | |
| (e) Stores and spares | 18.01 | 19.51 | 23.55 | 40.54 | 23.74 | 30.02 | | | |
| Goods-in-transit | | | | | | | | | |
| | 18.01 | 19.51 | 23.55 | 40.54 | 23.74 | 30.02 | | | |
| (f) Loose tools | - | - | - | - | - | - | | | |
| Goods-in-transit | - | - | - | - | - | - | | | |
| | - | - | - | - | - | - | | | |
| (g) Others - Packing Materials | 36.26 | 45.60 | 52.45 | 62.46 | 72.61 | 90.65 | | | |
| Goods-in-transit | - | - | - | - | - | - | | | |
| | 36.26 | 45.60 | 52.45 | 62.46 | 72.61 | 90.65 | | | |
| | Total 2,905.26 | 2,927.96 | 3,237.92 | 2,634.43 | 1,965.01 | 2,090.59 | | | |

ANNEXURE 14 - RESTATED CONSOLIDATED SUMMARY STATEMENT OF CASH AND CASH EQUIVALENTS

(Rs. in Millions)

| | | | As | at | | |
|--|--------------|-----------|-----------|-----------|-----------|-----------|
| Particulars | December 31, | March 31, |
| | 2018 | 2018 | 2017 | 2016 | 2015 | 2014 |
| (a) Cash on hand | 2.59 | 4.45 | 5.11 | 4.53 | 4.74 | 2.09 |
| (b) Cheques, drafts on hand | - | - | - | - | - | - |
| (c) Balances with banks | | | | | | |
| (i) In current accounts | 1.88 | 4.40 | 6.13 | 30.78 | 60.12 | 22.45 |
| (ii) In deposit accounts | - | - | - | - | - | - |
| (iii) In earmarked accounts | - | - | - | - | - | - |
| - Balances held as margin money or security against borrowings, guarantees and other commitments | 127.40 | 137.52 | 148.37 | 152.36 | 120.41 | 152.48 |
| Total | 131.87 | 146.37 | 159.61 | 187.66 | 185.27 | 177.02 |

ANNEXURE 15 - RESTATED CONSOLIDATED SUMMARY STATEMENT OF SHORT TERM LOANS AND ADVANCES

(Rs. in Millions)

| | | | As | at | | |
|---|----------------------|-------------------|-------------------|-------------------|-------------------|-------------------|
| Particulars | December 31, 2018 | March 31, 2018 | March 31, 2017 | March 31, 2016 | March 31, 2015 | March 31, 2014 |
| (a) Loans and advances to related parties | | | | | | |
| Secured, considered good | - | - | - | - | - | - |
| Unsecured, considered good | 29.43 | 9.05 | 5.68 | 0.34 | 7.47 | 7.44 |
| Doubtful | - | - | - | - | - | - |
| | 29.43 | 9.05 | 5.68 | 0.34 | 7.47 | 7.44 |
| Less: Provision for doubtful loans and advances | - | - | - | - | - | - |
| | 29.43 | 9.05 | 5.68 | 0.34 | 7.47 | 7.44 |
| (b) Loans and advances to employees | | | | | | |
| Secured, considered good | - | - | - | - | - | - |
| Unsecured, considered good | 1.10 | 3.57 | 9.97 | 6.78 | 14.09 | 11.36 |
| Doubtful | - | - | - | - | - | - |
| | 1.10 | 3.57 | 9.97 | 6.78 | 14.09 | 11.36 |
| Less: Provision for doubtful loans and advances | - | - | - | - | - | - |
| Total (b) | 1.10 | 3.57 | 9.97 | 6.78 | 14.09 | 11.36 |
| (c) Prepaid expenses - Unsecured, considered good | 0.49 | 1.29 | 1.16 | 2.36 | 2.19 | 1.62 |
| (d) Balances with government authorities | | | | | | |
| Unsecured, considered good | - | - | - | - | - | - |
| (i) VAT credit receivable | 2.55 | 5.05 | 4.85 | 11.69 | 15.53 | 12.53 |
| (ii) Service Tax credit receivable | - | - | - | - | - | - |
| (iii)Adv Tax inc. Mat credit receivable | 80.83 | 40.46 | 10.96 | 63.42 | 91.83 | 29.53 |
| | 83.38 | 45.51 | 15.81 | 75.11 | 107.35 | 42.06 |
| (e) Others (specify nature) | | | | | | |
| Secured, considered good | - | - | - | - | - | - |
| Unsecured, considered good | - | - | - | - | - | - |
| Advances for Supplies | 5.53 | 46.55 | 45.45 | 171.60 | 22.23 | 42.93 |
| Doubtful | - 5.50 | - | - | - | - | - |
| I am Danisian for doubtful large and ad- | 5.53 | 46.55 | 45.45 | 171.60 | 22.23 | 42.93 |
| Less: Provision for doubtful loans and advances | - | - | - | - | - | - |
| | 5.53 | 46.55 | 45.45 | 171.60 | 22.23 | 42.93 |
| | Total 119.92 | 105.97 | 78.07 | 256.19 | 153.33 | 105.41 |

ANNEXURE 16 - RESTATED CONSOLIDATED SUMMARY STATEMENT OF OTHER CURRENT ASSETS

| | | | As | at | | |
|----------------------------------|--------------|-----------|-----------|-----------|-----------|-----------|
| Particulars | December 31, | March 31, |
| | 2018 | 2018 | 2017 | 2016 | 2015 | 2014 |
| (a) Accruals | | | | | | |
| (i) Interest accrued on deposits | - | 0.02 | 2.12 | 5.02 | 6.42 | 2.73 |
| | - | 0.02 | 2.12 | 5.02 | 6.42 | 2.73 |
| (b) Others | | | | | | |
| (i) IPO Deffered Expenses | | | | | | |
| Opening Balance | 25.04 | 20.52 | 25.65 | - | - | - |
| Less:Written off during the year | 3.85 | 5.13 | 5.13 | - | - | - |
| | 21.19 | 15.39 | 20.52 | - | - | - |
| Add: Additions during the year | 12.52 | 9.65 | - | 21.94 | - | - |
| | 33.71 | 25.04 | 20.52 | 21.94 | - | - |
| To | tal 33.71 | 25.06 | 22.64 | 26.96 | 6.42 | 2.73 |

| m- | • | 3.4:1 | 1: |
|------|----|--------|-------|
| IKS. | ın | IVI II | lions |

| Particulars | As December | at r 31, 2018 | | at 31, 2018 | As March | at 31, 2017 | | at 31, 2016 | | at 31, 2015 | | at 31, 2014 |
|---|------------------|------------------|------------------|----------------|------------------|----------------|------------------|----------------|------------------|----------------|------------------|----------------|
| | No. of Shares | Amount Rs | No. of Shares | Amount Rs | No. of Shares | Amount Rs | No. of Shares | Amount Rs | No. of Shares | Amount Rs | No. of Shares | Amount Rs |
| Authorised Equity shares of Rs 10/- each | 125.00 | 1,250.00 | 125.00 | 1,250.00 | 125.00 | 1,250.00 | 125.00 | 1,250.00 | 90.00 | 900.00 | 90.00 | 900.00 |
| Issued, Subscribed and Paidup Equity shares of Rs 10/- each | 85.46 | 854.64 | 85.46 | 854.64 | 85.46 | 854.64 | 85.46 | 854.64 | 85.46 | 854.64 | 85.46 | 854.64 |

| (a) Reconciliation of the shares and amount outstanding at the beginning and at the end of the year | As at December 31, 2018 | | As at March 31, 2018 | | As at March 31, 2017 | | As at March 31, 2016 | | As at March 31, 2015 | | As at March 31, 2014 | |
|---|----------------------------|--------|-------------------------|--------|-------------------------|--------|-------------------------|--------|-------------------------|--------|-------------------------|--------|
| Equity shares | Nos. | Amount | Nos. | Amount | Nos. | Amount | Nos. | Amount | Nos. | Amount | Nos. | Amount |
| At the beginning of the year | 85.46 | 854.64 | 85.46 | 854.64 | 85.46 | 854.64 | 85.46 | 854.64 | 85.46 | 854.64 | 85.46 | 854.64 |
| Issued during the year | - | - | - | - | - | - | - | - | - | - | - | - |
| Outstanding, at the end of the year | 85.46 | 85.46 | 85.46 | 854.64 | 85.46 | 854.64 | 85.46 | 854.64 | 85.46 | 854.64 | 85.46 | 854.64 |

(b) Terms/ rights attached to equity shares

The Company has only one class of equity shares having par value of Rs.10/- per share. Each share holder of equity shares is entitled to one vote

(Rs. in Millions)

| The Company has only one class of equity shares ha | ring pai vai | uc of its. it | y- per snar | c. Lacii siid | ii c noidei (| of equity si | iares is cittine | d to one vote | | | (143. III I | viiiioiis) |
|--|--------------|--------------------|-------------------------|---------------|-------------------------|--------------|-------------------------|---------------|-------------------------|-----------|-------------------------|------------|
| (c) Details of shareholders holding more than 5% shares in the Company | | s at r 31, 2018 | As at March 31, 2018 | | As at March 31, 2017 | | As at March 31, 2016 | | As at March 31, 2015 | | As at March 31, 2014 | |
| | No's | % holding | No's | % holding | No's | % holding | No's | % holding | No's | % holding | No's | % holding |
| Equity shares | | | | | | | | | | | | |
| Cresco Technology LLP | 16.20 | 18.96% | 16.20 | 18.96% | 16.20 | 18.96% | 16.20 | 18.96% | 16.20 | 18.96% | 16.20 | 18.96% |
| Vijaya Lakshmi Karri | 5.69 | 6.65% | 5.69 | 6.65% | 5.69 | 6.65% | 2.85 | 3.34% | 2.85 | 3.34% | 2.85 | 3.34% |
| Vinodha Bala Kovvuri | 4.45 | 5.21% | 4.45 | 5.21% | 4.45 | 5.21% | 3.07 | 3.59% | 3.07 | 3.59% | 3.07 | 3.59% |
| Satyanarayana Reddy Kovvuri, S/o. Kovvuri Papa Reddy | 4.44 | 5.20% | 4.44 | 5.20% | 4.44 | 5.20% | 3.60 | 4.21% | 3.60 | 4.21% | 3.60 | 4.21% |

As per records of the Company, including its register of shareholders/ members and other declarations received from shareholders regarding

| ANNEXURE 18 - RESTATED CONSOLIDATED SUMMARY STATEMENT OF OTHER EQUITY | T | | | | (Rs. in I | Millions) |
|--|-------------------|-------------------|-------------------|-------------------|-------------------|-------------------|
| | | 1 | 1 | at | 1 | 1 |
| Particulars | December 31, 2018 | March 31, 2018 | March 31, 2017 | March 31, 2016 | March 31, 2015 | March 31, 2014 |
| a) Share Application Money | | | | | | |
| Opening Balance | - | - | - | - | 1.84 | 1.84 |
| Equity Allotment current year | - | - | - | - | 1.84 | 0.00 |
| Closing Balance | - | - | - | - | - | 1.84 |
| b) Capital Reserve - Investment subsidy | | | | | | |
| Opening Balance | 12.35 | 12.35 | 12.35 | 12.35 | 7.97 | 2.97 |
| Transferred in the current year | - | - | - | - | 4.38 | 5.00 |
| Closing Balance | 12.35 | 12.35 | 12.35 | 12.35 | 12.35 | 7.97 |
| c) Securities Premium Reserve | | | | | | |
| Opening Balance | _ | - | - | - | - | 173.76 |
| Transferred in the current year | _ | - | - | - | - | - |
| written back in the current year | _ | - | - | - | - | 173.76 |
| Closing Balance | - | - | - | - | - | 0.00 |
| d) General Reserve | | | | | | |
| Opening Balance | 29.16 | 29.16 | 29.16 | 29.16 | 29.16 | 3.00 |
| Transferred in the current year | _ | - | - | - | - | 26.16 |
| written back in the current year | _ | - | - | - | - | 0.00 |
| Closing Balance | 29.16 | 29.16 | 29.16 | 29.16 | 29.16 | 29.16 |
| e) Foreign Currency Translation Reserve | | | | | | |
| Balance at the beginning of the year | _ | _ | - | - | - | 0.11 |
| Less: On account of Consolidation cession of of M/s. Fortune Impex FZE, UAE (Subsidiary) during the F.Yr. | | | | | | 0.11 |
| 2013-14 | - | - | • | - | - | 0.11 |
| Balance at the end of the year (D) | - | - | - | - | - | - |
| f) Surplus/(deficit) in Statement of Profit and Loss | | | | | | |
| Opening Balance | 1,351.93 | 1,055.29 | 827.38 | 636.25 | 405.63 | 704.49 |
| Add: Net Profit / (Loss) after tax from Statement of Profit & Loss | 275.90 | 296.52 | 227.41 | 243.07 | 282.28 | 286.56 |
| Add: On account of Consolidation of f M/s. Sri Sai Swarupa Seeds Pvt Ltd which becomes subsidiary during the F.Yr. 2013-14 | - | - | - | - | - | 0.96 |
| Add: On account of Consolidation cession of of M/s. Fortune Impex FZE, UAE (Subsidiary) during the F.Yr. 2013-14 | - | - | - | - | - | 2.88 |
| Add/(Less): Unrealised gain on stocks realted to consolidation | 0.02 | 0.12 | 0.50 | (0.51) | (0.24) | 0.00 |
| Amount available for appropriations | 1,627.86 | 1,351.93 | 1,055.29 | 878.81 | 687.68 | 994.88 |
| Appropriations: | | | | | | |
| Utilised for issue of Bonus Shares | - | - | - | - | - | (538.44) |
| Transferred to Reserves | - | - | - | - | - | (26.16) |
| Proposed Equity Dividends | - | - | - | (42.73) | (42.73) | (21.07) |
| Tax on Proposed Equity Dividends | - | - | - | (8.70) | (8.70) | (3.58) |
| Closing Balance | 1,627.86 | 1,351.93 | 1,055.29 | 827.38 | 636.25 | 405.63 |
| g) Other Comprehensive income | | | | | | |
| Other Comprehensive income | _ | _ | _ | - | _ | - |
| Closing Balance | - | - | - | - | - | - |
| Total (a+b+c+d+e+f+g) 368 | 1,669.36 | 1,393.44 | 1,096,80 | 868.88 | 677.75 | 444.60 |

ANNEXURE 19 - RESTATED CONSOLIDATED SUMMARY STATEMENT OF LONG TERM BORROWINGS

(Rs. in Millions)

| | | | As | at | • | • |
|---|----------------------|-------------------|-------------------|-------------------|-------------------|-------------------|
| Particulars | December 31, 2018 | March 31, 2018 | March 31, 2017 | March 31, 2016 | March 31, 2015 | March 31, 2014 |
| (a) Term loans (From banks) | | | | | | |
| Secured | 547.22 | 738.40 | 460.23 | 612.61 | 682.08 | 396.11 |
| Unsecured | - | - | - | - | - | - |
| | 547.22 | 738.40 | 460.23 | 612.61 | 682.08 | 396.11 |
| (b) From other parties (Financial Institution) | | | | | | |
| Secured | - | - | - | - | 100.00 | 100.00 |
| Unsecured | - | - | - | - | - | - |
| | - | - | - | - | 100.00 | 100.00 |
| (c) Loans and advances from related parties | | | | | | |
| Secured | - | - | - | - | - | - |
| Unsecured | 11.96 | - | - | - | 250.00 | 405.76 |
| | 11.96 | - | - | - | 250.00 | 405.76 |
| (d) Long-term maturities of finance lease obligations | | | | | | |
| Secured | 1.64 | 0.38 | 0.09 | 2.86 | 5.08 | 4.85 |
| Unsecured | - | - | - | - | - | - |
| | 1.64 | 0.38 | 0.09 | 2.86 | 5.08 | 4.85 |
| (e) Other loans and advances | | | | | | |
| Secured | - | - | - | - | - | - |
| Unsecured | 57.53 | 65.04 | 60.40 | 56.58 | 56.27 | 534.44 |
| | 57.53 | 65.04 | 60.40 | 56.58 | 56.27 | 534.44 |
| Tota | 618.35 | 803.81 | 520.72 | 672.05 | 1,093.44 | 1,441.15 |

ANNEXURE 20 - RESTATED CONSOLIDATED SUMMARY STATEMENT OF TRADE PAYABLES

(Rs. in Millions)

| | | | | As | at | (X 3. III IV | |
|--|-------|----------------------|-------------------|-------------------|-------------------|----------------------|-------------------|
| Particulars | | December 31, 2018 | March 31, 2018 | March 31, 2017 | March 31, 2016 | March 31, 2015 | March 31, 2014 |
| Trade payables: Short term | | | | | | | |
| Acceptances | | - | - | - | - | - | - |
| Due to Small, Medium & Micro Enterprises | | 13.44 | 15.87 | 17.16 | 16.86 | - | - |
| Other than Acceptances | | 1,837.68 | 1,822.71 | 2,724.59 | 2,025.21 | 1,415.39 | 1,529.92 |
| | Total | 1,851.12 | 1,838.58 | 2,741.75 | 2,042.07 | 1,415.39 | 1,529.92 |

ANNEXURE 21 - RESTATED CONSOLIDATED SUMMARY STATEMENT OF PROVISIONS

| | | | As | at | | |
|--|----------------------|-------------------|-------------------|-------------------|-------------------|-------------------|
| Particulars | December 31, 2018 | March 31, 2018 | March 31, 2017 | March 31, 2016 | March 31, 2015 | March 31, 2014 |
| (a) Provision for employee benefits: | | | | | | |
| (i) Provision for gratuity (net) | 14.64 | 13.12 | 12.18 | 9.27 | 5.55 | 2.86 |
| (ii) Provision for other employee benefits (leave) | 2.10 | 1.50 | 1.67 | 2.49 | 1.47 | - |
| | 16.75 | 14.62 | 13.86 | 11.76 | 7.02 | 2.86 |
| | | | | | | |
| Total | 16.75 | 14.62 | 13.86 | 11.76 | 7.02 | 2.86 |

Restated Consolidated Statement of Principal Terms and Conditions of Long Term Borrowings

| Name of the Bank/ Sanctioned Amount | Rate of Interest as per sanction Order | Rate of Interest at present | Disclosed Under long- term borrowings (Rs. in Millions) | Disclosed under other Current liabilities (Rs. in Millions) | Repayment Schedule of Loans | Securities offered |
|---|---|-----------------------------------|---|--|--|---|
| Andhra Bank -Rayavaram Sanctioned Amount Rs.550.00 | BMPLR+0.2 5% | MCLR + 2.80% + TP (0.50%) | 8.99 | - | Repayable in 28 quarterly installments commencing from January, 2012 | Extension of EM on immovable properties and extension of fixed block of the Company both existing and future. Corporate guarantee by Cresco Technology LLP and personal guarantees of Kovvuri Papa Reddy; Karri VenkataMukunda Reddy and KovvuriRajasekhar Reddy and guarantee of owners of collateral securities who offered their properties as securities for the loans. Please refer to Note 1 for collateral securities. |

| Name of the Bank/ Sanctioned Amount | Rate of Interest as per sanction Order | Rate of Interest at present | Disclosed Under long- term borrowings (Rs. in Millions) | Disclosed under other Current liabilities (Rs. in Millions) | Repayment Schedule of Loans | | Securities offered |
|---|---|-----------------------------------|---|--|---|------------------------|---|
| Andhra Bank -Rayavaram Sanctioned Amount Rs.500.00 | BR+4.25%+0 .25% | MCLR + 2.80% + TP (0.50%) | 28.27 | 75.00 | Repayable in 20 equal quarterly installments commencing from first date of disbursement viz October, 2014 | A A A | Extension of EM on immovable properties and extension of fixed block of the Company both existing and future. Corporate guarantee by Cresco Technology LLP and personal guarantees of Kovvuri Papa Reddy; Karri Venkata Mukunda Reddy and Kovvuri Rajasekhar Reddy and guarantee of owners of collateral securities who offered their properties as securities for the loans. Please refer to Note 1 for collateral securities. |
| | | | | | | > | Please refer Note 2 for collateral securities obtained exclusively for corporate loan |
| Andhra Bank -Rayavaram Sanctioned Amount Rs.65.00 | BR+2%+TP(0.50%) | MCLR + 2.80% + TP (0.50%) | 24.22 | 9.29 | Repayable in 28 quarterly instalments commencing from April 2015. | \(\rightarrow\) | Hypothecation of the assets created out of the project finance Hypothecation of plant and machinery, mortgage of factory constructed/ to be constructed with Andhra Bank finance Personal guarantees of Kovvuri Papa Reddy, Karri Venkata Mukunda Reddy and Kovvuri Rajasekhar Reddy and corporate guarantee of Cresco Technology LLP and guarantee of owners of collateral securities who offered their properties as security for the loans. Please refer to Note 1 for collateral securities. |

| Name of the Bank/ Sanctioned Amount | Rate of Interest as per sanction Order | Rate of Interest at present | Disclosed Under long- term borrowings (Rs. in Millions) | Disclosed under other Current liabilities (Rs. in Millions) | Repayment Schedule of Loans | Securities offered |
|---|---|-----------------------------------|---|--|--|--|
| Andhra Bank -Rayavaram Sanctioned Amount Rs. 80.00 | BR+2%+TP(0.50%) | MCLR + 2.80% + TP (0.50%) | 4.61 | 15.99 | Repayable in 20 quarterly instalments commencing from January 2015. | Hypothecation of the assets created out of the project finance Hypothecation of plant and machinery, mortgage of factory constructed/ to be constructed with Andhra Bank finance Personal guarantees of Kovvuri Papa Reddy, Karri Venkata Mukunda Reddy and Kovvuri Rajasekhar Reddy and corporate guarantee of Cresco Technology LLP and guarantee of owners of collateral securities who offered their properties as security for the loans. |
| Andhra Bank -Rayavaram Sanctioned Amount Rs.66.00 | BR+2%+TP(0.50%) | MCLR + 2.80% + TP (0.50%) | 20.74 | 13.20 | Repayable in 60 monthly instalments commencing from April, 2016 | Please refer to Note 1 for collateral securities. Primary security charge created on the asset created out of the loan. Hypothecation of plant and machinery, mortgage of factory buildings constructed/ to be constructed with the bank's finance. extension of charge on fixed block of the Company (present and future. Personal guarantees of Kovvuri Papa Reddy, Karri Venkata Mukunda Reddy and Kovvuri Rajasekhar Reddy and corporate guarantee of Cresco Technology LLP and guarantee of owners of collateral securities who offered their properties as security for the loans. Please refer to Note 1 for collateral securities. |

| Name of the Bank/ Sanctioned Amount | Rate of Interest as per sanction Order | Rate of Interest at present | Disclosed Under long- term borrowings (Rs. in Millions) | Disclosed under other Current liabilities (Rs. in Millions) | Repayment Schedule of Loans | | ➤ Securities offered |
|---|---|------------------------------------|---|--|---|-----|--|
| Andhra Bank -Rayavaram Sanctioned Amount Rs.160.00 | BR+2%+TP(0.50%) | MCLR + 2.80% + TP (0.50%) | 69.09 | 26.67 | Repayable in 24 quarterly instalments commencing from April, 2016 | | Mukunda Reddy and Kovvuri Rajasekhar Reddy and corporate guarantee of Cresco Technology LLP and guarantee of owners of collateral securities who offered their properties as security for the loans. |
| Andhra Bank -Rayavaram Sanctioned Amount Rs.750.00 | MCLR+2.05 %)+TP(0.25 %) | MCLR + 2.80% + TP (0.50%) | 391.30 | 150.00 | Repayable in 20 quarterly installments commencing from first date of disbursement vizJune 2017 | A A | guarantees of Kovvuri Papa Reddy; Karri Venkata Mukunda Reddy and Kovvuri Rajasekhar Reddy and gurantee of owners of collateral securities who offered their properties as securities for the loans. |
| Total | | | 547.22 | 290.15 | | | |

Security details of the above mentioned loans:

Note 1:

- 1. Extent of Ac.6.39 Cts in RS No.308/J in the name of Mr. Karri Venkata Mukunda Reddy.
- 2. extent of Ac.4.50 Cts in RS No.308/J in the name of Sri Kovvuri Satyanarayana Reddy S/o. Veera Raghava Reddy
- 3. Extent of Ac.1.14 Cts in RS No.308/J in the name of Mr. Kovvuri Satyanarayana Reddy
- 4. Site with poultry sheds in R.S. no. 308-J area of 1.00 Ac at Marrabbhihali, Hospet Road, Hagaribommanahalli tq., Bellari District belonging to Mrs. G Sarada;
- 5. Site with poultry sheds and cages in R.S. no. 308-J area of 1.00 Ac at Marrabbhihali, Hospet Road, Hagaribommanahalli tq., Bellari District, belonging to Mrs. G Sarada
- 6. Site with poultry sheds and cages in R.S. no. 308-J area of 1.74 Ac at Marabbihalli, Hagaribommanahalli belonging to Mrs. G.Sarada;
- 7. Site with 5 layer sheds and cages, grower sheds and cages in S.No.308H, 308I and 309B area of AC 13.19 at Marrabbihalli of Sri K Rajasekhar Reddy;
- 8. Site with 5 layer sheds and cages, grower sheds and cages in S.No.308H, I, L and M area of AC 12.81 at Marrabbihalli Hospet Road, Hagaribommanahalli tq, Bellary Dist. of Sri Laxmi Poultry Complex Private Limited:
- 9. One Layer Shed along with other super structures in S. No. 308J of Marabbihalli Hospet Road, Hagaribommanahalli tq, Bellary dist. belonging to N. Venkata Reddy in Ac. 1.50 cts;
- 10. One Layer Shed along with other super structures in S. No. 308J/1 of Marabbihalli Hospet Road, Hagaribommanahalli tq., Bellary dist. belonging to K Satyanarayana Reddy in Ac. 1.50 cts;
- 11. One Layer Shed along with other super structures in S. No. 308J of Marabbihalli Hospet Road, Hagaribommanahalli tq., Bellary dist. belonging to N Sesha Ratnam not transferred in the name of Mrs. G Sarada in Ac. 1.50 cts;
- 12. One Layer Shed along with other super structures in S. No. 308J of Marabbihalli Hospet Road, Hagaribommanahalli tq., Bellary dist. belonging to Smt. G. Sarada in Ac. 1.50 cts;
- 13. Site with 2 grower sheds and layer cages at Marabbihalli, Hagaribommanahalli in R.S. No. 66D area of 0.44 Ac belonging to M. Aruna Devi;
- 14. Site with Poultry broomer sheds and brooder cages in R.S. no. 66D area of 0.88 Ac at Marabbihalli, Hagaribommanahalli belonging to Mrs. G Sarada;
- 15. Site with brooder, grower sheds and cages and feed mill in R.S. No. 66/DA area of 2.00 Ac at Marrabbihalli Hagaribommanahalli Bellary District belonging to K. Manga;
- 16. OneBrooder and one grower sheds along with supervisor quarters and brooder cages along with other super structures constructed in S. No.66 C/3 and C4 extent Ac.4.41 cts belonging to Sri Lakshmi Poultry Complex Private Limited;
- 17. Brooder and grower sheds along with super structures constructed in S.No.66 C/3b extent Ac.1.29 cts Marabbihal Hagaribommanahalli Bellary Dist., belonging to Kovvuri Satyanarayana Reddy S/o Veera Raghava Reddy Kovvuri;
- 18. Machinery belonging to Sri Laxmi Poultry Complex Private Limited, erected/constructed in the godown at Marabbihal Hagaribommanahalli, Bellary Dist in S. No. 307/1K and measuring Ac 1.50 cents;
- 19. Equitable mortgage of vacant site of Ac 2.34 cts (1.50+0.84) in S. No. 307/1 and 307/2 of Marabbihalli, Karnataka and 2 feed godowns constructed thereon belonging to Kovvuri Satyanarayana Reddy S/o. Veera Raghava Reddy Kovvuri;
- 20. Site with godown in RS No. 307 K Ac. 2.00 cents at Marabbihalli, Hagaribommanahalli belonging to Mrs. G. Sarada;
- 21. EMD of newly constructed layer sheds /grower sheds/ chick sheds in Ac 9.71 cts in RS No.732/A, 733/1, 731/A, 731/E and 731/D situated at Katyayanimandi Village, Kadlubal Gram Panchayat, H B Halli tq, Bellary belonging to M/s. Sri Lakshmi Poultry Complex
- 22. Site in R.S. No 308 N area Ac 2-47 cts at Marabbihalli Village, Hagarobommanahalli with 2 layer sheds along with Lager cages and other super structures belonging to G. Sarada;
- 23. Site in R.S. No 309 A area Ac 4-18 cts at Marabbihalli Village, Hagarobommanahalli alongwith layer sheds, cages and other super structures belonging to K.V. Mukunda Reddy;
- 24. Site in R.S. No 311 A area Ac 1-89 cts at Marabbihalli Village, Hagaribommanahalli with grower shed, cages and other belonging to K.V. Mukunda Reddy;
- 25. Site in R.S. No 308 O, Hissa A, area Ac 4-65 cts at Marabbihalli Village, Hagaribommanahalli belonging to G. Sarada;

- 26. Site in R.S. No: 310 area Ac 3-20 cts with layer sheds and cages alongwith other super structures at Marabbihalli Village, Hagaribommanahalli taluq, bellary dist belonging to K.V. Mukunda Reddy;
- 27. Equitable mortgage of Firm land and building situated in R.S. No: 18/2 and 18/3 with D. No. 4-140/3A, 4-141/3at Pandalapaka Village belonging to Sri Sai Laxmi Poultry Feed;
- 28. Equitable mortgage of site with five poultry sheds with machinery area 4.4 ¾ Ac in R.S. No: 276/1 at Someswaram to Rajanagaram Road, Veerampalem Pakulu Road, G. Dontamaru, Rangampet Mandal, Andhra Pradesh belonging to Sri Sai Laxmi Poultry Complex((08.03.17 by Grandhi Associates);
- 29. Site of 2710.40 sq. yards in s.no.17/8,17/9 at Door No. 4-140/3B, Near MPP school, opposite to Church, Someswaram to Rajanagaram Road, at Pandalapaka Village, Biccavilu Mandal and commercial godown constructed thereon belonging to Sri Sai Lakshmi Agros Division, proprietor K. Venkata Mukunda Reddy;
- 30. Site of 5022.10 sq. yards in S.No.18/1 at Pandalapaka and commercial godown constructed thereon belonging to Sai Lakshmi Agros Division, proprietor K. Satyanarayana Reddy;

Additional Security

- 31. Industrial land 108/4, 108/5, 109/2, 109/1, 7,4,5,9 109/11, 12 and 13, 110/5, Halavarthi, Koppal, Karnataka, Ac 17.45 belonging to the Company;
- 32. Agricultural land to the extent of Ac 7.775 situated at Block No. 39/1, Venkatapur village, Garag Hobli, Dharwad, Karnataka belonging to K.V. Mukunda Reddy;
- 33. Agricultural land to the extent of Ac 7.70 situated at Block No. 39/2, Venkatapur village, Garag Hobli, Dharwad, Karnataka belonging to K. Satyanarayana Reddy s/o K. Papa Reddy;
- 34. Agricultural land of Ac 5.90 situated at block no. 38/2 (part), Venkatapur village, Garag Hobli, Dharwad, Karnataka belonging to M.S.R. Prasad;
- 35. Agricultural land of Ac 3.175 situated at block no. 38/2B (part), Venkatapur village, Garag Hobli, Dharwad, Karnataka belonging to G.V. Subba Reddy;
- 36. Agricultural land of Ac 2.75 situated at block no. 38/2B, Venkatapur village, Garag Hobli, Dharwad, Karnataka belonging to K. Bhulok Reddy;
- 37. Agricultural land of Ac 0.875 situated at S. No. 40 (part), Venkatapur village, Garag Hobli, Dharwad, belonging to K. Bhulok Reddy;
- 38. Agricultural land of Ac 11.01 ³/₄ situated at S. No. 22/3, 22/2, 20/3, 19/2, 19/4, 20/2, 10/4, 20/3, 20/2, 10/9, 10/3 and 10/4 belonging to the Company;
- 39. Agricultural land of Ac 38.83 situated at 104, 105 situated near Chatnay Poultry and Dev cotton Products, Nallamilli Road, Balabhadrapuram, at Biccavole Mandal, Andhra Pradesh belonging to the Company;

Fixed Assets

- 40. Factory land, Ac. 31.945, bearing R. S. No. 24/1, 28/1, 23/1,2, 21/2,3, 30/1, 23/3, located at Biccavolu belonging to the Company and factory building and godowns constructed thereon
- 41. Factory land 15681.60 sq. yards bearing R.S. No. 248/4, 248/B-3, 248/B-2, D.No.9-4, located at Balabhadrapuram, Biccavolu Mandal belonging to the Company and factory building and godowns constructed thereon;
- 42. Factory land and building extent of Ac.11.02 at Koppal plant, Karnataka;
- 43. WDV of plant and machinery and other fixed assets;

Note 2:

- 1. Agricultural land in an extent of Ac. 9.52 ½ cts in R.S. No. 297/2, 297/1 situated at Kunikeri Village, Koppal, Karnataka Mr. K. Satyanarayana Reddy S/o Mr. K. V. Mukunda Reddy;
- 2. Agricultural land to an extent of Ac. 1.40 cts in R.S. No. 110/8, 110/10 situated at Kunikeri Village, Koppal taluka and District, Karnataka belonging to Mr. K. Satyanarayana Reddy s/o Mr. K.V. Mukunda Reddy;
- 3. Agricultural land to an extent of Ac. 3.27 ½ cts in R.S. No. 110/6, 110/7 situated at Kunikeri Village, Koppal, Karnataka belonging to Mr. K. Bhuloka Reddy;
- 4. Industrial land to total extent of Ac. 18.82 ½ cts in R.S. No. 32/1, 19/2, 3, 4, 28/5, 6, 7, 8, 29/1, 3, 5, 31/1, 32/1, 34/2, 38/1, situated in Biccavolu, belonging to K.P.R. Chemicals Limited.

ANNEXURE 22 - RESTATED CONSOLIDATED SUMMARY STATEMENT OF DEFERRED TAX LIABILITY (NET)

(Rs. in Millions)

| | | | As | at | | |
|--|----------------------|-------------------|-------------------|-------------------|-------------------|-------------------|
| Particulars | December 31, 2018 | March 31, 2018 | March 31, 2017 | March 31, 2016 | March 31, 2015 | March 31, 2014 |
| Deferred tax (liability) / asset | | | | | | |
| Tax effect of items constituting deferred tax liability | | | | | | |
| On difference between book balance and tax balance of | 394.58 | 385.90 | 339.24 | 343.62 | 315.62 | 283.67 |
| fixed assets | | | | | | |
| Others | - | - | - | - | - | - |
| Tax effect of items constituting deferred tax liability | 394.58 | 385.90 | 339.24 | 343.62 | 315.62 | 283.67 |
| Tax effect of items constituting deferred tax assets Provision for compensated absences, gratuity and other | | | | | | |
| employee benefits | | 4 =0 | • • | 4.00 | 0.70 | |
| Leave encashment | 6.60 | 4.79 | 2.39 | | 0.58 | |
| Gratuity | 5.67 | 5.08 | 4.29 | 2.83 | 1.25 | 0.29 |
| Bonus | 10.78 | | 5.22 | 2.31 | 0.99 | |
| Provision for doubtful debts / advances | 9.26 | 8.64 | 7.81 | 7.17 | 6.17 | 2.49 |
| Tax effect of items constituting deferred tax assets | 32.32 | 27.18 | 19.71 | 13.40 | 8.99 | 2.88 |
| Net deferred tax (liability) / asset | 362.27 | 358.72 | 319.54 | 330.22 | 306.63 | 280.78 |

ANNEXURE 23 - RESTATED CONSOLIDATED SUMMARY STATEMENT OF SHORT TERM BORROWINGS

| | | | | | (Ks. III 1 | |
|---|----------------------|-------------------|-------------------|-------------------|--------------------|-------------------|
| | | 1 | As | at | | |
| Particulars | December 31, 2018 | March 31, 2018 | March 31, 2017 | March 31, 2016 | March 31, 2015 | March 31, 2014 |
| (a) Loans repayable on demand | | | | | | |
| From banks | | | | | | |
| Secured | 2,344.54 | 2,517.54 | 2,690.41 | 2,280.72 | 2,002.73 | 2,069.73 |
| Unsecured | - | - | - | - | - | - |
| | 2,344.54 | 2,517.54 | 2,690.41 | 2,280.72 | 2,002.73 | 2,069.73 |
| (b) Loans and advances from related parties | | | | | | |
| Secured | - | - | - | - | - | - |
| Unsecured | - | 3.14 | 21.79 | 134.75 | 132.62 | 13.84 |
| | - | 3.14 | 21.79 | 134.75 | 132.62 | 13.84 |
| (c) Other loans and advances (specify nature) | | | | | | |
| Secured | - | - | - | - | - | - |
| Unsecured - Buyers credit | - | - | - | 172.69 | 252.79 | - |
| | - | - | - | 172.69 | 252.79 | - |
| Т | otal 2,344.54 | 2,520.68 | 2,712.20 | 2,588.16 | 2,388.14 | 2,083.57 |

Restated Consolidated Statement of Principal Terms and Conditions of Short Term Borrowings

| Name of the Bank/ Outstanding | | | | Securities offered | Prepaymentcl |
|-------------------------------|----------------|--------------|-------------|--|--------------|
| Financial Institution | as at | interest p.a | Schedule of | | auses |
| | 31.12.2018 | (%) | Loans | | |
| | (Rs. Millions) | | | | |
| Andhra Bank – | 2,263.87 | MCLR + | Repayable | Current Assets of the Company (both existing and future) such as raw materials, | Nil |
| Rayavaram | | 2.05%. | on Demand | work in progress, finished goods and receivables etc., | |
| | | | | Corporate guarantee by Cresco Technology LLP and personal guarantees of Kovvuri Papa Reddy; Karri VenkataMukunda Reddy and KovvuriRajasekhar Reddy and guarantee of owners of collateral securities who offered their properties as securities for the loans. | |
| | | | | ➤ Please refer to Note 1 for collateral securities. | |
| State Bank of India, | 80.67 | MCLR + | Repayable | Primary charge on current assets of the Company | Nil |
| Kakinada | | 0.45%. | on Demand | Personal guarantees of Kovvuri Papa Reddy, Karri VenkataMukunda Reddy, Karri VenkataDhanasekhar Reddy and KovvuriRajasekhar Reddy | |
| | | | | Corporate guarantee of Surya Jyothi Seeds India Private Limited, Adithya Vardhana Seeds Private Limited. | |
| | | | | Industrial/ vacant land bearing R.S. No. 424/2, 3 and 5 situated at Ananthsagar | |
| | | | | village, Hasanparthy, Warangal owned by Sri Sai Swarupa Seeds Private | |
| | | | | LimitedIndustrial/ vacant land bearing R.S. No. 424/2, 3 and 5 and 434/2 and 3 situated at Ananthsagar village, Hasanparthy, Warangal owned by Surya Jyothi Seeds India Private Limited | |
| | | | | ➤ Industrial land and shed and compound wall bearing R.S. No. 424/2, 3 and 5 situated at Ananthsagar village, Hasanparthy, Warangal owned by Aditya Vardhana Seeds Private Limited | |
| Total | 2,344.54 | | | | |

Security details of the above mentioned loans:

Note 1:

- 1. Extent of Ac.6.39 Cts in RS No.308/J in the name of Mr. Karri Venkata Mukunda Reddy.
- 2. extent of Ac.4.50 Cts in RS No.308/J in the name of Sri Kovvuri Satyanarayana Reddy S/o. Veera Raghava Reddy
- 3. Extent of Ac.1.14 Cts in RS No.308/J in the name of Mr. Kovvuri Satyanarayana Reddy
- 4. Site with poultry sheds in R.S. no. 308-J area of 1.00 Ac at Marrabbhihali, Hospet Road, Hagaribommanahalli tq., Bellari District belonging to Mrs. G Sarada;
- 5. Site with poultry sheds and cages in R.S. no. 308-J area of 1.00 Ac at Marrabbhihali, Hospet Road, Hagaribommanahalli tq., Bellari District, belonging to Mrs. G Sarada
- 6. Site with poultry sheds and cages in R.S. no. 308-J area of 1.74 Ac at Marabbihalli, Hagaribommanahalli belonging to Mrs. G.Sarada;
- 7. Site with 5 layer sheds and cages, grower sheds and cages in S.No.308H, 308I and 309B area of AC 13.19 at Marrabbihalli of Sri K Rajasekhar Reddy;
- 8. Site with 5 layer sheds and cages, grower sheds and cages in S.No.308H, I, L and M area of AC 12.81 at Marrabbihalli Hospet Road, Hagaribommanahalli tq, Bellary Dist. of Sri Laxmi Poultry Complex Private Limited:
- 9. One Layer Shed along with other super structures in S. No. 308J of Marabbihalli Hospet Road, Hagaribommanahalli tq, Bellary dist. belonging to N. Venkata Reddy in Ac. 1.50 cts;
- 10. One Layer Shed along with other super structures in S. No. 308J/1 of Marabbihalli Hospet Road, Hagaribommanahalli tq., Bellary dist. belonging to K Satyanarayana Reddy in Ac. 1.50 cts;
- 11. One Layer Shed along with other super structures in S. No. 308J of Marabbihalli Hospet Road, Hagaribommanahalli tq., Bellary dist. belonging to N Sesha Ratnam not transferred in the name of Mrs. G Sarada in Ac. 1.50 cts;
- 12. One Layer Shed along with other super structures in S. No. 308J of Marabbihalli Hospet Road, Hagaribommanahalli tq., Bellary dist. belonging to Smt. G. Sarada in Ac. 1.50 cts;
- 13. Site with 2 grower sheds and layer cages at Marabbihalli, Hagaribommanahalli in R.S. No. 66D area of 0.44 Ac belonging to M. Aruna Devi;
- 14. Site with Poultry broomer sheds and brooder cages in R.S. no. 66D area of 0.88 Ac at Marabbihalli, Hagaribommanahalli belonging to Mrs. G Sarada;
- 15. Site with brooder, grower sheds and cages and feed mill in R.S. No. 66/DA area of 2.00 Ac at Marrabbihalli Hagaribommanahalli Bellary District belonging to K. Manga;
- 16. OneBrooder and one grower sheds along with supervisor quarters and brooder cages along with other super structures constructed in S. No.66 C/3 and C4 extent Ac.4.41 cts belonging to Sri Lakshmi Poultry Complex Private Limited;
- 17. Brooder and grower sheds along with super structures constructed in S.No.66 C/3b extent Ac.1.29 cts Marabbihal Hagaribommanahalli Bellary Dist., belonging to Kovvuri Satyanarayana Reddy S/o Veera Raghava Reddy Kovvuri;
- 18. Machinery belonging to Sri Laxmi Poultry Complex Private Limited, erected/constructed in the godown at Marabbihal Hagaribommanahalli, Bellary Dist in S. No. 307/1K and measuring Ac 1.50 cents;
- 19. Equitable mortgage of vacant site of Ac 2.34 cts (1.50+0.84) in S. No. 307/1 and 307/2 of Marabbihalli, Karnataka and 2 feed godowns constructed thereon belonging to Kovvuri Satyanarayana Reddy S/o. Veera Raghava Reddy Kovvuri;
- 20. Site with godown in RS No. 307 K Ac. 2.00 cents at Marabbihalli, Hagaribommanahalli belonging to Mrs. G. Sarada;
- 21. EMD of newly constructed layer sheds /grower sheds/ chick sheds in Ac 9.71 cts in RS No.732/A, 733/1, 731/A, 731/E and 731/D situated at Katyayanimandi Village, Kadlubal Gram Panchayat, H B Halli tq, Bellary belonging to M/s. Sri Lakshmi Poultry Complex
- 22. Site in R.S. No 308 N area Ac 2-47 cts at Marabbihalli Village, Hagarobommanahalli with 2 layer sheds along with Lager cages and other super structures belonging to G. Sarada;
- 23. Site in R.S. No 309 A area Ac 4-18 cts at Marabbihalli Village, Hagarobommanahalli alongwith layer sheds, cages and other super structures belonging to K.V. Mukunda Reddy;
- 24. Site in R.S. No 311 A area Ac 1-89 cts at Marabbihalli Village, Hagaribommanahalli with grower shed, cages and other belonging to K.V. Mukunda Reddy;
- 25. Site in R.S. No 308 O, Hissa A, area Ac 4-65 cts at Marabbihalli Village, Hagaribommanahalli belonging to G. Sarada;

- 26. Site in R.S. No: 310 area Ac 3-20 cts with layer sheds and cages alongwith other super structures at Marabbihalli Village, Hagaribommanahalli taluq, bellary dist belonging to K.V. Mukunda Reddy;
- 27. Equitable mortgage of Firm land and building situated in R.S. No: 18/2 and 18/3 with D. No. 4-140/3A, 4-141/3at Pandalapaka Village belonging to Sri Sai Laxmi Poultry Feed;
- 28. Equitable mortgage of site with five poultry sheds with machinery area 4.4 ¾ Ac in R.S. No: 276/1 at Someswaram to Rajanagaram Road, Veerampalem Pakulu Road, G. Dontamaru, Rangampet Mandal, Andhra Pradesh belonging to Sri Sai Laxmi Poultry Complex((08.03.17 by Grandhi Associates);
- 29. Site of 2710.40 sq. yards in s.no.17/8,17/9 at Door No. 4-140/3B, Near MPP school, opposite to Church, Someswaram to Rajanagaram Road, at Pandalapaka Village, Biccavilu Mandal and commercial godown constructed thereon belonging to Sri Sai Lakshmi Agros Division, proprietor K. Venkata Mukunda Reddy;
- 30. Site of 5022.10 sq. yards in S.No.18/1 at Pandalapaka and commercial godown constructed thereon belonging to Sai Lakshmi Agros Division, proprietor K. Satyanarayana Reddy;

Additional Security

- 31. Industrial land 108/4, 108/5, 109/2, 109/1, 7,4,5,9 109/11, 12 and 13, 110/5, Halavarthi, Koppal, Karnataka, Ac 17.45 belonging to the Company;
- 32. Agricultural land to the extent of Ac 7.775 situated at Block No. 39/1, Venkatapur village, Garag Hobli, Dharwad, Karnataka belonging to K.V. Mukunda Reddy;
- 33. Agricultural land to the extent of Ac 7.70 situated at Block No. 39/2, Venkatapur village, Garag Hobli, Dharwad, Karnataka belonging to K. Satyanarayana Reddy s/o K. Papa Reddy;
- 34. Agricultural land of Ac 5.90 situated at block no. 38/2 (part), Venkatapur village, Garag Hobli, Dharwad, Karnataka belonging to M.S.R. Prasad;
- 35. Agricultural land of Ac 3.175 situated at block no. 38/2B (part), Venkatapur village, Garag Hobli, Dharwad, Karnataka belonging to G.V. Subba Reddy;
- 36. Agricultural land of Ac 2.75 situated at block no. 38/2B, Venkatapur village, Garag Hobli, Dharwad, Karnataka belonging to K. Bhulok Reddy;
- 37. Agricultural land of Ac 0.875 situated at S. No. 40 (part), Venkatapur village, Garag Hobli, Dharwad, belonging to K. Bhulok Reddy;
- 38. Agricultural land of Ac 11.01 ³/₄ situated at S. No. 22/3, 22/2, 20/3, 19/2, 19/4, 20/2, 10/4, 20/3, 20/2, 10/9, 10/3 and 10/4 belonging to the Company;
- 39. Agricultural land of Ac 38.83 situated at 104, 105 situated near Chatnay Poultry and Dev cotton Products, Nallamilli Road, Balabhadrapuram, at Biccavole Mandal, Andhra Pradesh belonging to the Company;

Fixed Assets

- 40. Factory land, Ac. 31.945, bearing R. S. No. 24/1, 28/1, 23/1,2, 21/2,3, 30/1, 23/3, located at Biccavolu belonging to the Company and factory building and godowns constructed thereon
- 41. Factory land 15681.60 sq. yards bearing R.S. No. 248/4, 248/B-3, 248/B-2, D.No.9-4, located at Balabhadrapuram, Biccavolu Mandal belonging to the Company and factory building and godowns constructed thereon;
- 42. Factory land and building extent of Ac.11.02 at Koppal plant, Karnataka;
- 43. WDV of plant and machinery and other fixed assets;

Note 2:

- 1. Agricultural land in an extent of Ac. 9.52 ½ cts in R.S. No. 297/2, 297/1 situated at Kunikeri Village, Koppal, Karnataka Mr. K. Satyanarayana Reddy S/o Mr. K. V. Mukunda Reddy;
- 2. Agricultural land to an extent of Ac. 1.40 cts in R.S. No. 110/8, 110/10 situated at Kunikeri Village, Koppal taluka and District, Karnataka belonging to Mr. K. Satyanarayana Reddy s/o Mr. K.V. Mukunda Reddy;
- 3. Agricultural land to an extent of Ac. 3.27 ½ cts in R.S. No. 110/6, 110/7 situated at Kunikeri Village, Koppal, Karnataka belonging to Mr. K. Bhuloka Reddy;
- 4. Industrial land to total extent of Ac. 18.82 ½ cts in R.S. No. 32/1, 19/2, 3, 4, 28/5, 6, 7, 8, 29/1, 3, 5, 31/1, 32/1, 34/2, 38/1, situated in Biccavolu, belonging to K.P.R. Chemicals Limited.

ANNEXURE 24 - RESTATED CONSOLIDATED SUMMARY STATEMENT OF OTHER CURRENT LIABILITIES

| | | | As | at | | |
|--|----------------------|-------------------|-------------------|-------------------|-------------------|-------------------|
| Particulars | December 31, 2018 | March 31, 2018 | March 31, 2017 | March 31, 2016 | March 31, 2015 | March 31, 2014 |
| (a) Current maturities of long-term debt | 265.21 | 341.70 | 224.35 | 413.94 | 314.12 | 225.60 |
| (b) Current maturities of finance lease obligations | 1.41 | 0.94 | 3.46 | 8.64 | 7.69 | 8.56 |
| (c) Interest accrued but not due on borrowings | 0.35 | 0.70 | 1.41 | 2.50 | 3.69 | 5.82 |
| (d) Interest accrued and due on borrowings | 24.94 | 30.43 | 23.03 | 7.13 | 3.26 | 7.07 |
| (e) Interest accrued due on financial institutions | - | - | - | - | - | - |
| (f) Interest accrued but not due on financial institutions | - | - | - | 0.08 | - | - |
| (g) Capital Creditors | - | 0.97 | 6.62 | 10.15 | 12.29 | 3.16 |
| (h) Dealer Deposits | 5.40 | 5.52 | 10.07 | 6.91 | 11.13 | 9.50 |
| (i) Other payables | - | - | - | - | - | - |
| (i) Statutory remittances | | | | | | |
| Payable to Statutory Authorities | 36.76 | 26.54 | 14.89 | 5.88 | 10.88 | 4.58 |
| Contribution to PF | 3.83 | 1.83 | 2.02 | 1.79 | 0.91 | 0.84 |
| Salary & Reimbursements | 34.70 | 22.39 | 20.61 | 18.60 | 11.43 | 8.32 |
| (ii) Advances from customers | 18.52 | 20.75 | 47.57 | 101.35 | 68.48 | 62.91 |
| (iii) Audit fee payable | 2.70 | 2.47 | 2.78 | 2.04 | 0.74 | 1.25 |
| (iv) Others | 14.99 | 25.11 | 14.54 | 17.20 | 21.16 | 16.27 |
| Total | 408.82 | 479.35 | 371.34 | 596.21 | 465.80 | 353.89 |

ANNEXURE 25 - RESTATED CONSOLIDATED SUMMARY STATEMENT OF SHORT TERM PROVISIONS

| | | | As | at | | |
|---|----------------------|-------------------|-------------------|-------------------|-------------------|-------------------|
| Particulars | December 31, 2018 | March 31, 2018 | March 31, 2017 | March 31, 2016 | March 31, 2015 | March 31, 2014 |
| (a) Provision for employee benefits: | | | | | | |
| (i) Provision for bonus | 8.41 | 10.65 | 9.24 | 6.93 | 2.62 | 2.01 |
| (ii) Provision for gratuity (net) | 2.03 | 1.81 | 1.81 | 1.31 | 0.71 | 0.42 |
| (iii) Provision for other employee benefits (leave) | 17.06 | 12.20 | 5.14 | 0.65 | 0.31 | 0.00 |
| | 27.50 | 24.66 | 16.18 | 8.89 | 3.64 | 2.43 |
| (b) Provision - Others: | | | | | | |
| (i) Provision for tax | 204.56 | 118.77 | 86.84 | 106.03 | 140.10 | 173.14 |
| (ii) Provision for proposed equity dividend | - | - | - | 42.73 | 42.73 | 21.07 |
| (iii) Provision for tax on proposed dividends | - | - | - | 8.70 | 8.70 | 3.58 |
| | 204.56 | 118.77 | 86.84 | 157.46 | 191.53 | 197.79 |
| Total | 232.06 | 143.43 | 103.02 | 166.35 | 195.17 | 200.22 |

ANNEXURE 26 - RESTATED CONSOLIDATED SUMMARY STATEMENT OF REVENUE FROM OPERATIONS

(Rs. in Millions)

| | | | For the Year | Period Ended | | |
|------------------------------------|----------------------|----------------|----------------|----------------|----------------|----------------|
| Particulars | December 31, 2018 | March 31, 2018 | March 31, 2017 | March 31, 2016 | March 31, 2015 | March 31, 2014 |
| a Sale of products | 4,803.28 | 6,003.93 | 5,638.59 | 5,862.32 | 6,038.75 | 6,186.67 |
| <u>Less:</u> | | | | | | |
| b Excise duty | - | 35.63 | 174.78 | 199.96 | 211.34 | 216.50 |
| | 4,803.28 | 5,968.30 | 5,463.81 | 5,662.37 | 5,827.41 | 5,970.17 |
| Add: | | | | | | |
| c Subsidy from Government | 22.04 | 29.83 | 373.57 | 138.50 | 146.97 | 159.12 |
| Total | 4,825.32 | 5,998.13 | 5,837.38 | 5,800.87 | 5,974.38 | 6,129.30 |
| Revenue from Products Manufactured | 4,762.24 | 5,867.90 | 4,749.73 | 5,599.01 | 5,933.00 | 5,499.17 |
| Revenue from Products Traded | 63.07 | 130.23 | 1,087.65 | 201.86 | 41.38 | 630.13 |
| Total | 4,825.32 | 5,998.13 | 5,837.38 | 5,800.87 | 5,974.38 | 6,129.30 |

ANNEXURE 27 - RESTATED CONSOLIDATED SUMMARY STATEMENT OF OTHER INCOME

(Rs. in Millions)

| | | | For the Year | Period Ended | | |
|---|----------------------|----------------|----------------|----------------|----------------|----------------|
| Particulars | December 31, 2018 | March 31, 2018 | March 31, 2017 | March 31, 2016 | March 31, 2015 | March 31, 2014 |
| a Interest income | 5.88 | 8.64 | 7.49 | 11.91 | 12.55 | 15.62 |
| b Net gain on foreign currency transactions and translation | - | 1.04 | 56.76 | - | - | - |
| c Other non-operating income | | | | | | |
| Insurance Claim Received | - | - | 1.77 | 0.03 | 0.48 | 0.19 |
| Rent Received | 0.21 | 0.29 | 0.14 | 0.01 | 4.08 | 5.10 |
| Income from Scrap Sales | 0.10 | 0.04 | 0.30 | 1.25 | 0.21 | 0.26 |
| Sales Tax Incentive | - | - | - | - | 12.78 | 6.57 |
| Electricity Incentive | - | - | - | - | 1.20 | 2.06 |
| Capital Incentives Received | - | - | 3.00 | - | - | - |
| Profit on Sale of Vehicles | 1.18 | - | - | - | - | - |
| Other Income | 0.06 | 0.09 | 0.16 | 0.01 | - | - |
| To | otal 7.44 | 10.10 | 69.62 | 13.23 | 31.31 | 29.79 |

ANNEXURE 28 - RESTATED CONSOLIDATED SUMMARY STATEMENT OF COST OF MATERIALS CONSUMED

(Rs. in Millions)

| | | | | | (KS. III I | viiiions) | | | |
|---------------------------|---------------------------|----------------|----------------|----------------|----------------|----------------|--|--|--|
| | For the Year/Period Ended | | | | | | | | |
| Particulars | December 31, 2018 | March 31, 2018 | March 31, 2017 | March 31, 2016 | March 31, 2015 | March 31, 2014 | | | |
| Opening stock | 2,555.30 | 2,840.29 | 2,135.16 | 1,622.60 | 1,564.76 | 1,771.81 | | | |
| Add: Purchases | 3,287.44 | 3,779.44 | 3,668.60 | 4,305.45 | 3,992.57 | 3,486.65 | | | |
| | 5,842.75 | 6,619.72 | 5,803.76 | 5,928.06 | 5,557.33 | 5,258.46 | | | |
| Less: Closing stock | 2,571.42 | 2,555.30 | 2,840.29 | 2,135.16 | 1,622.60 | 1,564.76 | | | |
| Cost of material consumed | 3,271,33 | 4,064,42 | 2,963,47 | 3,792,90 | 3.934.72 | 3,693,70 | | | |

ANNEXURE 29 - RESTATED CONSOLIDATED SUMMARY STATEMENT OF PURCHASE OF TRADING GOODS

| | | For the Year/Period Ended | | | | | | | |
|--------------|-------|---------------------------|----------------|----------------|----------------|----------------|----------------|--|--|
| Particulars | | December 31, 2018 | March 31, 2018 | March 31, 2017 | March 31, 2016 | March 31, 2015 | March 31, 2014 | | |
| Seeds | | - | 0.34 | 4.48 | 18.78 | 17.92 | 67.53 | | |
| Fertilisers | | 35.98 | 52.61 | 56.55 | 208.37 | - | - | | |
| Detergents | | - | - | 4.15 | 5.96 | - | - | | |
| AHC | | - | 0.94 | 2.60 | 1.01 | - | - | | |
| Imported DAP | | - | 17.30 | 904.01 | 0.00 | - | 388.77 | | |
| | Total | 35.98 | 71.19 | 971.79 | 234.12 | 17.92 | 456.30 | | |

ANNEXURE 30 - RESTATED CONSOLIDATED SUMMARY STATEMENT OF CHANGES IN INVENTORIES OF FINISHED GOODS , WORK IN PROGRESS AND STOCK IN TRADE

(Rs. in Millions)

| | | | For the Year | Period Ended | | |
|---|----------------------|----------------|----------------|----------------|----------------|----------------|
| Particulars | December 31, 2018 | March 31, 2018 | March 31, 2017 | March 31, 2016 | March 31, 2015 | March 31, 2014 |
| Inventories at the end of the year: | | | | | | |
| Finished goods | 302.28 | 324.87 | 309.43 | 408.72 | 311.41 | 474.83 |
| Work-in-progress | 7.17 | 7.80 | 7.71 | 7.94 | 4.59 | 4.56 |
| Stock-in-trade | 6.47 | 20.60 | 57.18 | 42.81 | 2.90 | 16.42 |
| | 315.93 | 353.27 | 374.32 | 459.48 | 318.90 | 495.81 |
| Inventories at the beginning of the year: | | | | | | |
| Finished goods | 324.87 | 309.43 | 408.72 | 311.41 | 474.83 | 488.93 |
| Work-in-progress | 7.80 | 7.71 | 7.94 | 4.59 | 4.56 | 4.06 |
| Stock-in-trade | 20.60 | 57.18 | 42.81 | 2.90 | 16.42 | 162.10 |
| | 353.27 | 374.32 | 459.48 | 318.90 | 495.81 | 655.09 |
| Net (increase) / decrease | 37.34 | 21.05 | 85.16 | (140.57) | 176.91 | 159.28 |

ANNEXURE 31 - RESTATED CONSOLIDATED SUMMARY STATEMENT OF EMPLOYEE BENEFIT EXPENSES

(Rs. in Millions)

| | For the Year/Period Ended | | | | | | |
|--|---------------------------|----------------|----------------|----------------|----------------|----------------|--|
| Particulars | December 31, 2018 | March 31, 2018 | March 31, 2017 | March 31, 2016 | March 31, 2015 | March 31, 2014 | |
| Salaries and wages | 193.36 | 262.95 | 276.21 | 217.62 | 169.35 | 118.93 | |
| Contributions to provident and other funds | 9.06 | 12.09 | 16.59 | 13.78 | 6.92 | 4.27 | |
| Expense on employee stock option (ESOP) scheme | - | - | - | - | - | - | |
| Staff welfare expenses | 4.12 | 10.72 | 11.62 | 30.63 | 19.30 | 13.86 | |
| Gratuity | 1.79 | 2.39 | 4.88 | 4.30 | 2.99 | 0.86 | |
| Leave encashment | 5.46 | 7.28 | 4.08 | 1.39 | 1.78 | - | |
| Bonus | 6.66 | 10.65 | 9.24 | 8.03 | 1.50 | 0.30 | |
| Directors' Remuneration | 13.65 | 16.20 | 14.40 | 14.40 | 14.40 | 14.70 | |
| Total | 234.09 | 322,29 | 337.02 | 290.15 | 216.23 | 152.92 | |

ANNEXURE 32 - RESTATED CONSOLIDATED SUMMARY STATEMENT OF FINANCE COST

| | For the Year/Period Ended | | | | | | | |
|---------------------------|---------------------------|----------------|----------------|----------------|----------------|----------------|--|--|
| Particulars | December 31, 2018 | March 31, 2018 | March 31, 2017 | March 31, 2016 | March 31, 2015 | March 31, 2014 | | |
| (a) Interest expense on: | | | | | | | | |
| (i) Borrowings | | | | | | | | |
| Term loans | 83.63 | 137.86 | 112.51 | 124.09 | 130.90 | 119.09 | | |
| Working capital | 224.78 | 274.93 | 359.90 | 296.97 | 271.85 | 288.44 | | |
| Vehicle loans | 0.18 | 0.22 | 0.68 | 1.35 | 1.39 | 2.02 | | |
| (b) Other borrowing costs | 58.88 | 53.92 | 76.95 | 86.32 | 83.50 | 89.86 | | |
| Total | 367.47 | 466.93 | 550.05 | 508.73 | 487.64 | 499.41 | | |

ANNEXURE 33 - RESTATED CONSOLIDATED SUMMARY STATEMENT OF OTHER EXPENSES

(Rs. in Millions)

| | For the Year/Period Ended | | | | | |
|--|---------------------------|----------------|----------------|----------------|----------------|----------------|
| Particulars | December 31, 2018 | March 31, 2018 | March 31, 2017 | March 31, 2016 | March 31, 2015 | March 31, 2014 |
| Power and fuel | 71.94 | 86.01 | 89.68 | 122.35 | 135.51 | 138.75 |
| Rent including lease rentals | 31.06 | 37.92 | 38.10 | 34.20 | 20.99 | 15.94 |
| Repairs and maintenance - Buildings | 1.37 | 1.51 | 3.27 | 9.33 | 24.15 | 19.46 |
| Repairs and maintenance - Machinery | 11.79 | 27.57 | 35.75 | 42.77 | 50.88 | 46.35 |
| Repairs and maintenance - Others | 1.15 | 1.65 | 1.71 | 2.81 | 19.99 | 7.83 |
| Greenbelt Development Expenses | 0.49 | 0.69 | 0.96 | 1.69 | 3.04 | 1.48 |
| Insurance | 2.87 | 3.38 | 5.44 | 6.06 | 3.74 | 4.24 |
| Rates and taxes | 5.11 | 8.46 | 16.32 | 33.10 | 19.72 | 15.03 |
| Communication | 4.95 | 6.88 | 7.96 | 5.80 | 4.55 | 3.17 |
| Travelling and conveyance | 33.30 | 41.66 | 45.18 | 44.13 | 39.97 | 32.03 |
| Printing and stationery | 2.24 | 3.00 | 3.85 | 5.74 | 4.14 | 2.55 |
| Freight and forwarding (outward) | 77.74 | 95.81 | 102.10 | 99.28 | 97.02 | 79.07 |
| Sales Promotion Expenses | 4.28 | 7.11 | 13.44 | 14.90 | 19.88 | 17.39 |
| Business promotion | 0.92 | 1.55 | 3.18 | 3.46 | 4.75 | 2.35 |
| Donations and contributions | 0.06 | 0.19 | 0.35 | 0.00 | 1.04 | - |
| Legal and professional | 5.41 | 3.84 | 7.96 | 8.46 | 13.63 | 3.32 |
| Payments to auditors | | | | | | |
| Auditor | 1.41 | 1.88 | 1.87 | 1.89 | 1.01 | 0.98 |
| for Taxation Matters | 0.04 | 0.06 | 0.06 | 0.29 | 0.28 | 0.20 |
| for Other Services | - | - | - | 0.11 | 0.11 | 0.06 |
| Bad trade and other receivables, loans and advances written off | - | - | 1.07 | 0.03 | 0.99 | 4.42 |
| Net loss on foreign currency transactions and translation | 2.85 | - | - | 27.39 | 13.00 | 67.25 |
| Loss on fixed assets sold / scrapped / written off | - | 1.09 | 0.78 | 0.14 | 0.85 | 0.66 |
| Provision for doubtful trade and other receivables, loans and advances (net) | 1.89 | 2.51 | 2.91 | 2.90 | 10.83 | 7.32 |
| Other Administrative Expense | 24.02 | 32.46 | 25.49 | 19.17 | 9.78 | 5.93 |
| Other Manufacturing expenses | 55.95 | | | | | |
| Vehicle Maintenance | 32.37 | | | | | |
| Research & Development Expenses | 3.14 | | | | | |
| CSR Expenses | 0.19 | | | | | - |
| Balances written off | - | - | - | - | - | 0.27 |
| Directors Sitting Fee | 0.42 | 0.50 | 0.28 | 0.64 | _ | - |
| Royalty | 2.31 | | | | | _ |
| Total | | | 524.59 | | | 590.76 |

ANNEXURE 34 - RESTATED CONSOLIDATED SUMMARY STATEMENT OF EXCEPTIONAL ITEMS

(Rs. in Millions)

| | | | | | (Rs. in I | Millions) | | |
|------------------------------|---------------------------|----------------|----------------|----------------|----------------|----------------|--|--|
| | For the Year/Period Ended | | | | | | | |
| Particulars | December 31, 2018 | March 31, 2018 | March 31, 2017 | March 31, 2016 | March 31, 2015 | March 31, 2014 | | |
| Loss on Sale of Fixed Assets | | | | | | | | |
| Wind Mill | - | - | - | - | - | 45.22 | | |
| Loss on Sale of Investments | - | - | - | - | 6.64 | 2.49 | | |
| Total | - | - | - | - | 6.64 | 47.72 | | |

ANNEXURE 35 - RESTATED CONSOLIDATED SUMMARY STATEMENT OF PROFIT/(LOSS) FOR THE PERIOD FROM DISCONTINUED OPERATION

| | | | | | (KS. III 1 | viiiioiis) | | | |
|------------------------------------|----------------------|---------------------------|----------------|----------------|----------------|----------------|--|--|--|
| | | For the Year/Period Ended | | | | | | | |
| Particulars | December 31, 2018 | March 31, 2018 | March 31, 2017 | March 31, 2016 | March 31, 2015 | March 31, 2014 | | | |
| Income from Wind Power | - | - | - | - | - | 19.02 | | | |
| Less: Expenses on Wind Power | - | - | - | - | - | - | | | |
| Operation & Maintenance Wind Power | - | - | - | - | - | 4.29 | | | |
| Depreciation | - | - | - | - | - | - | | | |
| Interest on Term Loan | - | - | - | - | - | 11.00 | | | |
| To | tal - | - | - | - | - | 3.74 | | | |

Annexure 36 - Restated Consolidated Summary Statement of Tax Shelter

| | | | For the Year/ | Period Ended | (KS. III I | / |
|--|----------|----------------|---------------|----------------------|------------|-----------|
| Particulars | December | March 31, | March 31, | March 31, | March 31, | March 31, |
| | 31, 2018 | 2018 | 2017 | 2016 | 2015 | 2014 |
| Tax rate - Normal (including surcharge and education | | | | | | |
| cess where applicable | 34.94% | 34.61% | 34.61% | 34.61% | 33.99% | 33.99% |
| Tax rate - MAT (including surcharge and education | 21.550/ | 21 240/ | 21.240/ | 21.240/ | 20.010/ | 20.010/ |
| cess where applicable | 21.55% | 21.34% | 21.34% | 21.34% | 20.01% | 20.01% |
| Profit before tax, As restated (A) | 356.47 | 378.34 | 275.98 | 362.84 | 395.37 | 431.02 |
| Less: Profit From Power Plant U/s 80IA | 48.34 | 114.85 | 82.05 | 57.16 | 52.41 | 53.69 |
| Net amount - A | 308.13 | 263.49 | 193.93 | 305.68 | 342.97 | 377.33 |
| Adjustments | | | | | | |
| Permanent differences | | | | | | |
| Disallowance U/s 40A(3) | - | - | - | - | - | - |
| Loss on sale of assets | - | - | 0.78 | 0.14 | 0.85 | 48.37 |
| Prior Period Expenses | - | - | - | 0.11 | - | - |
| Other Expenses (CSR Expenses & Donations) | 0.24 | 0.19 | 1.77 | 1.39 | - | (3.31) |
| Total Permanent differences - B | 0.24 | 0.19 | 2.55 | 1.64 | 0.85 | 45.06 |
| Timing differences | | | | | | |
| Differences between book depreciation and tax | | | | | | |
| depreciation | (26.22) | (146.50) | (32.75) | (64.29) | (17.53) | (88.52) |
| Provision for Doubtful debts | 1.89 | 2.51 | 2.91 | 20.85 | 10.83 | - |
| Provision for Bonus | 6.66 | 10.65 | 9.24 | 7.14 | 2.62 | _ |
| Provision for Gratutiy | 1.79 | 2.39 | 4.88 | 4.47 | 2.98 | 0.07 |
| Provision for Leave Encashment | 5.46 | 7.28 | 4.08 | 1.44 | 1.78 | - |
| Preliminary Expenses | - | 7.20 | - | - | - | (0.04) |
| ROC Expenses | _ | _ | _ | 3.13 | _ | (0.01) |
| Cash Payments above 20000 - 40A(3) | _ | _ | _ | 0.64 | 10.03 | _ |
| Allowable expenses | (0.57) | (11.37) | (9.58) | (2.68) | (0.33) | _ |
| Income Tax | (0.57) | (11.57) | (7.50) | 2.53 | (0.33) | _ |
| Total Timing differences - C | (14.13) | (139.03) | (24.21) | (29.19) | 10.38 | (96.80) |
| Net adjustments (D)=(B+C) | (13.89) | (138.84) | (21.66) | (27.55) | 11.23 | (51.74) |
| Profit after Adjustments (E)=(A+/-D) | 294.25 | 124.64 | 172.28 | 278.13 | 354.25 | 325.59 |
| Income taxable at the special rate - F | 274.23 | 124.04 | 172.20 | 270.13 | 334,23 | 323.37 |
| Long-term capital gain | _ | _ | _ | _ | _ | 40.45 |
| Rate of tax | 22.66% | 22.66% | 22.66% | 22.66% | 22.66% | 22.66% |
| Special rate tax | 22.0070 | 22.0070 | 22.0070 | - | - | 9.17 |
| Tax as per normal provisions | 102.03 | 42.31 | 59.28 | 96.18 | 120.24 | 110.62 |
| Total Tax as per normal provisions | 102.03 | 42.31 | 59.28 | 96.18 | 120.24 | 110.02 |
| Total Tax as per normal provisions Total Tax as per MAT | 76.67 | 42.31 77.45 | 58.73 | 77.38 | 79.11 | 86.28 |
| Less: MAT Credit u/s 115JA | 70.07 | 77.43 | 0.04 | 11.30 | 37.43 | 2.27 |
| Total tax as per restated | 102.29 | - 77.45 | 59.25 | 96.18 | 82.81 | 122.05 |
| Interest as per audited financial statements | 102.29 | 77.43 | 39.43 | 90.18 | | 122.03 |
| _ | - | - | - | - | 4.43 | - |
| Total tax as per restated before restated adjustments | 102.29 | 77.45 | 59.25 | 96.18 | 87.24 | 122.05 |
| Current tax impact on restatement adjustments | 1.60 | 0.52 | 0.65 | 9.93 | | 2.35 |
| Tax as per Audited Computation | 100.69 | 77.13 | 58.60 | 9.93 86.25 | , , | |
| Tax as per Auditeu Computation | 100.09 | //.13 | 30.00 | 00.25 | 94.74 | 119.09 |

Annexure 37 - Restated Consolidated Summary Statement of Dividend Paid/Proposed by the Company

| | For the Year/Period | | | | | | | | | |
|------------------------------|----------------------|----------------|----------------|----------------|----------------|----------------|--|--|--|--|
| Particulars | December 31, 2018 | March 31, 2018 | March 31, 2017 | March 31, 2016 | March 31, 2015 | March 31, 2014 | | | | |
| Class of Shares | | | | | | | | | | |
| Face Value: Rs. 10 Per Share | | | | | | | | | | |
| Equity Share Capital | 854.64 | 854.64 | 854.64 | 854.64 | 854.64 | 854.64 | | | | |
| Number of Equity Shares | 85.46 | 85.46 | 85.46 | 85.46 | 85.46 | 85.46 | | | | |
| Dividend on Equity Shares | | | | | | | | | | |
| Rate of Dividend (%) | - | - | - | 5.00% | 5.00% | 10.00% | | | | |
| Dividend Per Share (Rs.) | - | - | - | 0.50 | 0.50 | 1.00 | | | | |
| Amount of Dividend | - | - | - | 42.73 | 42.73 | 21.07 | | | | |
| Corporate Dividend Tax | - | - | - | 8.70 | 8.70 | 3.58 | | | | |

Annexure 38 - Restated Consolidated Summary Statement of Capitalisation

| PARTICULARS | Pre Issue as at December 31, 2018 | Post Issue* |
|---|--------------------------------------|-------------|
| Borrowings: | | |
| Short Term (A) | 2,344.54 | [.] |
| Long Term (B) | 884.98 | [.] |
| Total Debt (C=A+B) | 3,229.52 | [.] |
| Share Holders Fund | | |
| Share Capital (D) | 854.64 | [.] |
| Reserves and Surplus (E) | 1,669.36 | [.] |
| IPO Expenses (F) | 33.71 | |
| Total Share Holders Fund (G=D+E-F) | 2,490.29 | [.] |
| Long Term Borrowings/Equity Ratio (B/G) | 0.36 | [.] |
| Total Borrowing Equity Ratio (C/G) | 1.30 | [.] |

Note:

- 1. The above has been computed on the basis of the restated Consolidated summary statements of assets and liabilities of the company as on December 31, 2018
- 2. The corresponding post IPO capitalization data for each of the amounts given in the above table is not determinable at this stage pending the completion of the Book Building process and hence the same have not been provided in the above statement
- 3. Post issue details have not been provided as the issue price of the share is not known at the date of the report.
- 4. Short term borrowings is considered as borrowing due within 12 months from the balance sheet date.
- 5. Long term borrowings is considered as borrowing other than short term borrowing, as defined above.

| | | | For the Y | ear/Period Ended | | |
|---|------------------------------------|-------------------------------------|------------------------------|-------------------------------|-------------------------------|--------------------------------------|
| Particulars | Decemberr 31, 2018 | March 31, 2018 | March 31, 2017 | March 31, 2016 | March 31, 2015 | March 31, 2014 |
| | | | i. | 1 | 1 | |
| Key Management Personnel | Kovvuri Papa Reddy | Kovvuri Papa Reddy | Kovvuri Papa Reddy | Kovvuri Papa Reddy | Kovvuri Papa Reddy | Kovvuri Papa Reddy |
| | | | Karri Venkata Mukunda | Karri Venkata Mukunda | Karri Venkata Mukunda | |
| | Karri Venkata Mukunda Reddy | Karri Venkata Mukunda Reddy | Reddy | Reddy | Reddy | Karri Venkata Mukunda Reddy |
| | | | | | | |
| | Kovvuri Rajasekhar Reddy | Kovvuri Rajasekhar Reddy | Kovvuri Rajasekhar Reddy | Kovvuri Rajasekhar Reddy | Kovvuri Rajasekhar Reddy | Kovvuri Rajasekhar Reddy |
| | P.Narayana Rao | P.Narayana Rao | P.Narayana Rao | P.Narayana Rao | P.Narayana Rao | - |
| | Kishan Gopal Tivari (\$) | B. Satyanarayana Reddy (#) | B. Satyanarayana Reddy(#) | B. Satyanarayana Reddy(#) | = | - |
| | | Kishan Gopal Tivari (\$) | Kishan Gopal Tivari (\$) | Kishan Gopal Tivari (\$) | Kishan Gopal Tivari (\$) | Kishan Gopal Tivari (\$) |
| Relatives of Key Management Personnel | | - | - | - | - | - |
| | | | | | | |
| \$) Mr. Kishan Gopal Tivari joined with the | e company on November 18, 2017 and | l resigned as a Chief Operating Off | icer on February 28, 2015. H | e rejoined with the company a | s a Chief Operating Officer o | on September 1, 2016 and he was rede |

as a Chief Financial Officer on September 9, 2017.

(#) Mr. B.Satyanarayana Reddy joined as Chief Financial Officer on August 13, 2015 and he resigned on August 31, 2017

Companies in which KMP and their relatives excercise significant influence/Control and with whom trancactions have taken place during the Year/Period

| Particulars | Directors' Interest | Directors' Interest | Directors' Interest | Directors' Interest | Directors' Interest | Associates | Associates |
|---|--|--|---|---|---|---|---|
| - | Cresco Technology LLP (Formerly known as Cresco Technology Private Limited)) | Cresco Technology LLP (Formerly known as Cresco Technology Private Limited)) | Cresco Technology LLP (Formerly known as Cresco Technology Private Limited)) | Cresco Technology LLP (Formerly known as Cresco Technology Private Limited)) | K.P.R Chemicals Limited | K.P.R Universal Holdings Private Limited | Aravind Seeds Private Limited |
| - | 2 | K.P.R Universal Holdings Private Limited | K.P.R Universal Holdings Private Limited | K.P.R Universal Holdings Private Limited | Cresco Technology LLP (Formerly known as Cresco Technology Private Limited)) | K.P.R Industries(india) Limited | Sri Sai Swarupa Seeds Private Limited |
| - | K.P.R India Private Limited(*) | K.P.R India Private Limited(*) | K.P.R India Private Limited(*) | K.P.R India Private Limited(*) | K.P.R Industries(india) Limited | K.P.R Infra Projects PrivateLimited (**) | K.P.R Chemicals Limited |
| - | K.P.R Industries(india) Limited | K.P.R Industries(india) Limited | K.P.R Industries(india) Limited | K.P.R Industries(india) Limited | K.P.R Universal Holdings Private Limited | K.P.R Chemicals Limited | K.P.R Industries(india) Limited |
| | 20 0 | Sri Lakshmi Egg Farming Private Limited | Sri Lakshmi Egg Farming Private Limited | Sri Lakshmi Egg Farming Private Limited | K.P.R Infra Projects PrivateLimited (**) | K.P.R Power Limited | Cresco Technology LLP (Formerly known as Cresco Technology Private |
| | Surya Jyothi Seeds India Private Limited | Aravind Seeds Private Limited | Aravind Seeds Private Limited | Aravind Seeds Private Limited | Aravind Seeds Private Limited | Cresco Technology LLP (Formerly known as Cresco Technology Private Limited)) | K.P.R Universal Holdings Private Limited |
| | | Surya Jyothi Seeds India Private Limited | Surya Jyothi Seeds India Private Limited | Surya Jyothi Seeds India Private Limited | K.P.R Power Limited | Aravind Seeds Private Limited | K.P.R Infra Projects PrivateLimited (**) |
| | | | | | K.P.R India Private Limited (*) | - | - |
| | | | | | Sri Lakshmi Egg Farming Private Limited | - | - |
| | | | | | Mega Encon Projects Private Limited | | |
| | | | | | | | |
| (*) The Name of the Company"KPR Resorts I | Private Limited" has been changed to | KPR India Private Limited | | | | | |
| (**) The Name of the Company"KPR Wareho | | | te Limited | | | | |
| | | | 297 | | | | |

| Related Party Disclosures -Transactions Duri | ing the Tear/Teriou | | | For the Year/Period E | nded | | |
|--|---------------------|-------------------|----------------|-----------------------|----------------|----------------|----------------|
| Particulars | Individual/Entity | December 31, 2018 | March 31, 2018 | March 31, 2017 | March 31, 2016 | March 31, 2015 | March 31, 2014 |
| | | | | | | | |
| Purchases | | | | | | | |
| Aravind Seeds Private Limited | Entity | - | - | - | - | 6.27 | - |
| KPR India Private Limited | Entity | - | (0.04) | 5.50 | 1.37 | - | - |
| Sale of Goods | | | | | | | |
| Sri Lakshmi Egg Farming Private Limited | Entity | - | 3.66 | 9.37 | 1.23 | 0.44 | (0.37) |
| KPR India Private Limited | Entity | - | 0.04 | 13.73 | 1.18 | 1.27 | - |
| Rent Paid/(Received) | | | | | | | |
| Aravind Seeds Private Limited | Entity | 0.36 | 0.48 | 0.48 | 0.48 | | |
| Surya Jyothi Seeds (India) Pvt Ltd | Entity | 0.72 | 0.96 | 0.96 | 0.96 | | |
| Amount Paid towards expenses | | | | - | | | |
| K.P.R Universal Holdings Private Limited | Entity | - | - | - | - | 0.23 | - |
| K.P.R Industries(india) Limited | Entity | - | - | - | - | 1.10 | - |
| Cresco Technology LLP (Formerly known as | | | | | | | |
| Cresco Technology Private Limited)) | Entity | - | - | - | 0.08 | 0.59 | - |
| KPR India Private Limited | Entity | - | - | - | - | 0.17 | - |
| K.P.R Chemicals Limited | Entity | - | - | - | - | 0.00 | = |
| K.P.R InfraProjects Private Limited | Entity | - | - | - | - | 0.08 | - |
| Aravind Seeds Private Limited | Entity | - | - | - | - | 0.99 | = |
| Surya Jyothi Seeds (India) Pvt Ltd | Entity | - | 4.32 | 6.31 | | - | - |
| K.P.R Power Limited | Entity | - | - | - | - | (0.01) | - |
| Mega Encon Projects Private Limited | Entity | - | - | - | - | (0.01) | - |
| Advances Taken | | | | | | | |
| Cresco Technology LLP (Formerly known as | | | | | | | |
| Cresco Technology Private Limited) | Entity | - | - | - | - | 215.89 | - |
| KPR India Private Limited | Entity | - | - | 7.28 | 1.16 | (1.44) | - |
| K.P.R Chemicals Limited | Entity | - | - | - | - | 13.35 | - |
| Kovvuri Raja Sekhar Reddy | Individual | | 1.55 | | | | |
| Amount received agaist sale of investment | | | | | | | |
| of M/s. K.P.R. Industries (India) Limited | | | | | | | |
| Kovvuri Papa Reddy | Individual | | 24.17 | _ | _ | _ | _ |
| Karri Venkata Mukunda Reddy | Individual | | 24.75 | - | _ | _ | _ |
| Kovvuri Raja Sekhar Reddy | Individual | | 3.17 | - | _ | _ | _ |
| K.P.R.Universal Holding Pvt Ltd | Entity | | 32.01 | _ | _ | _ | |
| Loan adjusted agaist sale of investment of | | | | | | | |
| M/s. K.P.R. Industries (India) Limited | | | | | | | |
| Kovvuri Raja Sekhar Reddy | | | 21.29 | | | | |
| Advances Repaid | | | | | | | |
| K.P.R Universal Holdings Private Limited | Entity | - | - | - | 29.95 | 337.09 | _ |
| K.P.R InfraProjects Private Limited | Entity | _ | - | - | - | 81.54 | - |
| Aravind Seeds Private Limited | Entity | - | - | - | - | 14.95 | _ |
| K.P.R Industries(india) Limited | Entity | _ | - | _ | _ | 74.35 | 0.17 |
| K.P.R Power Limited | Entity | - | - | - | - | 3.48 | - |
| Sri Lakshmi Egg Farming Private Limited | Entity | - | - | - | - | - | - |
| Cresco Technology LLP | Entity | - | - | 152.76 | 199.91 | - | - |
| Interest Paid | | | | -52.70 | | | |
| Cresco Technology LLP (Formerly known as | | | | | | | |
| Cresco Technology Private Limited)) | Entity | _ | _ | _ | _ | - | - |
| Kovvuri Rajasekhar Reddy | Individual | _ | 2.29 | - | - | | |
| Karri Venkata Mukunda Reddy | Individual | 0.09 | - | - | - | | |
| Royalty Paid | | 0.09 | | | | | |
| K.P.R. Foundation | Entity | 2.31 | 2.86 | 2.78 | 1.43 | - | |

| Related Party Disclosures -Transactions I | During the Year | | | | | | |
|--|--|---------------------------|----------------|---|--|--|--|
| - | | ". | <u>ll</u> | For the Year/Period E | nded | | |
| Particulars | Individual/Entity | December 31, 2018 | March 31, 2018 | March 31, 2017 | March 31, 2016 | March 31, 2015 | March 31, 2014 |
| Remuneration | | | | | | | |
| Kovvuri Papa Reddy | Individual | 4.50 | 5.40 | 4.80 | 4.80 | 4.80 | 4.8 |
| Karri Venkata Mukunda Reddy | Individual | 4.50 | 5.40 | 4.80 | 4.80 | 4.80 | 4.8 |
| Kovvuri Raja Sekhar Reddy | Individual | 4.50 | 5.40 | 4.80 | 4.80 | 4.80 | 4.8 |
| P Narayana Rao | Individual | 0.72 | 0.96 | 0.97 | 0.85 | - | - 4.0 |
| B Satyanarayana Reddy | Individual | - | 0.94 | 2.4 | 1.52 | - | |
| Kishan Gopal Tivari | Individual | 1.12 | 1.65 | 0.84 | 1.32 | 1.09 | 0.84 |
| Taxes Deducted | marviduai | 1.12 | 1.03 | 0.04 | - | 1.07 | 0.0 |
| Kovvuri Papa Reddy | Individual | 1.38 | 1.56 | 1.30 | 1.30 | 2.25 | 1.3 |
| Karri Venkata Mukunda Reddy | Individual | 1.39 | 1.57 | 1.30 | 1.30 | 2.42 | 1.3 |
| Kovvuri Raja Sekhar Reddy | Individual | 1.39 | 1.57 | 1.30 | 1.30 | 1.76 | 1.3 |
| Loans Repaid | marviduai | 1.39 | 1.57 | 1.30 | 1.30 | 1.70 | 1.3 |
| | Individual | | | | 6.86 | 106.77 | |
| Kovvuri Papa Reddy | | - | - | - | | | - |
| Karri Venkata Mukunda Reddy | Individual | - | - | - | 6.81 | 112.30 | - |
| Kovvuri Raja Sekhar Reddy Funds Borrowed | Individual | = | = | - | (0.44) | 144.99 | - |
| | 7 17 1 1 | 11.00 | | | | | |
| Karri Venkata Mukunda Reddy | Individual | 11.88 | - | 10.00 | - | - | - |
| Kovvuri Raja Sekhar Reddy | Individual | - | - | 19.00 | - | - | - |
| Expenses paid on behalf of the Company | 7 11 11 | | | | | (0.06) | |
| Kovvuri Raja Sekhar Reddy | Individual | - | = | - | - | (0.06) | - |
| Advances paid by Company | | | | | | 0.25 | |
| Kovvuri Raja Sekhar Reddy | Individual | - | - | - | - | 0.26 | - |
| Surya Jyothi Seeds (India) Pvt Ltd | Entity | 14.11 | 4.32 | 6.31 | 0.30 | 0.03 | |
| Related Party Disclosure - Outstanding B | alances as at Balance Sheet Date | | | | | | |
| | | For the Vear/Period Ended | | | | | |
| Particulars | Individual/Entity | D 1 21 . 2010 | M 1 21 2010 | For the Year/Period E | | 34 1. 21. 2017 | M l. 21 2014 |
| Particulars | Individual/Entity | December 31, 2018 | March 31, 2018 | For the Year/Period E March 31, 2017 | nded March 31, 2016 | March 31, 2015 | March 31, 2014 |
| Particulars Aravind Seeds Private Limited | Individual/Entity Entity | December 31, 2018 | March 31, 2018 | | | March 31, 2015 | March 31, 2014 |
| | Entity | , | | March 31, 2017 | March 31, 2016 | , | , |
| Aravind Seeds Private Limited | Entity Amount Receivable/(Payable) | December 31, 2018 | March 31, 2018 | | | March 31, 2015 70.09 | , |
| | Entity Amount Receivable/(Payable) Entity | 3.91 | 3.14 | March 31, 2017 | March 31, 2016 | 70.09 | , |
| Aravind Seeds Private Limited Surya Jyothi Seeds (India) Pvt Ltd | Entity Amount Receivable/(Payable) Entity Amount Receivable/(Payable) | , | | March 31, 2017 | March 31, 2016 | , | , |
| Aravind Seeds Private Limited | Entity Amount Receivable/(Payable) Entity Amount Receivable/(Payable) Entity | 3.91 | 3.14 | March 31, 2017 | March 31, 2016 | 70.09 | 49.0 |
| Aravind Seeds Private Limited Surya Jyothi Seeds (India) Pvt Ltd K.P.R Universal Holdings Private Limited | Entity Amount Receivable/(Payable) Entity Amount Receivable/(Payable) Entity Amount Receivable/(Payable) | 3.91 22.44 | 3.14 9.05 | March 31, 2017 2.79 5.68 | March 31, 2016 37.23 0.34 | 70.09 | 49.0 |
| Aravind Seeds Private Limited Surya Jyothi Seeds (India) Pvt Ltd | Entity Amount Receivable/(Payable) Entity Amount Receivable/(Payable) Entity Amount Receivable/(Payable) Entity Entity | 3.91 22.44 | 3.14 9.05 | March 31, 2017 2.79 5.68 | March 31, 2016 37.23 0.34 | 70.09 0.03 (29.95) | 49.0 |
| Aravind Seeds Private Limited Surya Jyothi Seeds (India) Pvt Ltd K.P.R Universal Holdings Private Limited K.P.R Industries(india) Limited | Entity Amount Receivable/(Payable) | 3.91 22.44 | 3.14 9.05 | 2.79 5.68 | 37.23 0.34 | 70.09 | 49.0 |
| Aravind Seeds Private Limited Surya Jyothi Seeds (India) Pvt Ltd K.P.R Universal Holdings Private Limited | Entity Amount Receivable/(Payable) Entity Amount Receivable/(Payable) Entity Amount Receivable/(Payable) Entity Amount Receivable/(Payable) Entity Entity Entity | 3.91 22.44 | 3.14 9.05 | 2.79 5.68 | 37.23 0.34 | 70.09 0.03 (29.95) | (367.2° (75.4° |
| Aravind Seeds Private Limited Surya Jyothi Seeds (India) Pvt Ltd K.P.R Universal Holdings Private Limited K.P.R Industries(india) Limited K.P.R Power Limited | Entity Amount Receivable/(Payable) | 3.91 22.44 | 3.14 9.05 | 2.79 5.68 | 37.23 0.34 | 70.09 0.03 (29.95) | (367.2' (75.4: |
| Aravind Seeds Private Limited Surya Jyothi Seeds (India) Pvt Ltd K.P.R Universal Holdings Private Limited K.P.R Industries(india) Limited K.P.R Power Limited Cresco Technology LLP (Formerly known a | Entity Amount Receivable/(Payable) | 3.91 22.44 | 3.14 9.05 | 2.79 5.68 | 37.23 0.34 | 70.09 0.03 (29.95) | (367.27 (75.45 |
| Aravind Seeds Private Limited Surya Jyothi Seeds (India) Pvt Ltd K.P.R Universal Holdings Private Limited K.P.R Industries(india) Limited K.P.R Power Limited | Entity Amount Receivable/(Payable) Entity Entity Entity | 3.91 | 3.14 9.05 | 2.79 5.68 | March 31, 2016 37.23 0.34 - | 70.09 0.03 (29.95) | (367.27 (75.45 3.4 |
| Aravind Seeds Private Limited Surya Jyothi Seeds (India) Pvt Ltd K.P.R Universal Holdings Private Limited K.P.R Industries(india) Limited K.P.R Power Limited Cresco Technology LLP (Formerly known a Cresco Technology Private Limited)) | Entity Amount Receivable/(Payable) S Entity Amount Receivable/(Payable) | 3.91 22.44 | 3.14 9.05 | 2.79 5.68 | 37.23 0.34 | 70.09 0.03 (29.95) | (367.27 (75.45 3.4 |
| Aravind Seeds Private Limited Surya Jyothi Seeds (India) Pvt Ltd K.P.R Universal Holdings Private Limited K.P.R Industries(india) Limited K.P.R Power Limited Cresco Technology LLP (Formerly known a | Entity Amount Receivable/(Payable) S Entity Amount Receivable/(Payable) Entity Entity Entity | 3.91 22.44 - - | 3.14 | 2.79 5.68 | March 31, 2016 37.23 0.34 - (152.76) | 70.09 0.03 (29.95) - - (352.67) | (367.27 (75.45 3.4 (137.37 |
| Aravind Seeds Private Limited Surya Jyothi Seeds (India) Pvt Ltd K.P.R Universal Holdings Private Limited K.P.R Industries(india) Limited K.P.R Power Limited Cresco Technology LLP (Formerly known a Cresco Technology Private Limited)) K.P.R Chemicals Limited | Entity Amount Receivable/(Payable) S Entity Amount Receivable/(Payable) Entity Amount Receivable/(Payable) Entity Amount Receivable/(Payable) | 3.91 | 3.14 9.05 | 2.79 5.68 | March 31, 2016 37.23 0.34 - | 70.09 0.03 (29.95) | (367.27 (75.45 3.4 (137.37 |
| Aravind Seeds Private Limited Surya Jyothi Seeds (India) Pvt Ltd K.P.R Universal Holdings Private Limited K.P.R Industries(india) Limited K.P.R Power Limited Cresco Technology LLP (Formerly known a Cresco Technology Private Limited)) | Entity Amount Receivable/(Payable) S Entity Amount Receivable/(Payable) Entity Amount Receivable/(Payable) Entity Amount Receivable/(Payable) Entity Entity Entity Amount Receivable/(Payable) Entity | 3.91 22.44 | 3.14 | March 31, 2017 2.79 5.68 | March 31, 2016 37.23 0.34 - (152.76) | 70.09 0.03 (29.95) - - (352.67) | (367.27 (75.45 3.4 (137.37 |
| Aravind Seeds Private Limited Surya Jyothi Seeds (India) Pvt Ltd K.P.R Universal Holdings Private Limited K.P.R Industries(india) Limited K.P.R Power Limited Cresco Technology LLP (Formerly known a Cresco Technology Private Limited)) K.P.R Chemicals Limited K.P.R InfraProjects Private Limited | Entity Amount Receivable/(Payable) S Entity Amount Receivable/(Payable) | 3.91 22.44 - - | 3.14 | 2.79 5.68 | March 31, 2016 37.23 0.34 - (152.76) | 70.09 0.03 (29.95) - - (352.67) | (367.2° (75.4° 3.4 (137.3° |
| Aravind Seeds Private Limited Surya Jyothi Seeds (India) Pvt Ltd K.P.R Universal Holdings Private Limited K.P.R Industries(india) Limited K.P.R Power Limited Cresco Technology LLP (Formerly known a Cresco Technology Private Limited)) K.P.R Chemicals Limited | Entity Amount Receivable/(Payable) S Entity Amount Receivable/(Payable) Entity Entity Entity | 3.91 22.44 | 3.14 | March 31, 2017 2.79 5.68 | March 31, 2016 37.23 0.34 - (152.76) | 70.09 0.03 (29.95) - - (352.67) | (367.27 (75.45 3.4 (137.37 |
| Aravind Seeds Private Limited Surya Jyothi Seeds (India) Pvt Ltd K.P.R Universal Holdings Private Limited K.P.R Industries(india) Limited K.P.R Power Limited Cresco Technology LLP (Formerly known a Cresco Technology Private Limited)) K.P.R Chemicals Limited K.P.R InfraProjects Private Limited | Entity Amount Receivable/(Payable) S Entity Amount Receivable/(Payable) | 3.91 22.44 | 3.14 | 2.79 5.68 | March 31, 2016 37.23 0.34 - (152.76) | 70.09 0.03 (29.95) - (352.67) | (367.2° (75.4° 3.4 (137.3° 13.3 (81.62 |
| Aravind Seeds Private Limited Surya Jyothi Seeds (India) Pvt Ltd K.P.R Universal Holdings Private Limited K.P.R Industries(india) Limited K.P.R Power Limited Cresco Technology LLP (Formerly known a Cresco Technology Private Limited)) K.P.R Chemicals Limited K.P.R InfraProjects Private Limited | Entity Amount Receivable/(Payable) S Entity Amount Receivable/(Payable) Entity | 3.91 22.44 | 3.14 | March 31, 2017 2.79 5.68 | March 31, 2016 37.23 0.34 - (152.76) | 70.09 0.03 (29.95) - (352.67) - 0.66 | (367.27 (75.45 3.4 (137.37 13.3 (81.62 |
| Aravind Seeds Private Limited Surya Jyothi Seeds (India) Pvt Ltd K.P.R Universal Holdings Private Limited K.P.R Industries(india) Limited K.P.R Power Limited Cresco Technology LLP (Formerly known a Cresco Technology Private Limited)) K.P.R Chemicals Limited K.P.R InfraProjects Private Limited | Entity Amount Receivable/(Payable) S Entity Amount Receivable/(Payable) | 3.91 22.44 | 3.14 | 2.79 5.68 | March 31, 2016 37.23 0.34 - (152.76) | 70.09 0.03 (29.95) - (352.67) | March 31, 2014 49.0 (367.27 (75.45) 3.4 (137.37) 13.3 (81.62) |

| Related Party Disclosure - Outstanding | Balances as at Balance Sheet Date | | | | | | |
|--|-----------------------------------|-------------------|----------------|----------------|----------------|----------------|----------------|
| Particulars | I1:-: 11/F4:4 | | | | | | |
| 1 ai ucuiais | Individual/Entity | December 31, 2018 | March 31, 2018 | March 31, 2017 | March 31, 2016 | March 31, 2015 | March 31, 2014 |
| KPR India Private Limited | Entity | | | | | | |
| | Amount Receivable/ (Payable) for | | | | | | |
| | Purchase, Sales & Expenses | - | 0.99 | 0.94 | (0.00) | - | - |
| Mega Encon Projects Private Limited | Amount Receivable/(Payable) | - | - | - | - | - | 0.01 |
| Kovvuri Papa Reddy | Individual | | | | | | |
| Kovvuii Fapa Keddy | Amount Payable | 1.48 | 2.19 | - | - | 3.36 | 0.81 |
| | Unsecured Loan Payable | 1.46 | 2.19 | - | - | - | (106.77) |
| W . W | | | | | | | |
| Karri Venkata Mukunda Reddy | Individual | 0.05 | | (0.05) | 0.55 | 2.00 | 2.10 |
| | Amount Payable | 0.07 | 2.26 | (0.05) | 0.57 | 3.89 | 3.10 |
| | Unsecured Loan Payable | 11.96 | - | - | - | - | (110.70) |
| Kovvuri Raja Sekhar Reddy | Individual | | | | | | |
| | Amount Payable | 0.25 | 5.37 | 1.06 | 3.97 | 0.03 | (2.80) |
| | Unsecured Loan Payable | - | - | 19.00 | | - | (144.99) |
| P.Narayana Rao | Individual | | | | | | |
| | Amount Payable | 0.14 | 0.06 | 0.06 | 0.06 | - | - |
| Kishan Gopal Tivari | Individual | | | | | | |
| | Amount Payable | 0.21 | 0.14 | 0.12 | - | - | 0.09 |
| B Satyanarayana Reddy | Individual | | | | | | |
| | Amount Payable | - | - | 0.17 | 0.003 | - | - |

Annexure 40- Restated Consolidated Summary Statement of Contingent Liabilities

Contingent Liabilities not provided for and commitments

(Rs. in Millions)

| | As at | | | | | |
|--|----------------------|-----------------|-----------------|-----------------|-----------------|----------------|
| Nature of Contingent Liability | December 31, 2018 | March 31, 2018 | March 31, 2017 | March 31, 2016 | March 31, 2015 | March 31, 2014 |
| i. Unexpired guarantees issued on behalf of | | | | | | |
| the company by Banks for which the Company | | | | | | |
| has provided counter guarantee | 1.07 | 14.84 | 6.02 | 5.90 | 8.42 | 8.49 |
| ii. Bills discounted with banks which have not | - | - | - | - | - | - |
| matured | | | | | | |
| iii. Corporate Guarantees issued by Company | - | - | - | | | |
| on behalf of others to Commercial Banks & | | | | | | |
| Financial Institutions | | | | 13.00 | 89.00 | 89.00 |
| iv. Legal Undertakings given to Customs | - | - | - | | | |
| Authorities for clearing the imports | | | | - | - | - |
| v. Claims against the company not | - | - | - | - | - | - |
| acknowledged as debts | | | | | | |
| a. Excise * | 95.04 | 243.20 | 139.52 | 139.52 | 139.52 | 139.52 |
| b.Sales Tax | 1.55 | 1.55 | 1.55 | - | - | - |
| c. Service Tax | - | - | - | - | - | - |
| d. Income Tax ** | 124.96 | 124.96 | 61.88 | 61.88 | 1.33 | - |
| e. Civil Proceedings\$ | 10.00 | 10.00 | 10.10 | 10.10 | 10.10 | 10.10 |
| f. Criminal Cases# | Amount | Amount | Amount | Amount | Amount | - |
| | Unascertainable | Unascertainable | Unascertainable | Unascertainable | Unascertainable | |
| g. Others | - | - | | - | - | |
| vi. Estimated amounts of contracts remaining | - | - | | - | - | - |
| to be executed on Capital Account and not | | | | | | |
| provided for | | | | | | |

* Excise (Rs. in Millions)

| Particular | Issue | CESTAT | Comm.(Appeals) | Total |
|-----------------|------------------------|---------|----------------|-------|
| Capital Goods | Irregular availment | 7.21 | | 7.21 |
| M.N Fertilisers | Duty on Micronutrients | - | 30.30 | 30.30 |
| Bio-Fertilisers | Mis-Classification | - 57.53 | | 57.53 |
| | | | | |
| | Total | | | 95.04 |

** Income Tax (Rs. in Millions)

| Asst.Year | Issue | Pending Before | Amount |
|-----------|--|----------------|--------|
| 2012-13 | Under 143(3) of Income Tax Act 1961 | CIT (Appeals) | 1.33 |
| 2013-14 | Under 143(3) of Income Tax Act 1961 | CIT (Appeals) | 12.72 |
| 2014-15 | Under 143(3) of Income Tax Act 1961 | CIT (Appeals) | 48.13 |
| 2014-15 | Under 143(3) of Income Tax Act 1961 | CIT (Appeals) | 62.78 |
| | Total | | 124.96 |

Annexure 40- Restated Consolidated Summary Statement of Contingent Liabilities

Contingent Liabilities not provided for and commitments

\$ Civil Proceedings (Rs. in Millions)

| Particular | Pending Before | Amount |
|---------------------------------|-------------------------------------|--------|
| Infringement of statutory right | II Additional Judge, Vishakapattnam | 10.00 |
| | | |
| | | |
| | | |
| | Total | 10.00 |

Criminal Proceedings

| Particular | Pending Before | Amount |
|---|---|--------|
| It was alleged that there is a violation under the provisions of the Fertilizer Control Order read with the Essential Commodities Act for distributing low quality fertilisers. | Judicial Magistrate First Class at Arkalaguda | - |
| It was alleged that there is a violation under the provisions of the Fertilizer Control Order read with the Essential Commodities Act for distributing low quality fertilisers. | Judicial Magistrate First Class at Badrawathi | - |
| It was alleged that there is a violation under the provisions of the Fertilizer Control Order read with the Essential Commodities Act for distributing low quality fertilisers. | I Additional Chief Metropolitan,Magistrate, Visahakapatnam | - |
| It was alleged that there is a violation under the provisions of the Fertilizer Control Order read with the Essential Commodities Act for distributing low quality fertilisers. | I Additional Chief Metropolitan,Magistrate, Visahakapatnam | - |
| It was alleged that there is a violation under the provisions of the Fertilizer Control Order read with the Essential Commodities Act for distributing low quality fertilisers. | I Additional Chief Metropolitan,Magistrate, Visahakapatnam | - |
| It was alleged that there is a violation under the provisions of the Fertilizer Control Order read with the Essential Commodities Act for distributing low quality fertilisers. | I Additional Chief Metropolitan,Magistrate, Visahakapatnam | - |
| It was alleged that there is a violation under the provisions of the Fertilizer Control Order read with the Essential Commodities Act for distributing low quality fertilisers. | Judicial First Class Magistrate, Vizianagaram | - |
| It was alleged that there is a violation under the provisions of the Fertilizer Control Order read with the Essential Commodities Act for distributing low quality fertilisers. | II Additional Judicial First Class Magistrate, Eluru | - |

Annexure 40- Restated Consolidated Summary Statement of Contingent Liabilities

Contingent Liabilities not provided for and commitments

Criminal Proceedings

| Particular | Pending Before | Amount |
|--|--|--------|
| It was alleged that there is a violation under the | II Additional Judicial First Class Magistrate, Eluru | - |
| provisions of the Fertilizer Control Order read | | |
| with the Essential Commodities Act for | | |
| distributing low quality fertilisers. | | |
| It was alleged that there is a violation under the | Court of Judicial first Class Magistrate, | - |
| provisions of the Fertilizer Control Order read | Dharmavaram | |
| with the Essential Commodities Act for | | |
| distributing low quality fertilisers. | | |
| | | |
| It was alleged that there is a violation under the | IInd Metropolitan Magistrate Court, Ranga Reddy, | |
| provisions of the Fertilizer Control Order read | Hyderabad | - |
| with the Essential Commodities Act for | 11yuci abau | |
| distributing low quality fertilisers. | | |
| | | |
| | | |
| | | |
| It was alleged that there is a violation under the | Addl. Judicial Magistrate First Class, Kareemnagar | - |
| provisions of the Fertilizer Control Order read | | |
| with the Essential Commodities Act for | | |
| distributing low quality fertilisers. | | |
| | | |
| | | |
| It was alleged that false claim made by the | Durva Police Station at Ranchi, Jarkhand | - |
| Company. | | |
| | | |
| | | |
| It was alleged that there is a violation under the | Judicial First Class Magistrate, Vizianagaram | - |
| provisions of the Fertilizer Control Order read | | |
| with the Essential Commodities Act for distributing low quality fertilisers. | | |
| | Ladicial First Class Manietasta Visiona anno | |
| It was alleged that there is a violation under the provisions of the Fertilizer Control Order read | Judicial First Class Magistrate, Vizianagaram | - |
| with the Essential Commodities Act for | | |
| distributing low quality fertilisers. | | |
| It was alleged that there is a violation under the | Court of VI Additional Judicial First Class | _ |
| provisions of the Fertilizer Control Order read | Magistrate, Guntur | |
| with the Essential Commodities Act for | | |
| distributing low quality fertilisers. | | |
| | | |
| | | |
| It was alleged that there is a violation under the | Chief Judicial Magistrate, Kalamnuri, Maharastra | - |
| provisions of the Fertilizer Control Order read | | |
| with the Essential Commodities Act for | | |
| distributing low quality fertilisers. | | |

Annexure 41 - Restated Consolidated Summary Statement of Accounting Ratios

| | As at | | | | | | |
|--|--------------|----------|-----------|-----------|-----------|-----------|--|
| Particulars | December 31, | , | March 31, | March 31, | March 31, | March 31, | |
| | 2018 | 2018 | 2017 | 2016 | 2015 | 2014 | |
| A Net Worth, As restated | 2,490.29 | 2,223.04 | 1,930.92 | 1,701.59 | 1,532.39 | 1,299.24 | |
| B Net profit after tax and extraordinary items, as restated | 275.90 | 296.52 | 227.41 | 243.07 | 282.28 | 286.56 | |
| Weighted average number of equity shares considered (\$) (#) | | | | | | | |
| C For basic earnings per share | 85.46 | 85.46 | 85.46 | 85.46 | 85.46 | 85.46 | |
| D For diluted earnings per share | 85.46 | 85.46 | 85.46 | 85.46 | 85.46 | 85.46 | |
| Earnings per share Rs. 10 each | | | | | | | |
| E Restated basic earnings per share (B/C) | 3.23 | 3.47 | 2.66 | 2.84 | 3.30 | 3.35 | |
| F Restated diluted earnings per share (B/D) | 3.23 | 3.47 | 2.66 | 2.84 | 3.30 | 3.35 | |
| G Return on net worth (%) (B/A) | 11.08 | 13.34 | 11.78 | 14.29 | 18.42 | 22.06 | |
| H Number of shares considered (#) | 85.46 | 85.46 | 85.46 | 85.46 | 85.46 | 85.46 | |
| I Net assets value per share of Rs. 10 each (A/H) | 29.14 | 26.01 | 22.59 | 19.91 | 17.93 | 15.20 | |
| J Face value (Rs.) | 10 | 10 | 10 | 10 | 10 | 10 | |

Notes:

- 1 The above ratios are calculated as under:
 - a) Basic earnings per share = Net profit/(loss) after tax, as restated attributable to shareholders / Weighted average number of shares outstanding for the year / period.
 - b) Diluted earnings per share = Net profit/(loss) after tax, as restated / Weighted average number of diluted equity shares outstanding during the year / period.
 - c) Return of net worth (%) = Net profit/(loss) after tax, as restated / Net worth as restated as at year or period end
 - d) Net asset value per share (Rs.) = Net worth as restated / Number of equity shares as at year or period end
- 2 Weighted average number of equity shares is the number of equity shares outstanding at the beginning of the year adjusted by the number of equity shares issued during the year multiplied by the time weighting factor. The timeweighting factor is the number of days for which the specific shares are outstanding as a proportion of total number of days during the year.
- 3 Net worth for ratios mentioned in note 1(c) and 1(d) is = Equity share capital + Other Eqity (including Securities Premium, (Deficit)/surplus in Statement of Profit and Loss).
- 4 Earnings per share calculations are in accordance with Accounting Standard 20 Earnings per share, notified under the Companies (Accounting Standards) Rules 2006, as amended.
- 5 The figures disclosed above are based on the restated standalone summary statement of assets and liabilities of the Company.
- 6 The above statement should be read with the notes to Restated Standalone Summary Statements of Assets and Liabilities, Restated Standalone Summary Statements of Profit and Losses and Restated Standalone Summary Statements of Cash Flows appearing in Annexure 4 and 5.
 - (\$) The company has issued Bonus Shares duirng the F Y 2013-14, the same has been adjusted for the F Y 2012-13, 2011-12 and 2010-11.
 - (#) The Company has declared bonus shares in the ratio of 5:1 to all existing shares holders which has been approved by the share holders in extra ordinary general meeting held on 10 February 2014 and has been alloted to the equity shareholders pursuant to the resolution passed by Board of Directors on 25 February 2014. Accordingly, the number of equity shares outstanding as on 25 February 2014 amounting to 85,464,000 and face value of shares of Rs. 10 each has been considered for computation of basis and diluted earnings per share and Net asset value per share for the year ended 31 March 2011, 2012, 2013, post adjustment for the impact of bonus issue.

Annexure 42 - Restated Consolidated Summary Statement of Employee Benefits

The Company has a defined benefit gratuity plan. Every employee who has completed five years or more of service is eligible for gratuity on retirement or separation at the rate of 15 days' last drawn basic salary for each completed year of service. The scheme is unfunded.

The following tables summarize the components of net benefit expense recognized in the statement of profit and loss and the funded status and amounts recognized in the balance sheet.

Gratuity

| Particulars | December 31, 2018 | March 31, 2018 | March 31, 2017 | March 31, 2016 | March 31, 2015 | March 31, 2014 |
|---|-------------------|----------------|----------------|----------------|----------------|----------------|
| Obligation at the beginning of the year/period | 14.93 | 14.00 | 10.58 | 6.27 | 3.28 | 2.44 |
| Obligation acquired on acquisition during the year/period | - | - | - | - | - | - |
| Interest on defined benefit obligation | - | 0.96 | 0.73 | 0.49 | 0.30 | 0.20 |
| Service cost* | 1.79 | 3.32 | 2.79 | 1.64 | 1.75 | 1.03 |
| Benefits Paid | 0.05 | - | (1.46) | - | - | - |
| Actuarial (gains)/loss | - | 3.31 | 1.35 | 2.18 | 0.94 | (0.39) |
| Obligation at the year/period end | 16.68 | 14.93 | 14.00 | 10.58 | 6.27 | 3.28 |
| Plan assets at year beginning, at fair value | - | - | - | - | - | - |
| Plan assets acquired on acquisition during the year/period | - | 1 | - | - | - | - |
| Expected return on plan assets (estimated) | - | - | - | - | - | - |
| Actuarial gain / (loss) | - | - | - | - | - | - |
| Contributions | - | - | - | - | - | - |
| Benefits settled | - | - | - | - | - | - |
| Plan assets at year end, at fair value | - | - | - | - | - | - |
| Reconciliation of present value of the obligation and the fair value of the plan assets: | - | _ | - | - | - | - |
| Closing obligations | 16.68 | 14.93 | 14.00 | 10.58 | 6.27 | 3.28 |

| Closing fair value of plan | - | = | = | = | = | = |
|--------------------------------|-------|-------|-------|-------|------|------|
| assets | | | | | | |
| Asset / (liability) recognised | 16.68 | 14.93 | 14.00 | 10.58 | 6.27 | 3.28 |
| in the balance sheet | | | | | | |
| | | | | | | |
| Current | 2.03 | 1.81 | 1.81 | 1.31 | 0.71 | 0.41 |
| | | | | | | |
| Non Current | 14.65 | 13.12 | 12.18 | 9.28 | 5.55 | 2.86 |
| | | | | | | |

Gratuity cost for the year (Rs. Millions)

| | December | March | March | March | March | March |
|-------------------------------------|--------------|-----------|-----------|-----------|-----------|-----------|
| Particulars | 31, 2018 | 31, 2018 | 31, 2017 | 31, 2016 | 31, 2015 | 31, 2014 |
| | | | | | | |
| Service Cost* | 1.79 | 3.27 | 2.79 | 1.64 | 1.75 | 1.03 |
| Interest Cost | - | 0.99 | 0.73 | 0.49 | 0.30 | 0.20 |
| Benefits paid | - | - | - | - | - | - |
| Actuarial (gain)/loss on obligation | - | (3.31) | 1.35 | 2.18 | 0.94 | (0.39) |
| Past service cost | - | - | - | - | - | - |
| Net gratuity cost | 1.79 | 0.95 | 4.88 | 4.30 | 2.98 | 0.86 |
| Assumptions | - | - | - | - | - | - |
| Interest rate | 7.68% - 7.68 | 6.69% - | 7.46% - | 7.77% - | 9.19% - | 8.06% - |
| | % | 7.68 % | 6.69 % | 7.46% | 7.77% | 9.19% |
| salary increase | 3.00% - | 3.00% - | 3.00% - | 3.00% - | 3.00% - | 3.00% - |
| | 3.00% | 3.00% | 3.00% | 3.00% | 3.00% | 3.00% |
| Attrition rate | 3.00% - | 3.00% - | 3.00% - | 3.00% - | 3.00% - | 3.00% - |
| | 3.00% | 3.00% | 3.00% | 3.00% | 3.00% | 3.00% |
| Mortality table | IALM | IALM | IALM | IALM | IALM | IALM |
| | (2006-08) | (2006-08) | (2006-08) | (2006-08) | (2006-08) | (2006-08) |
| | Ult. | Ult. | Ult. | Ult. | Ult. | Ult. |

COMPENSATEDABSENCE (PL) PLAN

(Rs. in Millions)

| Particulars | December 31, 2018 | March 31, 2018 | March 31, 2017 | March 31, 2016 | March 31, 2015 | March 31, 2014 |
|--|-------------------|----------------|----------------|----------------|----------------|----------------|
| Obligation at the beginning of the year/period | 13.70 | 6.81 | 2.85 | 1.51 | - | - |
| Obligation acquired on acquisition during the year/period | - | - | - | - | - | - |
| Interest on defined benefit obligation | - | 0.13 | 0.20 | 0.12 | - | - |
| Service cost* | 5.46 | 2.90 | 1.20 | 1.29 | 1.36 | 2.18 |
| Benefits Paid | - | 0.39 | (0.41) | - | - | - |
| Actuarial (gains)/loss | - | (3.26) | 1.98 | 2.85 | 1.78 | - |
| Obligation at the year/period end | 19.16 | 6.18 | 1.98 | 2.85 | 1.78 | - |
| Plan assets at year beginning, at fair value | - | - | - | - | - | - |
| Plan assets acquired on acquisition during the year/period | - | - | - | - | - | - |
| Expected return on plan assets (estimated) | - | 7.61 | 4.83 | 0.29 | - | - |
| Actuarial gain / (loss) | - | - | - | - | - | - |
| Contributions | - | - | - | - | - | - |
| Benefits settled | - | - | - | - | - | - |
| Plan assets at year/period end, at fair value | - | 7.61 | 4.83 | 0.29 | - | - |
| Reconciliation of present value of the obligation and the fair value of the plan assets: | - | - | - | - | - | - |
| Closing obligations | 19.16 | 13.70 | 6.81 | 3.14 | 1.78 | - |
| Closing fair value of plan assets | - | - | - | - | - | - |
| Asset / (liability) recognised in the balance sheet | 19.16 | 13.70 | 6.81 | 3.14 | 1.78 | - |
| To be Included in Employee Salaries | - | - | - | - | - | - |
| Current | 2.10 | 1.50 | 5.14 | 0.65 | 0.31 | - |
| Non Current | 17.06 | 12.20 | 1.67 | 2.49 | 1.47 | - |

COMPENSATED ABSENCE FOR THE PERIOD/YEAR

(Rs. in Millions)

| Particulars | December 31, 2018 | March 31, 2018 | March 31, 2017 | March 31, 2016 | March 31, 2015 | March 31, 2014 |
|-------------------------------------|---------------------------|---------------------------|---------------------------|---------------------------|---------------------------|---------------------------|
| Service Cost* | 5.46 | 2.90 | 1.20 | 1.29 | 1.36 | - |
| Interest Cost | - | 0.13 | 0.20 | 0.12 | - | - |
| Benefits paid | - | - | - | - | - | - |
| Actuarial (gain)/loss on obligation | - | (3.26) | (1.87) | (0.07) | 0.42 | - |
| Past service cost | - | 7.50 | 4.55 | 0.02 | - | - |
| Net Cost | 5.46 | 7.27 | 4.08 | 1.39 | 1.78 | - |
| Assumptions | - | - | - | - | - | - |
| Interest rate | 7.68% - 7.68 % | 6.69% - 7.68 % | 7.46% - 6.69 % | 7.77% - 7.46% | 9.19% - 7.77% | 8.06% - 9.19% |
| salary increase | 3.00% - 3.00% |
| Attrition rate | 3.00% - 3.00% |
| Mortality table | IALM (2006-08) Ult. | IALM (2006-08) Ult. | IALM (2006-08) Ult. | IALM (2006-08) Ult. | IALM (2006-08) Ult. | IALM (2006-08) Ult. |

^(*) The Provision for Gratuity and Leave Encashment for the period ended December 31, 2018 has been made in proportion to the Previous Year i.e., 2017-18.

Annexure 43– Restated Consolidated Summary Statement of Segment Report

a. Primary Business Segments:

Business Segments:

Segments have been identified and reported taking into account the nature of products, the differing risk and returns, the organization structure and the internal financial reporting scheme.

The company has identified the following segments as its reportable segments:

- 1. Fertilizers
- 2. Chemicals
- 3. Pesticides
- 4. Seeds

Annexure 43 (a) Restated Consolidated Summary Statement of Segment Reporting - Primary Business Segments

(Rs. Millions)

| Particulars | As at December 31, 2018 | | | | | | | | | |
|--|-------------------------|-----------|------------|--------|--------------|----------|--|--|--|--|
| ratticulars | Fertilizers | Chemicals | Pesticides | Seeds | Un allocated | Total | | | | |
| Segment Revenue | | | | | | | | | | |
| External Sales | 2,831.58 | 728.94 | 1,043.10 | 221.70 | - | 4,825.32 | | | | |
| | 2,831.58 | 728.94 | 1,043.10 | 221.70 | - | 4,825.32 | | | | |
| Segment Result | | | | | | | | | | |
| Profit before Unallocated Expenses/Income | 204.11 | 52.55 | 75.19 | 12.59 | - | 344.44 | | | | |
| Unallocated Expenses net of Unallocated Income | - | - | - | - | (7.44) | (7.44) | | | | |
| Profit Before Exceptional Items | 204.11 | 52.55 | 75.19 | 12.59 | 7.44 | 351.88 | | | | |
| Less: Exceptional Items | - | - | - | - | - | - | | | | |
| Profit Before Tax | 204.11 | 52.55 | 75.19 | 12.59 | 7.44 | 351.88 | | | | |
| Less: Tax Expenses | - | - | - | 2.50 | 76.46 | 78.96 | | | | |
| Profit from Continuing Operations | 204.11 | 52.55 | 75.19 | 10.09 | (69.02) | 272.92 | | | | |
| Add: Profit from Discontinuing Operations | - | - | - | - | - | - | | | | |
| Profit for the Year | 204.11 | 52.55 | 75.19 | 10.09 | (69.02) | 272.92 | | | | |
| Other Information | - | - | - | - | - | - | | | | |
| Segment Assets | 6,733.50 | 873.44 | 986.86 | 264.49 | 769.13 | 9,627.42 | | | | |
| Segment Liabilities | 2,874.69 | 740.03 | 1,058.98 | 236.37 | 3447.80 | 8,357.87 | | | | |
| Capital Expenditure | - | - | - | - | - | - | | | | |
| Depreciation | 798.16 | 276.46 | 21.77 | 19.12 | 154.05 | 1,269.56 | | | | |

| Particulars | | | As at March | 31,2018 | | |
|--|-------------|-----------|-------------|---------|--------------|----------|
| raruculars | Fertilizers | Chemicals | Pesticides | Seeds | Un allocated | Total |
| Segment Revenue | | | | | | |
| External Sales | 3,551.57 | 618.42 | 1,550.16 | 277.98 | - | 5,998.13 |
| | 3,551.57 | 618.42 | 1,550.16 | 277.98 | - | 5,998.13 |
| Segment Result | | | | | | |
| Profit before Unallocated Expenses/Income | 218.06 | 37.97 | 95.18 | 15.53 | - | 366.74 |
| Unallocated Expenses net of Unallocated Income | - | - | - | - | (10.09) | (10.09) |
| Profit Before Exceptional Items | 218.06 | 37.97 | 95.18 | 15.53 | 10.09 | 376.83 |
| Less : Exceptional Items | - | - | - | - | - | - |
| Profit Before Tax | 218.06 | 37.97 | 95.18 | 15.53 | 10.09 | 376.83 |
| Less : Tax Expenses | _ | - | - | 1.56 | 79.73 | 81.29 |
| Profit from Continuing Operations | 218.06 | 37.97 | 95.18 | 13.97 | (69.63) | 295.54 |
| Add: Profit from Discontinuing Operations | _ | _ | _ | - | - | - |
| Profit for the Year | 218.06 | 37.97 | 95.18 | 13.97 | (69.63) | 295.54 |
| Other Information | _ | _ | _ | - | _ | - |
| Segment Assets | 6,634.00 | 760.49 | 1,114.63 | 220.46 | 806.77 | 9,536.35 |
| Segment Liabilities | 3,004.93 | 523.23 | 1,311.57 | 205.75 | 3,366.33 | 8,411.81 |
| Capital Expenditure | - | - | - | - | - | - |
| Depreciation | 713.85 | 232.58 | 18.16 | 16.84 | 143.09 | 1,124.52 |

| Dank' la | | | As at March | 31, 2017 | | |
|--|-------------|-----------|-------------|----------|--------------|----------|
| Particulars | Fertilizers | Chemicals | Pesticides | Seeds | Un allocated | Total |
| Segment Revenue | | | | | | |
| External Sales | 4,102.28 | 445.55 | 1,017.01 | 272.54 | - | 5,837.38 |
| | 4,102.28 | 445.55 | 1017.01 | 272.54 | - | 5,837.38 |
| Segment Result | | | | | | |
| Profit before Unallocated Expenses/Income | 150.12 | 8.66 | 27.37 | 12.44 | - | 198.59 |
| Unallocated Expenses net of Unallocated Income | - | - | - | - | (75.26) | (75.26) |
| Profit Before Exceptional Items | 150.12 | 8.66 | 27.37 | 12.56 | 75.26 | 273.97 |
| Less: Exceptional Items | - | - | - | - | - | - |
| Profit Before Tax | 150.12 | 8.66 | 27.37 | 12.56 | 75.26 | 273.97 |
| Less : Tax Expenses | - | - | - | 2.80 | 45.13 | 47.93 |
| Profit from Continuing Operations | 150.12 | 8.66 | 27.37 | 9.84 | 30.13 | 226.04 |
| Add: Profit from Discontinuing Operations | - | - | - | - | - | - |
| Profit for the Year | 150.12 | 8.66 | 27.37 | 9.84 | 30.13 | 226.04 |
| Other Information | - | - | - | = | - | - |
| Segment Assets | 6,931.53 | 659.21 | 907.34 | 220.58 | 985.13 | 9703.79 |
| Segment Liabilities | 4,288.92 | 465.82 | 1,063.28 | 206.46 | 2,761.26 | 8785.74 |
| Capital Expenditure | 1.43 | - | - | - | - | 1.43 |
| Depreciation | 604.41 | 171.24 | 15.95 | 14.12 | 113.85 | 919.57 |

| Particulars | | | As at March 3 | 31, 2016 | | |
|--|-------------|--------|---------------|----------|-------------|----------|
| raruculars | Fertilizers | | Fertilizers | | Fertilizers | |
| Segment Revenue | | | | | | |
| External Sales | 4,075.05 | 450.97 | 1003.18 | 271.66 | - | 5,800.87 |
| | 4,075.05 | 450.97 | 1003.18 | 271.66 | - | 5,800.87 |
| Segment Result | | | | | | |
| Profit before Unallocated Expenses/Income | 316.72 | 18.26 | 57.74 | 12.44 | - | 405.16 |
| Unallocated Expenses net of Unallocated Income | - | - | - | - | 71.08 | 71.08 |
| Profit Before Exceptional Items | 316.72 | 18.26 | 57.74 | 12.44 | (71.08) | 334.08 |
| Less: Exceptional Items | - | - | - | - | - | - |
| Profit Before Tax | 316.72 | 18.26 | 57.74 | 12.44 | (71.08) | 334.08 |
| Less: Tax Expenses | - | - | - | 4.21 | 99.18 | 103.39 |
| Profit from Continuing Operations | 316.72 | 18.26 | 57.74 | 8.23 | (170.26) | 230.69 |
| Add: Profit from Discontinuing Operations | - | = | - | - | - | = |
| Profit for the Year | 316.72 | 18.26 | 57.74 | 8.23 | (170.26) | 230.69 |
| Other Information | - | - | - | - | - | - |
| Segment Assets | 5,907.35 | 665.21 | 981.35 | 217.93 | 1,135.57 | 8,907.41 |
| Segment Liabilities | 3,920.60 | 433.88 | 965.16 | 206.58 | 2,663.09 | 8,189.31 |
| Capital Expenditure | 4.38 | - | - | - | - | 4.38 |
| Depreciation | 445.63 | 169.34 | 13.72 | 11.35 | 82.44 | 722.48 |

| Particulars | As at March 31, 2015 | | | | | | | | | |
|--|----------------------|-----------|------------|--------|--------------|----------|--|--|--|--|
| - 11-17-01-17-0 | Fertilizers | Chemicals | Pesticides | Seeds | Un allocated | Total | | | | |
| Segment Revenue | | | | | | | | | | |
| External Sales | 3,971.88 | 600.01 | 1,166.38 | 236.11 | - | 5,974.38 | | | | |
| | 3,971.88 | 600.01 | 1,166.38 | 236.11 | - | 5,974.38 | | | | |
| Segment Result | | | | | | | | | | |
| Profit before Unallocated Expenses/Income | 293.63 | 35.92 | 73.72 | 18.53 | - | 421.80 | | | | |
| Unallocated Expenses net of Unallocated Income | - | - | - | - | 19.04 | 19.04 | | | | |
| Profit Before Exceptional Items | 293.63 | 35.92 | 73.72 | 18.53 | (19.04) | 402.75 | | | | |
| Less: Exceptional Items | - | - | - | - | 6.64 | 6.64 | | | | |
| Profit Before Tax | 293.63 | 35.92 | 73.72 | 18.53 | (25.68) | 396.11 | | | | |
| Less : Tax Expenses | - | - | - | 6.61 | 117.64 | 124.25 | | | | |
| Profit from Continuing Operations | 293.63 | 35.92 | 73.72 | 11.93 | _ | 271.86 | | | | |
| Add: Profit from Discontinuing Operations | - | - | - | - | - | - | | | | |
| Profit for the Year | 293.63 | 35.92 | 73.72 | 11.93 | - | 271.86 | | | | |
| Other Information | | | | | | | | | | |
| Segment Assets | 5,023.91 | 827.31 | 1,190.82 | 197.19 | 767.62 | 8,006.85 | | | | |
| Segment Liabilities | 260.69 | 39.38 | 76.55 | 188.65 | 3,538.47 | 4,103.75 | | | | |
| Capital Expenditure | 35.76 | - | - | - | - | 35.76 | | | | |
| Depreciation | 363.19 | 110.06 | 9.58 | 8.54 | 57.86 | 549.23 | | | | |

| | As at March 31, 2014 | | | | | | | | |
|--|----------------------|-----------|------------|--------|--------------|----------|--|--|--|
| Particulars | Fertilizers | Chemicals | Pesticides | Seeds | Un allocated | Total | | | |
| Segment Revenue | | | | | | | | | |
| External Sales | 4,443.44 | 432.55 | 1,053.48 | 199.83 | - | 6,129.30 | | | |
| | 4,443.44 | 432.55 | 1,053.48 | 199.83 | - | 6,129.30 | | | |
| Segment Result | | | | | | | | | |
| Profit before Unallocated Expenses/Income | 434.45 | 26.61 | 76.89 | 19.85 | - | 557.80 | | | |
| Unallocated Expenses net of Unallocated Income | - | - | - | - | 78.46 | 78.46 | | | |
| Profit Before Exceptional Items | 434.45 | 26.61 | 76.89 | 19.85 | 78.46 | 479.34 | | | |
| Less : Exceptional Items | - | - | - | - | 47.71 | 47.71 | | | |
| Profit Before Tax | 434.45 | 26.61 | 76.89 | 19.85 | | 431.63 | | | |
| Less: Tax Expenses | - | - | - | 2.34 | 144.93 | 147.27 | | | |
| Profit from Continuing Operations | 434.45 | 26.61 | 76.89 | 17.51 | - | 284.36 | | | |
| Add: Profit from Discontinuing Operations | - | - | - | - | - | 2.47 | | | |
| Profit for the Year | 434.45 | 26.61 | 76.89 | 17.51 | - | 286.62 | | | |
| Other Information | | | | | | | | | |
| Segment Assets | 4,902.07 | 856.29 | 1,078.74 | 150.32 | 355.07 | 7,342.50 | | | |
| Segment Liabilities | 2,681.25 | 261.01 | 635.69 | 144.47 | 3,532.46 | 7,254.87 | | | |
| Capital Expenditure | 40.35 | - | - | - | | 40.35 | | | |
| Depreciation | 252.35 | 91.20 | 16.40 | 5.86 | 41.48 | 407.30 | | | |

Annexure 43. (b) Secondary Business Segments - Geographical Segments:

The Company sells its products mainly within India where the conditions prevailing are uniform. Since the sales are within India, no separate geographical segment disclosure is considered necessary

Annexure 44 - Restated Consolidated Summary Statement of Finance Lease

(Rs. in Millions)

| Particulars | December 31, 2018 | March 31, 2018 | March 31, 2017 | March 31, 2016 | March 31, 2015 | March 31, 2014 |
|--|-------------------|-------------------|-------------------|-------------------|-------------------|-------------------|
| Amount of Finance Lease | 4.67 | 31.81 | 31.81 | 29.33 | 26.48 | 27.64 |
| Less: lease amount repaid during the period | 1.28 | 30.49 | 28.12 | 17.07 | 13.93 | 12.49 |
| Amount Outstanding at the end of the Period | 3.39 | 1.32 | 3.69 | 12.26 | 12.55 | 15.15 |
| Amount Payable not later than one year | 1.62 | 0.90 | 3.50 | 2.94 | 7.76 | 10.07 |
| Amount Payable later than one year but not later than five years | 1.77 | 0.42 | 0.20 | 9.31 | 4.79 | 5.08 |

Operating lease rents recognized in the statement of Profit & Loss during the year

Annexure 45 - Restated Consolidated Summary Statement of Earnings per Share

| Particulars | December | March 31, | March 31, | March 31, | March 31, | March |
|----------------------|----------|-----------|-----------|-----------|-----------|----------|
| | 31, 2018 | 2018 | 2017 | 2016 | 2015 | 31, 2014 |
| | | | | | | |
| Profit After Tax | 275.90 | 296.52 | 227.41 | 243.07 | 282.28 | 286.56 |
| (Million.) | | | | | | |
| Weighted Average No. | 85.46 | 85.46 | 85.46 | 85.46 | 85.46 | 85.46 |
| of Shares (Basic) | | | | | | |
| Weighted Average No. | 85.46 | 85.46 | 85.46 | 85.46 | 85.46 | 85.46 |
| of Shares (Diluted) | | | | | | |
| EPS (Basic) | (#)3.23 | 3.47 | 2.66 | 2.84 | 3.30 | 3.35 |
| | | | | | | |
| EPS (Diluted) | (#)3.23 | 3.47 | 2.66 | 2.84 | 3.30 | 3.35 |
| | | | | | | |

(#) Not Annualised

Annexure 46 - Restated Consolidated Summary Statement of Details of discontinued operations

(Rs. in Millions)

| Particulars | Particulars | December 31, 2018 | March 31, 2018 | March 31, 2017 | March 31, 2016 | March 31, 2015 | March 31, 2014 |
|----------------------------------|--------------|-------------------|----------------|----------------|----------------|----------------|-------------------|
| | | 31, 2010 | 31, 2010 | 31, 2017 | 31, 2010 | 31, 2013 | 31, 2014 |
| Description of the discontinuing | - | - | - | - | - | - | Power Generati |
| operation(s) | | | | | | | on |
| | | | | | | | through Wind |
| | | | | | | | Mills |
| Business or | | - | - | - | - | - | |
| Geographical | | | | | | | |
| segment(s) | - | | | | | | - |
| | | | | | | | |
| The date and nature | _ | - | - | - | - | - | _ |
| of initial disclosure | | | | | | | |
| event The date or period | | _ | _ | _ | _ | _ | |
| in which the | | | | | | | |
| discontinuance is | - | | | | | | - |
| expected to be | | | | | | | |
| completed | | | | | | | |
| The carrying amounts, as of the | | - | - | - | - | - | |
| balance sheet date, | | | | | | | |
| of the total assets to | - | | | | | | - |
| be disposed of and | | | | | | | |
| the total liabilities | | | | | | | |
| to be settled The amount of the | Income | _ | _ | _ | _ | _ | 10.02 |
| revenue and | Income | _ | _ | _ | _ | _ | 19.02 |
| expenses in respect | Expenditure | - | - | - | - | - | |
| of the ordinary | | | | | | | |
| activities | Operation& | - | - | - | - | - | 4.29 |
| attributable to the discounting | Maintenance | | | | | | , |
| operation during the | Depreciation | - | - | - | - | - | - |
| current financial | | | | | | | |
| reporting period | Interest on | - | - | - | - | - | 11.00 |
| | Loan | | | | | | |
| | İ | | l | l | | | |

| the amount of pre- | - | - | - | - | - | - | 3.73 |
|----------------------|--------|---|---|----------|-------|----|------|
| tax profit or loss | | | | | | | |
| from ordinary | | | | | | | |
| activities | | | | | | | |
| attributable to the | | | | | | | |
| discontinuing | | | | | | | |
| operation during the | | | | | | | |
| current financial | | | | | | | |
| reporting period, | | | | | | | |
| and the income tax | | | | | | | |
| expense related | | | | | | | |
| thereto | | | | | | | |
| the amounts of net | - | - | - | - | - | - | - |
| cash flows | | | | | | | |
| attributable to the | | | | | | | |
| operating, | | | | | | | |
| investing, and | | | | | | | |
| financing activities | | | | | | | |
| of the discontinuing | | | | | | | |
| operation during the | | | | | | | |
| current financial | | | | | | | |
| reporting period | 10 114 | | | TT 1 1 1 | F : C | T. | |

Annexure 47 - Restated Consolidated Summary Statement of Un-hedged Foreign Currency Exposure

The Year/Year end Foreign Currency Exposure that have not been hedged by a derivative instrument or otherwise are as below:

Un hedged Foreign Currency

(Rs. in Millions)

| Particulars | December 31, 2018 | March 31, 2018 | March 31, 2017 | March 31, 2016 | March 31, 2015 | March 31, 2014 |
|----------------|-------------------|-------------------|-------------------|-------------------|-------------------|-------------------|
| Trade Payables | 316.42 | 757.39 | 1,068.55 | 388.06 | 531.94 | 1,170.45 |

Annexure 48

a) Restated Consolidated Summary Statement of Additional Information Pursuant to the Part II of Schedule III to the Companies Act, 2013

(Rs. in Millions)

Payment to Statutory Auditors

| Particulars | December 31, 2018 | March 31, 2018 | March 31, 2017 | March 31, 2016 | March 31, 2015 | March 31, 2014 |
|-------------------------|-------------------|-------------------|-------------------|-------------------|-------------------|-------------------|
| For Audit | 1.28 | 1.70 | 1.65 | 1.65 | 1.01 | 0,98 |
| For Taxation Matters | 0.18 | 0.24 | 0.25 | 0.25 | 0.28 | 0.20 |
| For Other Services | - | - | - | 0.10 | 0.11 | 0.06 |

Value of Imports on CIF

(Rs. in Millions)

| Particulars | December 31, 2018 | March 31, 2018 | March 31, 2017 | March 31, 2016 | March 31, 2015 | March 31, 2014 |
|---------------|-------------------|-------------------|-------------------|-------------------|-------------------|-------------------|
| Raw Materials | 11.07 | 290.85 | 349.01 | 635.23 | 766.59 | 730.83 |
| Traded Goods | - | - | 786.05 | - | - | - |
| Capital Goods | - | - | - | - | - | - |

Expenditure in Foreign Currency

(Rs. in Millions)

| Particulars | December 31, 2018 | March 31, 2018 | March 31, 2017 | March 31, 2016 | March 31, 2015 | March 31, 2014 |
|-------------|-------------------|-------------------|-------------------|-------------------|-------------------|-------------------|
| Travelling | - | - | - | - | 0.71 | 1.92 |
| Consultancy | - | - | | - | 1.42 | - |
| Others | - | - | 0.24 | 0.47 | 0.46 | - |

b) Summary Statement of CSR Expenditure

(Rs. in Millions)

| Particulars | December 31, 2018 | March 31, 2018 | March 31, 2017 | March 31, 2016 | March 31, 2015 | March 31, 2014 |
|----------------|-------------------|-------------------|-------------------|-------------------|-------------------|-------------------|
| Gross Amount | 6.30 | 6.50 | 7.43 | 6.98 | 8.51 | - |
| Required to be | | | | | | |
| Spent by the | | | | | | |
| Company | | | | | | |
| Amount Spent | 0.19 | 0.19 | 1.42 | 1.39 | - | - |

c) Confirmation of Balances

Up to March 31, 2018, confirmations of balances from the trade receivables are yet to be received in few cases. However in the case of balances under Trade payables, Advances to suppliers & others and advances from customers are subject to confirmations. For the Period ended December 31, 2018, the Company has not sent any letter seeking balance confirmation from the trade receivables, trade payables, advances to suppliers & others and advances from customers.

MANAGEMENT'S DISCUSSION AND ANALYSIS OF FINANCIAL CONDITION AND RESULTS OF OPERATION

You should read the following discussion of our financial condition and results of operations together with our restated consolidated financial statements for the nine months ended December 31, 2018 and Fiscal 2018, 2017, 2016, 2015 and 2014, including the notes thereon and the report thereon, in the chapter titled "Financial Statements" beginning on page 256 of this Red Herring Prospectus. You should also read the chapter titled "Risk Factors" on page 18 of this Red Herring Prospectus, which discusses a number of factors and contingencies that could impact our financial condition and results of operations.

The following discussion relates to our Company, unless otherwise stated and is based on restated consolidated financial statements. These financial statements for the nine month period ended December 31, 2018 and Fiscal 2018 have been prepared in accordance with Indian Accounting Standards, the Companies Act and the SEBI ICDR Regulation; the financial statements for Fiscals 2017 and 2016 have been prepared in accordance with Indian GAAP, adjusted for Ind AS differences and presented in Ind AS, in accordance with the Companies Act and SEBI ICDR Regulation; and restated as described in the report of our Auditors dated March 20, 2019, which is included in this Red Herring Prospectus under "Financial Statements" beginning on page 256 of this Red Herring Prospectus. Our Fiscal ends on March 31 of each year; therefore, all references to a particular fiscal are to the twelve-month period ended March 31 of that year. See also the chapter titled "Presentation of Financial, Industry and Market Data" on page 15 of this Red Herring Prospectus.

This discussion may contain forward-looking statements and reflect our current future plans and expectations. Actual results may differ materially from those anticipated in the forward-looking statements. By their nature, certain market risk disclosures are only estimates and could be materially different from what actually occurs in the future. As a result, actual future gains or losses could materially differ from those that have been estimated. Given these uncertainties, prospective investors are cautioned not to place undue reliance on such forward-looking statements. Factors that could cause or contribute to such differences include, but are not limited to, those discussed in the section titled "Risk Factors" on page 18 and chapter titled "Forward-Looking Statements" and "Our Business" on pages 17 and 180, respectively of this Red Herring Prospectus. In this section "we", "us", "our" refers to our Company.

Business Overview

We are an agri-input Company focused on manufacturing, distribution and retailing of a wide range of crop yield enhancing and protection products. Our product portfolio includes crop protection, crop nutrients, seeds, veterinary feed supplements. Further, in order to secure supply of sulphuric acid, one of our key ingredients, we also ventured into manufacturing of sulphuric acid. We produce sulphuric acid as well as other sulphuric acid based chemicals like LABSA and oleum that have wider applications across industries like agrochemicals, veterinary feed supplements, pharmaceuticals, synthetic detergents etc. Our range of product encompasses products across the agri-value chain viz., from seeds to crop nutrients products to crop protection products and also veterinary feed supplements.

Majority of our sales is from branded products like "FAST" (trademark registered), "MOTOX - 10G" (trademark registered), "SAMRAT ATRAZINE 50% WP" (trademark unregistered) and "MEGA IMIDA" (trademark unregistered) being brands for crop protection; "AJAY (14-35-14)" (trademark registered) and "AJAY (20-20-0)" (trademark registered) being brands for NPK mixture crop nutrient products; "ANNADATA SINGLE SUPER PHOSPHATE" (trademark unregistered) being brand for single super phosphate; "ABHAYA CAL MIX" (trademark registered) being brand for di-calcium phosphate and "APURVA SEEDS" (registered by our Subsidiary) being brand for seeds. For complete details of brands/ trademarks registered by our Company, please refer chapter titled "Government and Other Approvals" on page 449 of this Red Herring Prospectus. To ensure timely supply and availability of our products as well as achieve last mile connectivity with the farmers, we have set-up Company operated depots at 11 locations across India that are established based on the agricultural belts and / or having ease of connectivity with our dealer network. We have also appointed C & F Agents in 4 locations. Our products are distributed from our depots / manufacturing location based warehouses/C & F Agents to a network of approximately 8,000 dealers spread across various states in India. Further, our Company has also set-up a chain of company operated retail outlets known as Kisan Seva Kendras in the East and West Godavari, Vizianagaram, Srikakulam, Visakhapatnam and Krishna districts of Andhra Pradesh; Warangal district of Telangana; and Koppal, Raichur, Bellary and Gadag districts of Karnataka where our primary manufacturing operations are conducted as a channel of direct sales to our end customers.

Our Company is a part of the K.P.R. group based out of East Godavari district of Andhra Pradesh. The group has interests in agri-inputs, chemicals, rice mills and poultries. One of our Promoters, Rajasekhar Reddy Kovvuri along with other partners entered into business of agrochemicals and fertilisers through a partnership firm M/s. Mega Chemicals and Fertilisers on January 17, 2000. Pursuant to a Partnership Deed – Change in Constitution dated March 1, 2003, our Promoters Venkata Mukunda Reddy Karri and Papa Reddy Kovvuri also became partners amongst other partners of M/s. Mega Chemicals and Fertilisers. Post incorporation of our Company in the year 2007, the assets and liabilities of M/s. Mega Chemicals & Fertilisers were transferred to our Company. For further details, see the chapter titled "History and Certain Corporate Matters" on page 214 of this Red Herring Prospectus. Over the years, we have focused on organic growth by investing to increase our production capacities and diversify our product range from being only a crop protection product company to wide product portfolio based agri-input company.

As on March 31, 2019, we have a wide product portfolio across the agri-value chain as noted below –

- Crop Protection Products registrations of 156 formulations from CIB;
- Crop Nutrient Products single super phosphate, 11 grades of NPK mixture fertilizers, micro nutrients and bio products;
- Seeds 83 variety of seeds spanning various field and vegetable crops for which we have received centralised seed license certification for marketing and/or research and trial marketing;
- Veterinary Feed Supplements di-calcium phosphate for animal feed and also for use in pharmaceutical industry; and
- Sulphuric Acid production of sulphuric acid and sulphuric acid based chemicals like LABSA and oleum for variety of industrial applications including agrochemicals, pharmaceuticals, etc.

We operate three manufacturing facilities viz one each at Balabhadrapuram and Biccavolu in East Godavari district of Andhra Pradesh and one in Koppal district, Karnataka and our seed processing unit is located in Warangal district, Telangana which is operated under our wholly-owned subsidiary, Sri Sai Swarupa Seeds Private Limited. We have an installed capacity of 555,000 MTPA of crop nutrient products, 21,560 MTPA of crop protection products, 34,560 MTPA for veterinary feed supplements, 175,800 MTPA for chemicals and the installed capacity of our seed processing unit is 15,000 MTPA. We have also set-up a waste heat recovery plant at our manufacturing facility at Biccavolu, East Godavari as well as Koppal, Karnataka to generate power in order to optimally use the steam produced during the manufacturing of sulphuric acid. The aggregate capacity of our waste heat recovery power plants is 2.5 MW (1.5 MW at Biccavolu, Andhra Pradesh and 1 MW at Koppal, Karnataka) which caters to our captive power requirements at our manufacturing facilities.

We have a quality control laboratory at (i) Biccavolu facility, Andhra Pradesh; (ii)Balabhadrapuram facility, Andhra Pradesh; (iii) Warangal facility, Telangana; and (iv) Koppal facility, Karnataka, which primarily monitors the quality of our major raw materials and finished goods. Further, we have received quality control certifications relating to our products and manufacturing facilities including EMS 14001:2015 certificate for operating as environmental management system for our manufacturing facilities located at Biccavolu and Balabhadrapuram, Andhra Pradesh and Koppal, Karnataka having scope of manufacturing and supply of pesticides, fertilizers, chemicals, API's and animal nutrients; OHSAS 18001:2007 certificate for operating as occupational health and safety management system for Biccavolu facility and Balabhadrapuram facility, Andhra Pradesh and Koppal facility, Karnataka having scope of manufacturing and supply of pesticides, fertilizers, chemicals, API's and animal nutrients; ISO 9001:2015 certificate for operating as quality management system for manufacturing facilities at Balabhadrapuram and Bicaavolu, Andhra Pradesh having scope of manufacturing & supply of pesticides, fertilizers, chemicals, bulk drugs and animal nutrients; license as per IS 5470:2002 for the product dicalcium phosphate animal feed grade for manufacturing facility at Biccavolu, Andhra Pradesh and license as per IS 1664:2002 for the product mineral mixture supplementing cattle feed type 1 and 2 for manufacturing facility at Biccavolu, Andhra Pradesh. For further details please refer to our chaptertitled "Key Regulations and Policies" appearing on page 201 of this Red Herring Prospectus.

As on March 31, 2019, we had a total workforce of 1,332 (including 130 contract labourers).

The table below provides information regarding total revenue from operations (net of excise duty) on consolidated basis, including subsidy from the government relating to various business verticals for the last three Fiscals:

(Unless stated otherwise, ₹ in million)

| Segments | F | iscal 2016 | Fi | iscal 2017 | Fiscal 2018 | | |
|--------------|----------|------------------|----------|-----------------|-------------|-----------------|--|
| | Net | Net % of revenue | | % of revenue | Net Sales | % of revenue | |
| | Sales | from operations | | from operations | | from operations | |
| Fertilisers* | 4,075.05 | 70.25 | 4,102.28 | 70.28 | 3,551.57 | 59.21 | |
| Chemicals | 450.97 | 7.77 | 445.55 | 7.63 | 618.42 | 10.31 | |
| Pesticides | 1003.18 | 17.29 | 1,017.01 | 17.42 | 1,550.16 | 25.84 | |
| Seeds | 271.66 | 4.68 | 272.54 | 4.67 | 277.98 | 4.63 | |
| Total | 5,800.87 | 100.00 | 5,837.38 | 100.00 | 5,998.13 | 100.00 | |

^{*}including veterinary feed supplements and trading in fertilisers

OUR STRENGTHS

We believe that the following are our key competitive strengths:

1. Wide agri-input product portfolio with presence across the agri-value chain enabling diversification of revenue risk

Over the years, we have grown significantly on account of diversification of our product range from being only a crop protection product company in the year 2007 to a wide agri-input product portfolio company. Our range of product encompasses products across the agri-value chain viz., from seeds to crop nutrients products to crop protection products and also veterinary feeds supplements. Today, we have a diversified portfolio including (i) registrations of 156 formulations in the crop protection products from CIB; (ii) Single super phosphate fertilizer, 11 grades of NPK mixture fertilizers, micro nutrients and bio products under crop nutrient products; (iii) 83 variety of seeds; (iv) Di-calcium phosphate which is used for veterinary feed supplements and also for use in the pharmaceuticals industry; and (v) sulphuric acid and sulphuric acid based chemicals like DMS, LABSA and oleum for variety of industrial applications including agrochemicals, pharmaceuticals, etc.

Further, we believe our continued engagement with the dealers and wide reach to the farmers has helped us to understand the specific product requirements of end customers thereby enabling us to identify new product opportunities from time to time. This along with our objective of being present across the agri-value chain and meet the growing needs of farmers has enabled us to widen our product portfolio which has also helped us to derisk our revenues.

2. Strong and growing distribution network

In order to ensure timely supply and availability of our products as well as achieve last mile connectivity with the farmers, we have set-up company operated depots at 11 locations and also have C & F Agents at 4 locations across India that are established based on the location of the agricultural belts and / or for having ease of connectivity with our dealer network. Our products are distributed from our depots and manufacturing location based warehouses to a network of approximately 8,000 dealers/distributers spread across various states in India. Further, as on March 31, 2019, our Company has also set-up a chain of 126 Company operated retail outlets known as Kisan Seva Kendras in the East and West Godavari districts; Srikakulam, Vizianagaram, Visakhapatnam and Krishna district of Andhra Pradesh; Warangal district of Telangana as well as Koppal, Raichur, Bellary and Gadag districts of Karnataka, where our primary manufacturing operations are conducted as a channel of direct sales to our end customers, which also enables us to showcase our variety of products. We believe, our growing distribution network facilitates efficient sales and brand visibility of our products in the markets where we operate.

We have a strong marketing team of 142 people as on March 31, 2019, who are in touch with our dealer network on a regular basis to understand demand patterns and also offer them various incentive structures, payment patterns, etc in order to push our product sales. Further, our sales personnel visit various villages on periodic basis to conduct camps to educate farmers and dealers on the various products of our Company, application procedures and the related benefits. In order to provide support services to our end customers and dealers, we have also set-up a dedicated toll-free helpline for delivering product information, technical details, etc. This has helped us to reach and establish connectivity with our end customers. Further, we believe our

strong relationship with our dealers and our chain of company operated stores has enabled us to introduce new products in our existing markets within a short time frame.

3. Material sourcing capabilities

We believe that the availability of multiple raw material providers across various jurisdictions for our varied range of products helps us in not being dependent on a single or limited number of suppliers. We source our technicals, chemicals, urea, DAP, MOP and other generic active ingredients in their finished form from third party manufacturers, domestically as well as internationally depending on the availability and pricing dynamics. We continue to develop and maintain our relationship with the third party suppliers to ensure timely delivery of raw materials.

Further, our Company is registered with Department of Fertilisers as a certified importer of P&K fertilisers, which we import and process into various grades of NPK mixtures and then subsequently sell them under our brand. Further, our Company is also licensed to import some technical products which are primary raw materials for some of our crop protection products. We do not have to depend on third party for sourcing these materials. Our ability to directly source raw materials enables us to plan our production and allocate resources effectively.

4. Certified manufacturing facilities

Our Company operates three manufacturing facilities viz one each at Balabhadrapuram and Biccavolu in East Godavari district of Andhra Pradesh and one in Koppal district, Karnataka and our seed processing unit is located in Warangal district, Telangana which is operated under our wholly-owned subsidiary Sri Sai Swarupa Seeds Private Limited. We have an installed capacity of 555,000 MTPA of crop nutrient products, 21,560 MTPA of crop protection products, 34,560 MTPA for veterinary feed supplements, 175,800 MTPA for chemicals and the install capacities of our seed processing unit is 15,000 MTPA. Our combined installed capacities for production of sulphuric acid is 420 TPD used for both captive consumption as well as external sales. We have also set-up a waste heat recovery plant at our manufacturing facility at Biccavolu, East Godavari as well as Koppal, Karnataka to generate power in order to optimally use the steam produced during the manufacturing of sulphuric acid. The aggregate capacities of our waste heat recovery power plants is 2.5 MW (1.5 MW at Biccavolu, Andhra Pradesh and 1 MW at Koppal, Karnataka) which caters to our captive power requirements at our manufacturing facilities.

We have a quality control laboratory at (i) Biccavolu facility, Andhra Pradesh, (ii)_Balabhadrapuram facility, Andhra Pradesh; (iii) Warangal facility, Telangana; and (iv) Koppal facility, Karnataka, which primarily monitors the quality of our major raw materials. Further, we have received quality control certifications relating to our products and manufacturing facilities including EMS 14001:2015 certificate for operating as environmental management system for our manufacturing facilities located at Biccavolu, Balabhadrapuram and Koppal having scope of manufacturing and supply of pesticides, fertilizers, chemicals, API's and animal nutrients; OHSAS 18001:2007 certificate for operating as occupational health and safety management system for our manufacturing facilities located at Balabhadrapuram and Koppal having scope of manufacturing and supply of pesticides, fertilizers, chemicals, API's and animal nutrients; ISO 9001:2015 certificate for operating as quality management system for our manufacturing facilities located at Biccavolu and Balabhadrapuram having scope of manufacturing and supply of pesticides, fertilizers, chemicals, bulk drugs and animal nutrients; license as per IS 5470:2002 for the product di-calcium phosphate animal feed grade for our Biccavolu facility and license as per IS 1664:2002 for the product mineral mixture supplementing cattle feed type 1 and 2 for our manufacturing facility located at Biccavolu. For further details please refer to our chaptertitled "Government and Other Approvals" appearing on page 449 of this Red Herring Prospectus.

5. Experienced Promoters and management team

Our Promoters have played a key role in developing our business and we benefit from their significant experience in the agri-input industry. Our individual promoters traditionally were into the business of rice mills and poultry farming. For details in relation to our Promoters and the experience of our Key Managerial Personnel, see "Our Promoters, Promoter Group and Group Entities" and "Our Management" on pages 237 and 222 respectively of this Red Herring Prospectus. We believe that the domain knowledge and experience of our Promoters and our management team provides us with an advantage as we seek to grow in our existing markets and enter new geographies. We believe that our management team's industry experience, knowledge and relationships with suppliers and customers have led to growth in the past. Our management's ability to

identify new avenues of growth and implement our business strategies in efficient manner has being one of the important factors towards our Company's growth.

Business Strategy

1. Enhance product offering

We will continue to identify related product opportunities based on market trends and intelligence, feedback from our dealer network and identify opportunities in the off-patent chemistry products.

2. Geographical expansion

Currently, our products are marketed in Andhra Pradesh, Telangana, Maharashtra, Odisha, Rajasthan, Bihar, Tamil Nadu, Kerala, Karnataka, Punjab, Haryana, Jharkhand and Madhya Pradesh. We intend to expand our reach in these states by appointing more dealers. We also intend to market our products in other parts of India, namely, Uttar Pradesh, Himachal Pradesh, Chhattisgarh and West Bengal thereby increasing our footprint.

3. Increase our market penetration

To further strengthen our timely supply and availability of our products as well as achieve last mile connectivity with the farmers around our manufacturing facilities, our Company has set up Kisan Seva Kendras – Company Operated retail stores. Currently, our Company has these stores in and around the districts of Andhra Pradesh including Srikakulam, Vizianagaram, Vishakhapatnam, East and West Godavari and Krishna; in Karnataka around Koppal, Gadag, Bellary and Raichur districts and in Warangal district of Telangana which are closer to our manufacturing units. Further, to deepen our connectivity as well as expand our reach, our Company will explore the possibility to increase the dealer network across various states in India.

Significant factors affecting results of our operations

Our business, results of operations and financial condition are affected by a number of factors, including:

- Our ability to maintain our market position:
- Significant change in the Government's economic liberalization and deregulation policies;
- Seasonal and cyclical nature of the agricultural industry and unfavourable climatic conditions;
- Introduction of alternative crop protection measures such as biotechnology products, pest resistant seeds or genetically modified crops
- Fluctuation of price of our raw materials and our reliance on third party suppliers for our raw materials; and on the demand for our products;
- The impact of climate change and other environmental factors;
- Occurrence of a natural disaster like floods etc.;
- Changes in the legal, regulatory and political environment in India;
- Our inability to implement our expansion plans in a timely and effective manner due to factors beyond our control; and
- Our ability to successfully implement our strategy.

Components of our Revenue and Expenses

The following table sets forth certain information with respect to our revenues, expenses and profits, also expressed as a percentage of our total revenue, for the nine months ended December 31, 2018 and Fiscals 2018, 2017 and 2016 as derived from our restated consolidated financial statements:

| | | ended De | e period cember 31 018 | Fisc | Fiscal 2018 | | scal 2017 | Fiscal 2016 | |
|---------|-------|----------|------------------------------|-----------------|--------------------------|-----------------|--------------------|-----------------|--------------------|
| Particu | ılars | | | ₹ in million | % of total revenue | ₹ in million | % of total revenue | ₹ in million | % of total revenue |
| Revenue | from | 4,825.32 | 99.85 | 5,998.13 | 99.83 | 5,837.3 | 98.82 | 5,800.87 | 99.77 |

| as restated | 275.90 | 5.71 | 296.52 | 4.94 | 227.41 | 3.85 | 243.07 | 4.18 |
|---|----------|--------------|----------|--------|---------|----------|----------|------------------|
| period/ year | 275 00 | <i>E F</i> 1 | 207.52 | 4.04 | 227 41 | 2.05 | 242.05 | 4 10 |
| Profit / (loss) for the | | | | | | | | |
| (credit) Restated | 3.54 | 0.07 | 39.18 | 0.65 | (10.68) | (0.18) | 23.59 | 0.41 |
| tax charge / | · | | 20.10 | 6 | (40.50) | (0.10) | 20.70 | |
| - Deferred | | • | · | | | | | |
| entitlement | (25.27) | (0.52) | (34.82) | (0.58) | - | | _ | |
| - MAT credit | | | | | | <u> </u> | | |
| - Current tax | 102.29 | 2.12 | 77.45 | 1.29 | 59.25 | 1.00 | 96.18 | 1.65 |
| expenses | | | | | | | | |
| Less : Tax | 330.47 | 7.50 | 310.34 | 0.50 | 413.70 | 7.0/ | 302.04 | U.4 1 |
| restated | 356.47 | 7.38 | 378.34 | 6.30 | 275.98 | 4.67 | 362.84 | 6.24 |
| Profit before tax as | | | | | | | | |
| Expenses | 4,476.29 | 92.62 | 5,629.88 | 93.70 | 2 | 95.33 | 5,451.26 | 93.76 |
| Total | | | | | 5,631.0 | | | |
| expenses | 379.26 | 7.85 | 476.29 | 7.93 | 524.59 | 8.88 | 590.46 | 10.16 |
| Other | 150.01 | 3.12 | 207.71 | 5.40 | 170.75 | 3.31 | 113.77 | 3.02 |
| Depreciation and amortization | 150.81 | 3.12 | 207.71 | 3.46 | 198.95 | 3.37 | 175.49 | 3.02 |
| Finance costs | 367.47 | 7.60 | 466.93 | 7.77 | 550.05 | 9.31 | 508.73 | 8.75 |
| benefits expense | 234.09 | 4.84 | 322.29 | 5.36 | 337.02 | 5.71 | 290.15 | 4.99 |
| trade Employee | 37.34 | 0.77 | 21.05 | 0.35 | 85.16 | 1.44 | (140.57) | (2.42) |
| finished goods, Work- in-progress and stock in | | | | | | | | |
| Changes in inventories of | | | | | | | | |
| stock - in - trade | 35.98 | 0.74 | 71.19 | 1.18 | 971.79 | 16.45 | 234.12 | 4.03 |
| consumed Purchases of | 3,271.33 | 67.69 | 4,064.42 | 67.65 | 7 | 50.17 | 3,792.90 | 65.24 |
| Cost of materials | | | | | 2,963.4 | | | |
| Revenue | 4,832.76 | 100 | 6,008.22 | 100 | 0 | 100 | 5,814.10 | 100 |
| Total | | | | | 5,907.0 | | | |
| Other income | 7.44 | 0.15 | 10.10 | 0.17 | 69.62 | 1.18 | 13.23 | 0.23 |
| operations | | | | | 8 | | | |

Principal components of statements of profit and loss

Revenue

Revenue – Total revenue consists of revenue from operations and other income.

Revenue from Operations – Revenue from operations comprises of revenues from the sale of manufactured products as well as traded products and subsidy from government.

Sale of products primarily includes revenue from sale of pesticides which are mainly crop protection products, sale of crop nutrients products, sale of chemical products which majorly includes sale of DCP and sulphuric acid

as well as sulphuric acid based products like LABSA and Oleum, and sale of hybrid seeds. Traded goods primarily comprises of revenues from the sale of imported fertilisers.

Our revenues from the sales of manufactured goods and traded goods were as follows:

| | For the period ended December 31 2018 | | Fisc | Fiscal 2018 | | Fiscal 2017 | | Fiscal 2016 | |
|------------------------------------|---------------------------------------|------------------------------|-----------------|--------------------------|-----------------|--------------------|-----------------|--------------------|--|
| Particulars | ₹ in million | % of total revenu e | ₹ in million | % of total revenue | ₹ in million | % of total revenue | ₹ in million | % of total revenue | |
| Revenue from operations | | | | | | | | | |
| Revenue from products manufactured | 4,762.24 | 98.54 | 5,867.90 | 97.66 | 4,749.7 3 | 80.41 | 5,599.01 | 96.30 | |
| Revenue from products | , | | , | | 1,087.6 | | , | | |
| Other income | 63.07 | 0.15 | 130.23 | 2.17 0.17 | 69.62 | 18.41 | 201.86 | 3.47 0.23 | |
| Total Revenue | 4,832.76 | 100 | 6,008.22 | 100 | 5,907.0 0 | 100 | 5,814.10 | 100 | |

Other Income – Other income primarily includes interest income, profit on sale of vehicles, gain on foreign currency transactions, rent received, scrap sales, insurance claimed.

Expenses

| | For the period ended December 31, 2018 | | Fiscal | Fiscal 2018 | | Fiscal 2017 | | Fiscal 2016 | |
|---|--|--------------------------|-----------------|------------------------------|-----------------|--------------------------|-----------------|--------------------------|--|
| Particulars | ₹ in million | % of total revenue | ₹ in million | % of total revenu e | ₹ in million | % of total revenue | ₹ in million | % of total revenue | |
| Cost of materials consumed | 3,271.33 | 67.69 | 4,064.42 | 67.65 | 2,963.47 | 50.17 | 3,792.90 | 65.24 | |
| Purchase of stock - in – trade | 35.98 | 0.74 | 71.19 | 1.18 | 971.79 | 16.45 | 234.12 | 4.03 | |
| Changes in inventories of finished goods, Work-in-progress and stock in trade | 37.34 | 0.77 | 21.05 | 0.35 | 85.16 | 1.44 | (140.57) | (2.42) | |
| Employee benefits expense | 234.09 | 4.84 | 322.29 | 5.36 | 337.02 | 5.71 | 290.15 | 4.99 | |
| Finance costs | 367.47 | 7.60 | 466.93 | 7.77 | 550.05 | 9.31 | 508.73 | 8.75 | |
| Depreciation and Amortization | 150.81 | 3.12 | 207.71 | 3.46 | 198.95 | 3.37 | 175.49 | 3.02 | |
| Other expenses | 379.26 | 7.85 | 476.29 | 7.93 | 524.59 | 8.88 | 590.46 | 10.16 | |
| Total Expenses | 4,476.29 | 92.62 | 5,629.88 | 93.70 | 5,631.02 | 95.33 | 5,451.26 | 93.76 | |

Our total expenses consists of cost of materials consumed, purchase of stock in trade, changes in inventories of finished goods, work-in-progress and stock in trade, employee benefit expenses, finance cost, depreciation and amortization expenses and other expenses.

Cost of materials consumed – Cost of materials consumed comprises cost incurred towards the purchase of raw materials used for manufacturing of our products. The primary raw materials which are used for manufacturing

of our products include rock phosphate, pesticide technicals, diammonium phosphate, MOP, sulphur, packing material, urea, dolomite/ filling material, sulphur.

Purchase of stock in trade – Purchase of stock in trade primarily comprises of expenses towards purchase of imported fertilisers and seeds, purchase of animal health care products.

Changes in inventories of finished goods, work-in-progress and stock in trade -We include net of our closing and opening stocks of finished goods, work in progress and stock-in-trade as an expense.

Employee benefit expense – Employee benefit expense primarily includes expenses towards salaries and wages, director remuneration, contributions to provident and other funds, gratuity, leave encashment, bonus and staff welfare expenses.

Finance Cost – Finance cost primarily consists of interest on short-term and long-term loans from banks and other finance charges.

Depreciation and amortization expenses – Depreciation and amortization expenses primarily consist of depreciation of tangible and intangible fixed assets.

Other expenses – Other expenses primarily include costs incurred towards power and fuel, outward freight, other manufacturing expenses, repairs and maintenance, rent, conveyance and travelling expenses and other administrative expenses.

Tax Expense

| Particulars | ended D | he period ecember 31, 2018 | Fisca | al 2018 | Fiscal 2017 | | Fiscal 2016 | | |
|--|---------------------|----------------------------------|-----------------|--------------------|-----------------|--------------------------|-----------------|--------------------|--|
| raruculars | ₹ in millio n | % of total revenue | ₹ in million | % of total revenue | ₹ in million | % of total revenue | ₹ in million | % of total revenue | |
| - Current tax | 102.29 | 2.12 | 77.45 | 1.29 | 59.25 | 1.00 | 96.18 | 1.65 | |
| - MAT credit entitlement | (25.27) | (0.52) | (34.82) | (0.58) | - | | - | - | |
| - Deferred tax charge / (credit) | 3.54 | 0.07 | 39.18 | 0.65 | (10.68) | (0.18) | 23.59 | 0.41 | |
| Tax expenses | 80.56 | 1.67 | 81.81 | 1.36 | 48.57 | 0.82 | 119.77 | 2.06 | |

Current tax expense – Our current income tax expenses are calculated in accordance with tax regulations relevant to our business.

MAT credit entitlement—Minimum Alternate Tax ("MAT") under the provisions of the Income-tax Act, 1961 is recognized as current tax in the statement of profit and loss. The credit available under the Income Tax Act, 1961 in respect of MAT paid is recognized as an asset only when and to the extent there is convincing evidence that we will pay normal income tax during the period for which the MAT credit can be carried forward for set-off against the normal tax liability. MAT credit recognized as an asset is reviewed at each balance sheet date and written down to the extent the aforesaid convincing evidence no longer exists.

Deferred tax charge/ (credit) - Our deferred tax expense and benefit reflects the tax effects of timing differences between accounting and taxable income for the period.

Profit/ (loss) for the period as restated

| Particulars | For the period ended December 31, 2018 | | Fiscal 2018 | | Fiscal 2017 | | Fiscal 2016 | |
|-------------|--|---------------|-----------------|---------------|-----------------|--------------------|-----------------|---------------|
| | ₹ in million | % of total | ₹ in million | % of total | ₹ in million | % of total revenue | ₹ in million | % of total |

| | | revenue | 1 | revenue | | | | revenue |
|---|--------|---------|--------|---------|--------|------|--------|---------|
| Restated profit / (loss) for the period/ year as restated | 275.90 | 5.71 | 296.52 | 4.94 | 227.41 | 3.85 | 243.07 | 4.18 |

Profit/ (loss) for the period, as restated represent summation of profit/ (loss) after tax.

Our Results of Operations

For the nine months period ended December 31, 2018

Our total revenue for the period ended December 31, 2018 was ₹ 4,832.76 million, of which revenue from operations was ₹ 4,825.32 million and other income of ₹ 7.44 million.

Revenue from Operations

Our revenue from operations comprises of sale of manufactured products of ₹ 4,762.24 million and revenue from traded products of ₹ 63.07 million. Revenue from operations represents 99.85% of our total revenue.

Other Income

Our other income for the period ended December 31, 2018 was 7.44 million which comprises of interest income of ₹ 5.88 million, rent received of ₹ 0.21 million, profit on sale of vehicles of ₹ 1.18 million and income from scrap sales of ₹ 0.10 million. Other income represents 0.15% of our total revenue.

Expenses

Cost of material consumed

Our cost of material consumed was ₹ 3,271.33 million for the period ended December 31, 2018, primarily comprises of purchase of raw materials, viz., rock phosphate, sulphur, pesticide technicals, emulsifiers, solvents and other raw material including mineral mixtures and Linyl Alkali Benzene (LABSA). Cost of material consumed represents 67.69% of our total revenue.

Purchase of stock-in-trade

Purchase of stock in trade amounted to ₹ 35.98 million for the period ended December 31, 2018, which primarily comprise of purchase of diammonium phosphate and fertilizers. Purchase of stock in trade represents 0.74% of our total revenue.

Changes in inventories of finished goods, work-in-progress and stock-in-trade

The changes in inventories of finished goods, work-in-progress and stock-in-trade was ₹ 37.34 million for the period ended December 31, 2018, primarily on account of decrease in inventory of WIP, stock-in-trade and finished goods.

Employee benefits expenses

Our employee benefit expenses amounted to $\stackrel{?}{\underset{?}{?}}$ 234.09 million for the period ended December 31, 2018, which includes salary and wages of $\stackrel{?}{\underset{?}{?}}$ 193.36 million, contribution to provident fund of $\stackrel{?}{\underset{?}{?}}$ 9.06 million, directors remuneration of $\stackrel{?}{\underset{?}{?}}$ 13.65 million, bonus of $\stackrel{?}{\underset{?}{?}}$ 6.66 million, staff welfare expenses of $\stackrel{?}{\underset{?}{?}}$ 4.12 million, leave encashment of $\stackrel{?}{\underset{?}{?}}$ 5.46 million and gratuity expense of $\stackrel{?}{\underset{?}{?}}$ 1.79 million. Further, the employee benefit expenses represent 4.84% of our total revenue.

Finance costs

Our finance costs was ₹ 367.47 million for the period ended December 31, 2018 primarily includes interest on working capital, interest on term loans and other borrowing costs. Finance cost represents 7.60% of our total revenue.

Depreciation and Amortisation

The depreciation and amortisation expenses were ₹ 150.81 million for the period ended December 31, 2018. The depreciation and amortisation expenses represent 3.12% of our total revenue.

Other expenses

Our other expenses was ₹ 379.26 million for the period ended December 31, 2018, which primarily comprises of power and fuel expenses, other manufacturing expenses, repairs and maintenance, outward freight, rent, conveyance and travelling expenses and other administrative expenses. Our other expenses represent 7.85% of our total revenue.

Tax expense

Our tax expense was ₹80.56 million after considering deferred tax credit of ₹ (25.27) million for the period ended December 31, 2018. Our tax expense represents 1.67% of our total revenue.

Profit/(loss) for the period, as restated

Our profits after tax as restated for the period ended December 31, 2018 was ₹ 275.90 million which represents 5.71% of our total revenue.

Fiscal 2018 compared to Fiscal 2017

Total revenue

Our total revenue has increased from ₹ 5,907.00 million for the Fiscal 2017 to ₹ 6,008.22 million for the Fiscal 2018. This was primarily on account of increase in revenue from sale of manufactured products.

Revenue from operations

Our revenue from operations comprises of revenue from manufactured products and revenue from products traded amounting to ₹4,749.73 & ₹1087.65 million for Fiscal 2017 and ₹ 5,867.90 million & ₹ 130.23 million for Fiscal 2018, respectively. The increase in revenue from manufacturing and is attributable to increase in volumes of sale as well as increase in the average rates of sale for Fiscal 2018 as compared to Fiscal 2017 for manufactured products i.e., NPK fertilisers (crop nutrient), pesticides (agrochemicals) and di-calcium phosphate – animal feed grade.

Other income

Our other income has decreased by 85.49% from ₹ 69.62 million for the Fiscal 2017 to ₹ 10.10 million for the Fiscal 2018, primarily on account of reduced foreign exchange gains in Fiscal 2018. For Fiscal 2017, foreign exchange gains stood at ₹56.76 million in Fiscal 2017 as compared to ₹1.04 million in Fiscal 2018.

Total Expenses

Our total expenses have marginally decreased by 0.02% from ₹ 5,631.02 million for the Fiscal 2017 to ₹ 5,629.88 million for the Fiscal 2018. This was mainly due to increase in cost of materials consumed and depreciation and amortization expenses which were adjusted against a fall in employee benefit expenses, finance costs, other expenses and purchase of stock-in-trade.

Cost of material consumed

Our cost of material consumed has increased by 37.15% from ₹ 2,963.47 million for the Fiscal 2017 to ₹ 4,064.42 million for the Fiscal 2018, which is in line with the increase in sales from manufactured products.

Purchase of stock-in-trade

The purchase of traded goods has decreased by 92.67% from ₹971.79 million in Fiscal 2017 to ₹71.19 million in Fiscal 2018. The increase in purchase of traded goods was mainly on account of increased purchase of imported DAP in the Fiscal 2017.

Changes in inventories of finished goods, work-in-progress and stock-in-trade

In Fiscal 2017, the changes in inventories of finished goods, work-in-progress and stock-in-trade stood at ₹ 85.16 million as compared to ₹ 21.05 million in Fiscal 2018. Our finished goods inventories have increased by ₹ 15.44 million in Fiscal 2018 primarily on account of growth in demand of NPK fertilisers (crop nutrient), pesticides (agrochemicals) and di-calcium phosphate (DCP) – animal feed grade. Further, our stock-in-trade inventories have decreased by ₹ 36.58 million in Fiscal 2018 primarily on account of decreased purchase of imported DAP in the Fiscal 2018.

Employee benefits expenses

Our employee benefit expenses have decreased by 4.37% from ₹ 337.02 million for the Fiscal 2017 to ₹ 322.29 million for the Fiscal 2018, on account of decrease in number of employees. Further, the employee benefit expenses as a percentage of total revenue has decreased from 5.71% in Fiscal 2017 to 5.36% in Fiscal 2018.

Finance cost

Our finance cost has decreased by 15.11% from ₹ 550.05 million for the Fiscal 2017 to ₹ 466.93 million for the Fiscal 2018, mainly due to decrease in interest on term loans and interest on working capital loans. Further, the finance cost as a percentage of total revenue has decreased from 9.31% in Fiscal 2017 to 7.77% in Fiscal 2018.

Depreciation and amortisation expenses

The depreciation and amortisation expenses have increased by 4.40% from ₹ 198.95 million for the Fiscal 2017 to ₹ 207.71 million for the Fiscal 2018, mainly due to additional depreciation on account of additions to fixed assets.

Other expenses

Our other expenses decreased by 9.21% from ₹ 524.59 million in Fiscal 2017 to ₹ 476.29 million in Fiscal 2018, primarily due to decrease in power and fuel from ₹ 89.68 million in Fiscal 2017 to ₹ 86.01 million in Fiscal 2018, decrease in repairs and maintenance of machinery from₹ 35.75 million in Fiscal 2017 to ₹ 27.57 million in Fiscal 2018, decrease in freight and forwarding from ₹ 102.10 million in Fiscal 2017 to ₹ 95.81 million in Fiscal 2018, decrease in sales promotion expenses from ₹ 13.44 million in Fiscal 2017 to ₹ 7.11 million in Fiscal 2018, decrease in travelling and conveyance expenses from ₹ 45.18 million in Fiscal 2017 to ₹ 41.66 million in Fiscal 2018, decrease in rates and taxes from ₹ 16.32 million in Fiscal 2017 to ₹8.46 million in Fiscal 2017 to ₹8.46 million in Fiscal 2018 . Our other expenses as a percentage of total revenue have marginally decreased from 8.88% in Fiscal 2017 to 7.93% in Fiscal 2018.

Profit before tax, as restated

Our profit before tax, as restated increased by 37.09% from ₹ 275.98 million in Fiscal 2017 to ₹378.34 million in Fiscal 2018 on account of increase in revenue from operations, decrease in purchase of stock in trade, fall in finance cost, fall in other expenses, as described above. As a percentage of total revenue, our profit before tax, as restated has increased from 4.67% in Fiscal 2017 to 6.30% in Fiscal 2018.

Tax expense

Our tax expense has increased by 68.44% from ₹ 48.57 million in Fiscal 2017 to ₹ 81.81 million in Fiscal 2018 primarily on account of higher profits and higher deferred tax in Fiscal 2018 as compared to Fiscal 2017.

Profit/ (loss) for the period, as restated

Our profits, as restated have increased by 30.39% from ₹ 227.41 million in Fiscal 2017 to ₹ 296.52 million in Fiscal 2018 on account of increase in revenue from operations by ₹160.75 million, decrease in purchase of stock in trade by ₹900.60 million, fall in finance cost by ₹ 83.12 million, fall in other expenses by ₹ 48.30 million, as mentioned above. Further, profit for the period as a percentage of total revenue has increased from 3.85% in Fiscal 2017 to 4.94% in Fiscal 2018.

Fiscal 2017 compared to Fiscal 2016

Total revenue

Our total revenue has marginally increased from ₹ 5,814.10 million for the Fiscal 2016 to ₹ 5,907.00 million for the Fiscal 2017. This was primarily on account of increase in sale of traded products and foreign exchange gain.

Revenue from operations

Our revenue from operations comprises of revenue from manufactured products and revenue from products traded amounting to ₹ 4,749.73 million & ₹ 1,087.65 million and ₹5,599.01 & ₹201.86 million for Fiscal 2017 and Fiscal 2016 respectively. The reduction in revenue from manufacturing is primarily on account fall in sale of SSP & NPK fertilisers. However, the overall increase in revenue from operations is attributable to increase in sale of traded products.

Other income

Our other income has increased by 426.23% from ₹ 13.23 million for the Fiscal 2016 to ₹ 69.62 million for the Fiscal 2017, primarily on account of foreign exchange gains pertaining to trading of imported products.

Total Expenses

Our total expenses have increased by 3.30% from ₹ 5,451.26 million for the Fiscal 2016 to ₹ 5,631.02 million for the Fiscal 2017. This was mainly due to increase in purchase of stock-in-trade, finance costs and depreciation.

Cost of material consumed

Our cost of material consumed has decreased by 21.87% from ₹ 3,792.90 million for the Fiscal 2016 to ₹ 2,963.47 million for the Fiscal 2017, primarily on account of reduction in revenue from manufactured products.

Purchase of stock-in-trade

The purchase of traded goods has increased by 315.08% from ₹ 234.12 million in Fiscal 2016 to ₹ 971.79 million in Fiscal 2017. The increase in purchase of traded goods was mainly on account of increased purchase of imported DAP.

Changes in inventories of finished goods, work-in-progress and stock-in-trade

In Fiscal 2017, the changes in inventories of finished goods, work-in-progress and stock-in-trade stood at ₹ 85.16 million as compared to ₹ (140.57) million in Fiscal 2016. Our finished goods inventories have decreased by ₹ 99.29 million in Fiscal 2017 primarily on account of decline in demand for NPK & SSP fertilisers (crop nutrients). Further, our stock-in-trade inventories have increased by ₹ 14.37 million in Fiscal 2017 primarily on account of increased stock of imported DAP (crop nutrient).

Employee benefits expenses

Our employee benefit expenses have increased by 16.15% from ₹ 290.15 million for the Fiscal 2016 to ₹ 337.02 million for the Fiscal 2017, on account of increments to the employees. Further, the employee benefit expenses as a percentage of total revenue has increased from 4.99% in Fiscal 2016 to 5.71% in Fiscal 2017.

Finance cost

Our finance cost has increased by 8.12% from ₹ 508.73 million for the Fiscal 2016 to ₹ 550.05 million for the Fiscal 2017, primarily on account of maximum utilisation of working capital limits in FY 2017 leading in an increase in interest on working capital loans. Further, the finance cost as a percentage of total revenue has increased from 8.75% in Fiscal 2016 to 9.31% in Fiscal 2017.

Depreciation and amortisation expenses

The depreciation and amortisation expenses have increased by 13.37% from ₹ 175.49 million for the Fiscal 2016 to ₹ 198.95 million for the Fiscal 2017, mainly due to additions in fixed assets.

Other expenses

Our other expenses decreased by 11.16% from ₹ 590.46 million in Fiscal 2016 to ₹ 524.59 million in Fiscal 2017, primarily due to decrease in expenses on power and fuel from ₹122.35 million in Fiscal 2016 to ₹89.68 million in Fiscal 2017 in line with reduction in manufacture of NPK & SSP fertilisers (crop nutrient). Further, there is a foreign exchange gain of ₹56.76 million in Fiscal 2017 which is reflected in other income as against a foreign exchange loss of ₹27.39 million in Fiscal 2016 resulting in lower expenses in Fiscal 2017. Our other expenses as a percentage of total revenue have decreased from 10.16% in Fiscal 2016 to 8.88% in Fiscal 2017.

Profit before tax, as restated

Our profit before exceptional items and tax, as restated decreased by 23.94% from ₹ 362.84 million in Fiscal 2016 to ₹ 275.98 million in Fiscal 2017 primarily on account of increases in cost of materials consumed, employee benefit expenses and finance costs as mentioned above. As a percentage of total revenue, our profit before tax, as restated has decreased from 6.24% in Fiscal 2016 to 4.67% in Fiscal 2017.

Tax expense

Our tax expense has decreased by 59.45% from ₹ 119.77 million in Fiscal 2016 to ₹ 48.57 million in Fiscal 2017 primarily on account of reduced profits leading to a lower tax expense.

Profit/ (loss) for the period, as restated

Our profits, as restated have decreased by 6.44% from ₹ 243.07 million in Fiscal 2016 to ₹ 227.41 million in Fiscal 2017 due to increase in purchase of stock-in-trade by ₹737.67 million, fall in stock of finished goods by ₹ 99.29 million, increase in employee benefit expenses by ₹ 46.87 million, increase in depreciation by ₹ 23.46 million and increase in interest on working capital by ₹62.93 million as mentioned above. Further, profit for the period as a percentage of total revenue has decreased from 4.18% in Fiscal 2016 to 3.85% in Fiscal 2017.

Financial Condition

Assets & Liabilities

The following sets certain components of our assets and liabilities as on the dates specified:

(in ₹ million)

| | For the period | | For Fiscal | |
|----------------------------|-------------------------|-----------|------------|--------|
| Particulars | ended December 31, 2018 | 2018 2017 | | 2016 |
| Non - Current Liabilities | | | | |
| Financial liabilities – | | | | |
| Borrowings | 618.35 | 803.81 | 520.72 | 672.05 |
| Provisions | 16.75 | 14.62 | 13.86 | 11.76 |
| Current Liabilities | | | | |
| Other Current Liabilities | 408.82 | 479.35 | 371.34 | 596.21 |
| Provisions | 232.06 | 143.43 | 103.02 | 166.35 |

| Financial Assets – Loans | 129.89 | 127.36 | 112.19 | 72.45 | |
|--------------------------|----------|----------|----------|----------|--|
| | | | | | |
| Current Assets | | | | | |
| Inventories | 2,905.26 | 2,927.96 | 3,237.92 | 2,634.43 | |
| Loans | 119.92 | 105.97 | 78.07 | 256.19 | |

Discussion on select balance sheet items:

Financial liabilities – borrowings (non current liability)

As at March 31, 2017, long term borrowings stood at ₹ 520.72 million as compared to ₹672.05 million as at March 31, 2016 representing a fall of 22.52%. This is primarily due to repayment of term loans and vehicle loans. The net repayment to banks for long term borrowings in Fiscal 2017 amounted to ₹151.33 million.

As at March 31, 2018, long term borrowings stood at ₹ 803.81 million as compared to ₹520.72 million as at March 31, 2017 representing an increase of 54.37%. This is primarily due to availment of a corporate loan of ₹ 750.00 million from Andhra Bank. The net amount of proceeds from and repayments to banks for long term borrowings amounted to ₹ 283.09 million in Fiscal 2018.

As at December 31, 2018, long term borrowings stood at ₹ 618.35 million as compared to ₹ 803.81 million as at March 31, 2018 which represents a fall of 23.07%. This is primarily due certain repayments of long term borrowings during the nine month period ended December 31, 2018. The net amount of repayment of long term borrowings amounted to ₹ 185.46 million.

Other Current Liabilities

As at March 31, 2017, other current liabilities stood at ₹ 371.34 million as compared to ₹ 596.21 million as at March 31, 2016 representing a fall of 37.72%. This is primarily due to fall in current maturities of long term debt by ₹ 189.59 million and fall in advance from customers by ₹ 53.78 million during the Fiscal 2017.

As at March 31, 2018, other current liabilities stood at ₹ 479.35 million as compared to ₹ 371.34 million as at March 31, 2017 representing an increase of 29.09%. This is primarily due to increase in current maturities of long term debt by ₹ 117.35 million in Fiscal 2018 which is line with the corporate loan of ₹ 750.00 million availed in Fiscal 2018.

For the period ended December 31, 2018, other current liabilities stood at ₹ 408.82 million as compared to ₹ 479.35 million as at March 31, 2018 representing a fall of 14.71%. This is primarily due to a fall in current maturities of long term debt by ₹ 76.49 million.

Provisions (current liability)

During the Fiscal 2017, short term provisions fell by 38.07% from ₹ 166.35 million as at March 31, 2016 to ₹ 103.02 million as at March 31, 2017. This was primarily due to a fall in provision for income tax by ₹19.19 million and no dividend on equity was proposed.

During the Fiscal 2018, short term provisions increased by 39.23% from ₹ 103.02 million as at March 31, 2017 to ₹ 143.43 million as at March 31, 2018. This was primarily due to a higher provision for income tax in Fiscal 2018 by ₹ 31.93 million.

During the period ended December 31, 2018, short term provisions increased by 61.79% from ₹ 143.43 million as at March 31, 2018 to ₹ 232.06 million as at December 31, 2018. This was primarily due to increase in provision for income tax by ₹ 85.79 million.

Financial assets - loans (non current asset)

During the Fiscal 2017, long term loans and advances increased by 54.85% from ₹ 72.45 million as at March 31, 2016 to ₹ 112.19 million as at March 31, 2017. This was primarily due to capital advances advanced for the Fiscal 2017 amounting to ₹ 38.39 million.

During the Fiscal 2018, long term loans and advances increased by 13.52% from ₹ 112.19 million as at March 31, 2017 to ₹ 127.36 million as at March 31, 2018. This was primarily due to increase in capital advances for purchase of godowns by ₹ 17.22 million in Fiscal 2018.

During the period ended December 31, 2018, long term loans and advances increased by 1.99% from ₹127.36 million as at March 31, 2018 to ₹129.89 million as at December 31, 2018. This was primarily due to increase in capital advances advanced for the period ended December 31, 2018 by ₹ 2.64 million.

Inventories

During the Fiscal 2017, inventories increased by 22.91% from₹ 2,634.43 million as at March 31, 2016 to ₹3,237.92 million as at March 31, 2017. This was primarily due to increase in stock of raw materials by ₹715.14 million.

During the Fiscal 2018, inventories fell by 9.57% from ₹ 3,237.92 million as at March 31, 2017 to ₹ 2,927.96 million as at March 31, 2018. This was primarily due to a fall in stock of raw materials by ₹ 278.14 million.

During the period ended December 31, 2018, inventories fell by 0.78% from ₹ 2,927.96 million as at March 31, 2018 to ₹ 2,905.26 million as at December 31, 2018. This was primarily due to a fall in stock of finished goods by ₹ 22.59 million and fall in stock in trade by ₹ 14.10 million which was adjusted against an increase in stock of raw material by ₹ 25.46 million.

Loans (current asset)

During the Fiscal 2017, short term loans and advances fell by 69.53% from ₹ 256.19 million as at March 31, 2016 to ₹ 78.07 million as at March 31, 2017. This was primarily due to fall in advance to suppliers during the Fiscal 2017 by ₹ 126.15 million.

During the Fiscal 2018, short term loans and advances increased by 35.74% from ₹ 78.07 million as at March 31, 2017 to ₹ 105.97 million as at March 31, 2018. This was primarily due to increase in the amount of advance tax (including MAT credit entitlement) by ₹ 29.50 million.

During the period ended December 31, 2018, short term loans and advances increased by 13.16% from ₹ 105.97 million as at March 31, 2018 to ₹ 119.92 million as at December 31, 2018. This was primarily due to an increase in loans and advances to related parties by ₹ 20.38 million and increase in advance tax (including MAT credit entitlement) by ₹ 40.37 million which were adjusted against a fall in advances for supplies by ₹ 41.02 million.

Defaults in payment of statutory dues

There are no defaults by the Company in payment of any of its statutory dues. However, there have been delays in remittances of certain statutory dues.

Liquidity and capital resources

As of December 31, 2018, we had cash and bank balances of ₹ 131.87 million. Cash and bank balances consist of cash on hand, bank balances and balances held as margin money or security against borrowings, guarantees and other commitments. Our primary liquidity needs have been to finance our operations, working capital needs and capital expenditures. We have historically met our liquidity needs primarily through a combination of borrowings and internally generated cash flows.

Further, we expect to meet our working capital requirements primarily from the cash flows from our business operations and working capital borrowings from banks as may be required.

Our short-term liquidity requirements relate to servicing our debt and funding working capital requirements. Sources of short-term liquidity include cash balances, receipts from our operations and short term borrowings.

Our long-term liquidity requirements are for repayment of debt under our bank borrowings. Sources of funding our long-term liquidity requirements include new loans, equity issues.

Cash flows

Set forth below is a table of selected information from our Company's restated cash flow statements for the periods indicated.

(in₹ million)

| Particulars | | Fiscal | |
|---|----------|----------|----------|
| | 2018 | 2017 | 2016 |
| Net cash from/ (used in) operating activities | 303.61 | 769.33 | 1,177.56 |
| Net cash from/ (used in) investing activities | 51.84 | (183.43) | (396.31) |
| Net cash from/ (used in) financing activities | (368.69) | (613.95) | (778.85) |
| Net increase/ (decrease) in cash and cash equivalents | (13.25) | (28.05) | 2.40 |
| Opening cash and cash equivalents | 159.61 | 187.66 | 185.27 |
| Closing cash and cash equivalents | 146.37 | 159.61 | 187.66 |

Net cash from / (used in) operating activities

Net cash from operating activities in Fiscal 2018 was ₹ 303.61 million and our operating profit before working capital adjustment for that period was ₹ 1,082.89 million. The difference was primarily attributable to increase in trade receivables by ₹ 207.74 million, increase in short term loans and advances by ₹ 27.90 million, decrease in trade payables by ₹ 903.15 million and direct taxes paid of ₹ 75.02 million which were adjusted against decrease in inventories by ₹ 309.96 million and increase in other current liabilities by ₹101.33 million.

Net cash from operating activities in Fiscal 2017 was ₹ 769.33 million and our operating profit before working capital adjustment for that period was ₹ 1,021.68 million. The difference was primarily attributable to increase in inventories by ₹ 603.48 million, increase in trade receivables by ₹ 185.44 million, increase in long term loans and advances by ₹ 92.20 million, decrease in other current liabilities by ₹ 239.68 million and direct taxes paid of ₹ 25.98 million which were adjusted against decrease in short term loans and advances by ₹ 178.12 million.

Net cash from operating activities in Fiscal 2016 was ₹ 1,177.56 million and our operating profit before working capital changes for that period was ₹ 1,037.67 million. The difference was primarily attributable to increase in inventories by ₹ 669.42 million, increase in short term loans and advances by ₹ 102.86 million, increase in long term loans and advances by ₹ 86.19 million and direct taxes amounting to ₹ 102.47 million which were adjusted against decrease in trade receivables amounting to ₹ 355.55 million, increase in trade payables by ₹ 626.69 million and increase in other current liabilities by ₹ 127.73 million.

Net cash from / (used in) investing activities

In Fiscal 2018, our net cash from investing activities was ₹ 51.84 million. This primarily consists of sale of associates amounting to ₹ 105.39 million which were adjusted against purchase of fixed assets amounting to ₹ 61.35 million.

In Fiscal 2017, our net cash used in investing activities was ₹ (183.43) million. This primarily consists of payments towards purchase of fixed assets amounting to ₹ 188.93 million which were adjusted against interest income of ₹ 4.59 million and sale of fixed assets amounting to ₹ 0.91 million.

In Fiscal 2016, our net cash used in investing activities was ₹ (396.31) million. This primarily consists of payments towards purchase of fixed assets amounting to ₹ 407.72 million which were adjusted against interest income amounting to ₹ 10.51 million and sale of fixed assets of ₹ 0.90 million.

Net cash from/ (used in) financing activities

In Fiscal 2018, our net cash used in financing activities was ₹ (368.69) million. This primarily reflected the net payment of short term borrowings from banks of ₹ 172.88 million, repayment of short term borrowings from related party amounting to ₹18.65 million and interest paid of ₹460.25 million which were adjusted against proceeds from long term borrowings from banks amounting to ₹ 283.09 million.

In Fiscal 2017, our net cash used in financing activities was ₹ (613.95) million. This primarily reflected the net repayments of long term borrowing from banks or financial institutions amounting to ₹ 151.33 million, dividends paid (including tax thereon) amounting to ₹ 51.43million, repayment of short term borrowings from related party amounting to ₹112.96 million and interest paid amounting to ₹ 535.24 million which were adjusted against proceeds from short term borrowings amounting to ₹ 237.00 million.

In Fiscal 2016, our net cash used in financing activities was ₹ (778.85) million. This primarily reflected the net repayments of long term borrowings from bank or financial institutions amounting to ₹ 171.39 million, interest paid of ₹ 506.04 million, repayment of long term borrowing from related party of ₹250.00 million and dividend paid (including tax thereon) of ₹ 51.43 million which were adjusted against receipt of ₹ 200.02 million by way of short term borrowings.

Financial indebtedness

The following table sets forth our consolidated secured and unsecured debt position as at December 31, 2018.

(₹ in million)

| | (Cin million) |
|--|--------------------------|
| Particulars | December 31, 2018 |
| Secured loans | |
| Fund based | |
| Term loans from bank | 837.37 |
| Cash credit; overdraft from bank* | 2,344.54 |
| Sub-total (A) | 3,181.91 |
| Non – Fund based | |
| Bank guarantee | 10.67 |
| ILC and its bills | 1,472.59 |
| Sub-total (B) | 1,483.26 |
| Vehicle loans** | 3.05 |
| Sub-Total (C) | 3.05 |
| Unsecured loans (payable on demand) | 69.49 |
| Sub-total (D) | 69.49 |
| Total (A+B+C+D) | 4,737.71 |
| *C 1 1: 1 C C 1 1: 1 T 00 C T 11: 1: 1 | |

^{*}Cash credit; overdraft from bank includes ₹ 80.67 million which pertains to cash credit of our Subsidiary.

For details of our financial indebtedness, please refer to the chapter titled "*Financial Indebtedness*" on page 429 of this Red Herring Prospectus.

Contingent Liabilities not provided for and commitments as on December 31, 2018

(in ₹ million)

| | (iii \ miiiion) |
|---|------------------------|
| A. Particulars | Amount |
| Unexpired guarantees issued on behalf of our Company by Banks for | 1.07 |
| which the Company has provided counter guarantees | |
| Claims against the company not acknowledged as debts (statutory | |
| dues) | |
| • Excise | 95.04 |
| Sales tax | 1.55 |
| Income Tax | 124.96 |
| Civil Proceedings | 10.00 |
| Criminal cases | Amount unascertainable |

For further details, please refer to the chapter titled "Financial Statements" on page 256 of this Red Herring Prospectus.

Off balance sheet arrangements

We do not have any off-balance sheet arrangements or derivative instruments, which are reasonably likely to have a current or future material effect on our results of operations or financials condition.

Quantitative and qualitative disclosures about market risk

Market risk is the risk of loss related to adverse changes in market prices, including interest rate and foreign exchange fluctuation risk. We are exposed to various types of market risks in the normal course of business like interest rate risk, foreign exchange fluctuation risk, inflation risk and commodity price risk amongst others.

^{**} Vehicle loans includes ₹2.73 million outstanding loan amount of our Subsidiary.

Interest rate risk

Our exposure to interest rate risks primarily relates to our debt. Fluctuations in interest rates could negatively affect the amount of interest payable by us under our debt obligations and could make it more difficult for us to procure new debt on attractive terms.

Foreign exchange risk

Changes in currency exchange rates influence our results of operations. We import some of our raw materials which are denominated in foreign currencies, primarily in USD. Because of our foreign currency exposures, exchange rate fluctuations between the Indian Rupee and the USD can have a material impact on our results of operations, cash flows and financial condition. The exchange rate between the Indian Rupee and USD has been volatile in recent periods.

Impact of inflation

In recent years, India has experienced relatively high rates of inflation. While we believe inflation has not had any material impact on our business and results of operations, inflation generally impacts the overall economy and business environment and hence could affect us.

Commodity price risk

We are exposed to the price fluctuation risk of our primary raw materials (like rock phosphate and sulphur) which is used for the manufacturing of fertilisers and chemicals. The cost of raw material consumed represented 67.65% and 50.17% of our total revenues in Fiscal 2018 and Fiscal 2017, respectively. These materials are global commodities and their prices are cyclical in nature and fluctuate in accordance with global market conditions. Further, the prices of our commodities are also depending on the demand which may be linked to climatic conditions.

Significant developments after December 31, 2018

To the best of our knowledge, there have been no subsequent developments after the date of our financial statements contained in this Red Herring Prospectus which materially affects, or is likely to affect, our operations or profitability, or the value of our assets, or our ability to pay our material liabilities within the next 12 months.

Unusual or infrequent events or transactions

To the best of our knowledge, except as disclosed in this Red Herring Prospectus, there have been no transactions or events which, in our judgment, would be considered unusual or infrequent.

Significant economic and regulatory changes

Except as described in "*Risk Factors*" and "*Key Regulations and Policies*" on pages 18 and 201, respectively of this Red Herring Prospectus, to the best of our knowledge, there have been no significant economic or regulatory changes that we expect could have a material adverse effect on our results of operations.

Known trends or uncertainties

Other than as described in the section titled "*Risk Factors*" on page 18 and chapter titled "*Management's Discussion and Analysis of Financial Condition and Results of Operations*" on page 410, respectively of this Red Herring Prospectus, to our knowledge there are no known trends or uncertainties that have or had or are expected to have a material adverse impact on our revenues or income from continuing operations.

Future relationship between cost and revenue

Other than as described in the section "Risk Factors" on page 18 and chapter titled "Management's Discussion and Analysis of Financial Condition and Results of Operations" on page 410, respectively of this Red Herring Prospectus, there are no known factors that might affect the future relationship between cost and revenue.

The extent to which material increases in net sales or revenue are due to increased sales volume, introduction of new products or services or increased sales prices.

The changes in income from operations in the last three Fiscals have been as explained in this section.

Total turnover of each major industry segment

(Unless stated otherwise ₹ in million)

| | Fiscal | 2016 | Fiscal | Fiscal 2017 | | 018 |
|--------------|-----------|------------------------------|-----------|------------------------------|-----------|------------------------------|
| Segments | Net Sales | % of revenues from operation | Net Sales | % of revenues from operation | Net Sales | % of revenue from operations |
| Fertilisers* | 4,075.05 | 70.25 | 4,102.28 | 70.28 | 3,551.57 | 59.21 |
| Chemicals | 450.97 | 7.77 | 445.55 | 7.63 | 618.42 | 10.31 |
| Pesticides | 1003.18 | 17.29 | 1,017.01 | 17.42 | 1,550.16 | 25.84 |
| Seeds | 271.66 | 4.68 | 272.54 | 4.67 | 277.98 | 4.63 |
| Total | 5,800.87 | 100.00 | 5,837.38 | 100.00 | 5,998.13 | 100.00 |

^{*}including veterinary feed supplements and trading in fertilisers.

New product or business segment

Other than as described in the chaptertitled "*Our Business*" beginning on page 180 of this Red Herring Prospectus, to our knowledge, there are no new products or business segments.

Seasonality

Our sales are primarily dependent on the agricultural industry which, in turn, is subject to soil conditions, climatic conditions, rainfall, seasonal and other weather factors, which make the performance of the agricultural sector as a whole or the levels of production of a particular crop relatively unpredictable.

Dependence on few customers and suppliers

We do not depend on any particular customer or supplier or group of customers or suppliers.

Competitive conditions

For further details, please refer to the discussions of our competition in the section titled "*Risk Factors*" on page 18 and chapter titled "*Our Business*" on page 180 respectively of this Red Herring Prospectus.

Certain matters noted by auditors

Statutory auditors of our Company have not specified any qualifications/ observations/matters of emphasis in their respective audit reports of our Company. However, statutory auditors of our Company have included certain matters in Annexure to the Auditor's report on other legal and regulatory requirements of our Company under the Companies (Auditor's Report) Order, 2003, Companies (Auditor's Report) Order, 2015 and Companies (Auditor's Report) Order, 2016, as applicable, which are discussed in our restated standalone. Please refer to the chapter titled "*Financial Statements*" on page 256 of this Red Herring Prospectus for further details.

FINANCIAL INDEBTEDNESS

Set forth below is a brief summary of all borrowings of our Company and our Subsidiary together with a brief description of certain significant terms of such financing arrangements. As on December 31, 2018, our Company's outstanding borrowing (on consolidated basis) is $\stackrel{?}{\underset{?}{?}}$ 4,737.71 million comprising of fund based borrowing of $\stackrel{?}{\underset{?}{?}}$ 3,181.91 million, non-fund based borrowing of $\stackrel{?}{\underset{?}{?}}$ 1,483.26 million, vehicle loans of $\stackrel{?}{\underset{?}{?}}$ 3.05 million and unsecured loans of $\stackrel{?}{\underset{?}{?}}$ 69.49 million.

A. SECURED LOANS AVAILED BY THE COMPANY

| Name of Lender and type of Loan | Sanctio ned amount (₹ in million) | Amount outstanding as on December 31, 2018 (₹ in million) | Rate of Interest (% p.a.) | Repayment Schedule/ Tenure | Security Provided |
|--------------------------------------|---|---|--|--|---|
| Andhra Bank • Open Cash Credit (OCC) | 2,240.00 | 2,263.87 | • MCLR + 2.80% | • 12 Months | Current Assets of the Company (both existing and future) such as raw materials, work in progress, finished goods and receivables etc. |
| FLC/ILC facility | 1,500.00 | 1,472.59 | | • Maximum 180 days | Stock received under FLC/ILC and charge on all current assets. |
| Bank guarantee | 15.00 | 10.67 | | • 12 Months | Counter Guarantee of the Company, its directors and charge on all current assets. |
| Forward contract of | 687.40 | | | • 12 Months | Stock received under FLC. |
| • Andhra Bank - Term Loan VI* | 550.00 | 8.99 | • TL VI – MCLR + 2.80% + TP (0.50%) | • Repayable in 28 quarterly instalments commencing from January, 2012 | properties and extension of fixed block of the Company both existing and future. |
| • Andhra Bank- Term Loan VIII | 500.00 | 103.27 | • TL VIII (Corporat e Loan) – MCLR+ 2.80% + TP (0.50%) | • Repayable in 20 equal quarterly instalments commencing from first date of disbursement viz October, 2014 | Please refer Note 1 for collateral securities. Please refer Note 2 for collateral securities obtained exclusively for corporate loan of Rs. 500 million (TL VIII). |
| • Andhra Bank - Term Loan XIV | 750.00 | 541.30 | • TL XIV (Corporat e Loan) - MCLR+ 2.80% + TP (0.50%) | • Repayable in 20 quarterly instalments commencing from first date of disbursement viz June 2017 | |

| Name of Lender and type of Loan | Sanctio ned amount (₹ in million) | Amount outstanding as on December 31, 2018 (₹ in million) | Rate of Interest (% p.a.) | Repayment Schedule/ Tenure | |
|------------------------------------|---|---|--|---|---|
| • Andhra Bank- Term Loan IX | 65.00 | 33.51 | MCLR + 2.80% + TP (0.50%) | • Repayable in 28 quarterly instalments commencing from April 2015. | Hypothecation of the assets created out of the project finance Hypothecation of plant and machinery, mortgage of factory constructed/ to be constructed with Andhra Bank finance Personal guarantees of Kovvuri Papa Reddy, Karri Venkata Mukunda Reddy and Kovvuri Rajasekhar Reddy and corporate guarantee of Cresco |
| • Andhra Bank Term Loan X | 80.00 | 20.60 | MCLR + 2.80% + TP (0.50%) | • Repayable in 20 quarterly instalments commencing from January 2015. | Technology LLP and guarantee of owners of collateral securities who offered their properties as security for the loans. • Please refer Note 1 for collateral securities. |
| Andhra Bank- Term Loan XI | 66.00 | 33.94 95.76 | MCLR + 2.80% + TP (0.50%) MCLR + 2.80% + TP | Repayable in 60 monthly instalments commencing from April, 2016 Repayable in 24 countryly. | Primary security charge created on the asset created out of the loan Hypothecation of plant and machinery, mortgage of factory buildings constructed/ to be constructed with the bank's finance. extension of charge on fixed block of the Company (present and future) |
| Andhra Bank Term Term Loan XII | | | (0.50%) | 24 quarterly instalments commencing from April, 2016 | Personal guarantees of Kovvuri Papa Reddy, Karri Venkata Mukunda Reddy and Kovvuri Rajasekhar Reddy and corporate guarantee of Cresco Technology LLP and guarantee of owners of collateral securities who offered their properties as security for the loans. Please refer Note 1 for collateral securities. |

^{*}Post December 31, 2018, our Company has paid off the amount outstanding in respect of this term loan and consequently, closed this facility.

Security details of the above mentioned loans:

Note 1:

- 1. Extent of Ac.6.39 Cts in RS No.308/J in the name of Mr. Karri Venkata Mukunda Reddy.
- 2. extent of Ac.4.50 Cts in RS No.308/J in the name of Sri Kovvuri Satyanarayana Reddy S/o. Veera Raghava Reddy
- 3. Extent of Ac.1.14 Cts in RS No.308/J in the name of Mr. Kovvuri Satyanarayana Reddy
- 4. Site with poultry sheds in R.S. no. 308-J area of 1.00 Ac at Marrabbhihali, Hospet Road, Hagaribommanahalli tq., Bellari District belonging to Mrs. G Sarada;
- 5. Site with poultry sheds and cages in R.S. no. 308-J area of 1.00 Ac at Marrabbhihali, Hospet Road, Hagaribommanahalli tq., Bellari District, belonging to Mrs. G Sarada
- 6. Site with poultry sheds and cages in R.S. no. 308-J area of 1.74 Ac at Marabbihalli, Hagaribommanahalli belonging to Mrs. G.Sarada;
- 7. Site with 5 layer sheds and cages, grower sheds and cages in S.No.308H, 308I and 309B area of AC 13.19 at Marrabbihalli of Sri K Rajasekhar Reddy;
- 8. Site with 5 layer sheds and cages, grower sheds and cages in S.No.308H, I, L and M area of AC 12.81 at

- Marrabbihalli Hospet Road, Hagaribommanahalli tq, Bellary Dist. of Sri Laxmi Poultry Complex Private Limited:
- 9. One Layer Shed along with other super structures in S. No. 308J of Marabbihalli Hospet Road, Hagaribommanahalli tq, Bellary dist. belonging to N. Venkata Reddy in Ac. 1.50 cts;
- 10. One Layer Shed along with other super structures in S. No. 308J/1 of Marabbihalli Hospet Road, Hagaribommanahalli tq., Bellary dist. belonging to K Satyanarayana Reddy in Ac. 1.50 cts;
- 11. One Layer Shed along with other super structures in S. No. 308J of Marabbihalli Hospet Road, Hagaribommanahalli tq., Bellary dist. belonging to N Sesha Ratnam not transferred in the name of Mrs. G Sarada in Ac. 1.50 cts;
- 12. One Layer Shed along with other super structures in S. No. 308J of Marabbihalli Hospet Road, Hagaribommanahalli tq., Bellary dist. belonging to Smt. G. Sarada in Ac. 1.50 cts;
- 13. Site with 2 grower sheds and layer cages at Marabbihalli, Hagaribommanahalli in R.S. No. 66D area of 0.44 Ac belonging to M. Aruna Devi;
- 14. Site with Poultry broomer sheds and brooder cages in R.S. no. 66D area of 0.88 Ac at Marabbihalli, Hagaribommanahalli belonging to Mrs. G Sarada;
- 15. Site with brooder, grower sheds and cages and feed mill in R.S. No. 66/DA area of 2.00 Ac at Marrabbihalli Hagaribommanahalli Bellary District belonging to K. Manga;
- 16. One Brooder and one grower sheds along with supervisor quarters and brooder cages along with other super structures constructed in S. No.66 C/3 and C4 extent Ac.4.41 cts belonging to Sri Lakshmi Poultry Complex Private Limited;
- 17. Brooder and grower sheds along with super structures constructed in S.No.66 C/3b extent Ac.1.29 cts Marabbihal Hagaribommanahalli Bellary Dist., belonging to Kovvuri Satyanarayana Reddy S/o Veera Raghava Reddy Kovvuri;
- 18. Machinery belonging to Sri Laxmi Poultry Complex Private Limited, erected/constructed in the godown at Marabbihal Hagaribommanahalli, Bellary Dist in S. No. 307/1K and measuring Ac 1.50 cents;
- 19. Equitable mortgage of vacant site of Ac 2.34 cts (1.50+0.84) in S. No. 307/1 and 307/2 of Marabbihalli, Karnataka and 2 feed godowns constructed thereon belonging to Kovvuri Satyanarayana Reddy S/o. Veera Raghava Reddy Kovvuri;
- 20. Site with godown in RS No. 307 K Ac. 2.00 cents at Marabbihalli, Hagaribommanahalli belonging to Mrs. G. Sarada;
- 21. EMD of newly constructed layer sheds /grower sheds/ chick sheds in Ac 9.71 cts in RS No.732/A, 733/1, 731/A, 731/E and 731/D situated at Katyayanimandi Village, Kadlubal Gram Panchayat, H B Halli tq, Bellary belonging to M/s. Sri Lakshmi Poultry Complex
- 22. Site in R.S. No 308 N area Ac 2-47 cts at Marabbihalli Village, Hagarobommanahalli with 2 layer sheds along with Lager cages and other super structures belonging to G. Sarada;
- 23. Site in R.S. No 309 A area Ac 4-18 cts at Marabbihalli Village, Hagarobommanahalli alongwith layer sheds, cages and other super structures belonging to K.V. Mukunda Reddy;
- 24. Site in R.S. No 311 A area Ac 1-89 cts at Marabbihalli Village, Hagaribommanahalli with grower shed, cages and other belonging to K.V. Mukunda Reddy;
- 25. Site in R.S. No 308 O, Hissa A, area Ac 4-65 cts at Marabbihalli Village, Hagaribommanahalli belonging to G. Sarada;
- 26. Site in R.S. No: 310 area Ac 3-20 cts with layer sheds and cages alongwith other super structures at Marabbihalli Village, Hagaribommanahalli taluq, bellary dist belonging to K.V. Mukunda Reddy;
- 27. Equitable mortgage of Firm land and building situated in R.S. No: 18/2 and 18/3 with D. No. 4-140/3A, 4-141/3at Pandalapaka Village belonging to Sri Sai Laxmi Poultry Feed;
- 28. Equitable mortgage of site with five poultry sheds with machinery area 4.4 ¾ Ac in R.S. No: 276/1 at Someswaram to Rajanagaram Road, Veerampalem Pakulu Road, G. Dontamaru, Rangampet Mandal, Andhra Pradesh belonging to Sri Sai Laxmi Poultry Complex((08.03.17 by Grandhi Associates);
- 29. Site of 2710.40 sq. yards in s.no.17/8,17/9 at Door No. 4-140/3B, Near MPP school, opposite to Church, Someswaram to Rajanagaram Road, at Pandalapaka Village, Biccavilu Mandal and commercial godown constructed thereon belonging to Sri Sai Lakshmi Agros Division, proprietor K. Venkata Mukunda Reddy;
- 30. Site of 5022.10 sq. yards in S.No.18/1 at Pandalapaka and commercial godown constructed thereon belonging to Sai Lakshmi Agros Division, proprietor K. Satyanarayana Reddy;

Additional Security

- 31. Industrial land 108/4, 108/5, 109/2, 109/1, 7,4,5,9 109/11, 12 and 13, 110/5, Halavarthi, Koppal, Karnataka, Ac 17.45 belonging to the Company;
- 32. Agricultural land to the extent of Ac 7.775 situated at Block No. 39/1, Venkatapur village, Garag Hobli,

- Dharwad, Karnataka belonging to K.V. Mukunda Reddy;
- 33. Agricultural land to the extent of Ac 7.70 situated at Block No. 39/2, Venkatapur village, Garag Hobli, Dharwad, Karnataka belonging to K. Satyanarayana Reddy s/o K. Papa Reddy;
- 34. Agricultural land of Ac 5.90 situated at block no. 38/2 (part), Venkatapur village, Garag Hobli, Dharwad, Karnataka belonging to M.S.R. Prasad;
- 35. Agricultural land of Ac 3.175 situated at block no. 38/2B (part), Venkatapur village, Garag Hobli, Dharwad, Karnataka belonging to G.V. Subba Reddy;
- 36. Agricultural land of Ac 2.75 situated at block no. 38/2B, Venkatapur village, Garag Hobli, Dharwad, Karnataka belonging to K. Bhulok Reddy;
- 37. Agricultural land of Ac 0.875 situated at S. No. 40 (part), Venkatapur village, Garag Hobli, Dharwad, belonging to K. Bhulok Reddy;
- 38. Agricultural land of Ac 11.01 ¾ situated at S. No. 22/3, 22/2, 20/3, 19/2, 19/4, 20/2, 10/4, 20/3, 20/2, 10/9, 10/3 and 10/4 belonging to the Company;
- 39. Agricultural land of Ac 38.83 situated at 104, 105 situated near Chatnay Poultry and Dev cotton Products, Nallamilli Road, Balabhadrapuram, at Biccavole Mandal, Andhra Pradesh belonging to the Company;

Fixed Assets

- 40. Factory land, Ac. 31.945, bearing R. S. No. 24/1, 28/1, 23/1,2, 21/2,3, 30/1, 23/3, located at Biccavolu belonging to the Company and factory building and godowns constructed thereon
- 41. Factory land 15681.60 sq. yards bearing R.S. No. 248/4, 248/B-3, 248/B-2, D.No.9-4, located at Balabhadrapuram, Biccavolu Mandal belonging to the Company and factory building and godowns constructed thereon:
- 42. Factory land and building extent of Ac.11.02 at Koppal plant, Karnataka;
- 43. WDV of plant and machinery and other fixed assets;

Note 2:

- 1. Agricultural land in an extent of Ac. 9.52 ½ cts in R.S. No. 297/2, 297/1 situated at Kunikeri Village, Koppal, Karnataka Mr. K. Satyanarayana Reddy S/o Mr. K. V. Mukunda Reddy;
- Agricultural land to an extent of Ac. 1.40 cts in R.S. No. 110/8, 110/10 situated at Kunikeri Village, Koppal taluka and District, Karnataka belonging to Mr. K. Satyanarayana Reddy s/o Mr. K.V. Mukunda Reddy;
- 3. Agricultural land to an extent of Ac. 3.27 ½ cts in R.S. No. 110/6, 110/7 situated at Kunikeri Village, Koppal, Karnataka belonging to Mr. K. Bhuloka Reddy;
- 4. Industrial land to total extent of Ac. 18.82 ½ cts in R.S. No. 32/1, 19/2, 3, 4, 28/5, 6, 7, 8, 29/1, 3, 5, 31/1, 32/1, 34/2, 38/1, situated in Biccavolu, belonging to K.P.R. Chemicals Limited.

VEHICLE LOANS

Our Company has availed certain vehicle loans from various banks, the details of which are given below:

| Lender | Loan Amount (₹ in million) | Amount outstanding as on December 31, 2018 (₹ in million) | Rate of Interest (% p.a.) | Repayment Schedule | Security |
|-------------|----------------------------------|---|---------------------------------|-------------------------------------|--|
| Andhra Bank | 0.75 | 0.30 | MCLR +0.55% | Repayable in 24 equated instalments | Hypothecation of vehicle purchased (Maruti Dezire) Personal guarantee of Kovvuri Rajasekhar Reddy & Karri Venkata Mukunda Reddy |

B. SECURED LOANS AVAILED BY OUR SUBSIDIARY

Our Subsidiary has availed secured loan from State Bank of India as on December 31, 2018, details of which are set out below:

| Name of Lender and Type of Loan | Sanctioned amount (₹ in million) | Amount outstanding as on December 31, 2018 (₹ in million) | Rate of Interest (% p.a.) | Repayment schedule | Security provided |
|--|---|---|------------------------------------|------------------------|---|
| State Bank of India • Working capital | 80.00 | 80.67 | MCLR + 0.45% | Repayable on demand | Primary charge on current assets of the Company Personal guarantees of Kovvuri Papa Reddy, Karri Venkata Mukunda Reddy, Karri Venkata Dhanasekhar Reddy and Kovvuri Rajasekhar Reddy Corporate guarantee of Surya Jyothi Seeds India Private Limited and Adithya Vardhana Seeds Private Limited Industrial/ vacant land bearing R.S. No. 424/2, 3 and 5 situated at Ananthsagar village, Hasanparthy, Warangal owned by Sri Sai Swarupa Seeds Private Limited Industrial/ vacant land bearing R.S. No. 424/2, 3 and 5 and 434/2 and 3 situated at Ananthsagar village, Hasanparthy, Warangal owned by Surya Jyothi Seeds India Private Limited Industrial land and shed and compound wall bearing R.S. No. 424/2, 3 and 5 situated at Ananthsagar village, Hasanparthy, Warangal owned by Adithya Vardhana Seeds Private Limited |
| HDFC Bank (Vehicle Loan) | 0.73 | 0.43 | 8.95% | 36 months | Hypothecation of vehicle purchased (Maruti Swift) |
| Axis Bank (Vehicle Loan) | 2.64 | 2.32 | 8.65% | 35 months | Hypothecation of vehicle purchased (JCB JS81 Tracked Excavator) |

C. UNSECURED LOANS AVAILED BY OUR COMPANY AND OUR SUBSIDIARY:

a) Our Company:

Our Company has availed three unsecured loans as on December 31, 2018, the details of which are set out below:

(₹ in million)

| Name of the lender | Amount outstanding |
|--|--------------------|
| Jaagruti Ventures Private Limited | 42.93 |
| Sri Krishnadevaraya Hatcheries Private Limited | 14.60 |
| Venkata Mukunda Reddy Karri | 11.96 |
| TOTAL | 69.49 |

b) Our Subsidiary:

Our Subsidiary has availed an unsecured loan from our Company, which stood at $\stackrel{?}{\underset{?}{?}}$ 57.36 million as on December 31, 2018

.

SECTION VII: LEGAL AND OTHER INFORMATION

OUTSTANDING LITIGATIONS AND MATERIAL DEVELOPMENTS

Except as stated in this section, there are no outstanding: (i) criminal proceedings; (ii) actions by statutory/ regulatory authorities; (iii) indirect and direct tax proceedings; (iv) other material litigations involving our Company, Group Entities and Directors and (v) any other litigations involving or Company, Directors or other person whose outcome may have a material adverse effect on our Company. Our Board, in its meeting held on January 25, 2018, adopted a policy on identification of material litigations and material creditors ("Materiality Policy").

As per the Materiality Policy, for the purposes of (iv) above, in relation to material litigations, all the outstanding litigations involving our Company: (a) where the amounts involved in such litigations in excess of 5% of the total Profit after Tax of our Company, as per the Restated Consolidated Financial Statements of our Company for Fiscal Year 2018 i.e. ₹ 14.83 million, are to be considered as material pending litigations.

Further, except as stated in this section, there are no: (i) pending proceedings initiated against our Company for economic offences; (ii) default and non - payment of statutory dues by our Company; (iii) inquiries, inspections or investigations initiated or conducted under the Companies Act or any previous companies law in the last five years against our Company from the date of this Red Herring Prospectus; (iv) material frauds committed against our Company in the last five years; (v) overdues to banks or financial institutions by our Company; (vii) defaults against banks or financial institutions by our Company; (vii) fines imposed or compounding offences by or against our Company under the Companies Act in the last five years immediately preceding this Red Herring Prospectus; (viii) surveys, inquiries, inspections or investigations initiated or conducted under the IT Act (ix) proceedings initiated against our Company for economic offences; (x) matters involving our Company pertaining to violation of securities law, and (xi) outstanding dues to material creditors and material small scale undertakings.

It is clarified that for the purposes of the above, pre – litigations notices received by our Company, our Group Entities and the Directors shall, unless otherwise decided by the Board, not be considered as material litigations until such time that litigations proceedings are initiated before any judicial forum.

Further, in terms of the Materiality Policy, our Company considers creditors to whom the amount due exceeds 5% of the consolidated trade payables of our Company as per our Restated Consolidated Financial Statements for the Fiscal Year 2018, as 'material' creditors for the purpose of disclosures in this Red Herring Prospectus. Further, all outstanding dues have been disclosed in a consolidated manner in this section. Details of material outstanding dues to creditors and details of outstanding dues to small scale undertakings and other creditors are disclosed on our website at www.kpragrochem.com.

A. LITIGATION INVOLVING OUR COMPANY

Litigation against Our Company

Criminal Proceedings

- 1. Criminal complaint bearing No. 732 of 2014 filed by the State of Karnataka through Director of Agricultural and Inspector of fertilisers against A.H.D. Vasanth Kumar and others A.H.D. Krishnamauthi being the sons of late H.S. Doddegoudain in his capacity as the seller ("Accused No. 1 and 2") and S. Srinivias Reddy, an employee of our Company, in the capacity of manufacturer of fertilizers ("Accused No.3") before the Civil Judge (Junior Division) and Judicial Magistrate First Class at Arakalagudu. On November 7, 2012 an inspection of the premises of accused No. 1 and 2 was conducted by the Assistant Director Agriculture and samples of the fertilizers were seized. The samples were tested and it was found that they were not in accordance to the specifications of the Fertilizers (Control) Order, 1985 and hence it was alleged that Accused No. 1 and 2 have committed an offence of distributing non-standard fertilisers and the Accused No. 3 has committed an offence of manufacturing non-standard fertilisers. Therefore, the said accused are in violation of the Fertilizer (Control) Order, 1985 read alongwith the Essential Commodities Act and are punishable under the same. The complaint is currently pending before the Civil Judge (Junior Division) and Judicial Magistrate First Class at Arakalagudu.
- 2. Criminal complaint bearing No. 268 of 2017 filed by the Government of Andhra Pradesh through Assistant

Director of Agriculture against our Company ("Accused") before the II Additional Judicial I class Magistrate Court Eluru, West Godavari District. On October 9, 2015 an inspection of the premises of the accused was conducted by the Mandal Agricultural Officer and Fertiliser Inspector and the samples of the fertilizers were seized. The samples were tested and it was found that they were not in accordance to specifications of the Fertilisers (Control) Order, 1985 and hence it was alleged that the Accused has committed an offence of manufacturing and distributing non-standard fertilisers. Therefore, the said Accused is in violation of the Fertiliser (Control) Order, 1985, read alongwith the Essential Commodities Act and is punishable under the same. The complaint is currently pending before the II Additional Judicial I class Magistrate Court Eluru, West Godavari District.

- 3. Criminal case bearing No. 2192/14 of 2014 filed by Arun B.C through Agriculture Officer and Fertiliser Inspector against Basavaraju ("Accused No. 1") in his capacity as a retail seller, Balakrishna ("Accused No. 2") in his capacity as a wholesale seller and B.V.K. Reddy, in the capacity as fertiliser and manufacturing manager of fertilizers at our Company ("Accused No.3") before the Judicial Magistrate First Class at Bhadravati, Karnataka. On August 21, 2013 an inspection of the premises of Accused No. 1 was conducted by the Agricultural Officer and Fertiliser Inspector and samples of the fertilizers were seized. The samples were tested and it was found that they were not in accordance to the specifications of the Fertiliser (Control) Order, 1985. Therefore, the said accused are in violation of the Fertilizer (Control) Order, 1985 read alongwith the Essential Commodities Act and are punishable under the same. The complaint is currently pending before the Judicial Magistrate First Class at Bhadravati.
- 4. Criminal complaint bearing No. 1928 of 2014 filed by the State of Andhra Pradesh through Assistant Director of Agriculture against Kalla Uday Bhaskar, (in his capacity as the proprietor of M/s. Laxmi Enterprises) ("Accused No. 1") and our Company ("Accused No. 2") before the First Additional Judicial Magistrate of First Class Court Vishakhapatnam. On June 13, 2013 an inspection of the premises of Accused No. 1 was conducted by the fertiliser Inspector and the samples of the fertilizers were seized. The samples were tested and it was found that they were not in accordance to the specifications of the Fertilizers (Control) Order, 1985, and hence it was alleged that Accused No. 1 has committed an offence of distributing non-standard fertilisers and the Accused No. 2 has committed an offence of manufacturing and distributing non-standard fertilisers. Therefore, the said accused are in violation of the Fertilizer (Control) Order, 1985, read alongwith the Essential Commodities Act and are punishable under the same. The complaint is currently pending before the First Additional Judicial Magistrate of First Class Court Vishakhapatnam.
- 5. Criminal complaint bearing No. 1926 of 2014 filed by the State of Andhra Pradesh through Assistant Director of Agricultural against Kalla Uday Bhaskar, (in his capacity as the proprietor of M/s. Laxmi Enterprises) ("Accused No. 1") and our Company ("Accused No. 2") before the First Additional Judicial Magistrate of First Class Court Vishakhapatnam. On March 11, 2011 an inspection of the premises of Accused No. 1 was conducted by the fertiliser Inspector and the samples of the fertilizers were seized. The samples were tested and it was found that they were not in accordance to the specifications of the Fertilizers (Control) Order, 1985, and hence it was alleged that Accused No. 1 has committed an offence of distributing non-standard fertilisers and the Accused No.2 has committed an offence of manufacturing and distributing non-standard fertilisers. Therefore, the said accused are in violation of the Fertilizer (Control) Order, 1985, read alongwith the Essential Commodities Act and are punishable under the same. The complaint is currently pending before the First Additional Judicial Magistrate of First Class Court Vishakhapatnam.
- 6. Criminal complaint bearing No. 269 of 2017 filed by the Government of Andhra Pradesh through Assistant Director of Agricultural against our Company ("Accused") before the II Additional Judicial I class Magistrate Court Eluru, West Godavari District. On October 9, 2015 an inspection of the premises of the Accused was conducted by the Mandal Agricultural Officer and fertilisers Inspector and samples of the fertilizers were seized. The samples were tested and it was found that they were not in accordance to the specifications of the Fertilizers (Control) Order, 1985, and hence, it was alleged that Accused has committed an offence of manufacturing and distributing non-standard fertilisers. Therefore, the Accused is in violation of the Fertilizer (Control) Order, 1985, read alongwith the Essential Commodities Act and is punishable under the same. The complaint is currently pending before the II Additional Judicial I class Magistrate Court Eluru, west Godavari District.
- 7. Criminal case bearing No. 4 of 2017 filed by the State Government of Andhra Pradesh through Assistant Director of Agricultural, Vizag against Lakshmi Enterprises ("Accused No. 1") and our Company

- ("Accused No. 2") before the Judicial Magistrate of First Class, Vizianagaram. On December 7, 2013 an inspection of the premises of Accused No. 1 was conducted by the fertiliser Inspector and the samples of the fertilizers were seized. The samples were tested and it was found that they were not in accordance to the specifications of the Fertilizers (Control) Order, 1985, and hence it was alleged that Accused No. 1 has committed an offence of distributing non-standardfertilisers and Accused No.2 has committed an offence of manufacturing and distributing non-standard fertilisers. Therefore, the said accused are in violation of the Fertilizer (Control) Order, 1985 read along with the Essential Commodities Act and are punishable under the same. The complaint is currently pending before the Judicial Magistrate of First Class, Vizianagaram.
- 8. Criminal case bearing No. 5 of 2017 filed by the Government of Andhra Pradesh through Assistant Director of Agricultural against Sri Devi Traders ("Accused No. 1") and our Company ("Accused No. 2") before the Judicial Magistrate of First Class, Vizianagaram. On December 4, 2013 an inspection of the premises of Accused No. 1 was conducted by the fertiliser Inspector and the samples of the fertilizers were seized. The samples were tested and it was found that they were not in accordance to the specifications of the Fertilizers (Control) Order, 1985, and hence it was alleged that Accused No. 1 has committed an offence of distributing non-standardfertilisers and Accused No.2 has committed an offence of manufacturing and distributing non-standardfertilisers. Therefore, the said accused are in violation of the Fertilizer (Control) Order, 1985 read alongwith the Essential Commodities Act and are punishable under the same. The complaint is currently pending before the Judicial Magistrate of First Class, Vizianagaram.
- 9. Criminal case bearing No. 693 of 2013 filed by the Government of Andhra Pradesh through Assistant Director of Agriculturalagainst G. Satyanarayana and Kethavarapu ("Accused No. 1 and 2") and Kodi Ramesh, in his capacity as the Quality control officer of our Company ("Accused No. 3") before the Special Court under Fertilization (Control) Order, 1985. On September 29, 2012 an inspection of the premises of Accused No. 1 and 2 was conducted by the fertiliser Inspector and the samples of the fertilizers were seized. The samples were tested and it was found that they were not in accordance to the specifications of the Fertilizers (Control) Order, 1985, and hence it was alleged that Accused No. 1 and 2 have committed an offence of distributing non-standardfertilisers and Accused No.3 has committed an offence of manufacturing and distributing non-standard fertilisers. Therefore, the said accused are in violation of the Fertilizer (Control) Order, 1985, read along with the Essential Commodities Act and are punishable under the same. The complaint is currently pending before the Special Court under Fertilization (Control) Order, 1985.
- 10. Summary trial case bearing No. 3 of 2016 filed by the State of Andhra Pradesh, through Inspector, Legal Metrology, Dharmavaram ("Complainant") against our Company ("Accused No. 1") and C. Manohar Reddy ("Accused No. 2") before the Judicial First class Magistrate at Dharmavaram, Andhra Pradesh. It was alleged that during the inspection, the Inspector, Legal Metrology found the deficiency in the net content of the packages for the products of Accused 1 and accordingly, a case has been registered for the said violation against our Company and Accused No. 2 under the provisions of Legal Metrology Act, 2009. It was prayed by the Complainant to take cognizance of the complaint and prevent the sale and manufacturing of under weighed packages by Accused No. 1 and 2. The complaint is currently pending before the Judicial First class Magistrate at Dharmavaram, Andhra Pradesh.
- 11. Criminal complaint bearing No. 100 of 2014 filed by the State of Andhra Pradesh, through Assistant Director of Agricultural against our Company ("Accused") before the Additional Chief Metropolitan Magistrate Vishakhapatnam. On June 17, 2017 an inspection of the premises of accused was conducted and samples of the fertilizers were seized by the inspector. The samples were tested and it was found that they were not in accordance to the specifications of the Fertilizers (Control) Order, 1985 and hence it was alleged that the Accused has committed an offence of manufacturing and distributing Non-standard fertilisers. Therefore, the Accused is in violation of the Fertilizer (Control) Order, 1985 read along with the Essential Commodities Act and is punishable under the same. The complaint is currently pending before the Additional Chief Metropolitan Magistrate Vishakhapatnam.
- 12. Criminal case bearing No. 49 of 2017 filed by the State of Telangana through Assistant Director of Agriculture against Allenki Rajendra in his capacity as proprietor of Mahesh Fertilizes Pest and Seeds ("Accused No. 1") and G. Lakshminarayana in his capacity as sales Officer of our Company ("Accused No. 2") before the Additional Judicial Magistrate First Class at Karimnagar, Telangana. On September 21, 2015 an inspection of the premises of Accused No. 1 was conducted by the Agricultural officer and fertiliser Inspector and samples of the fertilizers manufactured by Accused No. 2 were seized. The samples were tested and it was found that they were not in accordance to the specifications of the Fertilisers

(Control) Order, 1985 and hence it was alleged that Accused No. 1 has committed an offence of distributing non-standard fertilisers and Accused No. 2 has committed an offence of manufacturing and distributing non-standard fertilisers. Therefore, the said Accused No. 1 and 2 are in violation of the Fertiliser (Control) Order, 1985 read along with the Essential Commodities Act and are punishable under the same. The complaint is currently pending before the Judicial Magistrate First Class at Karimnagar, Telangana.

- 13. Ravindra Kumar Sinha of the Dairy Development Department ("**Complainant**") has filed an FIR bearing no. 23/2018 against our Company and others ("**Accused**") under sections 420, 409, 467, 468, 471 and 34 of the Indian Penal Code for cheating and dishonestly inducing delivery of property. Our Company has filed a reply, *inter alia*, denying and objecting the allegations made by the Complainant and has deposited a sum of ₹0.78 million with the Dairy Development Department. The matter is presently pending for investigation at Durva police station at Ranchi, Jharkhand.
- 14. Summary trial case bearing no. 5 of 2018 filed by the State of Andhra Pradesh through Assistant Director of Agriculture against Pinaka Prasada Rao in his capacity as a dealer of Sri Venkateswara Traders and K. Satya Bhaskar Rao in his capacity as the managing director of our Company under sections 19(a) and 19(b) of the Fertilisers Control Order, 1985. The matter is presently pending at the examination stage before the Additional Judicial Magistrate of First Class at Viazianagaram.
- 15. Criminal complaint bearing no. 14 of 2018 filed by the State of Andhra Pradesh through Assistant Director of Agriculture against our Company under sections 19(a) and 19(b) of the Fertilisers Control Order, 1985 before the Metropolitan Magistrate Court II at Rangareddy. Our Company has been issued a summon under section 61 of the Code of Criminal Procedure to appear and the matter is presently pending before the Metropolitan Magistrate Court II at Rangareddy.
- 16. Criminal complaint bearing no. 684 of 2017 filed by the State of Andhra Pradesh through Assistant Director of Agriculture against Ramesh Kodi in his capacity as a manager of our Company under sections 19(a) and 19(b) of the Fertilisers Control Order, 1985 before the Court of Judicial Magistrate of First Class at Kalamnuri, Maharashtra. Our Company has been issued a summon under section 61 of the Code of Criminal Procedure to appear and the matter is presently pending before the Court of Judicial Magistrate of First Class at Kalamnuri, Maharashtra.
- 17. Criminal complaint bearing no. 637 of 2016 filed by the State of Punjab against our Company under section 27(5) of the Insecticides Rules Act, 1971 before the Chief Judicial Magistrate Court at Patiala. Our Company has been issued a bailable warrant of arrest for failing to appear before the Court as per the notice served upon us. The matter is currently pending before the Chief Judicial Magistrate Court at Patiala.

Civil Proceedings

- 1. Abburi Visweswara Rao ("**Plaintiff**") filed an original suit bearing No. 200 of 2011 before the II Additional District Judge, Visakhapatnam against our Company and others (the "**Defendant**") for alleged infringement of patent of the Plaintiff i.e. the technology for manufacture of feed grade Di Calcium Phosphate, under Sections 104 of the Patents Act, 1970. The Plaintiff has prayed for a perpetual order of injunction restraining the Defendant from using its aforesaid patent, surrender of all the process sheets, drawings, material papers relating to the patent and the technology and a sum of ₹ 10.00 million payable in damages. Defendants have filed their written statement, *inter alia*, denying and objecting the allegations and seeking dismissal of the suit. The matter is currently pending before the II Additional District Judge, Visakhapatnam.
- Our Company has filed several applications for registration of numerous trademarks under the Trademarks
 Act, 1999. Several oppositions have been filed by various persons and entities, opposing registration of our
 trademarks, alleging deceptively similar trademark and such applications are currently pending before
 various Trademark Registries.

The following are the details of applications made by our Company for registration of trademarks which are pending and have been objected and opposed as on the date of filing of this Red Herring Prospectus:

| Sr. | Particulars of | Date of | Applicati | Cl | Nature of goods | User since | Opposition made by/ Objected |
|-----|----------------|------------------|-----------|-----|-----------------|------------|--------------------------------------|
| No. | trademark | Application | on No. | ass | | | |
| 1. | MALIK | July 20, 2015 | 3012343 | 5 | INSECTICIDES | 19/09/2008 | Opposed by Nitesh Wadhwani, India |

| Sr. No. | Particulars of trademark | Date of Application | Applicati on No. | Cl ass | Nature of goods | User since | Opposition made by/ Objected |
|------------|--------------------------|------------------------|---------------------|-----------|-----------------|------------|----------------------------------|
| | | | | | | | |
| 2. | Megafuran 3G | July 20, | 3012450 | 5 | INSECTICIDE | 27/06/2006 | Opposed by Aristo |
| | - | 2015 | | | | | Pharmaceuticals Private Limited. |
| 3. | WEEDKILL 2, 4-D | July 20, | 3012411 | 5 | HERBICIDE | 26/12/2011 | Objected |
| | AMINE SALT 58% SL | 2015 | | | | | - |
| 4. | Megastin | July 20, | 3012460 | 5 | FUNGICIDE | 09/04/2002 | Opposed by Micro Labs Limited |
| | | 2015 | | | | | |
| 5. | TRIZEB | July 27, | 3017668 | 5 | FUNGICIDE | 05/03/2014 | Opposed by Indoco Remedies |
| | | 2015 | | | | | Limited |

For further details, please refer to the chapter titled "Government and other approvals" on page 449 of this Red Herring Prospectus.

Litigation by our Company

Criminal Proceedings

- 1. Our Company has filed 9 complaints before the Judicial Magistrate, First Class, Rajahmundry, Andhra Pradesh, in accordance with the provisions of Section 138 of the Negotiable Instruments Act, 1881, against various persons and entities, for dishonour of cheques issued by such third parties to our Company. The aggregate amount involved is approximately ₹ 2.47 million. These cases are currently pending at various stages of adjudication.
- 2. Our Company has filed 113 complaints before the Judicial Magistrate, First Class, Koppal, Karnataka, in accordance with the provisions of Section 138 of the Negotiable Instruments Act, 1881, against various persons and entities, for dishonour of cheques issued by such third parties to our Company. The aggregate amount involved is approximately ₹ 44.10 million. These cases are currently pending at various stages of adjudication.
- 3. Our Company has filed 120 complaints before the Judicial Magistrate, First Class, Anaparthi, Andhra Pradesh, in accordance with the provisions of Section 138 of the Negotiable Instruments Act, 1881, against various persons and entities, for dishonour of cheques issued by such third parties to our Company. The aggregate amount involved is approximately ₹ 53.14 million. These cases are currently pending at various stages of adjudication.
- 4. Criminal revision petition No. 2178/ 2012 filed by Srinivas Reddy, an employee of our Company, in his capacity as an occupier of one of the premises of our Company ("Petitioner") against Basavareddy Manjula before the High Court of Karnataka Circuit Bench Dharwad ("Respondent"). On or about February 2, 2010 a raid was conducted by the Respondent being the Insecticides Inspector and it was alleged that the Petitioner has committed an offence under section 200 of the Criminal Procedure Code read along with Section 18(1)(c), 27, 28 of the Insecticides Act by manufacturing and distributing insecticides without a permit and being in violation under the Insecticides Act. Vide the order dated January 13, 2012 passed by Judicial Magistrate First Class, Koppal in Criminal complaint No. 4/2011, the petitioner was convicted for the alleged offence and was sentenced to undergo simple imprisonment of one year and also directed to pay a fine of ₹ 0.05 million. Being aggrieved by the order passed, the Petitioner filed Criminal Appeal No. 5/ 2012 before the Additional Fast track Court, Koppal. Vide an order dated July 7, 2012 the Additional Fast Track Court, Koppal confirmed the lower court's order. The Petitioner has therefore filed the said petition for revision of the order passed by Judicial Magistrate First Class, Koppal dated January 13, 2012 passed in Criminal complaint No. 4/2011 and the order passed by Additional Fast track Court dated July 7, 2012 passed in Criminal Appeal No. 5/2012 filed by the Respondent against the Petitioner. The Petition is currently pending before the High Court of Karnataka Circuit Bench Dharwad.
- 5. Our Company ("Appellant") has filed a criminal miscellaneous petition bearing No. 44 of 2017 against Polsani Sukumar Rao and others ("Accused") before the Court of Sessions, Rajahmundry under section 372 of the Criminal Procedure Code. The matter pertains to misappropriation of the funds to the sum of ₹ 0.55 million and criminal breach of trust by the Accused, an employee of our Company, in his capacity as a Sales representative against the Company. On discovery of the crime, the Company filed a criminal complaint against the Accused in the Biccavolu Police station on July 12, 2010. A Criminal Complaint bearing No. 356 of 2010 was filed by our Company against the Accused before the Civil Judge (Junior Division) and Judicial Magistrate First Class at Anaparthi under sections 403, 408, 418, 477 read of the

Indian Penal Code against all the Accused alleging misappropriation of the funds. The I Additional Assistant Sessions Judge, Rajahmundry has *vide* order dated December 17, 2015 acquitted all the Accused. The Appellant being aggrieved has therefore appealed against the order dated December 17, 2015. The matter is presently pending for before Court of Sessions, Rajahmundry.

Civil Proceedings

- 1. Our Company has filed an original application bearing No. 29/13/PT/CH of 2013 against Controller of Patents, Chennai and Abburi Visweshawara Rao before the Intellectual Property Appellate Board at Chennai in the matter of patent no. IN 202038 registered in the name of Abburi Visweshawara Rao. Our Company has claimed that patent no. IN 202038 has been wrongfully granted to Abburi Visweshawara Rao for "a process for the manufacture of free grade Di- Calcium Phosphate" as the same was not an invention. Our Company prayed for an order for revocation of patent no. IN 202038 registered in the name of Abburi Visweshawara Rao and to award the cost in favour of our Company. The matter is currently pending before the Intellectual Property Appellate Board at Chennai.
- 2. Our Company has filed a special leave petition bearing No.19919 of 2016 against the State of Andhra Pradesh and others ("Respondents") before the Supreme Court of India to set aside the common order dated May 19, 2016 passed by the High Court of Andhra Pradesh at Hyderabad in writ petition bearing No.1950 of 2011. The matter pertains to a notice dated October 1, 2010, received by our Company from the Respondents directing our Company to submit monthly returns in Form AA along with electricity duty payment from December 29, 2009 till the date of the notice as per the provisions of the Andhra Pradesh Electricity Duty Act, 1939 and rules framed thereunder. Our Company had submitted that the Respondents had no right to demand electricity duty payment as our Company comes under the category of capital consumption. Our Company filed a Writ Petition bearing No.1950 of 2011 against the Respondents before the High Court of Andhra Pradesh at Hyderabad wherein our Company sought an injunction restraining the Respondents from demanding electricity duty and disconnection of power supply. The High Court of Andhra Pradesh vide its order dated September 27, 2011 directed the Respondents not to resort to disconnection of power supply. Thereafter the High Court of Andhra Pradesh has vide its common order dated May 19, 2016 dismissed the writ petition. Our Company being aggrieved has therefore filed the special leave petition against the order dated May 19, 2016. This matter is presently pending before the Supreme Court of India.
- 3. Our Company has filed a writ petition bearing No. 28221 of 2016 against the State of Andhra Pradesh and others ("Respondents") before the High Court of Andhra Pradesh at Hyderabad, questioning the validity of Rule 4B of Andhra Pradesh Electricity Duty Rules, 1939 as ultra vires and unconstitutional of Andhra Pradesh Electricity Duty Act, 1939 and the consequent proceeding taken by the Respondents against our Company under the said rule. Our Company has prayed for a writ of mandamus for declaring Rule 4B of Andhra Pradesh Electricity Duty Rules, 1939 as ultra vires and unconstitutional of Andhra Pradesh Electricity Duty Act, 1939 thereby setting aside the proceeding taken against our Company under the said rule and has sought an order of injunction restraining the Respondent from demanding electricity duty and disconnecting power supply. Further the High Court of Andhra Pradesh at Hyderabad has *vide* order dated August 24, 2016 directed the Respondents not to take any coercive steps to disconnect the power supply of the Company but is open to proceed to take action for recovery of arrears of electricity duty pending disposal of the matter. The matters are currently pending before the High Court of Andhra Pradesh at Hyderabad.
- 4. Our Company has filed a company petition bearing No. 231/KB/9/2018 against Amrit Feeds Limited ("Corporate Debtor") before the National Company Law Tribunal, Kolkata under the Insolvency and Bankruptcy Code, 2016. The Corporate Debtor has failed to pay its outstanding dues aggregating to the sum of ₹ 16.20 million for goods supplied by our Company. The Petition is currently pending before the National Company Law Tribunal, Kolkata.

Potential Litigation

NIL

B. LITIGATION INVOLVING OUR DIRECTORS

Cases filed against our Directors

Civil Proceedings

NIL

Criminal Proceedings

- Global Adsorbents Private Limited ("Complainant") has filed a criminal petition bearing No. 110265 of 2016 against one of our Group Entities, K.P.R. Industries, our directors, Papa Reddy Kovvuri, Venkata Mukunda Reddy Karri, Rajasekhar Reddy Kovvuri and others ("Accused") before the Chief Metropolitan Magistrate, Calcutta under section 420, 406 and 422 of the Indian Penal Code, 1860. For further details, see "Litigations involving our Group Entities - Cases filed against our Group Entities - Criminal Proceedings" on page 442 of this Red Herring Prospectus.
- 2. Graphite India Limited ("Complainant") has filed a criminal complaint no. 2041 of 2016 against one of our Group Entities, K.P.R. Industries and our directors Papa Reddy Kovvuri, Venkata Mukunda Reddy Karri, Rajasekhar Reddy Kovvuriand others ("Accused") before the Judicial Magistrate, First Class, Nashik under section 138 read with section 142 of the Negotiable Instruments Act, 1881 ("NI Act"). For further details, see "Litigations involving our Group Entities Cases filed against our Group Entities Criminal Proceedings" on page 442 of this Red Herring Prospectus.
- 3. Padala Venkata Ramareddy ("**Appellant**") has filed a criminal revision case bearing no. 1576/2014 against some of our directors i.e. Venkata Mukunda Reddy Karri, Satyanarayana Reddy Kovvuri (s/o. Veera Raghava Reddy) and others ("**Accused**") before the High Court of Hyderabad under section 372 of the Criminal Procedure Code. An FIR bearing no. 602/2007 has been registered under sections 147,148,427, 307 read along with 149 of the Indian Penal Code against all the Accused. The case was thereafter transferred to the Sessions court under case No. 175/2010 before the I Additional Assistant Sessions Judge, Rajahmundry. The I Additional Assistant Sessions Judge, Rajahmundry has *vide* order dated May 12, 2014 acquitted all the Accused. The Appellant being aggrieved has therefore appealed against the order dated May 12, 2014 before the High Court of Andhra Pradesh at Hyderabad. The matter is presently pending before High Court of Andhra Pradesh at Hyderabad.

Cases filed by our Directors

Civil Proceedings

NIL

Criminal Proceedings

NIL

Potential Litigation

NIL

C. LITIGATION INVOLVING OUR PROMOTERS

Cases filed against our Promoters

Civil Proceedings

NIL

Criminal Proceedings

 Global Adsorbents Private Limited ("Complainant") has filed a criminal petition bearing No. 110265 of 2016 against one of our Group Entities, K.P.R. Industries, our directors, Papa Reddy Kovvuri, Venkata Mukunda Reddy Karri, Rajasekhar Reddy Kovvuri and others ("Accused") before the Chief Metropolitan Magistrate, Calcutta under section 420, 406 and 422 of the Indian Penal Code, 1860. For further details, see

- "Litigations involving our Group Entities Cases filed against our Group Entities Criminal Proceedings" on page 442 of this Red Herring Prospectus.
- 2. Graphite India Limited ("Complainant") has filed a criminal complaint no. 2041 of 2016 against one of our Group Entities, K.P.R. Industries and our directors Papa Reddy Kovvuri, Venkata Mukunda Reddy Karri, Rajasekhar Reddy Kovvuri and others ("Accused") before the Judicial Magistrate, First Class, Nashik under section 138 read with section 142 of the Negotiable Instruments Act, 1881 ("NI Act"). For further details, see "Litigations involving our Group Entities Cases filed against our Group Entities Criminal Proceedings" on page 442 of this Red Herring Prospectus.
- 3. Padala Venkata Ramareddy ("**Appellant**") has filed a criminal revision case bearing no. 1576/2014 against some of our directors i.e. Venkata Mukunda Reddy Karri, Satyanarayana Reddy Kovvuri (s/o. Veera Raghava Reddy) and others ("**Accused**") before the High Court of Hyderabad under section 372 of the Criminal Procedure Code. For details of litigations proceedings involving our Promoters, see "*Litigation involving our Directors Criminal Proceedings*" on page 434 of this Red Herring Prospectus.

Cases filed by our Promoters

Civil Proceedings

NIL

Criminal Proceedings

NIL

Potential Litigaiton

NIL

D. LITIGATION INVOLVING OUR SUBSIDIARY

Cases filed against our Subsidiary

Civil Proceedings

 Our Subsidiary has filed various applications for registration of several trademarks under the Trademarks Act,1999. Several oppositions have been filed by various persons and entities, opposing registration of our Subsidiary's trademarks, alleging deceptively similar trademark and such applications are currently pending before various Trademark Registries.

The following are the details of applications made by our Subsidiary for registration of trademarks which are pending and have been objected and opposed:

| Sr. No. | Particulars of trademark | Date of Application | Applicat ion No. | Cla ss | Nature of goods | User since | Opposition made by |
|------------|-----------------------------|------------------------|------------------|-----------|-----------------|----------------|--|
| 1. | APURVA RES-PADDY SAMPADA | September 28, 2015 | 3065048 | 31 | SEEDS | 12/05/2 015 | Objected |
| 2. | ASMH777 | September 28, 2015 | 3065053 | 31 | SEEDS | 01/04/2 013 | Opposed by SGR(777) Foods Private Limited |

For further details, please refer to the chapter "Government and other approvals" on page 449 of this Red Herring Prospectus.

Criminal Proceedings

Criminal Complaint bearing No. 194 of 2015 filed by the State of Andhra Pradesh through Assistant
Director of Agriculture, Yelamanchili against M/s. Krushi Lakshmi Seeds, Tadi Ramajetle Reddy and our
Subsidiary ("Accused") before the First Additional Judicial Magistrate of First Class Vishakhapatnam.
Samples of seeds were tested and it was found that they were not in confirmatory to the prescribed
standards of germination and hence it was alleged that Accused has committed an offence under the Seeds

Act, 1966 and Seeds (Control) Order, 1983. Therefore, it is alleged that the said accused are in violation of the Seeds Act, 1966 and Seeds (Control) Order, 1983, and are punishable under the same. The complaint is currently pending before the Additional Judicial Magistrate of First Class, Vishakhapatnam.

Cases filed by our Subsidiary

Civil Proceedings

NIL

Criminal Proceedings

- 1. Our Subsidiary has filed 3 complaints before the Judicial Magistrate First Class, Anaparthi, Andhra Pradesh, in accordance with the provisions of Section 138 and 142 of the Negotiable Instruments Act, 1881, against various persons and entities, for dishonour of cheques issued by such third parties to our Company. The aggregate amount involved is approximately ₹2.00 million. These cases are currently pending at various stages of adjudication.
- 2. Our Subsidiary has filed 3 complaints before the VI Additional Judicial Magistrate First Class, Warangal, Telangana, in accordance with the provisions of Section 138 and 142 of the Negotiable Instruments Act, 1881, against various persons and entities, for dishonour of cheques issued by such third parties to our Company. The aggregate amount involved is approximately ₹ 0.70 million. These cases are currently pending at various stages of adjudication.

Potential Litigaiton

NIL

E. LITIGATION INVOLVING OUR GROUP ENTITIES

Cases filed against our Group Entities

Civil Proceedings filed against K.P.R. Chemicals Limited

1. A company petition bearing no. 1223/9/HDB/2018 has been filed by Sravanthi Infratech Private Limited ("**Operational Creditor**") against K.P.R. Chemicals Limited ("**K.P.R. Chemicals**") before the National Company Law Tribunal Hyderabad Bench, at Hyderabad under the Insolvency and Bankruptcy Code, 2016. *Vide* the said petition, the Operational Creditor has claimed that K.P.R. Chemicals has failed to pay its outstanding dues aggregating to the sum of ₹ 12,921.34 million as consideration for the work undertaken by the Operational Creditor under various engineering, procurement and construction contracts entered into between them. The petition is currently pending before the National Company Law Tribunal, Hyderabad.

Civil Proceedings filed against K.P.R. Industries (India) Limited

- 2. A petition bearing no. 53/2017 has been filed by M.K. Engineers and Controls Private Limited ("Petitioner") against K.P.R. Industries (India) Limited ("Respondent") before the Member Secretary, Micro and Small Enterprises Facilitation Council, Konkan Region, Thane under section 18(1) of Micro, Small and Medium Enterprises Development Act, 2006. The Petitioner has claimed that a payment amounting to ₹ 18.76 million has not been made by the Respondent to it towards supply of electrical panel equipments to the Respondent. The Respondent has filed a reply, *inter alia*, denying and opposing the claims made by the Petitioner. The matter is presently pending before the Member Secretary, Micro and Small Enterprises Facilitation Council, Konkan Region, Thane. Further, pursuant to a business transfer agreement dated February 18, 2019 between Grasim Industries Limited ("Grasim") and K.P.R. Industries (India) Limited and its shareholders, the identified financial liability of the matter stood transferred to Grasim.
- 3. A petition bearing no. 46 of 2016 has been filed by Chemical Process Equipments Private Limited ("Petitioner") against one of our Group Entities, K.P.R. Industries ("Respondent") before the Micro, Small, Enterprises Facilitation Council ("MSEFC"), MMR Region, Mumbai under section 18 of the Micro, Small and Medium Enterprises Development Act, 2006 ("MSMED Act") and under Maharashtra MSEFC

Rules, 2007. *Vide* the said petition, the Petitioner has claimed that a payment amounting to ₹ 30.24 million was delayed by K.P.R. Industries. Subsequently, the MSEFC passed an order dated January 29, 2018 to terminate the conciliation proceedings stating that the Respondent did not wish to settle the matter amicably and simultaneously, intitiated arbitration proceedings under section 18(3) of the MSMED Act. The matter is presently pending before the Member Secretary, MSEFC, Konkan Region, Thane acting as an Arbitrator Tribunal. Further, pursuant to a business transfer agreement dated February 18, 2019 between Grasim Industries Limited ("Grasim") and K.P.R. Industries (India) Limited and its shareholders, the identified financial liability of the matter stood transferred to Grasim. However, the Petitioner has filed an application dated April 9, 2019 bearing reference number 115184/KPR with the concerned officer of MSEFC in order to withdraw the aforesaid petition filed against the Respondent as on date.

Criminal Proceedings

- Global Adsorbents Private Limited ("Complainant") has filed a criminal petition bearing No. 110265 of 2016 against one of our Group Entities, K.P.R. Industries(India) Limited, our directors, Papa Reddy Kovvuri Venkata Mukunda Reddy Karri, Rajasekhar Reddy Kovvuri and others ("Accused") before the Chief Metropolitan Magistrate, Calcutta under section 420, 406 and 422 of the Indian Penal Code, 1860. The Complainant has alleged that the Accused has committed an offence of cheating and defrauding the Complainant by inducing them to part with goods worth ₹ 0.29 million and have failed to pay for the goods, thereby misappropriating the same. The aggregate amount involved is approximately ₹ 0.29 million. The Chief Metropolitan Magistrate, Calcutta vide order dated October 1, 2016, found a prima facie case against the accused under section 420, 406 and 422 of the Indian Penal Code, 1860. K.P.R. Industries, being aggrieved has filed a Criminal revision petition bearing no. 1461 of 2017 against the Complainant before the High Court of Calcutta under section 482 of the Code of Criminal Procedure, 1973 praying for an order for setting aside or quashing and to stay the proceeding of criminal petition bearing No. 110265 of 2016 during pendency of this matter. The High Court of Calcutta has vide order dated May 15, 2017 granted a stay of proceeding in criminal petition No. 110265 of 2016 pending before the Chief Metropolitan Magistrate, Calcutta for a period of six weeks after summer vacation or until further order, whichever is earlier. The revision petition is presently pending before High Court of Calcutta. Further, pursuant to a business transfer agreement dated February 18, 2019 between Grasim Industries Limited ("Grasim") and K.P.R. Industries (India) Limited and its shareholders, the identified financial liability of the matter stood transferred to Grasim.
- 2. Graphite India Limited ("Complainant") has filed a criminal complaint no. 2041 of 2016 against one of our Group Entities, K.P.R. Industries (India) Limited and our directors Papa Reddy Kovvuri, Venkata Mukunda Reddy Karri, Rajasekhar Reddy Kovvuri and others ("Accused") before the Judicial Magistrate, First Class, Nashik under section 138 read with section 142 of the Negotiable Instruments Act, 1881 ("NI Act"). The complaint has been filed alleging that one cheque issued by the Accused amounting to ₹ 38.57 million, issued towards payment of equipment and machinery, was dishonoured due to insufficient funds. The complaint has been filed *inter alia* praying that the Accused be summoned and tried and punished under the provisions of sections 138 and 142 of the NI Act and under section 420 of the Indian Penal Code, 1860. The complaint is pending before the Judicial Magistrate, First Class, Nashik. Further, pursuant to a business transfer agreement dated February 18, 2019 between Grasim Industries Limited ("Grasim") and K.P.R. Industries (India) Limited and its shareholders, the identified financial liability of the matter stood transferred to Grasim.

Cases filed by our Group Entities

Civil Proceedings

NIL

Criminal Proceedings

NIL

Potential Litigaiton

NIL

F. TAX MATTERS

i. Set forth below are details regarding direct tax matters, in a consolidated manner, of our Company, our Subsidiary, our Promoters, our Directors and Group Entities as on the date of this Red Herring Prospectus:

(₹ in million approximately)

| Period | Pending before | Number of cases | Amount to the extent ascertainable |
|--------------------|--------------------------------------|-----------------|------------------------------------|
| Our Company | | | |
| AY 2012-13 | Commissioner of Income Tax (Appeals) | 1 | 1.33 |
| AY 2013-14 | Commissioner of Income Tax (Appeals) | 1 | 12.72 |
| AY 2014-15 | Commissioner of Income Tax (Appeals) | 1 | 48.13 |
| AY 2015-16 | Commissioner of Income Tax (Appeals) | 1 | 62.78 |
| | Total | 4 | 124.96 |
| Our Promoters and | d Directors | | |
| | NIL | | |
| Our Group Entities | S | | |
| | NIL | | |
| Our Subsidiary | | | |
| | NIL | | |

ii. Set forth below are details regarding indirect tax matters, in a consolidated manner, of our Company, its Subsidiary, our Promoters, our Directors and Group Entities as on date of this Red Herring Prospectus:

(₹ in million approximately)

| Type of proceedings | Period | Pending before | Number of cases | Amount to the extent ascertainable |
|----------------------------|-----------------------------------|--|--------------------|------------------------------------|
| Our Company | | | | |
| Sales Tax | FY 2012-13 and FY2013-14 | Commissioner of commercial tax Odisha, Cuttack | 1 | 1.55 |
| | Total | | 1 | 1.55 |
| Central Excise | | | | |
| Cenvat on Capital | | CESTAT, Bangalore | 1 | 6.48 |
| Goods | October, 2008 to April 2010 | | | |
| Cenvat on Capital Goods | 2009 to 2011 | CESTAT, Bangalore | 1 | 0.28 |
| Cenvat on Capital Goods | July, 2009 to April, 2012 | Customs ,Central Excise & Service Tax(Appeals), Visakhapatnam | 1 | 0.45 |
| Misclassification of DCP | October 2009 to January, 2011 | CESTAT, Bangalore | 1 | 20.57 |
| Misclassification of DCP | February, 2011 to January, 2012 | CESTAT, Bangalore | 1 | 19.70 |
| Misclassification of DCP | February, 2012 to October, 2012 | CESTAT, Bangalore | 1 | 23.16 |
| Misclassification of DCP | November, 2012 to April, 2013 | CESTAT, Bangalore | 1 | 22.83 |
| Misclassification of DCP | May, 2013 to October, 2013 | CESTAT, Bangalore | 1 | 21.67 |
| Misclassification of DCP | November, 2013 to September, 2014 | CESTAT, Hyderabad | 1 | 40.23 |
| Duty on Micronutrients | April, 2007 to January, 2011 | CESTAT, Bangalore | 1 | 12.35 |
| Duty on Micronutrients | February, 2011 to January, 2012 | Customs ,Central Excise & Service Tax(Appeals), Visakhapatnam | 1 | 2.45 |
| Duty on Micronutrients | February, 2012 to January, 2013 | Customs ,Central Excise & Service Tax(Appeals), Visakhapatnam | 1 | 1.94 |
| Duty on Micronutrients | February, 2013 to October, 2013 | CESTAT, Bangalore | 1 | 0.67 |
| Duty on Micronutrients | November, 2013 to September, 2014 | CESTAT, Hyderabad | 1 | 0.53 |
| Duty on Micronutrients | November, 2012 to June, 2017 | CESTAT, Visakhapatnam | 1 | 12.36 |

| Type of proceedings | Period | Pending before | Number of cases | Amount to the extent ascertainable |
|---|-----------------------------------|---|--------------------|------------------------------------|
| Misclassification of Bio-Fertilisers | April, 2010 to February, 2011 | CESTAT, Visakhapatnam | 1 | 2.60 |
| Misclassification of Bio-Fertilisers | March, 2011 to February, 2012 | Customs ,Central Excise & Service Tax(Appeals), Visakhapatnam | 1 | 4.38 |
| Misclassification of Bio-Fertilisers | March 2012 to February 2013 | Commisioner of Central Excise, Customs & Service Tax, Visakhapatnam-II | 1 | 3.71 |
| Misclassification of Bio-Fertilisers | March, 2013 to October, 2013 | Commissioner of Central Excise, Customs & Service Tax, Visakhapatnam-II | 1 | 1.96 |
| Misclassification of Bio-Fertilisers | November, 2013 to September, 2014 | Commissioner of Central Excise, Customs & Service Tax, Visakhapatnam-II | 1 | 2.27 |
| Misclassification of Bio-Fertilisers | October, 2014 to August, 2015 | Commisioner of Central Excise & Service Tax, Kakinada | 1 | 4.39 |
| Misclassification of Bio-Fertilisers | September, 2015 to June, 2017 | Principal Commissioner of Customs and Central Tax, Vishakhapatnam | 1 | 16.15 |
| Misclassification of Bio-Fertilisers | November, 2012 to June, 2017 | Principal Commissioner of Central Tax, Vishakhapatnam | 1 | 22.07 |
| | Total | * | 23 | 243.17 |
| TOTAL | | | 24 | 244.72 |
| Our Group Entities | | | | |
| 0 01:11 | NIL | | | |
| Our Subsidiary | NIL | | | |
| | NIL | | | |

G. ACTION PENDING OR TAKEN BY A MINISTRY, GOVERNMENT DEPARTMENT, STATUTORY / REGULATORY AUTHORITIES AGAINST OUR PROMOTERS

Except as stated below, there are no litigations or legal actions pending or taken by any Ministry or Department of the Government or a statutory authority against the Promoters of our Company during the last five years immediately preceding the year of the issue of this Red Herring Prospectus and any direction issued by such Ministry or Department or statutory authority upon conclusion of such litigations or legal actions.

1. The Deputy Commissioner of Income Tax, Hyderabad, *vide* its Order dated March 19, 2014 had raised a tax liability of ₹ 4.62 million on one of our Promoter and Executive Director, Rajasekhar Reddy Kovvuri on account of loans taken by him amounting to ₹ 10 million for the assessment year 2011 – 2012. Further, the Deputy Commissioner of Income Tax, Hyderabad, *vide* its subsequent Order dated September 23, 2014 imposed a penalty of ₹3.09 million on one of our Promoter and Executive Director, Rajasekhar Reddy Kovvuri on account of concealing the particulars of income amounting to ₹ 10 million for the assessment year 2011 – 2012. Rajasekhar Reddy Kovvuri paid an amount of ₹ 3.02 million on October 15, 2014 with the State Bank of India, Bangalore. Being aggrieved, Rajasekhar Reddy Kovvuri appealed against the order dated March 19, 2014.The Commissioner of income tax, (Appeals)-2, Visakhapatnam had vide Order dated December 22, 2017 allowed the appeal and by subsequent consequential orders both dated January 22, 2018 the penalty imposed was withdrawn and an amount of ₹ 4.08 million was made repayable to Rajasekhar Reddy Kovvuri.

H. PROCEEDINGS INITIATED AGAINST OUR COMPANY FOR ECONOMIC OFFENCES

There are no proceedings initiated against our Company for any economic offences.

I. Details of default and non - payment of statutory dues by our Company.

For details of non-payment of statutory dues by our Company, refer to "Management discussion and analysis of financial condition and results of operations – Details of default, if any, including therein the amount involved,

duration of default and present status, in repayment of statutory dues or repayment of debentures or repayment of deposits or repayment of loans from any bank or financial institution" on page 410 of this Red Herring Prospectus.

J. OUTSTANDING DUES TO CREDITORS

As on March 31, 2018, our Company has 561 creditors to whom a total amount of ₹ 1,838.58 million is outstanding. Based on the Materiality Policy adopted by our Board, the threshold for material dues is 5% of total trade payable, as at March 31, 2018, i.e. 5% of ₹ 1,838.58 million which is ₹ 91.93 million, 4 are material creditors to whom total amount due is ₹ 1,285.16 million.

Further, based on available information regarding status of the creditor as defined under section 2 of the Micro, Small and Medium Enterprises Development Act, 2006, as of March 31, 2018, our Company owes outstanding dues of ₹ 15.87 million to 17 small scale undertakings. With respect to other creditors, as of March 31, 2018, our Company owes outstanding dues of ₹ 537.55 million to a total of 540 creditors.

Complete details of outstanding dues to our creditors as on March 31, 2018 are available at the website of our Company, www.kpragrochem.com. Information provided on the website of our Company is not a part of this Red Herring Prospectus and should not be deemed to be incorporated by reference. Anyone placing reliance on any other source of information, including our Company's website, www.kpragrochem.com, would be doing so at their own risk.

K. PAST INOUIRIES, INSPECTIONS OR INVESTIGATIONS UNDER THE COMPANIES ACT

There have been no inquiries, inspections or investigations initiated or conducted under the Companies Act 2013 or any previous company law in the last five years immediately preceding the year of issue of the Red Herring Prospectus in the case of Company, Promoters, Directors and its Subsidiary.

L. COMPOUNDING APPLICATIONS

Except as stated below, there have been no prosecutions filed (whether pending or not) fines imposed, compounding of offences in the last five years immediately preceding the year of this Red Herring Prospectus:

- A suo motu application was filed by our Company, Venkata Mukunda Reddy Karri, Rajasekhar Reddy Kovvuri, Papa Reddy Kovvuri and Narayana Rao Poluri (together referred to as the "Applicant") on September 30, 2015 before the before the Company Law Board, Chennai for compounding of offence in terms of section 621A read with section 205 of the Companies Act, 1956 and Regulation 14 of the company law board Regulations, 1991. The application was filed for compounding of offence for the violation of section 205(2A) of the Companies Act, 2013 read with rule 2 of the Companies (Transfer of Profits to Reserves) Rules, 1975 pertaining to the declaration and payment of dividend exceeding 10% without transferring a percentage of its profits to the reserves by our Company for the financial year 2011-2012. Subsequently, National Company Law Tribunal, Hyderabad has been constituted and the case was transferred to that tribunal. The National Company Law Tribunal, Hyderabad, vide its Order dated September 14, 2016 disposed off the application and with the liberty to pursue its remedy with Regional Director South East region, Hyderabad permitted. Therefore, our Company, Venkata Mukunda Reddy Karri, Rajasekhar Reddy Kovvuri, Papa Reddy Kovvuri and Narayana Rao Poluri (together referred to as the "Petitioners") filed a suo - motu application a new on December 21, 2017 before the Regional Director South East region, Hyderabad for compounding of offence in terms of section 621A read with section 205 of the Companies Act, 1956 /section 441 of the Companies Act, 2013. The application is currently pending before the Regional Director South East Region, Hyderabad.
- 2. A *suo motu* application was filed by our Company, Venkata Mukunda Reddy Karri, Rajasekhar Reddy Kovvuri, Papa Reddy Kovvuri and Narayana Rao Poluri (together referred to as the "**Applicants**") on September 30, 2015 before the Company Law Board, Chennai for compounding of offence in terms of section 621A read with section 192 of the Companies Act, 1956/ section 117 of the Companies Act, 2013 and regulation 14 of the Company Law Board Regulation, 1991. The application was filed for compounding of offence for the violation of 192 of the Companies Act, 1956 pertaining to the delay/ non filing of MGT -14 and Form No. 23 with the RoC by our Company. Subsequently, National Company Law Tribunal, Hyderabad has been constituted and the case was transferred to that tribunal. The National Company Law Tribunal, Hyderabad, *vide* its Order dated August 26, 2016 permitted the Applicants to

compound the violations by paying a compounding Fee of \gtrless 2.50 million by the Company and a sum of \gtrless 0.50 million by each of the remaining Applicants. The Applicants have duly paid the requisite compounding fee as per the said Order.

- A suo motu application was filed by our Company, Venkata Mukunda Reddy Karri, Rajasekhar Reddy Kovvuri, Papa Reddy Kovvuri and Narayana Rao Poluri, Aravind Seeds Private Limited, Sri Sai Swarupa Seeds Private Limited, Sri Lakshmi Poultry Complex Private Limited, Papa Reddy Poultries Private Limited, M/s. Padmaja Farms, M/s. K.P.R. Agro Inputs, M/s. Sai Lakshmi Agro Warehouse, M/s. Sai Swarupa Agro Storage, Venkata Mukunda Reddy Karri, Rajasekhar Reddy Kovvuri, Papa Reddy Kovvuri, Narayana Rao Poluri and Tetala Vanaja (together referred to as the "Applicants") on September 30, 2015 before the Company Law Board, Chennai for compounding of offence in terms of section 621A read with section 295 of the Companies Act, 1956 regulation 14 of the Company Law Board Regulation, 1991. The application was filed for compounding of offences for the violation of 295 of the of the Companies Act, 1956 pertaining to the non - compliance by grant of security, loan, guarantee (directly or indirectly) by our Company to various companies and firms in which the Directors of our Company or their relatives are interested, without obtaining prior approval from the Central Government. Subsequently, National Company Law Tribunal, Hyderabad has been constituted and the case was transferred to that tribunal. The National Company Law Tribunal, Hyderabad, vide its Order dated August 26, 2016 permitted the Applicants to compound the violations by paying a compounding Fee of ₹ 0.05 million by each of the Applicants. The Applicants have duly paid the requisite compounding fee as per the said Order.
- 4. A suo motu application was filed by our Company, Venkata Mukunda Reddy Karri, Rajasekhar Reddy Kovvuri, and Papa Reddy Kovvuri (together referred to as the "Applicants") on September 29, 2015 before the Company Law Board, Chennai for compounding of offence in terms of section 621A read with section 297 of the Companies Act, 1956 and regulation 14 of the Company Law Board Regulation, 1991. The application was filed for compounding of offence for the violation of 297 of the of the Companies Act, 1956 pertaining to the non compliance brought about by entering into contracts for sale, purchase or supply of goods, materials or services with various companies and firms in which the Directors of our Company are interested, without obtaining prior approval from the Central Government. Subsequently, National Company Law Tribunal, Hyderabad was constituted and the case was transferred to that tribunal. The National Company Law Tribunal, Hyderabad, vide its Order dated August 26, 2016 permitted the Applicants to compound the violations by paying a compounding Fee of ₹0.26 million by the Company and a sum of ₹0.26 million by each of the remaining Applicants. The Applicants haveduly paid the requisite compounding fee as per the said Order.
- 5. A *suo motu* application was filed by our Company, Venkata Mukunda Reddy Karri, Rajasekhar Reddy Kovvuri, Papa Reddy Kovvuri and Narayana Rao Poluri (together referred to as the "Applicants") on September 30, 2015 before the Company Law Board, Chennai for compounding of offence in terms of section 621A read with section 292A of the Companies Act, 1956 and Regulation 14 of the company law board Regulations, 1991. The application was filed for compounding of offence for the violation of 292A of the Companies Act, 1956 pertaining to constitution and composition of Audit Committee consisting of at least two thirds non-executive directors on the Committee after being converted into a public company with effect from December 19, 2008. Subsequently, National Company Law Tribunal, Hyderabad has been constituted and the case was transferred to that tribunal. The application is currently pending before the National Company Law Tribunal, Hyderabad.

A *suo – motu* application was filed by our Company, Venkata Mukunda Reddy Karri, Rajasekhar Reddy Kovvuri, Papa Reddy Kovvuri and Narayana Rao Poluri (together referred to as the "**Applicant**") on April 8, 2019 before the before the National Company Law Tribunal, Hyderabad for compounding of offence in terms of section 621A read with section 205 of the Companies Act, 1956 and Regulation 14 of the company law board Regulations, 1991. The application was filed for compounding of offence for the violation of section 205(2A) of the Companies Act, 2013 read with rule 2 of the Companies (Transfer of Profits to Reserves) Rules, 1975 pertaining to the declaration and payment of dividend exceeding 10% without transferring a percentage of its profits to the reserves by our Company for the financial year 2012-13. The application is currently pending before the National Company Law Tribunal, Hyderabad.

M. SURVEYS CONDUCTED UNDER THE IT ACT

Except as stated below, no surveys, inquiries, inspections or investigations initiated or conducted under the IT Act:

Survey operations were carried out by the Income Tax Department on March 19, 2015, at various premises of our Company, under section 133A of the IT Act with respect to assessment years 2009-2010 to 2014 − 2015. During the course of the survey operations, the income tax authorities impounded the books of accounts and documents and stock inventories and other items. Our Company has filed a revised return for the assessment years 2009-2010 to 2012 − 2013 under section 143(3) read with section 147 of the IT Act, with the additional tax liability of ₹48.94 million. Our Company has discharged its entire liability by paying the additional liability in various instalments.

Further, for assessment years 2013-14 and 2014-15, an additional demand of ₹ 12.72 million and ₹ 48.13 million respectively was raised by way of disallowance of depreciation, exemption under section 80IA and addition under section 14A of the IT Act. Our Company has discharged its entire liability by paying the additional demand in various instalments. However, our Company has also preferred an appeal before the CIT(A)-2, Vishakhapatnam against the above disallowances and additions made for the assessment years 2013-14 and 2014-15.

N. MATERIAL FRAUDS AGAINST OUR COMPANY

There have been no material frauds committed against our Company in the five years preceding the date of this Red Herring Prospectus.

O. MATTERS INVOLVING VIOLATION OF SECURITIES LAW

Our Company, Promoters, Subsidiary, Directors and Group Entities have not been involved in any matters pertaining to violation of securities law.

P. MATERIAL DEVELOPMENTS SINCE THE LAST BALANCE SHEET DATE

Except as stated in "Management's Discussion and Analysis of Financial Condition and Results of Operation" on page 410 of this Red Herring Prospectus, there has not arisen, since the date of the last financial statements disclosed in this Red Herring Prospectus, any circumstances which materially and adversely affect or are likely to affect our profitability taken as a whole or the value of our consolidated assets or our ability to pay our liabilities within the next 12 months.

GOVERNMENT AND OTHER APPROVALS

Our Company can undertake the Issue and our Company and Subsidiary, respectively, can undertake its respective current business activities, including on the basis of the list of material approvals provided below, and other than as stated below, no further material approvals, permissions, consents, licenses or registrations from any governmental from any regulatory authority are required to undertake the Issue or continue such business activities. Unless otherwise stated, these approvals are valid as of the date of this Red Herring Prospectus. Certain approvals may have lapsed in their normal course and our Company has either made applications to the appropriate authorities for renewal of such licenses. Such approvals obtained by our Company and which have expired and for which renewal applications have been made by our Company and our Subsidiary as of March 31, 2019, being the latest practicable date, which enabled our Company to undertake its operations, are included in this Red Herring Prospectus. For details in connection with the regulatory and legal framework within which we operate, see chapter titled "Key Regulations and Policies" on page 201.

A. Approvals in relation to the Issue

- 1. For the approvals and authorizations obtained by our Company in relation to the Issue, see "Other Regulatory and Statutory Disclosures Authority for the Issue" on page 514.
- 2. In-principle approval from the National Stock Exchange of India Limited dated May 4, 2018; and
- 3. In-principle approval from the BSE Limited dated April 25, 2018.

B. Incorporation Details

| Sr. No. | Type of License/Approval | Issuing Authority | Reference / Registration / License No. | Date of Issue | Valid upto |
|------------|---|--|--|----------------------|----------------------------------|
| 1. | Certificate of incorporation as "KPR Fertilizers Private Limited" | Registrar of Companies, Andhra Pradesh | U24129AP200 6PTC052216 | January 2, 2007 | Until cancellation or winding up |
| 2. | Certificate of change of name to "KPR Fertilizers Limited" on conversion to public limited company | Registrar of Companies, Andhra Pradesh | U24129AP200 7PLC052216 | December 19, 2008 | Until cancellation or winding up |
| 3. | Certificate of incorporation pursuant to change of name from 'KPR Fertilizers Limited' to 'K.P.R. Agrochem Limited' | Registrar of Companies, Hyderabad | U24129AP200 7PLC052216 | September 21, 2015 | Until cancellation or winding up |

C. Corporate Approvals

- 1. Permanent Account Number (PAN) AADCK0257B issued by Income Tax Department;
- 2. Tax Deduction and Collection Account Number (TAN) VPNK00709C issued by Income Tax Department for office situated at Andhra Pradesh;
- 3. Tax Deduction and Collection Account Number (TAN) BLRK10096C issued by Income Tax Department for office situated at Koppal, Karnataka;
- 4. Certificate of importer-exporter code bearing number 2607000025 dated April 2, 2007 issued by Assistant Director General of foreign trade under the provisions of The Foreign Trade (Regulation and Development) Act, 1992.
- 5. Registration certificate of goods and services tax (Madhya Pradesh) bearing number 23AADCK0257B1Z8 dated September 26, 2017 issued by Government of India, under The Central Goods and Services Tax Act, 2017.
- 6. Registration certificate of goods and services tax (Haryana) bearing number 06AADCK0257B1Z4 dated October 28, 2017 issued by Government of India, under The Central Goods and Services Tax Act, 2017.

- 7. Registration certificate of goods and services tax (Bihar) bearing number 10AADCK025B1ZF dated September 20, 2017 issued by Government of India, under The Central Goods and Services Tax Act, 2017.
- 8. Registration certificate of goods and services tax (Karnataka) bearing number 29AADCK0257B2ZV dated September 20, 2017 issued by Government of India, under The Central Goods and Services Tax Act, 2017.
- 9. Registration certificate of goods and services tax (Andhra Pradesh) bearing number 37AADCK0257B1ZZ dated October 24, 2017 issued by Government of India, under The Central Goods and Services Tax Act, 2017.
- 10. Registration certificate of goods and services tax (Tamil Nadu) bearing number 33AADCK0257B1Z7 dated September 20, 2017 issued by Government of India, under The Central Goods and Services Tax Act, 2017.
- 11. Registration certificate of goods and services tax (Punjab) bearing number 03AADCK0257B1ZA dated September 20, 2017 issued by Government of India, under The Central Goods and Services Tax Act, 2017.
- 12. Registration certificate of goods and services tax (Kerala) bearing number 32AADCK0257B1Z9 dated September 21, 2017 issued by Government of India, under The Central Goods and Services Tax Act, 2017.
- 13. Registration certificate of goods and services tax (Jharkhand) bearing number 20AADCK0257B1ZE dated September 20, 2017 issued by Government of India, under The Central Goods and Services Tax Act, 2017.
- Registration certificate of goods and services tax (Maharashtra) bearing number 27AADCK0257B1Z0 dated October 27, 2017 issued by Government of India, under The Central Goods and Services Tax Act, 2017.
- 15. Registration certificate of goods and services tax (Telangana) bearing number 36AADCK0257B1Z1 dated October 25, 2017 issued by Government of India, under The Central Goods and Services Tax Act, 2017.
- 16. Registration certificate of goods and services tax (Rajasthan) bearing number 08AADCK0257B1Z0 dated September 21, 2017 issued by Government of India, under The Central Goods and Services Tax Act, 2017.
- 17. Registration certificate of goods and services tax (Odisha) bearing number 21AADCK0257B2ZB dated August 17, 2017 issued by Government of India, under The Central Goods and Services Tax Act, 201.
- 18. Registration certificate of goods and services tax (Raipur) bearing number 22AADCK0257B2Z9 dated September 20, 2017 issued by Government of India, under The Central Goods and Services Tax Act, 2017.

Biccavolu Unit

- 19. Andhra Pradesh Profession tax payer registration certificate bearing number 37955764426 dated December 7, 2015 issued by Profession Tax officer and deputy Commercial tax officer –II, Ramachandrapuram, under the Andhra Pradesh Tax on Profession, Trade, Calling and Employment Act, 1987 and Rules framed thereunder.
- 20. Employee State Insurance Corporation registration certificate bearing number 62000320990000301 dated April 30, 2015 issued by Joint Director, Employee State Insurance Corporation, Vijayawada under the provisions of Employees' State Insurance Act, 1948.

Balabhadrapuram Unit

- 21. Employee provident fund registration certificate bearing number AP/RJY/46575/ENF/2004/2946/SRO/RJY dated December 9, 2004 issued by Regional Provident Fund Commissioner II, Rajahmundry, Andhra Pradesh under the provisions of Employees' Provident Fund and Miscellaneous Provisions Act, 1952.
- 22. Employee State Insurance Corporation registration certificate bearing number 62000321010000301 dated April 30, 2015 issued by Deputy Director, Employee State Insurance Corporation under the provisions of Employees' State Insurance Act, 1948.

Koppal Unit

- 23. Karnataka Profession tax payer registration certificate bearing number 397539365 dated February 25, 2013 issued by Profession Tax officer, under the Karnataka Tax on Profession, Trade, Calling and Employment Act, 1976 and Rules framed thereunder.
- 24. Employee provident fund registration certificate bearing number KN/BLR/59055 dated December 1, 2010 issued by Assistant Provident Fund Commissioner, S.R.O. Bellary under the provisions of Employees' Provident Fund and Miscellaneous Provisions Act, 1952.
- 25. Employee State Insurance Corporation registration certificate bearing number 58005067270000301 dated February 21, 2014 issued by Deputy Director, Employee State Insurance Corporation under the provisions of Employees' State Insurance Act, 1948.

D. Business Approvals

We are required to obtain consents, licenses, registrations, permissions and approvals for carrying out our present business activities which include, approvals for operating as a manufacturing, distribution and retailing of a wide range of crop yield enhancing and protection products which require registrations under Factories Act, 1948, Fertilizer (Control) Order, 1985, Seeds (Control) Order, 1983, Arms Rules, 1962, Legal Metrology Act, 2009, Food Safety and Standards Act, 2006, Boilers Act and Regulations, Contract Labour (Regulation and Abolition) Act, 1970, Petroleum Act and Rules, Insecticides Act, 1968 and under various state shops and establishments act as well as certain environmental approvals including registrations under the Environment (Protection) Act, 1986, Air (Prevention and Control of Pollution) Act, 1981, Water (Prevention and Control of Pollution) Act, 1974, Hazardous Wastes (Management, Handling and Transboundary Movement) Rules, 2008 and other environmental clearances. The requirement for such approvals may vary based on factors such as the legal requirement in the state in which the business of the Company is being undertaken.

We have obtained necessary consents, licenses, registrations, permissions and approvals from the governmental and other statutory and regulatory authorities that are required for carrying on our present business activities. In the event, that any of the approvals and licenses that are required for our business operations expire in the ordinary course of business, we apply for their renewal from time to time.

The material approvals obtained by our Company to carry on its business are as under -

1. Business Related Licenses

| Sr. No | Type of License/Appro val | Issuing Authority | | Reference /Registration/ License No. | Applicable Act / Regulation | Date of Issue/ Renewal | Valid up to |
|-----------|---|---------------------------------|---------|--|--|------------------------------|----------------|
| Bicc | avolu Unit | | | 22002501100 | | 210210 11 412 | |
| 1. | License to manufacture for sale (or for distribution) of Di basic Calcium Phosphate and Tri basic Calcium Phosphate | Director , drugs administration | control | 12/EG/AP/2011/B/ G | Drugs and Cosmetics Act and Rules | May 5, 2016 | April 26, 2021 |

| Sr. No | Type of License/Appro val | Issuing Authority | Reference /Registration/ License No. | Applicable Act / Regulation | Date of Issue/ Renewal | Valid up to |
|-----------|--|---|--|--|---|---------------------------------|
| 2. | Sulphur license to procure, storage, sale of sulphur, manufacture storage, consumption, sale of sulphuric acid, purchase, storage, consumption of diesel oil for generators and purchased, storage, consumption of furnace and storage of sulphuric acid, sulphur diesel and furnace oil | District Revenue Officer & Additional District Magistrate. | 65/1 EG | Arms Act, 1959 | April 24, 2017 | March 05, 2020 |
| 3. | Factory license | Deputy Chief Inspector of Factories, Kakinada | 42559 | Factories Act, 1948 | November 17, 2012 | Until cancel led |
| 4. | Certificate of manufacturing of physical/granulated mixture/organic fertilizer/ bio fertilizer | Director of Agriculture, Andhra Pradesh, Guntur | EGD/34/COMM/F M/2013/7448 | Fertilizer (Control) Order, 1985 | May 24, 2007 certificate date: August 10, 2016 | May 23, 2019 |
| 5. | Acknowledgem ent for receipt of Memorandum for manufacture of Di methyl sulphate, linear alkaline benzene sulphuric acid, ferric alum, non ferric alum, and chloro sulphuric acid | Under Secretary, Ministry of Commerce and Industry, Secretariat for Industrial Assistance | 674/SIA/IMO/2011 | - | February 25, 2011 | - |
| 6. | Acknowledgem ent for receipt of Memorandum for manufacture of mineral mixture | Under Secretary, Ministry of Commerce and Industry, Secretariat for Industrial Assistance | 1021/SIA/IMO/201 3 | - | May 13, 2013 | Valid until cancel led |
| 7. | Acknowledgem ent for receipt of Memorandum for manufacture of Di calcium phosphate | Under Secretary, Ministry of Commerce and Industry, Secretariat for Industrial Assistance | 1020/SIA/IMO/201 3 | - | May 13, 2013 | Valid until cancel led |

| Sr. No | Type of License/Appro val | Issuing Authority | Reference /Registration/ License No. | Applicable Act / Regulation | Date of Issue/ Renewal | Valid up to |
|-----------|---|--|---|-----------------------------------|------------------------------|------------------------------|
| 8. | Letter from Eastern Power Distribution Company of Andhra Pradesh Limited approving the reduction of CMD from 1000 KVA to 750 KVA. | Superintending Engineer Operation, Rajahmundry | SE/O/RJY/DE.T/A DE/Comml/F.H.T/D . No. 145/15 | - | January 24, 2015 | - |
| 9. | Certificate of verification of weitex make 60,000 kg capacity electronic lorry weigh bridge | District Inspector, Legal Metrology, Gandhipuram - 2 Rajamahendravaram | 1335535 | Legal Metrology Act, 2009 | September 12, 2018 | Septe mber 11, 2019 |
| 10. | Certificate of verification of essae make 1,00,000 kg capacity electronic lorry weigh bridge | District Inspector, Legal Metrology, Gandhipuram, Rajamahendravaram | 0908229 | Legal Metrology Act, 2009 | June 20, 2018 | June 19, 2019 |

| Sr. No | Type of License/Appro val | Issuing Authority | Reference /Registration/ License No. | Applicable Act / Regulation | Date of Issue/ Renewal | Valid up to |
|-----------|--|--|---|--|------------------------------|-------------------------|
| 11. | Certificate of verification of measuring weights of 50/10 kg and 20/25 kg | Assistant Controller, Legal Metrology, Rajamahendravaram - 3 | 0952255 | Legal Metrology Act, 2009 | March 26, 2019 | March 24, 2021 |
| 12. | Certificate of verification of electronic weighing machine make ICON with 150 kgs, 3kgs 1.5 kgs capacity | Assistant Controller, Legal Metrology, Gandhipuram – 2, Rajahmahendravaram | 1421766 | Legal Metrology Act, 2009 | August 27, 2018 | Augus t 26, 2019 |
| 13. | Certificate of verification of electronic weighing machine make ICON 150 kgs | Assistant Controller, Legal Metrology, Gandhipuram – 2, Rajahmahendravaram | 1421766 | Legal Metrology Act, 2009 | August 27, 2018 | Augus t 26, 2019 |
| 14. | Certificate of verification of Excon electronic weighing machines 30 kgs and 150 kgs | Assistant Controller, Legal Metrology, Gandhipuram – 2, Rajahmahendravaram | 1421766 | Legal Metrology Act, 2009 | August 27, 2018 | Augus t 26, 2019 |
| 15. | Certificate of verification of electronic weighing machine make ICON of 150 kg capacity | Assistant Controller, Legal Metrology, Gandhipuram – 2, Rajahmahendravaram | 1421766 | Legal Metrology Act, 2009 | August 27, 2018 | Augus t 26, 2019 |
| 16. | Certificate of verification of electronic weighing machine make ICON of 150 kgs, capacity | Assistant Controller, Legal Metrology, Gandhipuram – 2, Rajahmahendravaram | 1421766 | Legal Metrology Act, 2009 | August 27, 2018 | Augus t 26, 2019 |
| 17. | Certificate of verification of six crown make volume metric filling machine 1 kg capacity | Assistant Controller, Legal Metrology, Gandhipuram – 2, Rajahmahendravaram | 1421766 | Legal Metrology Act, 2009 | August 27, 2018 | Augus t 26, 2019 |
| 18. | Letter approving energizing of 11KV H.V. installation, M.V. installation and L.V. installation | Chief Electrical Inspector to the government | CEIG/Tech/EI EX 650V/EG-88/D. No. 1068/2015 | Electricity Act, 2003 | July 24, 2015 | - |
| 19. | License as a food business operator | Food Safety Designated Officer, East Godavari | 10115004000029 | Food Safety and Standards Act, 2006 | February 9, 2015 | Febru ary 8, 2020 |

| Sr. No | Type of License/Appro val | Issuing Authority | Reference /Registration/ License No. | Applicable Act / Regulation | Date of Issue/ Renewal | Valid up to |
|-----------|--|--|--|---|--|--|
| 20. | Letter of registration of CT Boiler with maker's no. ISX-1250/12/13 | Director of Boilers, Andhra Pradesh, Hyderabad | AP/S-91 | Boilers Act and Regulations | July 11, 2011 | - |
| 21. | Letter of registration of CT Boiler with maker's no. 22081-01,02,03 | Director of Boilers, Andhra Pradesh, Hyderabad | AP/5019 | Boilers Act and Regulations | January 4, 2011 | - |
| 22. | Permission for use of ground water for industrial purposes | Deputy Director, Ground Water Department, Andhra Pradesh | 1699/T/SW/Hg/201 2 | - | November 14, 2012 | - |
| 23. | Letter giving permission for drawl of IMLD of water from Samalkota canal, for industrial purpose | Irrigation & CAD (Reforms) Department | GO Ms. No.23 | - | February 2, 2015 | 5 years |
| | Contract workers | Asst. Labour Officer, Rayavaram | AP-004-34-005- 0437141 | Contract Labour (Regulation and Abolition) Act, 1970 | June 28, 2017 | March 31, 2020 |
| | bhadrapuram Uni | | | | | |
| 25. | Factory license | Inspector of Factories, Kakinada I | 4005 | Factories Act, 1948 | April 20, 2001 | Until cancel led or surren dered |
| 26. | Entrepreneurs Memorandum, part – 2 acknowledgeme nt for carrying on the activity of pesticides and micro nutrients | General Manager, D.I.C Kakinada | 280141200042 | - | April 24, 2007 | NA |
| | License to import and store 90.00 KL petroleum | Deputy Chief Controller of Explosives, for Joint Controller of Explosives, Chennai | P/HQ/AP/15/3928(P 18948) | Petroleum Act and Rules | July 12, 2012 renewed on January 28, 2015 | Dece mber 31, 2019 |
| 28. | NOC for occupancy to the agricultural chemical formulation plant | Asst. District Fire Officer, East Godavari District | Rc.No. 4511/EG/DFO/2018 | - | June 11, 2018 | June 10, 2019 |

| Sr. No | Type of License/Appro val | Issuing Authority | Reference /Registration/ License No. | Applicable Act / Regulation | Date of Issue/ Renewal | Valid up to |
|-----------|--|---|--|--|------------------------------|---------------------------------|
| 29. | Letter from Eastern Power Distribution Company of Andhra Pradesh Limited approving restoration of derated CMD 30 KVA to the existing CMD 100 KVA aggregating CMD 130 KVA | Superintending Engineer Operation, Rajahmundry | SE/O/RJY/DE.T/A DE/Comml/F.doc/D . No. 1985/15 | - | August 31, 2015 | Valid until cancel led |
| 30. | Certificate of verification for 5 crown make volumetric filling machine with capacity 1 kg, 250 g, 50 kg | Assistant Controller, Legal Metrology, Gandhipuram – 2 Rajahmahendravaram | 1335536 | Legal Metrology Act, 2009 | September 12, 2018 | Septe mber 11, 2019 |
| 31. | Certificate of verification for one "Sri Lakshmi Industries" make volumetric filling machine having four nozzles and six nozzles of capacity 250/500/1000 ml | Assistant Controller , Legal Metrology, (weights and measures), Gandhipuram - 2 Rajahmahendravaram | 1335533 | Legal Metrology Act, 2009 | September 12, 2018 | Septe mber 11, 2019 |
| 32. | Certificate of verification for machine having ETL make of 300 kg, 600 kg. 220g,150 kg and 3 kgs | Assistant Controller, Legal Metrology, Gandhipuram – 2, Rajahmahendravaram | 1335537 | Legal Metrology Act, 2009 | September 12, 2018 | Septe mber 11, 2019 |
| 33. | Certificate for approving the energisation of transformer, generator, M.V. load and lighting load | Electrical Inspector, Vishakhapatnam | EI/VSP/TECH/HT/ 1147/RJY/D. No. 1117/09 | Electricity Act and Rules | June 20, 2009 | - |
| 34. | License as a food business operator | Food Safety, Designated Officer, East Godavari | 10115004000028 | Food Safety and Standards Act, 2006 | February 9, 2015 | Febru ary 8, 2020 |
| 35. | Permission for use of ground water for industrial purposes | Deputy Director, Ground Water Department, Andhra Pradesh | 1562/T1/HG/Industr ies/2012 | - | August 29, 2012 | - |

| Sr. No | Type of License/Appro val | Issuing Authority | Reference /Registration/ License No. | Applicable Act / Regulation | Date of Issue/ Renewal | Valid up to |
|-----------|---|---|--|---|------------------------------|--|
| 36. | Employment of Contract workers | Asst. Labour Officer, Rayavaram | AP-04-34-006- 0437154 | Contract Labour (Regulation and Abolition) Act, 1970 | June 28, 2017 | March 31, 2020 |
| | pal Unit | | | | | |
| 37. | Entrepreneurs Memorandum part II to set up manufacture enterprise for the manufacturing of sulphuric acid | Joint Director District Industries Center, Koppal | 290071300005 | - | March 26, 2013 | Until cancel led or surren dered |
| 38. | Entrepreneurs Memorandum part II to set up manufacture enterprise for the manufacturing of di-calcium phosphate, single super phosphate Amended the certificate on March 5, 2013 to add manufacturing | Joint Director District Industries Center, Koppal | 290071200216 | | February 4, 2012 | Until cancel led or surren dered |
| 39. | of gypsum Entrepreneurs Memorandum part II to set up manufacture enterprise for the manufacturing of fertilizer, NPK Complex | Joint Director District Industries Center, Koppal | 290071200146 | - | July 8, 2010 | Until cancel led or surren dered |
| 40. | Office memorandum for induction of SSP unit of the Company under nutrient based subsidy policy for decontrolled P&K fertilizers with permission to operate the plant at a capacity of 60,000 MTPA on provisional basis. | Under Secretary to the Government of India, Ministry of Chemicals and Fertilizers | F. No. 19011/18/ 2010 – MPR | Nutrient based subsidy policy for SSP | August 23, 2012 | NA |

| Sr. | Type of | Issuing Authority | Reference | Applicable | Date of | Valid |
|-----|-------------------------------|--|-------------------------------|--------------------------|---------------------|----------------|
| No | License/Appro val | | /Registration/ License No. | Act / Regulation | Issue/ Renewal | up to |
| 41. | | Deputy Chief Electrical Inspector, | DCEI/AEI-T/TEC-5 | Electricity | February | _ |
| | memorandum | Bellary | (54)/2012-13/4125- | Rules | 21, 2013 | |
| | for | | 30 | | | |
| | commissioning | | | | | |
| | 1x950 KVA, 11 KV/ 433V | | | | | |
| | transformer | | | | | |
| | center and | | | | | |
| | connected electrical | | | | | |
| | equipments | | | | | |
| 42. | Certificate for | Office of the Executive Engineer | 2012-13/5680 | - | November | - |
| | sanctioning the | Electricity, O&M division, | | | 9, 2012 | |
| | additional power supply to | GESCOM Limited, Koppal | | | | |
| | the extent of | | | | | |
| | 600 KVA CD | | | | | |
| 43. | License to | Chief Controller of Explosives, HQ, | P/HQ/KA/15/2711(| Petroleum | September | Dece |
| | import and store 100 KL | Nagpur | P297726) | Act and Rules | 14, 2012 renewed | mber 31, |
| | petroleum in | | | 114105 | on | 2027 |
| | the installation | | | | November | |
| 44 | NOC for | Office of the Chief Fire Officer, | No.17:CFO/NOC/H | Petroleum | 24, 2017 January | Januar |
| 44. | storage of | Karnataka Fire and Emergency | SD/2019 | Act and | 25, 2019 | y 24, |
| | 20KL HSD | Services Kalaburagi Zone, | | Rules | , | 2020 |
| | NOC | Kalaguragi | DEM/DEM/11/0011 | D . 1 | 14 1 22 | X 7 1 1 1 |
| 45. | NOC for storage of | Deputy Commissioner and District Magistrate, Koppal | REV/PTM/11/2011- 11 | Petroleum Rules, 2002 | March 23, 2013 | Valid until |
| | methanol | Wagistrate, Roppur | 11 | Rules, 2002 | 2013 | withdr |
| | underground | | | | | awn |
| | with storage | | | | | |
| | tank capacity of 100KL | | | | | |
| 46. | License for | Office of the Chief Fire Officer, | No. 16: | Arms Act, | January | Januar |
| | storage of 1000 | Karnataka Fire and Emergency | CFO/NOC/Solvents | 1959 | 25, 2019 | y 24, |
| | tones of sulphur | Services Kalaburagi Zone, Kalaguragi | /2019 | | | 2020 |
| 47. | Certificate of | Assistant Controller of Legal | 9120180335095 | Legal | November | Nove |
| | verification of | Metrology, Raichur | | Metrology | 16, 2018 | mber |
| | Essae Teroaka make 6 kgs, | | | Act, 2009 | | 15, 2019 |
| | 0.22g, 100t | | | | | 2019 |
| | capacity and Sri | | | | | |
| | Laxmi make | | | | | |
| | 200 - kg, 1000 kg capacity | | | | | |
| 48. | Certificate of | Assistant Controller of Legal | 9120170333725 | Legal | November | Nove |
| | verification of | Metrology, Raichur | | Metrology | 24, 2017 | mber |
| | Iron Hexagonal | | | Act, 2009 | | 23, |
| | Weight 20 kg/50 | | | | | 2019 |
| 49. | Certificate of | Assistant Controller of Legal | 9120180335096 | Legal | November | Nove |
| | verification of | Metrology, Raichur | | Metrology | 16, 2018 | mber |
| | 9999.99 I Cap MIDCO HSD/1 | | | Act, 2009 | | 15, 2019 |
| | Nozzle | | | | | 2019 |
| | 1102210 | | | | | |

| Sr. No | Type of License/Appro val | Issuing Authority | Reference /Registration/ License No. | Applicable Act / Regulation | Date of Issue/ Renewal | Valid up to |
|-----------|--|--|--|---|------------------------------|---------------------------------|
| 50. | License for digging well/ ringwell for 70- 75 meters for the use of water for industry/ commercial/ entertainment or other use | Designated Officer and Senior Geologist, Karnataka water source Department | Ga. Bhu.E/Ko. Kha.Ba.2012 - 13/543 | - | June 6, 2012 | - |
| 51. | Registration and declaration certificate for the packing and manufacture unit for fertilizers and animal food products | Deputy Controller, Gulbarga division | KAMA E/U NIGU/PYA NOMPU/2R- 219/2010-11 | Legal Metrology (Packaging Commoditie s) Rules, 1977 | September 27, 2010 | Valid until cancel led |
| 52. | Non-automatic weighing instruments 200 kgs and 300 kgs Sri Laxmi Digital | Assistant Controller & Legal Metrology, Raichur | 9120180334895 | Legal Metrology Act, 2009 | September 19, 2018 | Septe mber 18, 2019 |
| 53. | Certificate for use of boiler HMT with W/W/Furnace | Senior Assistant Director of Boilers, Hubli Division | KTK 4077 | Boilers Act, 1923 | April 10, 2018 | April 09, 2019 |
| 54. | Certificate for use of economizer gilled tube type | Senior Assistant Director of Boilers, Hubli division | KTK E-102 | Boilers Act, 1923 | April 22, 2017 | April 21, 2019 |
| 55. | Certificate for use of boiler WT-WH boiler with SD and SH | Senior Assistant Director of Boilers, Hubli division | KTK4102 | Boilers Act, 1923 | April 10, 2018 | April 09, 2019 |
| 56. | License as food business operator | Food Safety Designated Officer, Bellary | 11216321000080 | Food Safety and Standards Act, 2006 | August 24, 2016 | Augus t 23, 2021 |
| 57. | Environmental clearance letter for expansion of SSP and addition of synthetic organic chemicals | Additional Director, Ministry of Environment, Forest and Climate change | J-11011/220/2012- IA-II (I) | - | September 30, 2015 | - |
| 58. | Employment Of contract labour | Assistant Labour Commissioner and Licensing Authority | ALCK/KOP/PE- 04/2015 | Contract Labour (Regulation and Abolition) Act, 1970 | September 23, 2015 | - |

2. Insecticides Related Licenses

| Sr. No. | Type of License/ Approval | Issuing Authority | Reference/ Registration/ | Applicable Act/ | Date Issue/ | of | Valid upto |
|------------|------------------------------|----------------------|-----------------------------|--------------------|----------------|----|------------|
| | | | License No. | Regulation | Renewal | | |
| 1 | Principal certificate for | Commissioner | 256/2002-2003 | Insecticides | - | | Permanent |
| | distributor, direct | and Director of | | Act, 1968 | | | |

| Sr. No. | Type of License/ Approval | Issuing Authority | Reference/ Registration/ | Applicable Act/ | Date of Issue/ | Valid upto |
|------------|---|---|-----------------------------|---|---|--|
| 1,0, | PP | 1200210210 | License No. | Regulation | Renewal | |
| | retailer, dealer and manufacturer for marketing pesticides | Agriculture, Andhra Pradesh, Hyderabad | | | | |
| 2 | License to manufacture insecticides | Commissioner & Director of Agriculture, Andhra Pradesh | 256/2002-2003 | Insecticides Act, 1968 | March 04, 2002 last renewed on September 14, 2017 | Validity of the license is subject to the condition of furnishing of PCB consent order beyond April 30, 2027 |
| 3 | Office memorandum for induction of Company into concession scheme of decontrolled P&K fertilizers for import of P&K fertilizers with immediate effect | Under Secretary to the Government of India | 19011/2/2009-MPR | Concession scheme of decontrolled P&K fertilizers | May 4, 2009 | NA |

a) Certificate of Registration of following insecticides manufactured at Balabhadrapuram Unit issued by Secretary, Central Insecticides Board and Registration Committee under the Insecticides Act, 1968 and Insecticides Rules, 1971 and the same are valid until cancelled:

| Sr. No. | Type of License/ Approval | Reference/ Registration/ License No. | Date of Issue/ Renewal | Shelf life of the insecticide |
|------------|--|---|---------------------------|----------------------------------|
| 1 | Certificate of registration of atrazine 50% WP # | CIR-36, 272/ 2001 - Atrazine (WP) – 253 | - | 2 years |
| 2 | Certificate of registration of fenthion 82.5% EC# | CIR-111613/ 2014 – Fenthion (EC) (344)-5 | March 5, 2014 | 2 years |
| 3 | Certificate of registration of lufenuron 5.4% EC# | CIR-111620/ 2014 – Lufenuron (EC) (344)-9 | March 5, 2014 | 2 years |
| 4 | Certificate of registration of acetamiprid 20% SP# | CIR-50,412/ 2005 – Acetamiprid (SP) (252) – 314 | June 9, 2005 | 2 years |
| 5 | Certificate of registration of captan 70% and hexaconazole 5% WP# | CIR-111618/ 2014 Captan + Hexaconazole (WP) (344)-31 | March 5, 2014 | 2 years |
| 6 | Certificate of registration of neem oil based E.C containing Azadirachtin 0.03% (300 PPM) min# | CIR-37, 808/2002/Azadirachtin (EC)-449 | April 26, 2002 | 1 year |
| 7 | Certificate of registration of acephate 25% + fenvalerate 3% E.C# | CIR-104731/ 2013 Acephate + Fenvalerate% (EC) (335) – 2 | February 14, 2013 | 2 years |
| 8 | Certificate of registration of acephate 75% SP*# | CIR-37, 805/ 2002 Acephate (SP) – 843 | April 26, 2002 | 2 years |
| 9 | Certificate of registration of alphamethrin 10% E.C# | CIR-60, 861/ 2008 - Alphamethrin (EC) (292) – 682 | September 19, 2008 | 2 years |
| 10 | Certificate of registration of anilofos 30% E.C# | CIR-61, 817/ 2009 - Anilofos (EC) (296) - 576 | March 17, 2009 | 2 years |
| 11 | Certificate of registration of Neem seed kernel based EC containing Azadirachtin 0.15% EC min# | CIR-38, 533/ (219)/ 2002/- Azadirachtin (EC)-468 | July 15, 2002 | 1 year |
| 12 | Certificate of registration of buprofezin 25% SC# | CIR-60, 865/ 2008 - Buprofezin (SC)(292)-49 | September 19, 2008 | 2 years |
| 13 | Certificate of registration of butachlor 50% EC# | CIR-36, 271/ 2001 - Butachlor (EC)-1253 | - | 2 years |
| 14 | Certificate of registration of captan 50% WP# | CIR-61, 819/ 2009 - Captan (WP)(296)-282 | March 17, 2009 | 2 years |
| 15 | Certificate of registration of Carbendazim 12% + Mancozeb 63% WP# | CIR-37,796/ 2002 - Carbendazim + Mancozeb (WP) -810 | April 26, 2002 | 1 year |
| 16 | Certificate of registration of Carbofuran 3% CG# | CIR-53,652/ 2006 - Carbofuram 3% CG (263)-549 | June 27, 2006 | 2 years |

| Sr. No. | Type of License/ Approval | Reference/ Registration/ License No. | Date of Issue/ Renewal | Shelf life of the insecticide |
|------------|--|--|---------------------------|----------------------------------|
| 17 | Certificate of registration of Cartap Hydrochloride 4% GR# | CIR-50,409/ 2005 - Cartap Hydrochloride (GR) (252) – 694 | June 9, 2005 | 2 years |
| 18 | Certificate of registration of Cartap Hydrochloride 50% SP# | CIR-53,545/ 2006 - Cartap Hydrochloride (SP) (263) – 755 | June 19, 2006 | 2 years |
| 19 | Certificate of registration of Chloropyrifos 50% EC# | CIR-59,181/ 2008 - Chloropyrifos (EC)(286) - 3243 | March 28, 2008 | 2 years |
| 20 | Certificate of registration of Chloropyrifos 50% + Cypermethrin 5% EC# | CIR-59,180/ 2008 - Chloropyrifos + | March 28, 2008 | 2 years |
| 21 | Certificate of registration of Chloropyrifos | Cypermethrin(EC)(286) – 3242 CIR-36,479/ 2001 - | | 2 years |
| | 20% EC* # | Chloropyrifos (EC) – 2145 | | |
| 22 | Certificate of registration of Copper Oxychloride 50% WP# | CIR-60,863/ 2008 - Copper Oxychloride (WP)(292) - 985 | September 19, 2008 | 2 years |
| 23 | Certificate of registration of Cypermethrin 10% EC# | CIR-38,016 - 2002/ Cypermethrin EC – 1732 | May 10, 2002 | 2 years |
| 24 | Certificate of registration of Cypermethrin 25% EC*# | CIR-52,504/- 2006- Cypermethrin (EC)(260) – 2292 | February 24, 2006 | 2 years |
| 25 | Certificate of registration of Deltamethrin 1% + Triazophos 35% EC# | CIR-55,575/ 2006 - Deltamethrin + Triazophos (EC)(269) – 995 | November 28, 2006 | 2 years |
| 26 | Certificate of registration of Dichlorvos 76% EC*# | CIR-38,580/ (219)/2002 - Dichlorvos (EC) – 797 | July 15, 2002 | 1 year |
| 27 | Certificate of registration of Dicofol 18.5% EC*# | CIR-38,634/ (219)/2002 - Dicofol (EC) – 452 | August 22, 2002 | 2 years |
| 28 | Certificate of registration of Dimethoate 30% EC# | CIR-55,577/ 2006 - Dimethoate (EC) (269) - 1069 | November 28, 2006 | 1 year |
| 29 | Certificate of registration of emamectin benzoate 5% SG# | CIR-65, 357/ 2010 - emamectin benzoate (SG)(310)-62 | December 23, 2010 | 2 years |
| 30 | Certificate of registration of diuron 80% WP# | CIR-108881/ 2013 - Diuron | August 30, 2013 | 1 year |
| 31 | Certificate of registration of Carbendazim | (WP) (341)-2 CIR-37,807/ 2002 - | April 9, 2002 | 2 years |
| 32 | 50% WP*# Certificate of registration of Ethephon | Carbendazim WP – 811 CIR-62,578/ 2009 - Ethephon (SL)(200) 207 | May 31, 2009 | 1 year |
| 33 | 39% SL# Certificate of registration of Ethion 40% + | (SL)(299) – 297 CIR-59,167/ 2008 - Ethion + | March 28, 2008 | 2 years |
| 34 | Cypermethrin 5% EC# Certificate of registration of Ethion 50% | Cypermethrin (EC)(286) - 840 CIR-59,179/ 2008 - Ethion (EC) | March 28, 2008 | 2 years |
| 35 | EC# Certificate of registration of Fenvalerate | (286) – 841 CIR-37,798/ 2002 - Fenvalerate | April 26, 2002 | 2 years |
| 36 | 20% EC*# Certificate of registration of Fenvalerate | EC – 1679 CIR-108879/ 2013 - Fenvalerate | August 30, 2013 | 2 years |
| 37 | 0.4% DP# Certificate of registration of Fipronil 5% | (DP) (341)-3 CIR-61,821/ 2009 - Fipronil (SC) | March 17, 2009 | 1 year |
| 38 | SC# Certificate of registration of | (296) – 294 CIR-64,779/ 2010 - | August 23, 2010 | 2 years |
| 39 | Flubendiamide 39.35% SC# Certificate of registration of Glyphosate | Flubendiamide SC (310)-5 CIR-37,801/ 2002 - Glyphosate | April 26, 2002 | 2 years |
| 40 | 41% SL* # Certificate of registration of hexaconazole | SL – 226 CIR-37,184/ 2001 - | February 14, | 2 years |
| .0 | 5% EC (systematic fungicide)# | Hexaconazole (EC) - 89 | 2002 | = 5 |
| 41 | Certificate of registration of hexaconazole 5% SC# | CIR-55,576/ 2006 - Hexaconazole (SC) (269) - 397 | November 28, 2006 | 2 years |
| 42 | Certificate of registration of hexaconazole 4% + zineb 68% WP# | CIR-101915/ 2012 - | March 14, 2012 | 2 years |
| 12 | | hexaconazole + zineb (WP) (324) -1 CID 42 057/2002 Imidealamid | Echanic 26 | 2 **** |
| 43 | Certificate of registration of Imidacloprid 17.8% SL# | CIR-43,057/ 2003 - Imidacloprid (SL) (227) - 374 | February 26, 2003 | 2 years |
| 44 | Certificate of registration of Indoxacarb 14.5% SC# | CIR-50,483/ 2005 - Indoxacarb (SC) (246) - 207 | July 6, 2005 | 2 years |
| 45 | Certificate of registration of Isoprothiolane 40% EC# | CIR-50,411/ 2005 - Isoprothiolane (EC)(252) - 16 | June 9, 2005 | 2 years |
| 46 | Certificate of registration of Kasugamycin 3% SL# | CIR-65,760/ 2011 - Kasugamycin (SL) (314) -31 | March 15, 2011 | 2 years |

| Sr. No. | Type of License/ Approval | Reference/ Registration/ License No. | Date of Issue/ Renewal | Shelf life of the insecticide |
|------------|---|--|---------------------------|-------------------------------|
| 47 | Certificate of registration of Lambda Cyhalothrin 2.5% EC# | CIR-52,503/ 2006 - Lambda Cyhalothrin (EC)(260) - 427 | February 21, 2006 | 2 years |
| 48 | Certificate of registration of Lambda Cyhalothrin 5% EC# | CIR-52,505/ 2006 - Lambda Cyhalothrin (EC)(260) - 428 | February 21, 2006 | 2 years |
| 49 | Certificate of registration of Malathion 5% DP*# | CIR-36,481/ 2001 - Malathion (DP) – 2156 | - | 1 year |
| 50 | Certificate of registration of Benfuracarb 3% GR# | CIR-108884/ 2013 - Benfuracarb (GR) (341) -2 | August 30, 2013 | 2 years |
| 51 | Certificate of registration of Metribuzin 70% WP# | CIR-100648/ 2011 - Metribuzin (WP) (319) -1 | December 29, 2011 | 1 year |
| 52 | Certificate of registration of Thiophanate Methyl 70% WP# | CIR-38, 769/ 2002 - Thiophanate Methyl (WP)(220) - 143 | September 17, 2002 | 2 years |
| 53 | Certificate of registration of Carbosulfan 25% EC# | CIR-101342/ 2012 - Carbosulfan (EC) (324) -1 | February 8, 2012 | 2 years |
| 54 | Certificate of registration of Imidacloprid 70% WG# | CIR-65,758/ 2011 - Imidacloprid (WG) (314) -1483 | March 15, 2011 | 2 years |
| 55 | Certificate of registration of Carbosulfan 6% G# | CIR-108878/ 2013 - Carbosulfan (G) (341) – 2 | August 30, 2013 | 2 years |
| 56 | Certificate of registration of Carbendazim 5% GR# | CIR-108882/ 2013 - Carbendazim (GR) (341) - 5 | August 30, 2013 | 2 years |
| 57 | Certificate of registration of Alachlor 50% EC# | CIR-104783/ 2013 - Alachlor (EC) (335) - 1 | February 18, 2013 | 2 years |
| 58 | Certificate of registration of Chlorpyriphos 10% GR# | CIR-36, 480/ 2001 - Chlorpyriphos (GR) - 2146 | - | 2 years |
| 59 | Certificate of registration of Dodine 65% WP# | CIR-108874/ 2013 - Dodine (WP) (341) - 2 | August 30, 2013 | 2 years |
| 60 | Certificate of registration of Dinocap 48% EC# | CIR-109317/ 2013 - Dinocap (EC) (341) - 2 | September 10, 2013 | 2 years |
| 61 | Certificate of registration of Ediphenphos 50% EC# | CIR-104785/ 2013 - Ediphenphos (EC) (335) - 1 | February 18, 2013 | 2 years |
| 62 | Certificate of registration of Ethephon 10% paste# | CIR-108880/ 2013 - Ethephon (Paste) (341) – 2 | August 30, 2013 | 1 year |
| 63 | Certificate of registration of Fipronil 0. 3% GR# | CIR-104787/ 2013 - Fipronil (GR) (335) - 1 | February 18, 2013 | 1 year |
| 64 | Certificate of registration of Fenarimol 12% EC# | CIR-109318/ 2013 - Fenarimol (EC) (341) - 2 | September 10, 2013 | 2 years |
| 65 | Certificate of registration of Gibberellic Acid 0.001% L# | CIR-108875/ 2013 - Gibberellic Acid (L)(341) – 2 | August 30, 2013 | 3 years |
| 66 | Certificate of registration of Imidacloprid 2.15% Gel# | CIR-108876/ 2013 - Imidacloprid (Gel) (341) – 5 | August 30, 2013 | 3 years |
| 67 | Certificate of registration of Indoxacarb 14.5% + Acetamiprid 7.7.% SC# | CIR-104789/ 2013 - Indoxacarb + Acetamiprid (335) - 1 | February 18, 2013 | 2 years |
| 68 | Certificate of registration of Linuron 50% WP# | CIR-108883/ 2013 - Linuron (WP) (341) – 1 | August 30, 2013 | 2 years |
| 69 | Certificate of registration of Metolachlor 50% EC# | CIR-104786/ 2013 - Metolachlor (EC) (335) – 1 | February 18, 2013 | 2 years |
| 70 | Certificate of registration of Oxydemeton Methyl 25% EC*# | CIR-37, 186/ 2001 - Oxydemeton Methyl (BC) – 230 | February 14, 2002 | 1 year |
| 71 | Certificate of registration of Monocrotophos 36% SL*# | CIR-36, 478/ 2001 - Monocrotophos (SL) – 1511 | January 5, 2009 | 1 year |
| 72 | Certificate of registration of Phenthoate 2% DP# | CIR-104729/ 2013 - Phenthoate (DP) (335) - 1 | February 14, 2013 | 1 year |
| 73 | Certificate of registration of Trifluralin 48% EC# | CIR-108877/ 2013 - Trifluralin (EC) (341) - 2 | August 30, 2013 | 2 years |
| 74 | Certificate of registration of Tebuconazole 2% DS# | CIR-111158/ 2014 - Tebuconazole (DS)(344) – 19 | February 12, 2014 | 2 years |
| 75 | Certificate of registration of Cyfluthrin 5% EW# | CIR-110623/ 2013 - Cyfluthrin (EW) (343) – 3 | December 16, 2013 | 2 years |
| 76 | Certificate of registration of Triadimefon 25% WP# | CIR-111619/ 2014 - Triadimefon (WP) (344) - 4 | March 5, 2014 | 2 years |

| Sr. No. | Type of License/ Approval | pproval Reference/ Registration/ Date License No. Renew | | Shelf life of the insecticide |
|------------|---|---|-----------------------|----------------------------------|
| 77 | Certificate of registration of Pendimethalin 30% + Imazethapyr 2% EC# | CIR-111617/ 2014 - Pendimethalin + Imazethapyr (EC) (344) – 35 | March 5, 2014 | 2 years |
| 78 | Certificate of registration of Malathion 50% EC# | CIR-60,862/ 2008 - Malathion (EC) (292) – 2518 | September 19, 2008 | 1 year |
| 79 | Certificate of registration of Metalaxyl 35% WS# | CIR-60,864/ 2008 - Metalaxyl (WS) (292) – 522 | September 19, 2008 | 1 year |
| 80 | Certificate of registration of Metalaxyl 8% + Mancozeb 64% WP# | CIR-61,818/ 2009 - Metalaxyl + Mancozeb (WP) (296) - 547 | March 17, 2009 | 1 year |
| 81 | Certificate of registration of Mancozeb 75% WP*# | CIR-38605/ (219)/2002 - Mancozeb (WP) - 779 | July 15, 2002 | 1 year |
| 82 | Certificate of registration of Methomyl 40% SP# | CIR-62,577/ 2009 - Methomyl (SP) (299) – 130 | May 31, 2009 | 2 years |
| 83 | Certificate of registration of Paraquate Dichloride 24% SL# | CIR-43,059/ 2003 - Paraquate Dichloride (SL) – (227) – 134 | February 26, 2003 | 2 years |
| 84 | Certificate of registration of Pendimethalin 30% EC# | CIR-61,820/ 2009 – Pendimethalin (EC) (296) – 284 | March 17, 2009 | 2 years |
| 85 | Certificate of registration of Phorate 10% CG# | CIR-36,484/ 2001 - Phorate (CG) - 791 | - | 1 year |
| 86 | Certificate of registration of Phosalone 35% EC*# | CIR-38,027/ 2002 - Phosalone (EC) – 167 | May 10, 2002 | 2 years |
| 87 | Certificate of registration of Phosphamidon 40% SL# | CIR-50,484/ 2005 - Phosphamidon (SL) (246) – 677 | July 06, 2005 | 2 years |
| 88 | Certificate of registration of Profenofos 40% + Cypermethrin 4% EC# | CIR-65,759/ 2011 - Profenofos + Cypermethrin (EC) (314) – 1008 | March 15, 2011 | 1 1/2 years |
| 89 | Certificate of registration of Propargite 57% EC# | CIR-101343/ 2012 - Propargite (EC) (324) – 1 | February 08, 2012 | 2 years |
| 90 | Certificate of registration of Propiconazole 25% EC# | CIR-55,579/ 2006 - Propiconazole (EC) (269) – 130 | November 28, 2006 | 2 years |
| 91 | Certificate of registration of Profenophos 50% EC# | CIR-52,506/ 2006 - Profenophos (EC)(260) - 648 | February 21, 2006 | 1½ years |
| 92 | Certificate of registration of Quinalphos 25% EC# | CIR-53,535/ 2006 - Quinalphos (EC) (263) – 1625 | June 19, 2006 | 1 year |
| 93 | Certificate of registration of Quinalphos 5% granules# | CIR-104782/ 2013 - Quinalphos (granules)(335) – 1 | February 18, 2013 | 1 year |
| 94 | Certificate of registration of Spinosad 45% SC# | CIR-48,546/ 2004 - Spinosad (SC)(246) – 165 | September 08, 2004 | 2 years |
| 95 | Certificate of registration of Sulphur 80% WDG# | CIR-64,866/ 2010 - Sulphur (WDG) (310) – 1912 | August 13, 2010 | 2 years |
| 96 | Certificate of registration of Sulphur 80% WP*# | CIR-37,445/ 2002 - Sulphur (WP) – 884 | February 21, 2002 | 1 year |
| 97 | Certificate of registration of Sulphur 85% DP*# | CIR-38,606/ (219)/2002 - Sulphur (DP) - 913 | July 15, 2002 | 1 year |
| 98 | Certificate of registration of Thiamethoxam 25% WG# | CIR-59,178/ 2008 – Thiamethoxam (WG) (286) – 322 | March 28, 2008 | 2 years |
| 99 | Certificate of registration of Thiodicarb 75% WP*# | CIR-38,967/ 2002 (220) - Thiodicarb (WP) - 6 | August 2, 2002 | 2 years |
| 100 | Certificate of registration of Thiram 75% WS# | CIR-104784/ 2013 - Thiram (WS) (335) - 1 | February 18, 2013 | 1 year |
| 101 | Certificate of registration of Triazophos 40% EC# | CIR-53,544/ 2006 - Triazophos (EC) (263) – 572 | June 19, 2006 | 1 year |
| 102 | Certificate of registration of Tricyclazole 75% WP# | CIR-37,111/ 2001 - Tricyclazole (WP) – 35 | | 2 years |
| 103 | Certificate of registration of Validamycin 3% L# | CIR-43,058/ 2003 - Validamycin (L) (227) – 29 | February 26, 2003 | 2 years |
| 104 | Certificate of registration of 2,4D amine salt 58% SL# | CIR-100553/ 2011-2-4-D amine salt (SL) (318) – 1 | December 26, 2011 | 2 years |
| 105 | Certificate of registration of 2,4D sodium salt 80% WP# | CIR-55,578/ 2006-2-4-D sodium salt (WP) (269) – 1159 | November 28, 2006 | 2 years |

| Sr. No. | Type of License/ Approval | Reference/ Registration/ License No. | Date of Issue/ Renewal | Shelf life of the insecticide |
|------------|---|---|---------------------------|----------------------------------|
| 106 | Certificate of registration of bifenthrin 10% EC# | CIR-111159/ 2014-2-4-D Bifenthrin (EC) (344) – 41 | February 12, 2014 | 2 years |
| 107 | Certificate of registration of Metsulfron Methyl 20% WP# | CIR-111157/ 2014 Metsulfron Methyl (WP) (344) – 19 | February 12, 2014 | 2 years |
| 108 | Certificate of registration of Tricyclazole 18% + Mancozeb 62% WP# | CIR-111616/ 2014 Tricyclazole + Mancozeb (WP) (344) – 53 | March 05, 2014 | 2 years |
| 109 | Certificate of registration of Lambdacyhalothrin 10% WP# | CIR-111614/ 2014 Lambdacyhalothrin (WP) (344) – 10 | March 05, 2014 | 2 years |
| 110 | Certificate of registration of Sulphur 55.16% SC# | CIR-111615/ 2014 Sulphur (SC) (344) – 83 | March 05, 2014 | 2 years |
| 111 | Certificate of registration of Propineb 70% WP# | CIR-111156/ 2014 Propineb(WP) (344) – 4 | February 12, 2014 | 2 years |
| 112 | Certificate of registration of Pretilachlor 30.7% EC# | CIR-62,579/2009- Pretilachlor (EC)(299)-393 | May 31, 2009 | 3 years |
| 113 | Certificate of registration of Pretilachlor 50% EC# | CIR-50,410/2005- Pretilachlor (EC)(252)-219 | June 09, 2005 | 2 years |
| 114 | Certificate of registration of carbendazim technical for import only | CIR – 64,459/2010 – Carbendazim (T) (309) - 1391 | August 25, 2010 | 2 years |
| 115 | Certificate of registration of cartap hydrochloride technical import | CIR - 100176/2010 - Cartap Hydrochloride technical import - (312) - 1 | December 20, 2011 | 2 years |
| 116 | Certificate of registration of Carboxin 17.5% + Thiram 17.5% FF# | CIR - 111750/2014 – Carboxim + Thiram (FF) (344) - 11 | March 10, 2014 | 2 years |
| 117 | Certificate of registration of Chlorimuron Ethyl 25% WP# | CIR – 111748/2014- Chlorimuron Ethyl (WP) (344) – 10 | March 10, 2014 | 2 years |
| 118 | Certificate of registration of Cyhalofop Butyl 10% EC# | CIR - 115262/2014 - Cyhalofop Butyl (EC) (350) - 18 | September 20, 2014 | 2 years |
| 119 | Certificate of registration of Difenoconazole 25% EC# | CIR – 111749/2014 – Difenoconazole (EC) (344) - 14 | March 10, 2014 | 3 years |
| 120 | Certificate of registration of Fenobucarb (B.P.M.C) 50% EC# | CIR - 112324/ 2014 - Fenobucarb (B.P.M.C) (EC) (345) - 8 | April 1, 2014 | 2 years |
| 121 | Certificate of registration of Fenoxaprop- p-ethyl 9.3% EC# | CIR - 115319/2014 - Fenoxaprop-p-ethyl (EC) (350)-45 | September 23, 2014 | 2 years |
| 122 | Certificate of registration of Flufenzin 20% SC# | CIR – 115316/ 2014 – Flufenzin (SC) (350) – 4 | September 23, 2014 | 2 years |
| 123 | Certificate of registration of Iprodione 25% + Carbendazim 25% WP# | CIR - 115317/2014 - Iprodione + Carbendazim (WP) (350) - 15 | September 23, 2014 | 2 years |
| 124 | Certificate of registration of Paclobutrazol 23% W/W (25% W/V) SC# | CIR – 115318/2014 – Paclobutrazol (SC) (350) - 15 | September 23, 2014 | 2 years |
| 125 | Certificate of registration of Temephos 50% E.C# | CIR - 112330/2014 - Temephos (EC) (345) - 8 | April 1, 2014 | 1 year |
| 126 | Certificate of registration of dimethomorph 50% WP# | CIR-119951/2015- Dimethomorph (WP) (352)-34 | February 4, 2015 | 2 years |
| 127 | Certificate of registration of flusilazole 40% EC# | CIR-119954/ 2015 – flusilazole (EC) (352) – 8 | February 4, 2015 | 2 years |
| 128 | Certificate of registration of 2,4-D ethyl ester 20% W.P.# | CIR-119957/2015-2,4-D ethyl ester (WP)(352) – 181 | February 4, 2015 | 2 years |
| 129 | Certificate of registration of ammonium salt of glyphosate 71% SG# | CIR-119955/2015-ammonium salt of glyphosate (SG) (352)-269 | February 4, 2015 | 2 years |
| 130 | Certificate of registration of butachlor 50% EW | CIR-128710/2015-Butachlor (EW) (353) – 223 | June 15, 2015 | 2 years |
| 131 | Certificate of registration of carbendazim 46.27% SC | CIR-128585/2015- carbendazim (SC) (353)-587 | June 12, 2015 | 2 years |
| 132 | Certificate of registration of chlorantraniliprole 18.5% w/w SC# | CIR-119953/2015- chlorantraniliprole (SC) (352) – 74 | February 4, 2015 | 2 years |
| 133 | Certificate of registration of chlorothalonil 75% WP | CIR-129595/2015- chlorothalonil (WP) (353) – 96 | June 19, 2015 | 2 years |

| Sr. No. | Type of License/ Approval | Reference/ Registration License No. | on/ Date of Issue/ Renewal | Shelf life of the insecticide |
|------------|--|--|-------------------------------|-------------------------------|
| 134 | Certificate of registration of chlorpyriphos 1.5% D.P | CIR-129596/2015 chlorpyriphos (DP) (353) - 514 | – June 19, 2015 | 1 year |
| 135 | Certificate of registration of cypermethrin 1.0% chalk# | CIR-119949/2015- cypermeth (chalk) (352) – 220 | rin February 4, 2015 | 2 years |
| 136 | Certificate of registration of fenpyroximate 5% SC# | CIR-119956/2015 fenpyroximate (SC) (352) - 44 | | 2 years |
| 137 | Certificate of registration of glufosinate ammonium 13.5% w/w SL | CIR-128563/2015 – glusifon ammonium (SL) (353)-12 | | 2 years |
| 138 | Certificate of registration of indoxacarb 15.8% EC | CIR-128415/2015 – indoxaca (EC) (353) – 304 | , | 2 years |
| 139 | Certificate of registration of isoproturon 75% WP | CIR-128583/2015 – isoprotus (WP) (353) – 73 | ron June 12, 2015 | 2 years |
| 140 | Certificate of registration of lambda- cyhalothrin 4.9% capsule suspension# | CIR-119950/ 2015 —lambe cyhalothrin (capsule suspensio (352) — 111 | | 2 years |
| 141 | Certificate of registration of oxdiargyl 80% WP | CIR-128567/2015 – oxadiar; (WP) (353) – 58 | | 2 years |
| 142 | Certificate of registration of oxyflourfen 23.5% E.C (w/w) | CIR-129598/2015 – oxyflour (EC) (353) – 129 | , | 2 years |
| 143 | Certificate of registration of pretilachlor 37% w/w EW | CIR-128562/2015- pretilach (EW) (353) – 311 | llor June 12, 2015 | 2 years |
| 144 | Certificate of registration of primiphos methyl 50% EC# | CIR-119948/2015 – primiple methyl (EC) (352) – 10 | nos February 4, 2015 | 2 years |
| 145 | Certificate of registration of propoxur 20% E.C | CIR - 128592/2015 - propos (EC) (353) - 91 | xur June 12, 2015 | 2 years |
| 146 | Certificate of registration of transfluthrin 0.88% liquid vapouriser # | CIR-119952/2015 – transfluth (liquid vaporiser) (352) - 59 | rin February 4, 2015 | 2 years |
| 147 | Certificate of registration triacontanol EW 0.1% min # | CIR- 119958/ 2015 – tricontar (EW) (352) – 227 | nol February 4, 2015 | 2 years |
| 148 | Certificate of registration of triacontanol EC 0.05% # | CIR- 119960/2015- tricontar (EC) (352) – 229 | nol February 4, 2015 | 2 years |
| 149 | Certificate of registration of triacontanol GR 0.05% min# | CIR-119959/2015- triacontar (GR) (352) – 228 | nol February 4, 2015 | 2 years |
| 150 | Certificate of registration of Diafenthiuron 50%WP# | CIR-140137/2017-Diafenthium (WP) (375)-319 | on July 11,2017 | 2 years |
| 151 | Certificate of registration of Fipronil 2.92% W/W EC | CIR-138826/2017-Fipronil (E (375)-1032 | EC) June 21,2017 | 2 years |
| 152 | Certificate of registration of Imazethapyr 10% SL | CIR-136968/2017-Imazethapyr (SL) (372)-180 | r February 8,2017 | 2 years |
| 153 | Certificate of registration of Imidacloprid 30.5% SC | CIR-138822/2017-Imidaclopric (SC) (375)-1459 | d June 21,2017 | 2 years |
| 154 | Certificate of registration of Monocrotophos 15% SG | CIR-137935/2017- Monocrotophos (SG) (374)-23: | May 20,2017 | 1 year 6 months |
| 155 | Certificate of registration of Myclobutanil 10% WP | CIR-138825/2017-Myclobutan (WP) (375)-96 | | 2 years |
| 156 | Certificate of registration of Pendimethalin 5% GR | CIR-138824/2017-Pendimetha (GR) (375)-512 | lin June 21,2017 | 2 years |
| 157 | Certificate of registration of Permethrin 25% EC | CIR-138821/2017-Permethrin (EC) (375)-202 | June 21,2017 | 2 years |
| 158 | Certificate of registration of Thiamethoxam 30%FS | CIR-138823/2017- Thiamethoxam (FS) (375)-753 | June 21,2017 | 2 years |

^{*}Certificate for registration of insecticides/herbicides/fungicides for indigenous manufacture only;

3. Kisan Seva Kendra Related Approvals

a) License to sell stock for exhibit for the sale of distribution of insecticides issued by Joint Director of Agriculture, Koppal, Karnataka under Insecticides Act, 1968 and Insecticides Rules, 1971 for the following:

| Sr. No. | Premises | Reference/ | Date of Issue | Valid upto |
|---------|----------|---------------|---------------|------------|
| | | Registration/ | | |
| | | License No. | | |

[#] We have received the license to manufacture insecticides

| Sr. No. | Premises | Reference/ Date of Iss Registration/ License No. | | Valid upto |
|---------|--|--|-------------------|-----------------------|
| 1. | SY NO. 108/2, Halavarthi Village, Koppal | JDA/KP/PL/PE- 1901329/2018-2019 | January 23, 2019 | Valid until Cancelled |
| 2. | Door no.291/188,Shivapur Village, Koppal | JAJ/KP/PL/PE18- 19065067/2018- 2019 | February 26, 2019 | Valid until Cancelled |
| 3. | D. no. 9-678-2A, Srinivas complex, Koppal,Koppal District, Karnataka | JDA/KP/PL/PE/18- 1906487/2018/2019 | February 26, 2019 | Valid until Cancelled |
| 4. | 4-4-17/A, Opposite SBM Bank, R.G. road, Karatagi | KOP-527/14-15 | January 1, 2018 | December 31, 2019 |
| 5. | Godown in 35/42, Shop No. 15, Thurai Complex, Sindhanur Road, Kushtagi | JDA/KP/PL/PE18- 1906404/2018-2019 | February 26, 2019 | Valid until cancelled |
| 6. | Door no. 89, Dayabhavan Niwas, opposite hotel Malligi, J.F road, Hospet | JDA/H/S/H-1/P.Act Act | April 05, 2018 | Valid until cancelled |
| 7. | Door no. 3 & 4, Basavapattana | KOP-603/2016-17 | January 1, 2018 | December 31, 2019 |
| 8. | House no. 1/1, Block No. 8, Nandihalli Road, Siddapur | KOP:608/2016-17 | January 1, 2018 | December 31, 2019 |
| 9. | Plot No 5/50, Ramdev Complex, New 5 th Ward, Main Road, Mariyammana Halli, Bellary- 583222 | JDA/BL/PL/PE18- 1902918/2018-2019 | January 24, 2019 | Valid until cancelled |

b) License to sell or exhibit for sale or distribution of insecticides issued by the respective District Agriculture Officer, under Insecticides Act, 1968 and Insecticides Rules, 1971 for the following:

| Sr. No. | Premises | Issuing Authority | Reference / Registration / License No. | Applicable Act / Regulation | Date of issue | Valid upto |
|---------|--|--|--|--|---------------------|------------------|
| 1. | At – Tarol, PO- Jagatpur District, Cuttack, Odisha- 754021 | District Agriculture Officer, Cuttack | PESTI/CUT/3/ 2016/0031/N | Insecticides Act,1968 & Rules, 1971 | January 25, 2018 | December 31,2019 |
| 2. | 146-R, new grain market, Salem Tabri, Jalandhar bypass, Ludhiana | Deputy Director Agriculture Cum Licensing Authority Punjab | LCPP/ADO 10/749 | The Insecticides Act,1968& Rules, 1971 | April 04, 2018 | Permanent |
| 3. | 4-10-793, P.No. 19 Block 35,Autonagar, Hayathnagar, Rangareddy, Hyderabad | Joint Director of Agriculture Government of Telangana | 126/08 | The Insecticides Act,1968& Rules, 1971 | January 24, 2018 | Permanent |
| 4. | Sy. No. 189,194, KodumurRoad, Peddapadu, Kallur, Kurnool | Joint Director of Agriculture Government of Andhra Pradesh | 6287 | The Insecticides Act,1968& Rules, 1971 | April 11, 2018 | Permanent |
| 5. | 54-11-23, phase no. III, shed,no.II,SRMT backside, Autonagar, ward-9,Vijayawada (urban), Krishna | Joint Director of Agriculture Government of Andhra Pradesh | 73/09-10 | The Insecticides Act,1968& Rules, 1971 | April 12, 2018 | Permanent |
| 6. | Dr. No: IV/328A, Koippally, Buildings, Kurichy, Grama Panchayat, Kurichy P.O. Kottayam Dist, Kerala | Joint Director of Agriculture Government of Kerala | PD 6/20127 | The Insecticides Act,1968& Rules, 1971 | March 21, 2016 | Permanent |
| 7. | 288/1,Meyyanur,Main | Assistant | 11/2010-2011 | The Insecticides | May 05, | Permanent |

| Sr. No. | Premises | Issuing Authority | Reference / Registration / License No. | Applicable Act / Regulation | Date of issue | Valid upto |
|---------|--|---|--|--|----------------------|------------|
| | Road, Vidyamandir School Backside, Salem – 636304 | Director of Agriculture Government of Tamil Nadu | | Act,1968& Rules, 1971 | 2018 | |
| 8. | 288/2,Meyyanur, Main Road, Vidyamandir School Backside, Salem – 636004 | Assistant Director of Agriculture Government of Tamil Nadu | 3/2016-2017 | The Insecticides Act,1968& Rules, 1971 | May 05, 2018 | Permanent |
| 9. | 286,Meyyanur,Main Road, Vidyamandir School Backside, Salem – 636004 | Assistant Director of Agriculture Government of Tamil Nadu | 4/2016-2017 | The Insecticides Act,1968& Rules, 1971 | May 05, 2018 | Permanent |
| 10. | 3 – 140/J, Main Road, Ananthasagar, Warangal, Urban | Joint Director of Agriculture Officer Government of Telangana | 8145 | The Insecticides Act,1968& Rules, 1971 | July 17, 2018 | Permanent |
| 11. | Near Baba Mastairi Akhara, Shivpuri Road, Old Star Solvent, Jundla Gate, Haryana | Deputy Director of Agriculture | KNL3599INSE CTICID11 | The Insecticides Act,1968& Rules, 1971 | September 19, 2011 | Permanent |
| 12. | Godown No-A1, Transport nagar, Hanumangarh Road, Sriganganagar, Rajasthan-335001. | Assistant Director – Agriculture | 4180 | The Insecticides Act,1968& Rules, 1971 | February 14, 2018 | Permanent |
| 13. | 315, Prem trade center siyaganj, Maharani road, Indore (M.P) | Dy. Director of Agriculture Dist. Indore(M.P) | 2647 | The Insecticides Act,1968& Rules, 1971 | | Permanent |
| 14. | 6H/32, Bhadurpur Housing Colony, Bhoothnath Road, Patna | Director of Agriculture, Bihar, Patna. | 115 | The Insecticides Act,1968& Rules, 1971 | August 01, 2018 | Permanent |
| 15. | Plot No: D-6/14, Phase-II, MIDC, Akola, and Maharashtra. | Commisonera te of Agriculture, Maharashtra. | LCID10010256 | The Insecticides Act,1968& Rules, 1971 | May 16, 2018 | Permanent |
| 16. | 159/1b, Property No.108/1, Phursungi, Pune – 412 308. | Director of Agriculture, Maharashtra. | LCID10010428 | The Insecticides Act,1968& Rules, 1971 | May 16, 2018 | Permanent |
| 17. | D.No:3-128/6, Biccavolu, Biccavolu (M), East Godavari District, A.P – 533 343. | Joint Director of Agriculture, East Godavari. | 83/2011 | The Insecticides Act,1968& Rules, 1971 | February 27, 2018 | Permanent |

License to sell or exhibit for sale or distribution of insecticides issued by District Agriculture Officer, East Godavari, under Insecticides Act, 1968 and Insecticides Rules, 1971 for the following:

| Sr. No. | Premises | Issuing | Reference | / | Applicable | Act | / | Date | of | Valid upto |
|---------|----------|-----------|--------------|---|------------|-----|---|-------|----|------------|
| | | Authority | Registration | / | Regulation | | | issue | | |
| | | | License No. | | _ | | | | | |

| Sr. No. | Premises | Issuing Authority | Reference / Registration / License No. | Applicable Act / Regulation | Date of issue | Valid upto |
|---------|--|--|--|---|----------------------|------------|
| 1. | Door no. 1-67, Pamarru, K. Gangavaram, East Godavari, Andhra Pradesh | Joint Director of Agriculture, Kakinada, East Godavari | 26/2015 | Insecticides Act,1968 & Rules, 1971 | February 22, 2018 | Permanent |
| 2. | Door no. 1-34/3A, Sunkarapalem, Tallarevu, East Godavari, Andhra Pradesh | Joint Director of Agriculture, Kakinada, East Godavari | 1/2015 | Insecticides Act,1968 & Rules, 1971 | February 27, 2018 | Permanent |
| 3. | Door no. 7-133, Rayavaram, Rayavaram, East Godavari, Andhra Pradesh | Joint Director of Agriculture, Kakinada, East Godavari | 155/2014 | Insecticides Act,1968 & Rules, 1971 | February 27, 2018 | Permanent |
| 4. | Door no. 8-234/1, Ravulapalem, East Godavari District, Andhra Pradesh | Joint Director of Agriculture, Kakinada, East Godavari | 183/2014 | Insecticides Act,1968 & Rules, 1971 | February 27, 2018 | Permanent |
| 5. | Door no. 12-9-4, 12-9-4/C, Ramachandrapuram, East Godavari District, Andhra Pradesh | Joint Director of Agriculture, Kakinada, East Godavari | 162/2014 | Insecticides Act,1968 & Rules, 1971 | February 27, 2018 | Permanent |
| 6. | Door no. 3-28, Rajanagaram, East Godavari District, Andhra Pradesh | Joint Director of Agriculture, Kakinada, East Godavari | 184/2014 | Insecticides Act,1968 & Rules, 1971 | February 27, 2018 | Permanent |
| 7. | Door no. 7-3-8B, Pithapuram, East Godavari, Andhra Pradesh | Joint Director of Agriculture, Kakinada, East Godavari | 65/2015 | Insecticides Act,1968 & Rules, 1971 | February 27, 2018 | Permanent |
| 8. | Door no. 1-45, Pedapudi, East Godavari District, Andhra Pradesh | Joint Director of Agriculture, Kakinada, East Godavari | 170/2014 | Insecticides Act,1968 & Rules, 1971 | February 27, 2018 | Permanent |
| 9. | Door no. 1-3, Pandalapaka, Biccavolu, East Godavari District, Andhra Pradesh | Joint Director of Agriculture, Kakinada, East Godavari | 148/2014 | Insecticides Act,1968 & Rules, 1971 | February 27, 2018 | Permanent |
| 10. | Door no. 4-136/3, Mummidivaram, East Godavari District, Andhra Pradesh | Joint Director of Agriculture, Kakinada, East Godavari | 2/2015 | Insecticides Act,1968 & Rules, 1971 | February 27, 2018 | Permanent |
| 11. | Door no. 3-319, Gollalamamidada, Pedapudi, East Godavari, Andhra Pradesh | Joint Director of Agriculture, Kakinada, East Godavari | 156/2014 | Insecticides Act,1968 & Rules, 1971 | February 27, 2018 | Permanent |
| 12. | Door no. 5-6-44, Mandapeta, East Godavari, Andhra Pradesh | Joint Director of Agriculture, Kakinada, East Godavari | 39/2015 | Insecticides Act,1968 & Rules, 1971 | February 27, 2018 | Permanent |

| Sr. No. | Premises | Issuing Authority | Reference / Registration / License No. | Applicable Act / Regulation | Date of issue | Valid upto |
|---------|--|--|--|---|----------------------|------------|
| 13. | Door no. 3-313/2A, Kothapeta, East Godavari, Andhra Pradesh | Joint Director of Agriculture, Kakinada, East Godavari | 3/2015 | Insecticides Act,1968 & Rules, 1971 | February 27, 2018 | Permanent |
| 14. | Door no. 7-126, Korukonda, East Godavari, Andhra Pradesh | Joint Director of Agriculture, Kakinada, East Godavari | 69/2015 | Insecticides Act,1968 & Rules, 1971 | February 27, 2018 | Permanent |
| 15. | Door no. 3-128, Kathipudi, Sankhavaram, East Godavari, Andhra Pradesh | Joint Director of Agriculture, Kakinada, East Godavari | 68/2015 | Insecticides Act,1968 & Rules, 1971 | February 27, 2018 | Permanent |
| 16. | Door no. 2-118, Karapa, East Godavari, Andhra Pradesh | Joint Director of Agriculture, Kakinada, East Godavari | 195/2014 | Insecticides Act,1968 & Rules, 1971 | February 27, 2018 | Permanent |
| 17. | Door no. 1-134, Kajuluru, East Godavari District, Andhra Pradesh | Joint Director of Agriculture, Kakinada, East Godavari | 180/2014 | Insecticides Act,1968 & Rules, 1971 | February 27, 2018 | Permanent |
| 18. | Door no. 2-232/1, Kadiam, ,East Godavari District, Andhra Pradesh | Joint Director of Agriculture, Kakinada, East Godavari | 21/2015 | Insecticides Act,1968 & Rules, 1971 | February 27, 2018 | Permanent |
| 19. | Door no. 10-103, Tapeswaram, Mandapeta, ,East Godavari District, Andhra Pradesh | Joint Director of Agriculture, Kakinada, East Godavari | 186/2014 | Insecticides Act,1968 & Rules, 1971 | February 27, 2018 | Permanent |
| 20. | Door no. 4-85/2, Gollapalem, Kajuluru, East Godavari District, Andhra Pradesh | Joint Director of Agriculture, Kakinada, East Godavari | 179/2014 | Insecticides Act,1968 & Rules, 1971 | February 27, 2018 | Permanent |
| 21. | Door no. 5-188/4, K. Gangavaram, ,East Godavari District, Andhra Pradesh | Joint Director of Agriculture, Kakinada, East Godavari | 196/2014 | Insecticides Act,1968 & Rules, 1971 | February 27, 2018 | Permanent |
| 22. | Door no. 11, 11-98, G. Medapadu, Samalkot, ,East Godavari District, Andhra Pradesh | Joint Director of Agriculture, Kakinada, East Godavari | 185/2014 | Insecticides Act,1968 & Rules, 1971 | February 27, 2018 | Permanent |
| 23. | Door no. 2-112A, Thotapeta, Ramachandrapuram, East Godavari District, Andhra Pradesh | Joint Director of Agriculture, Kakinada, East Godavari | 182/2014 | Insecticides Act,1968 & Rules, 1971 | February 27, 2018 | Permanent |
| 24. | Door no. 3-239/1, Chintaluru, Alamuru, East Godavari District, Andhra Pradesh | Joint Director of Agriculture, Kakinada, East Godavari | 194/2014 | Insecticides Act,1968 & Rules, 1971 | February 27, 2018 | Permanent |

| Sr. No. | Premises | Issuing Authority | Reference / Registration / License No. | Applicable Act / Regulation | Date of issue | Valid upto |
|---------|--|--|--|---|----------------------|------------|
| 25. | Door no. 10-80/1, Balabhadrapuram, Biccavolu, East Godavari District, Andhra Pradesh | Joint Director of Agriculture, Kakinada, East Godavari | 149/2014 | Insecticides Act,1968 & Rules, 1971 | February 27, 2018 | Permanent |
| 26. | Door no. 8-256, Balabhadrapuram, Biccavolu | Joint Director of Agriculture, Kakinada, East Godavari | 150/2014 | Insecticides Act,1968 & Rules, 1971 | February 27, 2018 | Permanent |
| 27. | Door no. 8-23, Anaparthi, East Godavari District, Andhra Pradesh | Joint Director of Agriculture, Kakinada, East Godavari | 154/2014 | Insecticides Act,1968 & Rules, 1971 | February 27, 2018 | Permanent |
| 28. | Door no. 8-4-88, Amalapuram, East Godavari District, Andhra Pradesh | Joint Director of Agriculture, Kakinada, East Godavari | 181/2014 | Insecticides Act,1968 & Rules, 1971 | February 27, 2018 | Permanent |
| 29. | Door no. 4-16, Mukteswaram, Inavilli, East Godavari District, Andhra Pradesh | Joint Director of Agriculture, Kakinada, East Godavari | 38/2015 | Insecticides Act,1968 & Rules, 1971 | February 27, 2018 | Permanent |
| 30. | Door no. 10-22, Ambajipeta, East Godavari District, Andhra Pradesh | Joint Director of Agriculture, Kakinada, East Godavari | 96/2015 | Insecticides Act,1968 & Rules, 1971 | February 27, 2018 | Permanent |
| 31. | Door no. 8-98, Gollaprolu, East Godavari District, Andhra Pradesh | Joint Director of Agriculture, Kakinada, East Godavari | 95/2015 | Insecticides Act,1968 & Rules, 1971 | February 27, 2018 | Permanent |
| 32. | Door no. 3-128/6, Biccavolu, East Godavari District, Andhra Pradesh | Joint Director of Agriculture, Kakinada, East Godavari | 83/2011 | Insecticides Act,1968 & Rules, 1971 | February 27, 2018 | Permanent |
| 33. | Door no. 6-9, Chinakondepudi, Sithanagaram, East Godavari District, Andhra Pradesh | Joint Director of Agriculture, Kakinada, East Godavari | 78/2015 | Insecticides Act,1968 & Rules, 1971 | February 27, 2018 | Permanent |
| 34. | Door no. 2-183, Divili, Peddapuram, East Godavari District, Andhra Pradesh | Joint Director of Agriculture, Kakinada, East Godavari | 104/2015 | Insecticides Act,1968 & Rules, 1971 | February 27, 2018 | Permanent |
| 35. | Door no. 12-78, Gokavaram, East Godavari District, Andhra Pradesh | Joint Director of Agriculture, Kakinada, East Godavari | 81/2015 | Insecticides Act,1968 & Rules, 1971 | February 27, 2018 | Permanent |
| 36. | Door no. 5-64/1, P. Gannavaram, East Godavari District, Andhra Pradesh | Joint Director of Agriculture, Kakinada, East Godavari | 80/2015 | Insecticides Act,1968 & Rules, 1971 | February 27, 2018 | Permanent |

| Sr. No. | Premises | Issuing Authority | Reference / Registration / License No. | Applicable Act / Regulation | Date of issue | Valid upto |
|---------|--|--|--|---|----------------------|------------|
| 37. | Door no. 9-158, Prathipadu, East Godavari District, Andhra Pradesh | Joint Director of Agriculture, Kakinada, East Godavari | 79/2015 | Insecticides Act,1968 & Rules, 1971 | February 27, 2018 | Permanent |
| 38. | Door no. 10-175, Someswaram, Rayavaram, East Godavari District, Andhra Pradesh | Joint Director of Agriculture, Kakinada, East Godavari | 144/2015 | Insecticides Act,1968 & Rules, 1971 | February 27, 2018 | Permanent |
| 39. | Door no. 7-174, Nagulapalli, U. Kothapalli, East Godavari District, Andhra Pradesh | Joint Director of Agriculture, Kakinada, East Godavari | 190/2015 | Insecticides Act,1968 & Rules, 1971 | February 27, 2018 | Permanent |
| 40. | Door no. 16-10-2, 2/1, 2/2, 2/3, 16-10-3/3, Peddapuram, East Godavari District, Andhra Pradesh | Joint Director of Agriculture, Kakinada, East Godavari | 151/2015 | Insecticides Act,1968 & Rules, 1971 | February 27, 2018 | Permanent |
| 41. | Door no. 1-1/4, Rowthulapudi, East Godavari District, Andhra Pradesh | Joint Director of Agriculture, Kakinada, East Godavari | 150/2015 | Insecticides Act,1968 & Rules, 1971 | February 27, 2018 | Permanent |
| 42. | Door no. 19-137, Yeleswaram, East Godavari District, Andhra Pradesh | Joint Director of Agriculture, Kakinada, East Godavari | 163/2015 | Insecticides Act,1968 & Rules, 1971 | February 27, 2018 | Permanent |
| 43. | Door no. 6-2, Jaggampeta, East Godavari District, Andhra Pradesh | Joint Director of Agriculture, Kakinada, East Godavari | 53/2016 | Insecticides Act,1968 & Rules, 1971 | February 27, 2018 | Permanent |

d) License to sell or exhibit for sale or distribution of insecticides issued by Joint Director of Agriculture, West Godavari District, Eluru under Insecticides Act, 1968 and Insecticides Rules, 1971 for the following:

| Sr. No. | Premises | Issuing Authority | Reference / Registration / License No. | Applicable Act / Regulation | Date of issue | Valid upto |
|---------|--|---|--|---|---------------|-----------------------------|
| 1. | Door no. 3-147, Devarapalli, West Godavari District | Joint Director of Agriculture West Godavari District, Eluru | C2/554/2015- 16 | The Insecticides Act,1968 & Rules, 1971 | June 22, 2015 | Valid until cancelled |
| 2. | Door no. 5-116, Dommeru, Kovvur, West Godavari District | Joint Director of Agriculture West Godavari District, Eluru | C2/537/2015- 16 | The Insecticides Act,1968 & Rules, 1971 | May 21, 2015 | Valid until cancelled |
| 3. | Door no. 12-3-45, Jangareddigudem, West Godavari District | Joint Director of Agriculture West Godavari District, Eluru | C2/553/2015- 16 | The Insecticides Act,1968 & Rules, 1971 | June 22, 2015 | Valid until cancelled |
| 4. | Door no. 6-161, Kamavarapukota, West Godavari District | Joint Director of Agriculture West Godavari | C1/470/2015- 16 | The Insecticides Act,1968 & Rules, 1971 | June 23, 2015 | Valid until cancelled |

| Sr. No. | Premises | Issuing Authority | Reference / Registration / License No. | Applicable Act / Regulation | Date of issue | Valid upto |
|---------|--|---|--|---|----------------|-----------------------------|
| 5. | Door no. 15-21A, Koyyalagudem, West Godavari District | District, Eluru Joint Director of Agriculture West Godavari District, Eluru | C2/552/2015- 16 | The Insecticides Act,1968 & Rules, 1971 | June 22, 2015 | Valid until cancelled |
| 6. | Door no. 3-195/2, Sidhantam, Penugonda, West Godavari District | Joint Director of Agriculture West Godavari District, Eluru | C1/473/2015- 16 | The Insecticides Act,1968 & Rules, 1971 | June 23, 2015 | Valid until cancelled |
| 7. | Door no. 5-84, T. Narasapuram, West Godavari District | Joint Director of Agriculture West Godavari District, Eluru | C1/472/2015- 16 | The Insecticides Act,1968 & Rules, 1971 | June 23, 2015 | Valid until cancelled |
| 8. | Door no. 18-7-7/1, Tanuku, West Godavari District | Joint Director of Agriculture West Godavari District, Eluru | C2/550/2015- 16 | The Insecticides Act,1968 & Rules, 1971 | June 15, 2015 | Valid until cancelled |
| 9. | Door no. 4-73, Undi, West Godavari District | Joint Director of Agriculture West Godavari District, Eluru | C1/479/2015- 16 | The Insecticides Act,1968 & Rules, 1971 | July 8, 2015 | Valid until cancelled |
| 10. | Door no. 4-63, Veeravasaram, West Godavari District | Joint Director of Agriculture West Godavari District, Eluru | C1/480/2015- 16 | The Insecticides Act,1968 & Rules, 1971 | July 8, 2015 | Valid until cancelled |
| 11. | Door no. 19-1-8, Palakol, West Godavari District | Joint Director of Agriculture West Godavari District, Eluru | C1/489/2015- 16 | The Insecticides Act,1968 & Rules, 1971 | July 16, 2015 | Valid until cancelled |
| 12. | Door no. 2-1-44/3, main road, Nidadavole, West Godavari District | Joint Director of Agriculture West Godavari District, Eluru | C2/562/2015- 16 | The Insecticides Act,1968 & Rules, 1971 | July 8, 2015 | Valid until cancelled |
| 13. | Door no. 1-1-56/3, Narsapuram, West Godavari District | Joint Director of Agriculture West Godavari District, Eluru | C1/488/2015- 16 | The Insecticides Act,1968 & Rules, 1971 | July 16, 2015 | Valid until cancelled |
| 14. | Door no. 18-100, Mogalthur, West Godavari District | Joint Director of Agriculture West Godavari District, Eluru | C1/483/2015- 16 | The Insecticides Act,1968 & Rules, 1971 | July 10, 2015 | Valid until cancelled |
| 15. | Door no. 5-103, M. Nagulapalli, D. Tirumala, West Godavari District | Joint Director of Agriculture West Godavari District, Eluru | C2/544/2015- 16 | The Insecticides Act,1968 & Rules, 1971 | June 8, 2015 | Valid until cancelled |
| 16. | Door no. 3-64, Jeelugumilli, West Godavari District | Joint Director of Agriculture West Godavari District, Eluru | C2/583/2015- 16 | The Insecticides Act,1968 & Rules, 1971 | August 1, 2015 | Valid until cancelled |
| 17. | Door no. 3A-2-24, YMHA hall road, | Joint Director of Agriculture | C1/471/2011- 12 | The Insecticides Act,1968 & Rules, | June 23, 2015 | Valid until |

| Sr. No. | Premises | Issuing Authority | Reference / Registration / License No. | Applicable Act / Regulation | Date of issue | Valid upto |
|---------|--|---|--|---|----------------------|-----------------------------|
| | Eluru, West Godavari District | West Godavari District, Eluru | | 1971 | | cancelled |
| 18. | Door no. 12-69, Dharmajigudem, Lingapalem, West Godavari District | Joint Director of Agriculture West Godavari District, Eluru | C1/510/2015- 16 | The Insecticides Act,1968 & Rules, 1971 | August 14, 2015 | Valid until cancelled |
| 19. | Door no. 20-126, Attili, West Godavari District | Joint Director of Agriculture West Godavari District, Eluru | C1/500/2015- 16 | The Insecticides Act,1968 & Rules, 1971 | July 30, 2015 | Valid until cancelled |
| 20. | Door no. 22-16-86, Bhimavaram, West Godavari District | Joint Director of Agriculture West Godavari District, Eluru | C1/490/2015- 16 | The Insecticides Act,1968 & Rules, 1971 | July 16, 2015 | Valid until cancelled |
| 21. | Door no. 1-8/1, Akividu, West Godavari District | Joint Director of Agriculture West Godavari District, Eluru | C1/465/2015- 16 | The Insecticides Act,1968 & Rules, 1971 | June 9, 2015 | Valid until cancelled |
| 22. | Door no. 75/5, G- 11,G-7, Appanaveedu, Pedapadu, West Godavari District | Joint Director of Agriculture West Godavari District, Eluru | C1/497/2015- 16 | The Insecticides Act,1968 & Rules, 1971 | July 25, 2015 | Valid until cancelled |
| 23. | Door no. 13-98, Achanta, West Godavari District | Joint Director of Agriculture West Godavari District, Eluru | C1/482/2015- 16 | The Insecticides Act,1968 & Rules, 1971 | July 8, 2015 | Valid until cancelled |
| 24. | Door no. 17-19-5 and 17-19-3, Chintalapudi, West Godavari District | Joint Director of Agriculture West Godavari District, Eluru | C1/535/2015- 16 | The Insecticides Act,1968 & Rules, 1971 | October 28, 2015 | Valid until cancelled |
| 25. | Door no.7-127, Chagallu, West Godavari District | Joint Director of Agriculture West Godavari District, Eluru | C2/490/2016- 17 | The Insecticides Act,1968 & Rules, 1971 | January 28, 2016 | Valid until cancelled |
| 26. | Door no.7-88, Duvva, West Godavari District | Joint Director of Agriculture West Godavari District, Eluru | C2/513/2016- 17 | The Insecticides Act,1968 & Rules, 1971 | August 8, 2016 | Valid until cancelled |
| 27. | Door no.6-36/3,6, Ganapavaram, West Godavari District | Joint Director of Agriculture West Godavari District, Eluru | C2/555/2016- 17 | The Insecticides Act,1968 & Rules, 1971 | November 14, 2016 | Valid until cancelled |
| 28. | Door no.2-39/1, Neggipudi, West Godavari District | Joint Director of Agriculture West Godavari District, Eluru | WGD/39/JDA/ PD/2016/4635 | The Insecticides Act,1968 & Rules, 1971 | July 16, 2016 | Valid until cancelled |
| 29. | Door no.1-3, Prakkilanka, West Godavari District | Joint Director of Agriculture West Godavari District, Eluru | C2/512/2016/1 7 | The Insecticides Act,1968 & Rules, 1971 | August 8, 2016 | Valid until cancelled |

e) License to sell, stock for exhibit for the sale of distribution of insecticides issued by Joint Director of Agriculture, Visakhapatnam District under Insecticides Act, 1968 and Insecticides Rules, 1971 for the following:

| Sr. No. | Premises | Issuing Authority | Reference / Registration / License No. | Applicable Act / Regulation | Date of issue | Valid upto |
|---------|--|---|--|---|---------------|-----------------------------|
| 1. | Door no. 12-07-04, Anakapalli, Visakhapatnam District | Joint Director of Agriculture, Visakhapatna m | 10/2016-17 | Insecticides Act,1968 & Rules, 1971 | June 15, 2016 | Valid until cancelled |
| 2. | Door no.19-700/A, Chodavaram, Visakhapatnam District | Joint Director of Agriculture, Visakhapatna m | 12/2016-17 | Insecticides Act,1968 & Rules, 1971 | June 15, 2016 | Valid until cancelled |
| 3. | Door no.8-1-247, Narsipatnam, Visakhapatnam District | Joint Director of Agriculture, Visakhapatna m | 11/2016-17 | Insecticides Act,1968 & Rules, 1971 | June 15, 2016 | Valid until cancelled |

f) License to sell, stock for exhibit for the sale of distribution of insecticides issued by Joint Director of Agriculture, Vizianagarm District under Insecticides Act, 1968 and Insecticides Rules, 1971 for the following:

| Sr. No. | Premises | Issuing Authority | Reference / Registration / License No. | Applicable Act / Regulation | Date of issue | Valid upto |
|---------|---|--|--|---|---------------|-----------------------------|
| 1. | Door no. 28-8, Belagam, Parvathipuram | Joint Director of Agriculture, Vizianagaram | 20/2016 | Insecticides Act,1968 & Rules, 1971 | July 5, 2016 | Valid until cancelled |
| 2. | Door no. 11-66/3, Bobbili, | Joint Director of Agriculture, Vizianagaram | 19/2016 | Insecticides Act,1968 & Rules, 1971 | July 5, 2016 | Valid until cancelled |
| 3. | Door no. 2-203, Ramabhadrapuram | Joint Director of Agriculture, Vizianagaram | 23/2016 | Insecticides Act,1968 & Rules, 1971 | July 5, 2016 | Valid until cancelled |
| 4. | Door no.30-4, Saluru | Joint Director of Agriculture, Vizianagaram | 18/2016 | Insecticides Act,1968 & Rules, 1971 | July 5, 2016 | Valid until cancelled |
| 5. | Door no.3-71/A, Srungavarapu Kota | Joint Director of Agriculture, Vizianagaram | 22/2016 | Insecticides Act,1968 & Rules, 1971 | July 5, 2016 | Valid until cancelled |

g) License to sell, stock for exhibit for the sale of distribution of insecticides issued by Joint Director of Agriculture, Srikakulam District under Insecticides Act, 1968 and Insecticides Rules, 1971 for the following:

| Sr. No. | Premises | Issuing Authority | Reference / Registration / License No. | Applicable Act / Regulation | Date of issue | Valid upto |
|---------|------------------------------------|--|--|-------------------------------------|---------------|-----------------------------|
| 1. | Door no. 9-2-69, Amadalavalasa, | Joint Director of Agriculture, Srikakulam | 20/2016-17 | Insecticides Act,1968 & Rules, 1971 | June 16, 2016 | Valid until cancelled |
| 2. | Door no.1-106B, | Joint Director | 41/2016-17 | Insecticides | October 28, | Valid |

| Sr. No. | Premises | Issuing Authority | Reference / Registration / License No. | Applicable Act / Regulation | Date of issue | Valid upto |
|---------|---|--|--|---|---------------|-----------------------------|
| | J.R.Puram, | of Agriculture, Srikakulam | | Act,1968 & Rules, 1971 | 2016 | until cancelled |
| 3. | Door no.7-244, Narasannapeta, | Joint Director of Agriculture, Srikakulam | 26/2016-17 | Insecticides Act,1968 & Rules, 1971 | June 27, 2016 | Valid until cancelled |
| 4. | Door no.12- 29B,Kasibugga, Palasa | Joint Director of Agriculture, Srikakulam | 21/2016-17 | Insecticides Act,1968 & Rules, 1971 | June 16, 2016 | Valid until cancelled |
| 5. | Door no.4-378, Rajam | Joint Director of Agriculture, Srikakulam | 22/2016-17 | Insecticides Act,1968 & Rules, 1971 | June 16, 2016 | Valid until cancelled |
| 6. | Door no.173/1A, Srikakulam | Joint Director of Agriculture, Srikakulam | 23/2016-17 | Insecticides Act,1968 & Rules, 1971 | June 16, 2016 | Valid until cancelled |
| 7. | Door no.2-360, Tekkali | Joint Director of Agriculture, Srikakulam | 24/2016-17 | Insecticides Act,1968 & Rules, 1971 | June 16, 2016 | Valid until cancelled |
| 8. | Door no.4-340, Veeraghattam | Joint Director of Agriculture, Srikakulam | 25/2016-17 | Insecticides Act,1968 & Rules, 1971 | June 16, 2016 | Valid until cancelled |

4. Seeds Related Licenses

a) License to carry on the business of a dealer in seeds by Joint Director of Agriculture and Licensing Authority, East Godavari under Seeds (Control) Order, 1983 for the following:

| Sr. | Premises | Reference/ Registration/ | Date of Issue | Valid upto |
|-----|--|---|------------------|----------------|
| No. | | License No. | | _ |
| 1 | Door No. 8-256, Balabhadrapuram, | EGD/34/JDA/SD/2015/ 3541 | May 9, 2018 | May 10, 2021 |
| | Biccavolu, Anaparthi, East Godavari | | | |
| 2 | Door No. 8-4-88, Amalapuram (Rural), | EGD/34/JDA/SD/2015/ 3471 | May 9, 2018 | April 28, 2021 |
| | Amalapuram, East Godavari | | | |
| 3 | Door No. 2-183, Divili, Peddapuram, | EGD/ 34/JDA/SD/2015 /4704 | October 21, 2018 | August 9, 2021 |
| | East Godavari | | | |
| 4 | Door No. 5-6-44, Mandapeta, Alamuru, | EGD/34/JDA/SD/2015 /3347 | April 26, 2018 | April 20, 2021 |
| | East Godavari | | | |
| 5 | Door No. 10-22, Ambajipeta, P. | EGD/34/JDA/SD/2015 /4543 | July 30, 2018 | July 20, 2021 |
| | Gannavaram, East Godavari | | | |
| 6 | Door No. 1-5, Gangavaram, K. | EGD/ 34/JDA/SD/2015 /3351 | May 16, 2018 | April 21, 2021 |
| | Gangavaram (Pamarru), R.C. Puram, | | | |
| | East Godavari | | | |
| 7 | Door No. 1-134, Kajuluru, Karapa, East | EGD/34/JDA/SD/ 2015 / 4090 | June 10, 2018 | June 12, 2021 |
| | Godavari | F.G. (0.1/T) + (0.1/T) (0.1/T) (0.1/T) | | |
| 8 | Door No. 4-136/3, Mummidivaram, | EGD/34/JDA/SD/ 2015 /3354 | April 26, 2018 | April 21, 2021 |
| | East Godavari | F.G.D. (0.1./TD. 1./G.D. / 0.0.1.7./0.0.1.0 | 3.5 0.0010 | |
| 9 | Door No. 2-112A, Thotapeta, R.C. | EGD/34/JDA/SD/ 2015 /3349 | May 9, 2018 | April 21, 2021 |
| | Puram, East Godavari | | | |
| 10 | Door No. 8-23, Anaparthi, East | EGD/34/JDA/SD/ 2015 /3361 | April 26, 2018 | April 21, 2021 |
| | Godavari | F.G. (0.1/T) 1 (G.) (0.1.7 (0.7.1) | 3.5 4.5 0.10 | |
| 11 | Door No. 3-255, Kothapeta, East | EGD/34/JDA/SD/2015 /3540 | May 16, 2018 | May 10, 2021 |
| | Godavari | EGD (0.1/ED.) (GD (0.1.5 (0.1.5) | 35 44 5040 | |
| 12 | Door No. 3-28, Rajanagaram, | EGD/34/JDA/SD/2015 /3470 | May 16, 2018 | April 28, 2021 |
| | Rajahmundry, East Godavari | F.G.D. (0.1.17D. 1.16D. (0.01.7.10.17D. | | |
| 13 | Door No.11-98, G. Medapadu, | EGD/34/JDA/SD/2015 /3473 | April 26, 2018 | April 28, 2021 |
| | Samalkot, Kakinada, East Godavari | | | |

| Sr. No. | Premises | Reference/ Registration/ License No. | | Valid upto | |
|------------|--|--------------------------------------|---------------------------------------|----------------------|--|
| 14 | Door No. 3-319, G. Mamidada, Pedapudi, Kakinada, East Godavari | EGD/34/JDA/SD/2015 /3918 | June 1, 2018 | June 2, 2021 | |
| 15 | Door No. 1-45, Pedapudi, Kakinada, East Godavari | EGD/34/JDA/SD/2015 /3919 | /SD/2015 /3919 June 1, 2018 June 2, 2 | | |
| 16 | Door No. 2-118, Karapa, East Godavari | EGD/34/JDA/SD/2015 /3543 | May 9, 2018 | May 10, 2021 | |
| 17 | Door No. 3-239/1, Chintaluru, Alamuru, East Godavari | EGD/34/JDA/SD/2015 /3472 | May 16, 2018 | April 28, 2021 | |
| 18 | Door No. 3-29, (Pamarru), K. Gangavaram, R.C. Puram, East Godavari | EGD/34/JDA/SD/ 2015 /3355 | May 16, 2018 | April 21, 2021 | |
| 19 | Door No. 7-3-8B, Pithapuram, East Godavari | EGD/34/JDA/SD/ 2015 /4264 | July 06, 2018 | June 24, 2021 | |
| 20 | Door No. 7-126, Korukonda, East Godavari | EGD/34/JDA/SD/ 2015 /4734 | August 29, 2018 | August 17, 2021 | |
| 21 | Door No. 3-128, Kathipudi, Sankavaram, Tuni, East Godavari | EGD/34/JDA/SD/ 2015 /4089 | June 1, 2018 | June 12, 2021 | |
| 22 | Door No. 6-9, Chinakondepudi, Seethanagaram, Korukonda, East Godavari | EGD/34/JDA/SD/ 2015 /4733 | July 30, 2018 | August 17, 2021 | |
| 23 | Door No. 9-158, Prathipadu, Jaggampeta, East Godavari | EGD/34/JDA/SD/ 2015 /4738 | October 19, 2018 | August 17, 2021 | |
| 24 | Door No. 10-103, Tapeswaram, Mandapeta, Alamuru, East Godavari | EGD/34/JDA/SD/ 2015 /3346 | April 26, 2018 | April 20, 2021 | |
| 25 | Door No. 2-232/1, Kadiam, Rajahmundry, East Godavari | EGD/34/JDA/SD/ 2015 /3469 | May 22, 2018 | April 28, 2021 | |
| 26 | Door No. 8-98, Gollaprolu, Pithapuram, East Godavari | EGD/34/JDA/SD/ 2015 /4544 | August 29, 2018 | July 20, 2021 | |
| 27 | Door No. 4-85/2, Gollapalem, Kajuluru, Karapa, East Godavari | EGD/34/JDA/SD/ 2015 /4542 | July 23, 2018 | July 20, 2021 | |
| 28 | Door No. 5-64/1, P. Gannavaram, East Godavari | EGD/34/JDA/SD/ 2015 /3916 | July 10, 2018 | June 2, 2021 | |
| 29 | Door No. 4-16, Mukteswaram, Inavilli, Amalapuram, East Godavari | EGD/34/JDA/SD/ 2015 /4099 | July 23, 2018 | June 12, 2021 | |
| 30 | Door No. 1-3, Pandalapaka, Biccavolu, Anaparthi, East Godavari | EGD/34/JDA/SD/2015/ 3468 | April 26, 2018 | April 28, 2021 | |
| 31 | Door No. 12-9-4 & 4/C, Ramachandrapuram, East Godavari | EGD/34/JDA/SD/2015/ 3356 | May 9, 2018 | April 21, 2021 | |
| 32 | Door No. 8-234/1, Ravulapalem, Kothapeta, East Godavari | EGD/34/JDA/SD/2015/ 3360 | May 9, 2018 | April 21, 2021 | |
| 33 | Door No. 7-133, Main Road, Vedurupaka, Rayavaram, Anaparthi, East Godavari | EGD/34/JDA/SD/2015/ 3917 | June 1, 2018 | June 2, 2021 | |
| 34 | Door No. 1-34/3A, Sunkarapalem, Tallarevu, Karapa, East Godavari | EGD/34/JDA/SD/2015/ 4092 | June 22, 2018 | June 12, 2021 | |
| 35 | Door No. 10-80/1, Balabhadrapuram, Biccavolu, Anaparthi, East Godavari | EGD/34/JDS/SD/2015/ 3544 | May 9, 2018 | May 10, 2021 | |
| 36 | Door. No. 7-174, Nagulapalle , U. Kothapalli, Pithapuram, East Godavari | EGD/22/JDA/SD/2015/ 5670 | November 13, 2018 | November 24, 2021 | |
| 37 | Door No. 16-10-2, 2/1, 2/2, 2/3, Peddapuram Ur, East Godavari | EGD/20/JDA/SD/2015/ 5637 | December 10, 2018 | November 22, 2021 | |
| 38 | Door no.12-78,Gokavaram, Korukonda, East Godavari | EGD/34/JDA/SD/2015/ 5116 | October 19, 2018 | October 4, 2021 | |
| 39 | Door no.6-2, Main Road, Jaggampeta, East Godavari | EGD/18/JDA/SD/2016/ 9440 | May 19,2016 | May 18, 2019 | |
| 40 | Door no.1-1/4,Rowthulapudi, Tuni, East Godavari | | | January 19, 2022 | |
| 41 | Door no.10-175,Someswaram, Rayavaram, Anaparthi, East Godavari | EGD/34/JDA/SD/2015/5115 | October 19, 2018 | October 4, 2021 | |
| 42 | Door no.19-137,Yeleswaram, Jaggampeta, East Godavari | EGD/11/JDA/SD/2016/5940 | February 7, 2019 | January 19, 2022 | |

b) License to carry on the business of a dealer in seeds by Joint Director of Agriculture and Licensing Authority, Eluru under Seeds (Control) Order, 1983 for the following:

| Sr. No. | Premises | Reference/ Registration/ License No. | Date of Issue | Valid upto |
|------------|--|---|----------------------|-----------------------|
| 1 | Door No. 3-64, Jeelugumilli, Kota Ramachandrapuram, West Godavari | WGD/01/JDA/SD/2015 /4758 | November 9, 2018 | August 20, 2021 |
| 2 | Door No. 2-1-44/3/B, Nidadadvole, Tanuku, West Godavari | WGD/17/JDA/SD/2015 /4760 | November 2, 2018 | August 20, 2021 |
| 3 | Door No. 4-73, Undi, Akiveedu, West Godavari | WGD/33/JDA/SD/2015 /4761 | November 2, 2018 | August 20, 2021 |
| 4 | Door No. 18-100 for sale and 18-101 for storage, P.D.R. Complex, Mogalthuru, Narasapuram, West Godavari | WGD/46/JDA/SD/2015 /4769 | November 2, 2018 | August 20, 2021 |
| 5 | Door No. 3-195/2, Sidhantham, Penugonda, Maruteru, West Godavari | WGD/40/JDA/SD/2015 /4764 | November 2, 2018 | August 20, 2021 |
| 6 | Door No. 26-210/1, and shop no. 4,5, main road, Penugonda, Maruteru, West Godavari | WGD/01/JDA/SD/2015 /4765 | November 2, 2018 | August 20, 2021 |
| 7 | Door No. 6-161, Kamavarapukota, K. Kota, Chintalapudi, West Godavari | WGD/11/JDA/SD/2015 /4766 | November 2, 2018 | August 20, 2021 |
| 8 | Door No. 5-103, M. Nagulapalli, D. Tirumala, Bheemadole, West Godavari | WGD/12/JDA/SD/2015 /4768 | November 2, 2018 | August 20, 2021 |
| 9 | Door No. 5-84, T. Narsapuram, Chintalapudi, West Godavari | WGD/08/JDA/SD/2015/ 4763 | November 1, 2018 | August 20, 2021 |
| 10 | Door. No. 15-21/A, Koyyalagudem, Kota Ramchandrapuram, West Godavari | WGD/06/JDA/SD/2015/ 4767 | November 2, 2018 | August 20, 2021 |
| 11 | Door No. 19-1-8 and 35-1-2, Mucharla Vari Veedi, Palakollu, West Godavari | WGD/43/JDA/SD/2015/ 5106 | November 1, 2018 | October 1, 2021 |
| 12 | Door No. 12-3-45, Jangareddigudem, Kota Ramchandrapuram, West Godavari | WGD/07/JDA/SD/2015/ 5104 | November 1, 2018 | October 1, 2021 |
| 13 | Door no.13-98 & 100, Main Road, Achanta, Polakollu, West Godavari | WGD/41/JDA/SD/2015/ 5464 | November 1, 2018 | October 8, 2021 |
| 14 | Door no.1-8/1, Akiveedu, West Godavari | WGD/34/JDA/SD/2015/ 5062 | November 1, 2018 | September 19, 2021 |
| 15 | Door no. 75/5,G-11 & 7,Appanaveedu, Pedapadu, Eluru, West Godavari | WGD/22/JDA/SD/2015/ 5061 | November 1, 2018 | September 19, 2021 |
| 16 | Door no. 20-126, Attili, Mauteru, West Godavari | WGD/32/JDA/SD/2015/ 5652 | December 07, 2018 | November 23, 2021 |
| 17 | Door no. 22-16-86, Bhimavaram, West Godavari | WGD/36/JDA/SD/2015/ 5465 | November 1, 2018 | October 8, 2021 |
| 18 | Door no.7-127, Main road, Chagallu, Kovvuru, West Godavari (Dist) | WGD/15/JDA/SD/2016/ 6401 | March 5, 2019 | February 4, 2022 |
| 19 | Door no. 17-19-5 & 3, Main Road , Chintalapudi, West Godavari | WGD/09/JDA/SD/2015/ 5835 | January 21, 2019 | December 20, 2021 |
| 20 | Door no. 5-116,Dommeru, Kovvuru, West Godavari | WGD/16/JDA/SD/2015/ 5099 | November 26, 2018 | October 1, 2021 |
| 21 | Door no. 3A-2-24,Eluru, West Godavari | WGD/23/JDA/SD/2015/ 5063 | October 9, 2018 | September 19, 2021 |
| 22 | Door no. 6-36/3,6, Main Road, Ganapavaram, Tadepalligudem, West Godavari | WGD/26/JDA/SD/2016/ 11772 | December 14, 2016 | December 13, 2019 |
| 23 | Door no. 12-2-4, Patha Bazar, Narsapur, Narasapuram, West Godavari | WGD/45/JDA/SD/2016/ 11190 | July 29, 2016 | July 28, 2019 |
| 24 | Door no. 2-39/1, Main Road, Neggipudi, Penumantra, Mauteru, West Godavari | WGD/39/JDA/SD/2016/ 10909 | June 27, 2016 | June 26, 2019 |
| 25 | Door no. 1-3, Main Road, Prakkilanka, Tallapundi, Kovvuru, West Godavari | WGD/04/JDA/SD/2016/ 11077 | July 16, 2016 | July 15, 2019 |

| Sr. | Premises | Reference/ Registration/ | Date of Issue | Valid upto |
|-----|----------------------------------|--------------------------|------------------|--------------|
| No. | | License No. | | |
| 26 | Door no. 10-1-60,Tadepalligudem, | WGD/18/JDA/SD/2015/ | November 9, 2018 | November 1, |
| | West Godavari | 5573 | | 2021 |
| 27 | Door no. 4-63, Veeravasaram, | WGD/38/JDA/SD/2015/ | November 26, | November 23, |
| | Bhimavaram, West Godavari | 5650 | 2018 | 2021 |

c) License to carry on the business of a dealer in seeds by Joint Director of Agriculture and Licensing Authority, Krishna under Seeds (Control) Order, 1983 for the following:

| Sr. No. | Premises | Reference/ Registration/ License No. | Date of Issue | Valid upto | |
|------------|---|---|----------------------|--------------------|--|
| 1 | Door No. 1-85/4, Kambampadu, A. Konduru, Tiruvuru | KRI/0/JDA/SD/2015/ 5533 | October 25, 2018 | October 26, 2021 | |
| 2 | Door No. 4-41B, Mylavaram | KRI/10/JDA/SD/2015/ 5590 | November 5, 2018 | November 8, 2021 | |
| 3 | Door No. 17-15, Nandigama | KRI/04/JDA/SD/2015/ 5543 | November 5, 2018 | October 27, 2021 | |
| 4 | Door. No. 11-28, Nuziveedu | KRI/23/JDA/SD/2015/ 5588 | October 30, 2018 | November 8, 2021 | |
| 5 | Door. No. 7-104-2, Pedana, Machilipatnam | KRI/44/JDA/SD/2015/ 5550 | December 22, 2018 | October 28, 2021 | |
| 6 | Door No. 15-9, Tiruvuru | KRI/13/JDA/SD/2015/ 5664 | February 01, 2019 | November 23, 2021 | |
| 7 | Door No. 10-257 & 258, Vatsavai, Jaggaiahpeta | KRI/02/JDA/SD/2015/ 5544 | November 5, 2018 | October 27, 2021 | |
| 8 | Door No. 25/497, Machilipatnam | KRI/37/JDA/SD/2015/ 5552 | November 19, 2018 | , October 28, 2021 | |
| 9 | Door No. 8-168/2, Vissannapeta | KRI/14/JDA/SD/2015/ 5624 | December 4, 2018 | November 18, 2021 | |
| 10 | Door No. 9-125, Jaggaiahpeta | KRI/01/JDA/SD/2015/ 5534 | October 20, 2018 | October 26, 2021 | |
| 11 | Door No. 7-100/2, Kuchipudi, Movva | KRI/30/JDA/SD/2015/ 5589 | November 9, 2018 | November 8, 2021 | |
| 12 | Door no.6-10/1, Main Road, | KRI/25/JDA/SD/2016/ | September 28, | September 27, | |
| | Chakkapalle, Musunuru, Nuziveedu | 11463 | 2016 | 2019 | |
| 13 | Door no.10-174/1,Potti Sree Ramulu Street, Challapalli, Movva | KRI/0/JDA/SD/2016/ 8958 | May 7, 2016 | May 6, 2019 | |
| 14 | Door no,2-71/A, Main Road, G.Konduru, Mylavaram | KRI/0/JDA/SD/2016/ 11282 | August 6, 2016 | August 5, 2019 | |
| 15 | Door no.12/233, Post Office Road, Gudivada | KRI/0/JDA/SD/2016/ 8622 | April 26, 2016 | April 25, 2019 | |
| 16 | Door no.5-188 & 3-182, Main Road, Gudlavalleru, Paramarru | KRI/0/JDA/SD/2016/ 6052 | February 14, 2019 | January 22, 2022 | |
| 17 | Door no.3-157 & 156, Main Road, Mopidevi, Avanigadda | KRI/33/JDA/SD/2016/ 11440 | September 21, 2016 | September 20, 2019 | |
| 18 | Door no.1/299A, Main Road, Pedakomera, Gampalagudem, Tiruvuru | KRI/0/JDA/SD/2016/ 11284 | August 6, 2016 | August 5, 2019 | |
| 19 | Door no.2-53D,26B & 26, Main Road, Sriharipuram, Mudinepalli | KRI/46/JDA/SD/2016/ 8942 | May 6, 2016 | May 5, 2019 | |
| 20 | Door no.8-308, Vuyyuru, Gannavaram | KRI/28/JDA/SD/2016/ 8233 | April 6, 2016 | April 5, 2019 | |

d) License to carry on the business of a dealer in seeds by Joint Director of Agriculture and Licensing Authority, Warangal under Seeds (Control) Order, 1983 for the following:

| Sr. | Premises | Reference/ Registration/ | Date of Issue | Valid upto | |
|-----|--|-----------------------------|-------------------|---------------|-----|
| No. | | License No. | | | |
| 1 | Door No. 3-140/2/A, Main Road, Ananthasagar, Hasaparthi, Warangal | WGL/10/JDA/SD/2014/ 2808 | November 17, 2017 | November 2020 | 14, |

e) License to carry on the business of a dealer in seeds by Joint Director of Agriculture and Licensing Authority, Koppal under Seeds (Control) Order, 1983 for the following:

| Sr. No. | Premises | Reference/ Registration/ License No. | Date of Issue | Valid upto |
|------------|--|---|--------------------|----------------------|
| 1. | Door No. 89 Dayabhavan Niwas, opposite hotel Mallige, J.F. road, Hospet | HP-62 | July 1, 2015 | June 30, 2021 |
| 2. | Door no.3& 4, Basavapattana | KOP:410/2016-17 | July 6, 2016 | July 5, 2019 |
| 3. | Door no.1334/3,2395/3,Kampli | HP-64 | September 29, 2015 | September 28, 2021 |
| 4. | Door no.8,Kurugodu | BR-526 | July 16, 2016 | July 15, 2019 |
| 5. | Door no.291/188,Shivapur, Koppal | KP/SE18-1902171/2018- 2019 | February 26, 2019 | February 25, 2022 |
| 6. | Door no.1/1, Block No. 8, Nandihalli Road, Siddapur, Gangavathi | KOP:413/2016-17 | August 29, 2016 | August 15, 2019 |
| 7. | Sri Lakshmivenkateswara Complex, opposite government hospital, Adhoni Road, Siruguppa | SG-200 | July 23, 2016 | July 22, 2019 |
| 8. | M.B. No. 9-678-2A, Srinivas complex, Kaustagi road, Koppal | KOP – 351/2014-15 | December 18, 2017 | November 09, 2020 |
| 9. | Door. No. 4-4-17/A, opposite SBM bank, R.G. road, Karatagi, Gangavathi | KOP-356/2014-15 | December 17, 2017 | December 16, 2020 |
| 10. | Door no.7-4/16&17, Jalahalli | 196-D-194/2015-16 | January 01, 2018 | December 31, 2020 |
| 11. | Door. No. 35/42, Sri Sai Complex, Raichur road, Kushtagi, Koppal | KOP 364/2015-16 | March 05, 2018 | March 04, 2021 |
| 12. | Door No. 938/19, survey no. 109/2/8, Halavarthi village, Koppal | KOP-218/2008-09 | February 21, 2018 | February 09, 2021 |
| 13. | Plot No 5/50, Ramdev Complex, New 5 th Ward,Main Road,MariyammaHalli,Bellari-58322 | HP-81 | January 16, 2019 | January 15, 2022 |

5. Fertilizer Related Approvals

a) Certificate of registration to carry on the business of selling fertilizers as retail dealer under Fertilizer (Control) Order, 1985:

| Sr. No. | Premises | Issuing Authority | Reference / Registration / License No. | Date of Issue | Valid upto |
|----------|---|---|--|----------------------|----------------------|
| East God | avari | | | | |
| 1. | Door No. 8-4-88, Amalapuram (Rural), Amalapuram | Assistant director of Agriculture, Amalapuram, E.G.Dt | EGD/54/ADA/FR/2014/15315 | November 15, 2014 | November 14, 2020 |
| 2. | Door no. 8-23, Polamuru Road, Anaparthi | Assistant director of Agriculture, Anaparthi, E.G.Dt | EGD/33/ADA/FR/2014/15024 | October 14, 2014 | October 13, 2020 |
| 3. | Door no. 8-256 Balabhadrapuram, Biccavolu, Anaparthi | Assistant director of Agriculture, Anaparthi, E.G.Dt | EGD/34/ADA/FR/2014/14356 | September 9, 2014 | September 8, 2020 |
| 4. | Door no. 10-80/1, Nallamilli Road, Balabhadrapuram, Biccavolu, Anaparthi | Assistant director of Agriculture, Anaparthi, E.G.Dt | EGD/34/ADA/FR/2014/14355 | September 9, 2014 | September 8, 2020 |
| 5. | Door no. 2-112A, Kakinada Road, Totapeta (V), Draksharma, R.C Puram | Assistant director of Agriculture, R.C Puram, E.G.Dt | EGD/39/ADA/FR/2014/15376 | November 21, 2014 | November 20, 2020 |
| 6. | Door no. 11-98, Main Road, G. Medapadu, Samalkot, Kakinada | Assistant director of Agriculture, Kakinada, E.G.Dt | EGD/25/ADA/FR/2014/15609 | December 19, 2014 | December 18, 2020 |
| 7. | Door no. 5-188/4, Gangavaram, R.C. Puram | Assistant director of Agriculture, R.C Puram | EGD/12/ADA/FR/2014/15587 | December 12, 2014 | December 11, 2020 |

| Sr. No. | Premises | Issuing Authority | Reference / Registration / License No. | Date of Issue | Valid upto |
|---------|--|---|---|----------------------|----------------------|
| 8. | Door no. 4-85/2, Kajuluru Road, Gollapalem, Karapa | Assistant director of Agriculture, Karapa, E.G.Dt | EGD/38/ADA/FR/2014/15445 | November 25, 2014 | November 24, 2020 |
| 9. | Door no. 1-3, Pandalapaka ,Biccavolu, Anaparthi | Assistant director of Agriculture, Anaparthi, E.G.Dt | EGD/34/ADA/FR/2014/14357 | September 9, 2014 | September 8, 2020 |
| 10. | Door no. 3-28 & 31, Gandhi Bomma Centre, Rajangaram, Rajahmundry | Assistant director of Agriculture, Rajahmundry, E.G.Dt | EGD/28/ADA/FR/2014/15628 | December 22, 2014 | December 21, 2020 |
| 11. | Door no. 1-137, Kajuluru, Karapa | Assistant director of Agriculture, Karapa, E.G.Dt | EGD/38/ADA/FR/2014/15444 | November 25, 2014 | November 24, 2020 |
| 12. | Door no. 5-6-44& 46, Muralidhara Rice Mill Road, Mandapeta, Alamuru | Assistant director of Agriculture, Alamuru, E.G.Dt | EGD/32/ADA/FR/2015/16101 | April 11, 2018 | March 9, 2021 |
| 13. | Door no. 3-319, Ramchandrapura Road, G. Mamidada, Pedapaudi, Kakinada | Assistant director of Agriculture, Kakinada, E.G.Dt | EGD/35/ADA/FR/2014/15523 | December 2, 2014 | December 1, 2020 |
| 14. | Door no. 4-136/3, Mummidivaram, | Assistant director of Agriculture, Mummidivaram, E.G.Dt | EGD/50/ADA/FR/2014/15619 | December 20, 2014 | December 19, 2020 |
| 15. | Door No. 12-9-4 & 12-9-4/C, Peda Cheruvu Street, Ramachandrapuram | Assistant director of Agriculture, R.C. Puram, E.G.Dt | EGD/39/ADA/FR/2014/15271 | November 10, 2014 | November 9, 2020 |
| 16. | Door no. 1-45, Pedapudi, Kakinada | Assistant director of Agriculture, Kakinada, E.G.Dt | EGD/35/ADA/FR/2015/16075 | April 3, 2018 | March 6, 2021 |
| 17. | Door no. 8-234/1, Ravulapalem, Kothapeta | Assistant director of Agriculture, Kothapeta, E.G.Dt | EGD/44/ADA/FR/2014/15407 | November 23, 2014 | November 22, 2020 |
| 18. | Door no. 7-133, Main Road, Vedurupaka(Rayavara m), Anaparthi | Assistant director of Agriculture, Anaparthi, E.G.Dt | EGD/40/ADA/FR/2014/15026 | October 14, 2014 | October 13, 2020 |
| 19. | Door no. 5-64/1 & 47, Main Road, P. Gannavaram | Assistant director of Agriculture, P. Gannavaram, E.G.Dt | EGD/47/ADA/FR/2015/16901 | July 21, 2018 | June 21, 2021 |
| 20. | Door no. 3-126 & 128/1, Main Road, Kathipudi, Sankavaram, Tuni | Assistant director of Agriculture, Tuni, E.G.Dt | EGD/09/ADA/FR/2015/17029 | September 14, 2018 | July 3, 2021 |
| 21. | Door No. 3-128/5, 24/2, Nallamilli Road, Balabhadrapuram, Biccavolu, Anaparth | Additional director of Agriculture, Commissionerate of agriculture, Andhra Pradesh, Guntur, E.G.Dt | EGD/34/ADDL,DA/FW/2013/1 0206 | July 6, 2007 | July 5, 2019 |
| 22. | Door no. 1-34/3A, Sunkarapalem, Tallarevu mandal, Karapa | Assistant director of Agriculture, Karapa sub-division, Nadakuduru, E.G.Dt | EGD/37/ADA/FR/2015/ 18463 | December 24, 2018 | December 4, 2021 |
| 23. | Door no. 10-175, Main Road, Someswaram, Rayavaram, Anaparthi | Assistant director of Agriculture, Anaparthi, E.G.Dt | EGD/40/ADA/FR/2015/17895 | October 12, 2018 | September 1, 2021 |

| Sr. No. | Premises | Issuing Authority | Reference / Registration / License No. | Date of Issue | Valid upto |
|---------|---|---|--|----------------------|----------------------|
| 24. | Door no. 10-22 & 45, Main Road, Ambajipeta, P. Gannavaram | Assistant Director of Agriculture (R) P. Gannavaram, E.G.Dt | EGD/48/ADA/FR/2015/17428 | August 1, 2018 | August 3, 2021 |
| 25. | Door no. 6-9, Main Road, Chinakondepudi, Seethanagaram, Korukonda | Assistant Director of Agriculture, Korukonda, E.G.Dt | EGD/15/ADA/FR/2015/17511 | August 31, 2018 | August 9, 2021 |
| 26. | Door no. 2-183, main road, Divili, Peddapuram | Assistant Director of Agriculture (R), Peddapuram, E.G.Dt | EGD/20/ADA/FR/2015/17353 | October 20, 2018 | July 27, 2021 |
| 27. | Door no. 8-98, Main Road, Gollaprolu, Pithapuram | Assistant director of Agriculture (R) Pithapuram, E.G.Dt | EGD/08/ADA/FR/2015/17571 | October 11, 2018 | August 13, 2021 |
| 28. | Door no. 12-78, Dasari vari veedi, Gokavaram, Korukonda | Office of Assistant director of Agriculture, Korukonda, E.G.Dt | EGD/17/ADA/FR/2015/17824 | August 31, 2018 | August 26, 2021 |
| 29. | Door no. 9-158, Gokavarapu vari veedi, Prathipadu, Jaggampeta | Assistant director of Agriculture (R), Jaggampeta – 533435, E.G.Dt (A.P) | EGD/10/ADA/FR/2015/17509 | November 2, 2018 | August 9, 2021 |
| 30. | Door no. 2-118, Karapa | Assistant Director of Agriculture, Karapa, E.G.Dt | EGD/36/ADA/FR/2015/16824 | June 18, 2018 | June 17, 2021 |
| 31. | Door no. 16-10-2, 2/1, 2/2 & 2/3, Main Road, Peddapuram | Assistant director of Agriculture (R), Peddapuram, E.G.Dt | EGD/20/ADA/FR/2015/18290 | November 2, 2018 | October 15, 2021 |
| 32. | Door no. 1-1/4, Main Road, Rowthulapudi, Tuni | Assistant director of Agriculture, Tuni, E.G.Dt | EGD/null/ADA/FR/2015/18109 | October 27, 2018 | September 24, 2021 |
| 33. | Door no. 19-137, Main Road, Yeleswaram, Jaggampeta | Assistant director of Agriculture (R), Jaggampeta, 533435, E.G.Dt (A.P) | EGD/11/ADA/FR/2015/18238 | November 2, 2018 | October 9, 2021 |
| 34. | Door no.6-2, Main Road, Jaggampeta | Assistant director of Agriculture, Jaggampeta, 533435, E.G.Dt (A.P) | EGD/18/ADA/FR/2016/ 20261 | May 27, 2016 | May 26, 2019 |
| 35. | Door No. 7-126, Main Road, Korukonda | Assistant director of Agriculture, Korukonda, E.G.Dt | EGD/16/ADA/FR/2015/ 17510 | August 28, 2018 | August 9, 2021 |
| 36. | Door. No. 7-174, Main Road, Nagulapalli , U. Kothapalli, Pithapuram | Assistant director of Agriculture, Pithapuram, E.G.Dt | EGD/22/ADA/FR/2015/ 18539 | December 14, 2018 | December 27, 2021 |
| 37. | Door No. 7-3-8B, Pallapu Veedhi, Pithapuram | Assistant director of Agriculture, Pithapuram, E.G.Dt | EGD/21/ADA/FR/2015/ 17437 | November 1, 2018 | August 4, 2021 |
| West Go | davari | | | | |
| 1. | Door no. 18-7-7/1, Koppaka vari veedi, Tanuku | Assistant director of Agriculture (R), Tanuku, WGDt. | | August 2, 2018 | July 15, 2021 |
| 2. | Door no. 1-8/1&50/5, JSR Towers, Akiveedu | Assistant director of Agriculture, Akiveedu, WGDt. | WGD/34/ADA/FR/2015/177 22 | August 24, 2018 | August 20, 2021 |
| 3. | Survey no. 75/5, G- 11&G-6, Main Road, Appanaveedu, Pedapadu Mandal | Assistant director of Agriculture (R), Eluru, WGDt. | | November 08, 2017 | November 07, 2020 |

| Sr. No. | Premises | Issuing Authority | Reference / Registration / License No. | Date of Issue | Valid upto |
|---------|---|--|--|---------------------|--------------------|
| 4. | Door no. 20-126, Main Road, Attili, Maruteru | Assistant director of Agriculture (R), Maruteru, WGDt. | WGD/32/ADA/FR/2015/176 91 | September 24, 2018 | August 19, 2021 |
| 5. | Door no. 3-147, Main Road, Devarapalle, Kovvuru | Assistant director of Agriculture (R), Kovvuru, WGDt. | 83 | August 25, 2018 | August 19, 2021 |
| 6. | Door no. 12-69, Main Road, Dharmajigudem, Lingapalem, Chintalapudi | | WGD/10/ADA/FR/2015/176 85 | September 11, 2018 | August 19, 2021 |
| 7. | Door no. 3A-2-24, Y.M.H.A Hall Road, Eluru | | WGD/23/ADA/FR/2015/176 23 | September 19, 2018 | August 16, 2021 |
| 8. | Door No. 12 3 45 JR Gudem | Assistant director of Agriculture K.R. Puram, WGDt. | WGD/07/ADA/FR/2016/188 37 | August 7, 2018 | June 19, 2021 |
| 9. | Door. no. 3-64, Jeelugumilli | Assistant director of Agriculture K.R. Puram | WGD/01/ADA/FR/2016/ 18940 | July 3, 2018 | May 7, 2021 |
| 10. | Door no. 6-161, Andhra Bank beside Kamavarapukota, Chintalapudi | | WGD/11/ADA/FR/2015/172 61 | October 20, 2018 | July 21, 2021 |
| 11. | Door no. 5-103, Main Road, M. Nagulapalli, D. Tirumala, Bheemadole | | WGD/12/ADA/FR/2015/170 91 | September 14, 2018 | July 7, 2021 |
| 12. | Door no. 18-100, P.D.R. complex, Mogalthuru, Narsapuram | Assistant director of Agriculture, Narasapuram, WGDt. | WGD/46/ADA/FR/2015/175 94 | October 6, 2018 | August 13, 2021 |
| 13. | Door no. 3-131, Main Road, Nallajerla, Bheemadole | Assistant director of Agriculture (R), Bheemadole, WGDt. | WGD/13/ADA/FR/2015/177 10 | October 22, 2018 | August 20, 2021 |
| 14. | Door no. 1-1-56/3, Main Road, Narsapur, Narsapuram | | WGD/45/ADA/FR/2015/175 42 | September 24, 2018 | August 11, 2021 |
| 15. | Door no. 2-1-44/3 & 3/A , Main Road, Nidadavole, Tanuku | | WGD/17/ADA/FR/2015/171 88 | August 2, 2018 | July 15, 2021 |
| 16. | Door no. 26-210/1, Main Road, Penugonda, Maruteru | Assistant director of Agriculture (R), Maruteru, WGDt. | WGD/40/ADA/FR/2015/174 35 | August 23, 2018 | August 3, 2021 |
| 17. | Door no. 3-195/2, Bus Stand Road, Sidhantham, Penugonda, Maruteru | Assistant director of | WGD/40/ADA/FR/2015/174 36 | August 24, 2018 | August 3, 2021 |
| 18. | Door no. 5-84, Main Road, T. Narsapuram, Chintalapudi | | WGD/08/ADA/FR/2015/170 52 | August 24, 2018 | July 5, 2021 |
| 19. | Door no. 10-1-60, Main Road, Tadepalligudem | | | September 19, 2018 | August 3, 2021 |
| 20. | Door no. 4-73 & 1-31/1, Main Road, Undi, Akiveedu | Assistant director of | WGD/33/ADA/FR/2015/174 61 | September 26, 2018 | August 5, 2021 |
| 21. | Door no. 22-16-86, Main Road, Bhimavaram | Assistant director of | WGD/36/ADA/FR/2015/175 35 | August 28, 2018 | August 11, 2021 |
| 22. | Door no. 4-63, Main Road, Veeravasaram, Bhimavaram | | WGD/38/ADA/FR/2015/175 91 | August 28, 2018 | August 13, 2021 |

| Sr. No. | Premises | Issuing Authority | Reference / Registration / License No. | Date of Issue | Valid upto |
|---------|--|--|--|----------------------|---------------------|
| 23. | Door no.7-127, Main Road, Chagallu, Kovvuru | Assistant director of agriculture, Kovvuru, WGDt. | F WGD/15/ADA/FR/2016/ | October 15, 2016 | October 14, 2019 |
| 24. | Door no.17-19- 5,Chintalapudi | Assistant director of Agriculture (R), Chintalapudi, WGDt. | , 18599 | February 12, 2019 | January 20, 2021 |
| 25. | Door no.5-116, Main Road, Dommeru, Kovvuru | Assistant director of agriculture, Kovvuru, WGDt. | , 18259 | November 17, 2018 | October 13, 2021 |
| 26. | Door no.7-88,Duvva, Tanuku | Assistant director of agriculture, Tanuku, WGDt. | | July 27, 2016 | July 26, 2019 |
| 27. | Door no.6-36/3,6, Main Road, Ganapavaram, Tadepalligudem | Assistant director of agriculture, Tadepalligudem, WGDt. | WGD/26/ADA/FR/2016/ 21106 | December 6, 2016 | December 5, 2019 |
| 28. | Door. No. 15-21/A, Koyyalagudem, Kota Ramchandrapuram | Assistant director of agriculture, Kota Ramchandrapuram, WGDt. | | August 7, 2018 | June 19, 2021 |
| 29. | Door no.2-39/1, Main Road, Neggipudi | Assistant director of agriculture, Maruteru, WGDt. | | July 16, 2016 | July 15, 2019 |
| 30. | Door no.1-3, Main Road, Prakkilanka, Tallapaudi, Kovvuru | Assistant director of agriculture, Kovvuru, WGDt. | | August 9, 2016 | August 8, 2019 |
| Krishna | | | | | |
| 1. | Door no. 1-85/4, Main Road, Kambampadu, A. Konduru, Tiruvuru | Assistant KR director of agriculture, Tiruvuru | I/0/ADA/FR/2015/18329 | October 23, 2018 | October 20, 2021 |
| 2. | Door no. 25/497, Port Road, Machilipatnam | | I/37/ADA/FR/2015/18156 | October 8, 2018 | October 2, 2021 |
| 3. | Door no. 4-41B, Main Road, Mylavaram | | I/10/ADA/FR/2015/18390 | November 3, 2018 | November 1, 2021 |
| 4. | Door no. 17-15 & 16, Main Road, Nandigama | | I/04/ADA/FR/2015/18349 | November 8, 2018 | October 25, 2021 |
| 5. | Door no. 7/104-2, Main Road, Pedana, Machilipatnam | - | I/44/ADA/FR/2015/18346 | November 30, 2018 | October 25, 2021 |
| 6. | Door no. 15-9, Main Road, Tiruvuru | | I/13/ADA/FR/2015/18179 | November 28, 2018 | October 5, 2021 |
| 7. | Door no. 10-257 &258, Main Road, Vatsavai, Jaggaiahpeta | | I/02/ADA/FR/2015/18378 | November 30, 2018 | October 29, 2021 |
| 8. | Door no. 8-168/2, Main Road, Vissannapeta | | I/14/ADA/FR/2015/18440 | December 3, 2018 | November 16, 2021 |
| 9. | Door no. 5-188, Main Road, Gudlavalleru, Pamarru | - | I/0/ADA/FR/2015/18429 | January 7, 2019 | November 15, 2021 |

| Sr. No. | Premises | Issuing Authorit | Reference / Registration / License No. | Date of Issue | Valid upto |
|---------|--|--|--|-----------------------|----------------------|
| 10. | Door no. 9-125, Main Road, Jaggaiahpeta | Assistant director of agriculture, Jaggaiahpeta | KRI/01/ADA/FR/2015/18373 | October 27, 2018 | October 28, 2021 |
| 11. | Door no. 7-100/2, Main Road, Kuchipudi, Movva | Assistant director of agriculture, Movva | KRI/30/ADA/FR/2015/18397 | November 5, 2018 | November 2, 2021 |
| 12. | Door no.6-10/1, Main Road, Chakkapalli | Assistant director of agriculture, Nuziveedu | KRI/25/ADA/FR/2016/ 20778 | September 23, 2016 | September 22, 2019 |
| 13. | Door no.10-174/1, Pottee Sree Ramullu Street, Challapalli | Assistant director of agriculture, Movva | KRI/0/ADA/FR/2016/ 19749 | April 29, 2016 | April 28, 2019 |
| 14. | Door no,2-71/A, Main Road, G.Konduru | Assistant director of agriculture, Mylavaram | KRI/0/ADA/FR/2016/ 21116 | December 7, 2016 | December 6, 2019 |
| 15. | Door no.12/233, Main Road, Gudivada | Assistant director of agriculture, Gudivada | KRI/0/ADA/FR/2015/ 18493 | January 18, 2019 | December 17, 2021 |
| 16. | Door no.3-157, Main Road, Mopidevi | Assistant director of agriculture, Avanigadda | KRI/33/ADA/FR/2016/ 20761 | September 19, 2016 | September 18, 2019 |
| 17. | Door. No. 11-28, Main Road, Nuziveedu | Assistant director of agriculture, Nuziveedu | KRI/23/ADA/FR/2015/ 18520 | February 16, 2019 | December 22, 2021 |
| 18. | Door no.1/299A, Main Road, Pedakomera | Assistant director of agriculture, Tiruvuru | KRI/0/ADA/FR/2016/ 20694 | September 03, 2016 | September 02, 2019 |
| 19. | Door no.2-53D, 26B & 26,Sriharipuram | Assistant director of agriculture, Mandavalli | KRI/46/ADA/FR/2016/ 19613 | April 23, 2016 | April 22, 2019 |
| Karnata | ka | | | | |
| 1. | Door no. 3 & 4, Basavapattana | Assistant Agricultural Director, Gangavathi | GVT 84/2016-17 | July 6, 2016 | July 5, 2019 |
| 2. | Door no.5/935, Apmcist Gate, Gajendragada, Gadag Dist, Karnataka – 582 114 | Assistant Director of Agriculture, Gadag | ADA/GJG/FE18-1904886/2018- 2019 | March 13, 2019 | March 12, 2022 |
| 3. | MB no. 9-678-2A, Srinivas complex, Koppal | Assistant Director of Agriculture | 12/14-15 | July 04, 2016 | November 12, 2020 |
| 4. | Door no.8, Kurugodu | Assistant Director of Agriculture | FRC/474/BLY/16-17 | July 08, 2016 | July 07, 2019 |
| 5. | Door no.1/1, Siddapur | Assistant Director of Agriculture, Gangavathi | GVT 87/2016-17 | August 16, 2016 | August 15, 2019 |

| Sr. No. | Premises | Issuing Authority | Reference / Registration / License No. | Date Issue | of | Valid upto |
|----------|--|--|---|----------------------|-----|----------------------|
| 6. | Sri Lakshmivenkateswara Complex, Adhoni Road, Siruguppa-583 121. | Assistant Director of Agriculture | 372/FCO/2015-16 | July 2016 | 15, | July 14, 2019 |
| Warangal | | | | | | |
| 1. | Door no. 3-140/2/A Ananthsagar, Hasanparthy Mandal | Assistant director of agriculture, Warangal | WGL/10/ADA/FR/2014/14423 | December 19, 2014 | | December 18, 2020 |

b) Certificate of registration to carry on the business of selling fertilizers as wholesale dealer under Fertilizer (Control) Order, 1985

| Sr. No. | Premises | Issuing Authority | Reference / Registration / License No. | e Act / Is Regulatio n | ate of sue | Valid Upto |
|------------|--|--|--|--|---------------------------|---------------------|
| 1. | 3 – 140/J, Main Road, Ananthasagar, Warangal, Urban | Joint Director Agriculture, Government of Telangana | WGLU/10/ADDL.DA/FW/2 017/18800 | The Fertiliser (Control) Order, 1985 | 11, 2017 | May 10, 2020 |
| 2. | D.No:3-92/1, Main Road Biccavolu, Biccavolu (M), East Godavari District, A.P. | Joint Director of Agriculture ,East Godavari District | EGD/34/JDA/FW/2015/167 70 | The Fertiliser (Control) Order, 1985 | June 15, 2018 | June 11, 2021 |
| 3. | Sy.No.108, 109 and 110, Halavarthi Village Koppal | Joint Director of Agriculture, Government of Karnataka | JDA/F&PP/BNG/WSL/41/2 017-18 | The Fertiliser (Control) Order, 1985 | January 20, 2017 | January 19, 2020 |
| 4. | 288/1&288/2, Meyyanur Limited,Vidyamandir School Backside, Salem – 636004 | Deputy Director of Agriculture- State Govt Of Tamil Nadu | 66/S&C/DA/2016-2019 | The Fertiliser (Control) Order, 1985 | January 02, 2017 | October 05, 2019 |
| 5. | At – Niladri, Bihar, 1st Lane, AksaRoad, Berhampur, Ganjam District, Odisha | Joint Director Agriculture Officer, Government of Odisha | OR/D.A&F.P.(O)E/2011- 12/0012 | The Fertiliser (Control) Order, 1985 | Septem ber 16, 2016 | Septembe r 15, 2019 |
| 6. | 315, Prem Trade Center Siyaganj, Maharani Road, Indore (M.P) | Directorate of Farmer Welfare & Agriculture Development Madhya Pradesh | 270/MICRO/16 | The Fertiliser (Control) Order, 1985 | August 11, 2016 | August 10, 2019 |
| 7. | 3-128/5, 24/2, Nallamilli Road, Biccavolu, Anaparthi, East Godavari | Additional Director of Agriculture, Commisionar ate of Agriculture | EGD/34/ADDL DA/FW/2013/10206 | The Fertiliser (Control) Order, 1985 | July 06, 2007 | July 05, 2019 |
| 8. | Godown No.3 Shri Atma Vallabh Jain College, G.T.Road Hussainpur, Ludhiana | Directorate of Agriculture, State Govt Punjab | 1003 | The Fertiliser (Control) Order, 1985 | August 13, 2016 | August 12, 2019 |
| 9. | Near Baba Mastagiri Akhara, Shivpuri Road, Old Star Solvent, Jundla Gate, Karnal, Haryana | Agriculture & Farmers Welfare Department, Haryana | 272 | The Fertiliser (Control) Order, 1985 | Decem ber 1, 2016 | Novembe r 30, 2019 |

| Sr. No. | Premises | Issuing Authority | Reference / Registration / License No. | I I | ate of Valid Issue Upto |
|------------|---|---|--|--|--|
| 10. | Chak – 2 ML, Natavali, Hanumangadh Road, Sri Ganganagar | Joint Director Agriculture Officer, Government of Rajasthan | 1197 | The Fertiliser (Control) Order, 1985 | August August 12, 11, 2019 2016 |
| 11. | D-6/14, Phase- II, Midc Akola (Rural), Taluka:Akola, Maharashtra – 444 104 | Chief Quality Control Officer, Commissione rate of Agriculture, Pune | LCFD10011204 | The Fertiliser (Control) Order, 1985 | January October 10, 9, 2020 2018 |

6. Licenses acquired under Shops and Establishment Act.

(a) Depots

| Sr No | Type of License/Approval | Issuing Authority | Reference / Registration / License No. | Applicable Act / Regulation | Date of Issue | Valid Upto |
|----------|---|--|--|--|--------------------|-------------------|
| 1. | Certificate of registration under Shops and Establishment Act for depot situated at 4-10-793, P.No. 19 Block 35, Autonagar, Hayathnagar, Rangareddy | Assistant Labour Officer, Government of Telangana | SER/RRD/ALO/IP/00412/2 016 | Telangana shops and Establishment Act-1988 | January 1, 2019 | December 31, 2019 |
| 2. | Certificate under Shops and Establishment Act for depot situated at Sy.No. 189,194, Kodumur Road, Peddapadu, Kallur, Kurnool | Assistant Labour Officer, Kurnool, Government of Andhra Pradesh | AP-13-18-003-0179086 | The AP (Issuance of Integrated registration and furnishing of combined returns under various labour laws by certain Establishment s) Act, 2015 | March 23, 2018 | March 31, 2021 |
| 3. | Certificate under Shops and Establishment Act for depot situated at 54-11-23, phase no. III, shed,no.II, SRMT backside, Autonagar, ward-2,Vijayawada (urban), Krishna | Assistant Labour Officer, Vijaywada, Government of Andhra Pradesh | AP-06-84-2-0243678 | The AP (Issuance of Integrated registration and furnishing of combined returns under various labour laws by certain Establishment s) Act, 2015 | May 04, 2016 | Permanen t* |
| 4. | Certificate under Shops and Establishment Act for depot situated at A-327, 7 th main road, Peenya 2 nd stage, Peenya - | Office of the senior labour inspector– circle 2-Karnataka | 2/41/CE/0327/ 2012 | Karnataka Shops and Establishment s Act,1961 | August 28, 2012 | December 31, 2021 |

| Sr No | Type of License/Approval | Issuing Authority | Reference / Registration / License No. | Applicable Act / Regulation | Date of Issue | Valid Upto |
|----------|---|--|--|--|--------------------|-----------------------------|
| | 580058 | A:-44 T4 | SH050700040210 | V1- Ch | Danashan | Danashan |
| 5. | Certificate under Shops and Establishment Act for depot situated at MC road, Koippally, MC Road, Kurichy, Kerala | -Assistant Inspector of Labour Department, Kerala | SH050690040210 | Kerala Shops and Establishment s Act, 1960 | December 26, 2016 | December 31, 2019 |
| 6. | Certificate under Shops and Establishment Act for depot situated at 288/1and 1-A, Meyyanur mainroad, Vidya Mandir, Scholl back side, Salem | Assistant Inspector Of labour, Salem | 436/2015 | TN Industrial Establishment (N&F Holidays) Act | September 15, 2015 | Valid until cancelled |
| 7. | Certificate under Shops and Establishment Act for depot situated at 3-140/2/A, Ananthasagar, Hasanparthy, Warangal urban | Telangana Labour department, Govt of Telangana | SER/WAU/ALO/HK/19858 /2016 | Telangana Shops and establishment Act 1988 | January 1, 2019 | December 31, 2019 |
| 8. | | Office of the Senior Labour Inspector ,Gulbarga 3 rd Circle, Gulbarga Karnataka | Gu/3/3/CE/0030/2018 | Karnataka Shops and Commercial Establishment Act, 1961 | August 06, 2018 | December 31, 2022 |

^{*}The Government of Andhra Pradesh has issued a notification dated February 13, 2019 vide which it has granted exemption to all shops and establishments in the State of Andhra Pradesh from renewal of registration under section 4 of the Andhra Pradesh Shops and Establishments Act, 1988 with effect from date of publication of the aforesaid notification. Accordingly, our Company is not required to apply for renewal of registration for this license.

(b) Retail Outlets

| Sr. No. | Premises | Issuing Authority | Reference / Registration / License No. | Date of Issue | Valid Upto |
|---------|---|---|---|------------------------|----------------|
| East Go | davari District, Andhra Pradesh | | | | |
| 1. | Certificate under Shops and Establishment Act for Retail outlet situate at 8-256, Tata Nagar, Balabhadrapuram, Biccavole Mandal, East Godavari District Andhra Pradesh, India- 533344 | Assistant Labour Officer, Rayavaram, Government of Andhra Pradesh, Labour Department | AP/04/34/00 6/0344276 | Septembe r 30, 2016 | Permanent* |
| 2. | Certificate under Shops and Establishment Act for Retail outlet situate at 10-80/1, Nallamilli road, Biccavolu, East Godavari District, Andhra Pradesh, India-533343. | Assistant Labour Officer, Rayavaram, Government of Andhra Pradesh, Labour Department | AP/04/34/00 5/0494639 | Novembe r 22,2017 | March 31, 2020 |
| 3. | Certificate under Shops and Establishment Act for Retail outlet situate at 8-23, Polamuru | Assistant Labour Officer, Rayavaram, Government of Andhra Pradesh, Labour | AP/04/33/00 2/0344302 | Septembe r 30, 2016 | Permanent* |

| Sr. No. | Premises | Issuing Authority | Reference / Registration / License No. | Date of Issue | Valid Upto |
|---------|--|--|---|--------------------|----------------------|
| | Road, Anaparthy Village, Anaparthy Mandal, East Godavari District in Andhra Pradesh, India- 533342. | Department | | | |
| 4. | Certificate under Shops and Establishment Act for Retail outlet situate at 11-98, Main Road, G.Medapadu, Samarlakota Mandal, East Godavari District, Andhra Pradesh, India-533440. | Assistant Labour Officer, Peddapuram, Government of Andhra Pradesh, Labour Department | AP/04/25/00 2/0212931 | November 20,2017 | March 31, 2020 |
| 5. | Certificate under Shops and Establishment Act for Retail outlet situate at 10-103, Main Road, Tapeswaram, Mandapeta Mandal, East Godavari District, Andhra Pradesh, India-533340. | Assistant Labour Officer, Mandapeta, Government of Andhra Pradesh, Labour Department | AP/04/32/00 9/019756 | November 20,2017 | March 31, 2020 |
| 6. | Certificate under Shops and Establishment Act for Retail outlet situate at 3-239, Chinthaluru Village, Alamuru Mandal, East Godavari District, Andhra Pradesh, India-533446. | Assistant Labour Officer, Mandapeta, Government of Andhra Pradesh, Labour Department | AP/04/42/01 5/020018 | November 7, 2015 | March 31, 2021 |
| 7. | Certificate under Shops and Establishment Act for Retail outlet situate at 3-255, Kothapeta Village, Kothapeta Mandal, East Godavari District, Andhra Pradesh, India-533223. | Assistant Labour Officer, Kothapeta, Government of Andhra Pradesh, Labour Department | AP/04/46/00 3/093957 | November 18,2017 | March 31, 2020 |
| 8. | Certificate under Shops and Establishment Act for Retail outlet situate at 2-112A, Kakinada Road, Draksharamam Village, Ramachandrapuram Mandal, East Godavari District, Andhra Pradesh, India-533262. | Assistant Labour Officer, Ramachandrapuram, Government of Andhra Pradesh, Labour Department | AP/04/39/01 6/093919 | March 2, 2018 | March 31, 2021 |
| 9. | Certificate under Shops and Establishment Act for Retail outlet situate at 5-188/4, K.Gangavaram Village, Pamarru, East Godavari District, Andhra Pradesh, India-533305. | Assistant Labour Officer, Ramachandrapuram, Government of Andhra Pradesh, Labour Department | AP/04/45/016/ 0212976 | April 11, 2016 | Permanent * |
| 10. | Certificate under Shops and Establishment Act for Retail outlet situate at 2-78, Karapa Village, Karapa Mandal, East Godavari District, Andhra Pradesh, India-533462. | Assistant Labour Officer, Kakinada, Government of Andhra Pradesh, Labour Department | AP/04/36/006/ 093965 | April 5, 2018 | March 31, 2021 |
| 11. | Certificate under Shops and Establishment Act for Retail outlet situate at 4-852, Kajuluru Road, Gollapalem Village, Kajuluru Mandal, East Godavari District, Andhra Pradesh, India-533468. | Assistant Labour Officer, Kakinada, Government of Andhra Pradesh, Labour Department | AP/04/38/006/ 0154580 | April 5, 2018 | March 31, 2021 |
| 12. | Certificate under Shops and Establishment Act for Retail outlet situate at 1-134, Kajuluru Village, Kajuluru Mandal, East Godavari District, Andhra Pradesh, India-533468. | Assistant Labour Officer - 3, Kakinada, Government of Andhra Pradesh, Labour Department | AP/04/38/010/ 093972 | April 5, 2018 | March 31, 2021 |
| 13. | Certificate under Shops and Establishment Act for Retail | Assistant Labour Officer, Kakinada, Government of Andhra | AP/04/35/001/ 0344246 | September 30, 2016 | Perma nent* |

| Sr. No. | Premises | Issuing Authority | Reference / Registration / License No. | Date of Issue | Valid Upto |
|---------|---|--|---|-------------------|----------------|
| | outlet situate at 3-319, Main Road, G.Mamidada Village, Pedapudi Mandal, East Godavari District, Andhra Pradesh, India- 533344. | Pradesh, Labour Department | | | |
| 14. | Certificate under Shops and Establishment Act for Retail outlet situate at 123, Near Venkateshwara Theatre, Mummidivaram Wandal, East Godavari District, Andhra Pradesh, India-533216. | Assistant Labour Officer, Amalapuram, Government of Andhra Pradesh, Labour Department | AP/04/50/007/ 093949 | March 28, 2018 | March 31, 2021 |
| 15. | Certificate under Shops and Establishment Act for Retail outlet situate at 1-45, Pedapudi Village, Pedapudi Mandal, East Godavari District, Andhra Pradesh, India-533006. | Assistant Labour Officer - 1, Kakinada, Government of Andhra Pradesh, Labour Department | AP/04/35/003/ 093942 | March 29, 2018 | March 31, 2021 |
| 16. | Certificate under Shops and Establishment Act for Retail outlet situate at 3-28, Beside Lakshmi Ganapathi Temple, Rajanagaram Village, Rajanagaram Mandal, East Godavari District, Andhra Pradesh, India-533294 | Assistant Labour Officer - 4, Rajamundry, Government of Andhra Pradesh, Labour Department | AP/04/28/004/ 093938 | March 29, 2018 | March 31, 2021 |
| 17. | Certificate under Shops and Establishment Act for Retail outlet situate at 8-4-88, Mummidivaram Road, Amalapuram Mandal, East Godavari District, Andhra Pradesh, India-533201. | Assistant Labour Officer, Amalapuram, Government of Andhra Pradesh, Labour Department | AP/04/54/006/ 093980 | April 5, 2018 | March 31, 2021 |
| 18. | Certificate under Shops and Establishment Act for Retail outlet situate at 4-16, Main Road, Totharamudi, Ainavilli Mandal, East Godavari District, Andhra Pradesh, India-533211 | Assistant Labour Officer, Kothapeta, Government of Andhra Pradesh, Labour Department | AP/04/49/010/ 077257 | March 23, 2018 | March 31, 2021 |
| 19. | Certificate under Shops and Establishment Act for Retail outlet situate at 10-22, Beside Police Station, Machavaram (U), Ambajipeta Mandal, East Godavari District, Andhra Pradesh, India-533214. | Assistant Labour Officer, Kothapeta, Government of Andhra Pradesh, Labour Department | AP/04/48/011/ 077194 | March 28, 2018 | March 31, 2021 |
| 20. | Certificate under Shops and Establishment Act for Retail outlet situate at 2-232/1, Main Road, Kadiam Village, Kadiam Mandal, East Godavari District, Andhra Pradesh, India-533126. | Assistant Labour Officer -1, Rajamundry, Government of Andhra Pradesh, Labour Department | AP/04/31/002/ 077217 | March 30, 2018 | March 31, 2021 |
| 21. | 1-67, Pammaru Village, Pamarru Mandal, East Godavari District, Andhra Pradesh, India-533305. | Assistant Labour Officer, Ramachandrapuram, Government of Andhra Pradesh, Labour Department | AP/04/45/002/ 077263 | March 21, 2018 | March 31, 2021 |
| 22. | Certificate under Shops and Establishment Act for Retail outlet situate at 5-64/1, Beside SBI Bank, P.Gannavaram | Assistant Labour Officer, Razole, Government of Andhra Pradesh, Labour Department | AP/04/47/007/ 018779 | April 5, 2018 | March 31, 2021 |

| Sr. No. | Premises | Issuing Authority | Reference / Registration / License No. | Date of Issue | Valid Upto |
|---------|--|--|---|-------------------|----------------|
| | Village, P.Gannavaram Mandal, East Godavari District, Andhra Pradesh, India-533274. | | | | |
| 23. | Certificate under Shops and Establishment Act for Retail outlet situate at 5-6-44, Muralidhara Rice Mill Road, Mandapeta Village, Mandapeta Mandal, East Godavari District, Andhra Pradesh, India-533308. | Assistant Labour Officer, Mandapeta, Government of Andhra Pradesh, Labour Department | AP/04/32/013/ 020001 | March 30, 2018 | March 31, 2021 |
| 24. | Certificate under Shops and Establishment Act for Retail outlet situate at 8-234/1, Ravulapalem Village, Ravulapalem Mandal, East Godavari District, Andhra Pradesh, India-533238. | Assistant Labour Officer, Kothapeta, Government of Andhra Pradesh, Labour Department | AP/04/44/002/ 093934 | March 29, 2018 | March 31, 2021 |
| 25. | Certificate under Shops and Establishment Act for Retail outlet situate at 6-9, Beside Government Hospital, Chinakondepudi Village, Seethanagaram Mandal, East Godavari District, Andhra Pradesh, India-533287. | Assistant Labour Officer - 2, Rajamundry, Government of Andhra Pradesh, Labour Department | AP/04/15/003/ 077315 | April 5, 2018 | March 31, 2021 |
| 26. | Certificate under Shops and Establishment Act for Retail outlet situate at 2-183, Beside Syndicate Bank, Divili Village, Peddapuram Mandal, East Godavari District, Andhra Pradesh, India-533433 | Assistant Labour Officer, Peddapuram, Government of Andhra Pradesh, Labour Department | AP/04/20/005/ 077206 | April 5, 2018 | March 31, 2021 |
| 27. | Certificate under Shops and Establishment Act for Retail outlet situate at 8-98, Beside M.R.O Office, Gollaprolu Village, Gollaprolu Mandal, East Godavari District, Andhra Pradesh, India-533445. | Assistant Labour Officer, Pithapuram, Government of Andhra Pradesh, Labour Department | AP/04/08/009/ 0142339 | March 28, 2018 | March 31, 2021 |
| 28. | Certificate under Shops and Establishment Act for Retail outlet situate at 3-128, Main Road, Kathipudi Village, Sankhavaram Mandal, East Godavari District, Andhra Pradesh, India-533449. | Assistant Labour Officer, Tuni, Government of Andhra Pradesh, Labour Department | AP/04/09/043/ 077223 | March 29, 2018 | March 31, 2021 |
| 29. | Certificate under Shops and Establishment Act for Retail outlet situate at 10-175, Main Road, Machavaram Village, Rayavaram Mandal, East Godavari District, Andhra Pradesh, India-533261. | Assistant Labour Officer, Rayavaram, Government of Andhra Pradesh, Labour Department | AP/04/40/006/ 077240 | March 23, 2018 | March 31, 2021 |
| 30. | 7-3-8B, Main Road, Pithapuram Village, Pithapuram Mandal, East Godavari District, Andhra Pradesh, India-533450. | Assistant Labour Officer, Pithapuram, Government of Andhra Pradesh, Labour Department | AP/04/21/017/ 077288 | March 29, 2018 | March 31, 2021 |
| 31. | Certificate under Shops and Establishment Act for Retail outlet situate at 12-9-4, Ward 12, RamachAndhrapuram (Urban), RamachAndhrapuram Mandal, | Assistant Labour Officer, Ramachandrapuram, Government of Andhra Pradesh, Labour Department | AP/04/87/012/ 092074 | March 28, 2018 | March 31, 2021 |

| Sr. No. | Premises | Issuing Authority | Reference / Registration / License No. | Date of Issue | Valid Upto |
|---------|--|--|---|--------------------|----------------|
| | East Godavari District, Andhra Pradesh, India-533287. | | | | |
| 32. | Certificate under Shops and Establishment Act for Retail outlet situate at 1-34/3A, Sunkarapalem Village, Tallarevu Mandal, East Godavari District, Andhra Pradesh, India-533464. | Assistant Labour Officer - 3, Kakinada, Government of Andhra Pradesh, Labour Department | AP/04/37/011/ 093926 | April 5, 2018 | March 31, 2021 |
| 33. | Certificate under Shops and Establishment Act for Retail outlet situate at 9-158, Main Road, Prathipadu Village, Prathipadu Mandal, East Godavari District, Andhra Pradesh, India-533432. | Assistant Labour Officer, Yeleswaram, Government of Andhra Pradesh, Labour Department | AP/04/10/037/ 077294 | April 5, 2018 | March 31, 2021 |
| 34. | Certificate under Shops and Establishment Act for Retail outlet situate at 12-78, Dasari Street, Gokavaram Village, Gokavaram Mandal, East Godavari District, Andhra Pradesh, India-533286. | Assistant Labour Officer, Rajamundry, Government of Andhra Pradesh, Labour Department | AP/04/17/003/ 077213 | March 29, 2018 | March 31, 2021 |
| 35. | Certificate under Shops and Establishment Act for Retail outlet situate at 10-22, Beside Police Station, Koruknoda Village, Korukonda Mandal, East Godavari District, Andhra Pradesh, India-533289. | Assistant Labour Officer, Rajamundry, Government of Andhra Pradesh, Labour Department | AP/04/16/006/ 077233 | March 29, 2018 | March 31, 2021 |
| 36. | Certificate under Shops and Establishment Act for Retail outlet situate at 7-143, Opp. KVR Hospital, Rayavaram Village, Rayavram Mandal, East Godavari District, Andhra pradesh, India- 533346. | Assistant Labour Officer, Rayavaram, Government of Andhra Pradesh, Labour Department | AP/04/40/011/ 0376410 | December 21, 2016 | Perma nent* |
| 37. | Certificate under Shops and Establishment Act for Retail outlet situate at 1-3, Near Sri Kodandarama Boiled Rice Mill, Pandalapaka Village, Biccavolu Mandal, East Godavari District, Andhra Pradesh, India-533345 | Assistant Labour Officer, Rayavaram, Government of Andhra Pradesh, Labour Department | AP/04/34/010/ 0344284 | September 30, 2016 | Permanent * |
| 38. | Certificate under Shops and Establishment Act for Retail outlet situate at 16-10-2, 2/1, 2/2, 2/3, Lalitha Arcade, Peddapuram, Peddapuram Mandal, East Godavari District, Andhra Pradesh, India-533437. | Assistant Labour Officer, Peddapuram, Government of Andhra Pradesh, Labour Department | AP/04/20/017/ 0364728 | November 24, 2016 | Permanent * |
| 39. | 7-174, Near Seetharama Rice Mill, Nagulapalle Village, Kothapalli Mandal, East Godavari District, Andhra Pradesh, India- 533447. | Assistant Labour Officer, Pithapuram, Government of Andhra Pradesh, Labour Department | AP/04/22/002/ 064775 | April 5, 2018 | March 31, 2021 |
| 40. | Certificate under Shops and Establishment Act for Retail outlet situate at 1-1/4, Main Road, Rowthulapudi Village, Rowthulapudi Mandal, East Godavari District, Andhra Pradesh, India-533446 | Assistant Labour Officer, Tuni, Government of Andhra Pradesh, Labour Department | AP/04/60/035/ 0364813 | November 24, 2016 | Permanent * |

| Sr. No. | Premises | Issuing Authority | Reference / Registration / License No. | Date of Issue | Valid Upto |
|--------------------|--|--|---|----------------------|-------------------|
| 41. | Certificate under Shops and Establishment Act for Retail outlet situate at 19-137, Somaraju Theatre Complex, Yeleswaram Village, Yeleswaram Mandal, East Godavari District, Andhra Pradesh, India-533429. | Assistant Labour Officer, Yeleswaram, Government of Andhra Pradesh, Labour Deparatment | AP/04/11/007/ 077189 | March 28, 2018 | March 31, 2021 |
| 42. | Certificate under Shops and Establishment Act for Retail outlet situate at 6-2, Beside Panchayati Office, Jaggampeta Village, Jaggampeta Mandal, East Godavari District, Andhra Pradesh, India - 533435 | Assistant Labour Officer, Peddapuram, Government of Andhra Pradesh, Labour Department | AP/04/18/015/ 0333679 | September 8, 2016 | Permanent * |
| <i>West Go</i> 43. | davari District, Andhra Pradesh Certificate under Shops and | Assistant Labour Officer- | AP-05-40- | July 14, | March 31, |
| | Establishment Act for Retail outlet situate at 26-210/1, Siddantham Road, Penugonda Village, Penugonda Mandal, West Godavari District, Andhra Pradesh, India-534320. | 1,Tanuku, Government of Andhra Pradesh, Labour Department | 008-093862 | 2018 | 2021 |
| 44. | Certificate under Shops and Establishment Act for Retail outlet situate at 6-161, Beside Andhra Bank, Kamavarapukota Village, Kamavarapukota Mandal, West Godavari District, Andhra Pradesh, India-534449. | Assistant Labour Officer, Chintalapudi, Government of Andhra Pradesh, Labour Department | AP-05-11- 011-090973 | July 17, 2018 | March 31, 2021 |
| 45. | Certificate under Shops and Establishment Act for Retail outlet situate at 132-3-45, Beside H.P Petrol Bunk, Jangareddygudem Village, Jangareddygudem Mandal, West Godavari District, Andhra Pradesh, India-534447. | Assistant Labour Officer, Chintalapudi, Government of Andhra Pradesh, Labour Department | AP-05-07- 014-090968 | March 21, 2018 | March 31, 2021 |
| 46. | Certificate under Shops and Establishment Act for Retail outlet situate at 13-98, K.K Street, Near Andhra Bank, Achanta Village, Achanta Mandal, West Godavari District, Andhra Pradesh, India-534123. | Assistant Labour Officer, Palakole, Government of Andhra Pradesh, Labour Department | AP-05-41- 001-090944 | March 22, 2018 | March 31, 2021 |
| 47. | Certificate under Shops and Establishment Act for Retail outlet situate at 8/100, P.D.R Complex, Mogalthuru Village, Mogalthuru Mandal, West Godavari District, Andhra Pradesh, India-534281. | Assistant Labour Officer, Mogalthur, Government of Andhra Pradesh, Labour Department | AP-05-46- 002-093716 | July 14, 2018 | March 31, 2021 |
| 48. | Certificate under Shops and Establishment Act for Retail outlet situate at 1-1-56/3, Narasapuram Wandal, West Godavari District, Andhra Pradesh, India-534275. | Assistant Labour Officer, Palakole, Government of Andhra Pradesh, Labour Department | AP-05-45- 011-093740 | July 14, 2018 | March 31, 2021 |
| 49. | Certificate under Shops and Establishment Act for Retail outlet situate at 19-1-8, Near Town Police Station, Palakole | Assistant Labour Officer, Palakole, Government of Andhra Pradesh, Labour Department | AP-05-43- 005-093758 | July 14, 2018 | March 31, 2021 |

| Sr. No. | Premises | Issuing Authority | Reference / Registration / License No. | Date of Issue | Valid Upto |
|---------|--|--|---|-------------------|-------------------|
| | Village (Rural), Palakole Mandal, West Godavari District, Andhra Pradesh, India-533346. | | | | |
| 50. | Certificate under Shops and Establishment Act for Retail outlet situate at 4-73, Near Sri Rama Hospital, Undi Village, Undi Mandal, West Godavari District, Andhra Pradesh, India- 534199. | Assistant Labour Officer - 2, Bhimavaram, Government of Andhra Pradesh, Labour Department | AP-05-33- 013-093804 | March 22, 2018 | March 31, 2021 |
| 51. | Certificate under Shops and Establishment Act for Retail outlet situate at 22-16-86, Near M & M Show Room, Bhimavaram Village, Bhimavaram Mandal, West Godavari District, Andhra Pradesh, India-534201 | Assistant Labour Officer -1, Bhimavaram, Government of Andhra Pradesh, Labour Department | AP-05-36- 006-090953 | March 21, 2018 | March 31, 2021 |
| 52. | Certificate under Shops and Establishment Act for Retail outlet situate at 9-9-9, Main Road, Tallamudunurupadu Village, Tadepalligudem Mandal, West Godavari District, Andhra Pradesh, India-534102. | Assistant Labour Officer, Tadepalligudem. Government of Andhra Pradesh, Labour Department | AP-05-18- 020-093790 | March 22, 2018 | March 31, 2021 |
| 53. | Certificate under Shops and Establishment Act for Retail outlet situate at 5-84, Opposite R.T.C Bus Complex, T.Narasapuram Village, T.Narasapuram Mandal, West Godavari District, Andhra Pradesh, India-534467. | Assistant Labour Officer, Chintalapudi, Government of Andhra Pradesh, Labour Department | AP-05-08- 007-093781 | July 14, 2018 | March 31, 2021 |
| 54. | Certificate under Shops and Establishment Act for Retail outlet situate at 18-7-7/1, Koppaka Vari Street, Tanuku Village, Tanuku Mandal, West Godavari District, Andhra Pradesh, India-534211 | Assistant Labour Officer, Tanuku, Government of Andhra Pradesh, Labour Department | AP-05-28- 008-093855 | July 14, 2018 | March 31, 2021 |
| 55. | Certificate under Shops and Establishment Act for Retail outlet situate at 3-131, Main Road, Nallajerla Village, Nallajerla Mandal, West Godavari District, Andhra Pradesh, India-534112. | Assistant Labour Officer, Nidadavole, Government of Andhra Pradesh, Labour Department | AP-05-13- 009-093730 | July 14, 2018 | March 31, 2021 |
| 56. | 2-1-44/3, Padmini Plaza, Nidadavolu Village, Nidadavolu Mandal, West Godavari District, Andhra Pradesh, India-534301. | Assistant Labour Officer, Nidadavole, Government of Andhra Pradesh, Labour Department | AP-05-17- 011-093750 | July 14, 2018 | March 31, 2021 |
| 57. | Certificate under Shops and Establishment Act for Retail outlet situate at 4-63/A, Main Road, Veeravasaram Village, Veeravasaram Mandal, West Godavari District, Andhra Pradesh, India-534245. | Assistant Labour Officer - 1, Bhimavaram, Government of Andhra Pradesh, Labour Department | AP-05-38- 010-093817 | March 22, 2018 | March 31, 2021 |
| 58. | Certificate under Shops and Establishment Act for Retail outlet situate at 75/5/G11, Ganapathi Complex, Appanaveedu, Pedapadu Mandal, | Assistant Labour Officer - 1, Eluru, Government of Andhra Pradesh, Labour Department | AP-05-22- 020-090946 | March 22, 2018 | March 31, 2021 |

| Sr. No. | Premises | Issuing Authority | Reference / Registration / License | Date of Issue | | | |
|---------|--|--|--|-------------------|----------------|--|--|
| | West Godavari District, Andhra | | No. | | | | |
| | Pradesh, India-521105. | | | | | | |
| 59. | Certificate under Shops and Establishment Act for Retail outlet situate at 3A-21-24, Y.M.H.A Hall Road, Agraharam, Eluru (Rural), Eluru Mandal, West Godavari District, Andhra Pradesh, India-534001. | Assistant Labour Officer, Eluru, Government of Andhra Pradesh, Labour Department | AP-05-23- 006-090965 | March 21, 2018 | March 31, 2021 | | |
| 60. | Certificate under Shops and Establishment Act for Retail outlet situate at 5-103, Main Road, M.Nagulapalli Village, Dwaraka Tirumula Mandal, West Godavari District, Andhra Pradesh, India-534426. | Assistant Labour Officer - 2, Eluru, Government of Andhra Pradesh, Labour Department | AP-05-12- 025- 0195087 | March 22, 2018 | March 31, 2021 | | |
| 61. | Certificate under Shops and Establishment Act for Retail outlet situate at 20-126, Main Road, Attili Village, Attili Mandal, West Godavari District, Andhra Pradesh, India-534134. | Assistant Labour Officer - 2, Tanuku, Government of Andhra Pradesh, Labour Department | AP-05-32- 005-090950 | March 22, 2018 | March 31, 2021 | | |
| 62. | Certificate under Shops and Establishment Act for Retail outlet situate at 3-195/2,Beside Gopalswamy Temple,Siddantham Village, Penugonda Mandal, West Godavari District, Andhra Pradesh -534326 | Assistant Labour Officer - 1, Tanuku, Government of Andhra Pradesh, Labour Department | AP-05-40- 003-093764 | March 22, 2018 | March 31, 2021 | | |
| 63. | Certificate under Shops and Establishment Act for Retail outlet situate at 3-147, Beside Kranti Transport, Devarapalli Village, Devarapalli Mandal, West Godavari District, Andhra Pradesh - 534313. | Assistant Labour Officer, Nidadavole, Government of Andhra Pradesh, Labour Department | AP-05-14- 003-090954 | March 21, 2018 | March 31, 2021 | | |
| 64. | Certificate under Shops and Establishment Act for Retail outlet situate at 5-142, Dommeru Village, Kovvuru Mandal, West Godavari District, Andhra Pradesh, India-535350. | Assistant Labour Officer, Kovvuru, Government of Andhra Pradesh, Labour Department | AP-05-16- 006-090957 | March 21, 2018 | March 31, 2021 | | |
| 65. | Certificate under Shops and Establishment Act for Retail outlet situate at 15-21/A, Polavaram Road, Parimpudi, Koyyalagudem Mandal of West Godavari District in Andhra Pradesh, India-534312. | Assistant Labour Officer, Polavaram, Government of Andhra Pradesh, Labour Department | AP-05-06- 004-090975 | July 17. 2018 | March 31, 2021 | | |
| 66. | Certificate under Shops and Establishment Act for Retail outlet situate at 3-64, Main Road, Jeelugumilli Village, Jeelugumilli Mandal, West Godavari District, Andhra Pradesh, India-534456. | Assistant Labour Officer, Polavaram, Government of Andhra Pradesh, Labour Department | AP-05-01- 016-090969 | March 21, 2018 | March 31, 2021 | | |
| 67. | Certificate under Shops and Establishment Act for Retail outlet situate at 1-8/1, Beside D.C.B. Bank, Aakiveedu Village, Aakiveedu Mandal, West Godavari District, Andhra Pradesh, India-534235. | Assistant Labour Officer - 2, Bhimavaram, Government of Andhra Pradesh, Labour Department | AP-05-34- 010-090945 | July 14. 2018 | March 31, 2021 | | |

| Sr. No. | Premises | Issuing Authority | Reference / Registration / License No. | Date of Issue | Valid Upto |
|---------|--|---|---|--------------------|----------------|
| 68. | Certificate under Shops and Establishment Act for Retail outlet situate at 12-69, Main Road, Dharmajigudem Village, Lingapallam Mandal, West Godavari District, Andhra Pradesh, India-534462 | Assistant Labour Officer, Dharmajigudem, Government of Andhra Pradesh, Labour Department | AP-05-10- 023-090955 | April 6, 2018 | March 31, 2021 |
| 69. | Certificate under Shops and Establishment Act for Retail outlet situate at 7-127, Near Andhra Bank, Chagallu Village, Chagallu Mandal, West Godavari District, Andhra Pradesh, India- 534342 | Assistant Labour Officer, Nidadavole, Government of Andhra Pradesh, Labour Department | AP-05-15- 002- 0212929 | April 10, 2016 | Permanent* |
| 70. | Certificate under Shops and Establishment Act for Retail outlet situate at 17-19-5, Bimavarapu Complex, Chintalapudi Mandal, West Godavari District, Andhra Pradesh, India-534460. | Assistant Labour Officer, Chintalpudi, Government of Andhra Pradesh, Labour Department | AP-05-09- 028-064800 | April 6, 2018 | March 31, 2021 |
| 71. | Certificate under Shops and Establishment Act for Retail outlet situate at 7-88, Opposite Kesava Swamy Temple, Duvva Village, Tanuku Mandal, West Godavari District, Andhra Pradesh, India - 534156. | Assistant Labour Officer - 2, Tanuku, Government of Andhra Pradesh, Labour Department | AP-05-28- 003- 0333967 | September 9, 2016 | Permanent* |
| 72. | Certificate under Shops and Establishment Act for Retail outlet situate at 2-39/1, Near R.T.C Bus Stand, Neggipudi Village, Penumantra Mandal, West Godavari District, Andhra Pradesh, India - 534122. | Assistant Labour Officer - 1, Tanuku, Government Of Andhra Pradesh, Labour Department | AP-05-39- 012- 0333747 | September 8, 2016 | Permanent* |
| 73. | Certificate under Shops and Establishment Act for Retail outlet situate at 1-3, Ist Block, Near Indian Oil Petrol Bunk, Prakkilanka, Thailapudi, West Godavari District, Andhra Pradesh, India -534341 | Assistant Labour Officer, Kovvuru, Government of Andhra Pradesh, Labour Department | vernment of Andhra 007- 13, 2016 | | Permanent* |
| 74. | 6-36/3, Opp. Tripura Restaurant, Ganapavaram, Ganapavaram Mandal, West Godavari District, Andhra Pradesh, India - 534198 | Tadepalligudam, Government of 004- 2016 | | | Permanent* |
| | District, Andhra Pradesh | | 10.000 | | |
| 75. | Certificate under Shops and Establishment Act for Retail outlet situate at 10-257,10-258, Main Road, Vatsavai Village, Vatsavai Mandal, Krishna District, Andhra Pradesh, India- 521402 | Assistant Labour Officer, Jaggaiahpet, Government of Andhra Pradesh, Labour Department | AP-06-02- 003- 0345432 | October 4, 2016 | Permanent* |
| 76. | Certificate under Shops and Establishment Act for Retail outlet situate at 7-100/2, Main Road, Kuchipudi Village, Movva Mandal, Krishna District, Andhra Pradesh, India-521146. | Assistant Labour Officer, Avanigadda, Government of Andhra Pradesh, Labour Department | AP-06-30- 011- 0345430 | October 4, 2016 | Permanent* |

| Sr. No. | Premises | Issuing Authority | Reference / Registration / License No. | Date of Issue | Valid Upto |
|---------|---|---|---|--------------------|----------------|
| 77. | Certificate under Shops and Establishment Act for Retail outlet situate at 25/497, Port Road, Ward 25, Machilipatnam (Urban), Krishna District, Andhra Pradesh, India-521001. | Assistant Labour Officer - 1, Machilipatnam, Government of Andhra Pradesh, Labour Department | AP-06-81- 25-090933 | April 6, 2018 | March 31, 2021 |
| 78. | 17-15, Main Road, Nandi Gama (Urban), Nandi Gama Mandal, Krishna District, Andhra Pradesh, India-521185. | Assistant Labour Officer, Nandigama, Government of Andhra Pradesh, Labour Department | AP-06-04- 005- 0345428 | October 4, 2016 | Permanent* |
| 79. | Certificate under Shops and Establishment Act for Retail outlet situate at 22-112, Pamarru Village, Pamarru Mandal, Krishna District, Andhra Pradesh, India-521157. | Assistant Labour Officer, Vuyyuru, Government of Andhra Pradesh, Labour Department | AP-06-39- 011-090931 | April 6, 2018 | March 31, 2021 |
| 80. | Certificate under Shops and Establishment Act for Retail outlet situate at 7-104/2, Pedana Village, Pedana Mandal, Krishna District, Andhra Pradesh, India- 521386 | Assistant Labour Officer -2, Machilipatnam, Government of Andhra Pradesh, Labour Department | AP-06-44- 029-090930 | April 6, 2018 | March 31, 2021 |
| 81. | Certificate under Shops and Establishment Act for Retail outlet situate at 5-188, Main Road, Gudlavalleru Village, Gudlavalleru Mandal, Krishna District, Andhra Pradesh, India- 521356. | Assistant Labour Officer - 2, Machilipatnam, Government of Andhra Pradesh, Labour Department | AP-06-43- 010- 0345427 | October 4, 2016 | Permanent* |
| 82. | Certificate under Shops and Establishment Act for Retail outlet situate at 9-125, Near Apsara Theatre, Jaggayyapeta (Urban), Jaggayyapeta Mandal, Krishna District, Andhra Pradesh, India-521175. | Assistant Labour Officer, Jaggaiahpet, Government of Andhra Pradesh, Labour Department | AP-06-01- 015- 0345434 | October 4, 2016 | Permanent* |
| 83. | Certificate under Shops and Establishment Act for Retail outlet situate at 4-41B, Nuziveedu Road, , Mylavaram Village, Mylavaram Mandal, Krishna District, Andhra Pradesh, India- 521230 | Assistant Labour Officer, Tiruvuru, Government of Andhra Pradesh, Labour Department | AP-06-10- 009-064780 | July 13, 2018 | March 31, 2021 |
| 84. | Certificate under Shops and Establishment Act for Retail outlet situate at 11-28, Mylavaram Road, Nuzvid Village, Nuzvid Mandal, Krishna District, Andhra Pradesh, India-521201. | Assistant Labour Officer, Nuzvid, Government of Andhra Pradesh, Labour Department | AP-06-23- 012- 0345429 | October 4, 2016 | Permanent* |
| 85. | Certificate under Shops and Establishment Act for Retail outlet situate at 6-10/1, Beside Essal Petrol Bunk, Chakkapalle, Musunuru, Krishna District, Andhra Pradesh, India521213 | Assistant Labour Officer, Nuzvid, Government of Andhra Pradesh, Labour Department | AP-06-25- 005- 0335565 | September 13, 2016 | Permanent* |
| 86. | Certificate under Shops and Establishment Act for Retail outlet situate at 10-174/1, Potti Sreeramulu Street, Challapalli Village, Challapalli Mandal, Krishna District, Andhra Pradesh, | Assistant Labour Officer, Avanigadda, Government of Andhra Pradesh, Labour Department | AP-06-32- 009- 0333788 | September 8, 2016 | Permanent* |

| Sr. No. | Premises | Issuing Authority | Reference / Registration / License No. | Date of Issue | Valid Upto |
|---------|---|--|---|--------------------|----------------|
| | India - 521126. | | 110. | | |
| 87. | Certificate under Shops and Establishment Act for Retail outlet situate at 2-71A,Near Jayalakshmi Medical Stores, Koduru, G Konduru, Krishna District, Andhra Pradesh, India - 521229 | Assistant Labour Officer, Tiriuvuru, Government of Andhra Pradesh, Labour Department | AP-06-09- 015- 0335527 | September 13, 2016 | Permanent* |
| 88. | Certificate under Shops and Establishment Act for Retail outlet situate at 1/2 99A, Beside Andhra Bank, Gampalagudem, Gampalagudem Mandal, Krishna District, Andhra Pradesh, India - 521403 | Assistant Labour Officer, Tiruvuru, Government of Andhra Pradesh, Labour Department | AP-06-12- 017- 0335530 | September 13, 2016 | Permanent* |
| 89. | Certificate under Shops and Establishment Act for Retail outlet situate at 12/233, Post Office Road, Gudivada, Gudivada Mandal, Krishna District, Andhra Pradesh, India-521301. | Assistant Labour Officer, Gudiwada, Government of Andhra Pradesh, Labour Department | AP-06-42- 010-064783 | April 6, 2018 | March 31, 2021 |
| 90. | Certificate under Shops and Establishment Act for Retail outlet situate at 15-9/1, Main Road, Kambampadu, A Konduru Mandal, Krishna District, Andhra Pradesh, India-521227. | Assistant Labour Officer, Tiruvuru, Government of Andhra Pradesh, Labour Department | AP-06-11- 005- 0344695 | October 1, 2016 | Permanent* |
| 91. | Certificate under Shops and Establishment Act for Retail outlet situate at 3-157,Opp: Bus Stand, "Mopidevi, Mopidevi Mandal,Krishna District, Andhra Pradesh, India - 521108 | Assistant Labour Officer, Avanigadda, Government of Andhra Pradesh, Labour Department | AP-06-33- 007- 0335544 | September 13, 2016 | Permanent* |
| 92. | D.No: 4-113, Beside Library, Nagayalanka Wandal, Krishna District, Andhra Pradesh, India - 521120. | Assistant Labour Officer, Avanigadda, Government of Andhra Pradesh, Labour Department | AP-06-35- 001- 0333783 | September 8, 2016 | Permanent* |
| 93. | Certificate under Shops and Establishment Act for Retail outlet situate at 2-530,226B, 2-26 Near Andhra Bank, Singarayapalem, Mudinepalli Mandal, Krishna District, Andhra Pradesh, India - 521329. | Assistant Labour Officer, Kaikaluru, Government of Andhra Pradesh, Labour Department | AP-06-46- 020- 0334140 | September 9, 2016 | Permanent* |
| 94. | Certificate under Shops and Establishment Act for Retail outlet situate at 15-9/1, Nadimi, Tiruvuru Village, Tiruvuru Mandal, Krishna District, Andhra Pradesh, India-521235. | Assistant Labour Officer, Tiruvuru, Government of Andhra Pradesh, Labour Department | AP-06-13- 007-065136 | April 6, 2018 | March 31, 2021 |
| 95. | Certificate under Shops and Establishment Act for Retail outlet situate at 8-168/2, Near Bus Stand, Visannapeta, Visannapeta Mandal, Krishna District, Andhra Pradesh, India-521215. | Assistant Labour Officer, Nuzvid, Government of Andhra Pradesh, Labour Department | AP-06-14- 009- 0345433 | October 4, 2016 | Permanent* |
| 96. | Certificate under Shops and Establishment Act for Retail outlet situate at 8-308, Opposite to Ravindra Bharathi School, Vuyyuru Village, Vuyyuru | Assistant Labour Officer, Vuyyuru, Government of Andhra Pradesh, Labour Department | AP-06-28- 004- 0333771 | September 8, 2016 | Permanent* |

| Sr. No. | Premises | Issuing Authority | Reference / Registration / License No. | Date of Issue | Valid Upto |
|---------|--|--|---|--------------------|-------------------|
| | Mandal, Krishna District, Andhra pradesh, India - 521165. | | | | |
| Warang | al District, Telangana | | | | |
| 97. | Certificate under Shops and Establishment Act for Retail outlet situate at 3-140/J, Ananthsagar, Warangal Urban, Hasanparthy, Telangana, India | Assistant Labour Officer, Telangana, Government of Telangana, Labour Department | SER/WAU/ ALO/HK/86 601/2018 | December 15, 2018 | December 31, 2019 |
| Srikaku | lam District, Andhra Pradesh | | | | |
| 98. | Certificate under Shops and Establishment Act for Retail outlet situate at 9-2-69, Near Railway Station, Amadalavalasa Village, Amadalavalasa Mandal, Srikakulam District, Andhra Pradesh, India - 532165. | Assistant Labour Officer, Amadalavasala, Government of Andhra Pradesh, Labour Department | AP-01-18- 032- 0311971 | August 1, 2016 | Permanent* |
| 99. | Certificate under Shops and Establishment Act for Retail outlet situate at 7-244,Opp: to Bank of Baroda,Narasannapeta, Narasannapeta Mandal, Srikakulam - 532421 | Assistant Labour Officer, Narasannapeta, Government of Andhra Pradesh, Labour Department | AP-01-22- 031- 0335569 | September 13, 2016 | Permanent* |
| 100. | Certificate under Shops and Establishment Act for Retail outlet situate at 12-29B Near Shankar Lodge, Kasibugga Village, Palasa Mandal, Srikakulam District, Andhra Pradesh, India - 532222. | Assistant Labour Officer, Palasa, Government of Andhra Pradesh, Labour Department | AP-01-32- 054- 0320230 | August 11, 2016 | Permanent* |
| 101. | Certificate under Shops and Establishment Act for Retail outlet situate at 4-378, Near Canara Bank, Srikakulam Road, Saradhi Village, Rajam Mandal, Srikakulam District, Andhra Pradesh, India - 532127. | Assistant Labour Officer, Rajam, Government of Andhra Pradesh, Labour Department | AP-01-04- 009- 0311967 | August 1, 2016 | Permanent* |
| 102. | Certificate under Shops and Establishment Act for Retail outlet situate at 1-106B, Venkateswarara Colony, Jagannadharajapuram., Ranasthalam Mandal, Srikakulam District, Andhra Pradesh, India - 532407. | Assistant Labour Officer - 2, Srikakulam, Government of Andhra Pradesh, Labour Department | AP-01-07- 008- 0344691 | October 1, 2016 | Permanent* |
| 103. | Certificate under Shops and Establishment Act for Retail outlet situate at 173/1A, Narayana Mill Junction, Srikakulam Village, Srikakulam Mandal, Srikakulam District, Andhra Pradesh, India - 532222. | Assistant Labour Officer - 1, Srikakulam, Government of Andhra Pradesh, Labour Department | AP-01-19- 032- 0320229 | August 11, 2016 | Permanent* |
| 104. | Certificate under Shops and Establishment Act for Retail outlet situate at 64/9, Near R.T.C Bus Stand, Tekkali Village, Tekkali Mandal, Srikakulam District, Andhra Pradesh, India - 532201. | Assistant Labour Officer, Tekkali Government of Andhra Pradesh, Labour Department | AP-01-27- 048- 0300198 | July 22, 2016 | Permanent* |
| 105. | Certificate under Shops and Establishment Act for Retail outlet situate at 4-340, Opposite | Assistant Labour Officer, Palakonda, Government of Andhra Pradesh, Labour | AP-01-01- 018- 0308685 | July 29, 2016 | Permanent* |

| Sr. No. | Premises | Issuing Authority | Reference / Registration / License No. | Date of Issue | Valid Upto |
|---------|--|--|---|--------------------|------------|
| | State Bank of India, Veeraghattam Village, Veeraghattam Mandal, Srikakulam District, Andhra Pradesh, India - 535579. | Department | | | |
| 106. | Certificate under Shops and Establishment Act for Retail outlet situate at 11-66/3, Beside Karur Vysya Bank, Bobbili Village, Bobbili Mandal, Vizianagaram District, Andhra Pradesh, India - 535558. | Assistant Labour Officer, Bobbili, Government of Andhra Pradesh, Labour Department | AP-02-10- 045- 0301197 | July 23, 2016 | Permanent* |
| 107. | Certificate under Shops and Establishment Act for Retail outlet situate at 28-8, Opp.Post Office, Srirangarajapuram, Parvathipuram Mandal, Vizianagaram District, Andhra Pradesh, India - 535501. | Assistant Labour Officer - 3, Vizianagaram, Government of Andhra Pradesh, Labour Department | AP-02-06- 007- 0320228 | August 11, 2016 | Permanent* |
| 108. | Certificate under Shops and Establishment Act for Retail outlet situate at 2-203, Main Road, Ramabhadrapuram Village, Ramabhadrapuram Mandal, Vizianagaram District, Andhra Pradesh, India - 535579. | Assistant Labour Officer, Bobbili, Government of Andhra Pradesh, Labour Department | AP-02-13- 006- 0308588 | July 29, 2016 | Permanent* |
| 109. | Certificate under Shops and Establishment Act for Retail outlet situate at 3-71A, Main Road,Srungavarapukota Village, Srungavarapukota Village, Vizianagaram, Andhra Pradesh, India - 535143 | Assistant Labour Officer, S.Kota, Government of Andhra Pradesh, Labour Department | AP-02-30- 017- 0311982 | August 1, 2016 | Permanent* |
| 110. | Certificate under Shops and Establishment Act for Retail outlet situate at 30-4, Near Post Office, Salur Village, Salur Mandal, Vizianagaram District, Andhra Pradesh, India – 533346. | Assistant Labour Officer, Saluru, Government of Andhra Pradesh, Labour Department | AP-02-11- 088- 0311975 | August 1, 2016 | Permanent* |
| 111. | Certificate under Shops and Establishment Act for Retail outlet situate at 12-7-4, Beside Kanyaka Parameswari Temple, Anakapalli Town, Anakapalli Mandal, Visakhapatnam, Andhra Pradesh, India -531001 | Assistant Labour Officer - 1, Anakapalle, Government of Andhra Pradesh, Labour Department | AP-03-33- 028- 0335523 | September 13, 2016 | Permanent* |
| 112. | Certificate under Shops and Establishment Act for Retail outlet situate at 19-700/1& 10-700/1, Near Government U P School, Chodavaram Village, Chodavaram Mandal, Visakhapatnam, Andhra Pradesh, India -531036 | Assistant Labour Officer, Chodavaram, Government of Andhra Pradesh, Labour Department | AP-03-21- 016- 0335557 | September 13, 2016 | Permanent* |
| 113. | Certificate under Shops and Establishment Act for Retail outlet situate at 8/1/247, Opp. Vinayakaswamy Temple, Narsipatnam Village, Narsipatnam Mandal, | Assistant Labour Officer, Narsipatnam, Government of Andhra Pradesh, Labour Department | AP-03-17- 007- 0308618 | July 29, 2016 | Permanent* |

| Sr. No. | Premises | Issuing Authority | Reference / Registration / License No. | Date of Issue | Valid Upto |
|---------|---|---|---|---------------------|-------------------|
| | Visakhapatnam , Andhra Pradesh, India -531116 | | | | |
| Karnata | | | | | |
| 114. | Certificate under Shops and Establishment Act for Retail outlet situate at Sri Kalyani Complex ,Opp: Bus Stand, R.G.Road, Basavapattana ,Gangavathi, Karnataka, India - 583235 | Labour Inspector - Gangavathi, Government of Karnataka, Department of Labour | GNG/BAS/ S/0003/2016 | September 8, 2016 | December 31, 2020 |
| 115. | Certificate under Shops and Establishment Act for Retail outlet situate at Door No. 5/935, Ground Floor, Rone Road, Opp. APMC 1st Gate, Gajendra Gada, Karnataka, India – 582114 | Labour Inspector, Ron Circle, Ron, Government of Karnataka, Department of Labour | RON/GAN/ S/0004/2016 | March 11, 2016 | December 31, 2020 |
| 116. | Certificate under Shops and Establishment Act for Retail outlet situate at 89, Ground Floor, JF Road, Hotel Malligi, Hospet, Karnataka, India -583201 | Labour Inspector, Hosapet - 1, Government of Karnataka, Department of Labour | HPT1/1/S/0 008/2015 | September 23, 2015 | December 31, 2019 |
| 117. | Certificate under Shops and Establishment Act for Retail outlet situate at 7/4/16 &17, Ground Floor, Main Road, 5th Ward, Jalahalli, Jalahalli, Karnataka, India -584116 | Labour Inspector, Manvi, Government of Karnataka, Department of Labour | MNV/JAL/ S/0001/2016 | February 9, 2016 | December 31, 2020 |
| 118. | Certificate under Shops and Establishment Act for Retail outlet situate at 1334/3, 2395/3, Ground Floor, Main Road, Kampli, Karnataka-583132 | Labour Inspector - 2, Hospet, Government of Karnataka, Department of Labour | HPT2/KAM /S/0001/201 6 | January 27, 2016 | December 31, 2020 |
| 119. | Certificate under Shops and Establishment Act for Retail outlet situate at 35/42, Sri Sai Complex, Raichur Road, Raichur Road, Kushtagi, Kushtagi Mandal, Karnataka, India - 584121 | Labour Inspector, Kushtagi, Government of Karnataka, Department of Labour | KST/KUS/S /0002/2015 | July 6, 2015 | December 31, 2019 |
| 120. | Certificate under Shops and Establishment Act for Retail outlet situate at 9-678-2A, Srinivasa Complex, Kushtagi Road, B T Patil Nagar, Koppal Village, Koppal District, Karnataka-583231 | Labour Inspector, Koppal , Government of Karnataka, Department of Labour | KPL/KOP/S /0006/2015 | July 6, 2015 | December 31, 2019 |
| 121. | Certificate under Shops and Establishment Act for Retail outlet situate at D.No.8, ward no.13, Kampli Road, Near Bus Stand, Kurugodu, Bellary - 583116. | Labour Inspector, Bellary-2, Government Of Karnataka, Department of Labour | BL2/KUR/S /0002/2016 | September 8, 2016 | December 31, 2020 |
| 122. | Certificate under Shops and Establishment Act for Retail outlet situate at 4-4-17/A, Ground Floor, Main Road, Opp SBM Bank, Karatagi, Karatagi, Karnataka, India -583229 | Labour Inspector, Gangavati Circle, Government of Karnataka, Department of Labour | GNG/KAR/ S/0001/2015 | September 23, 2015 | December 31, 2019 |
| 123. | Certificate under Shops and Establishment Act for Retail outlet situate at 537/538/54, Ward no.3&4, Aravi Complex, , | Labour Inspector, Manvi, Government of Karnataka, Department of Labour | MNV/POT/ S/0001/2016 | September 8, 2016 | December 31, 2020 |

| Sr. No. | Premises | Issuing Authority | Reference / Registration / License No. | Date of Issue | Valid Upto |
|---------|---|---|---|---------------------|-------------------|
| | R.G.Road, Opp. SBI, Pothnal, Manvi, Karnataka, India - 584143. | | | | |
| 124. | Certificate under Shops and Establishment Act for Retail outlet situate at DOOR No. 291/188, Hulagi Road, Near Bus Stand, Shivapur, Karnataka, India - 583230 | Labour Inspector, Koppal, Government of Karnataka, Department of Labour | KPL/SHI/C E/0001/201 6 | January 27, 2016 | December 31, 2020 |
| 125. | Certificate under Shops and Establishment Act for Retail outlet situate at H.No. 1/1, Block No.08, Nandihalli Road, Siddapur , Gangavathi, Karnataka, India - 583282 | Labour Inspector, Gangavathi, Government of Karnataka, Department of Labour | GNG/SID/S /0001/2016 | September 8, 2016 | December 31, 2020 |
| 126. | Certificate under Shops and Establishment Act for Retail outlet situate at Sri Laxmi Venkateshwara Complex,Opp: Govt Hospital, Adhoni Road,Siruguppa, Karnataka, India - 583121 | Labour Inspector, Siruguppa, Government of Karnataka, Department of Labour | SRG/SIR/S/ 0034/2016 | September 8, 2016 | December 31, 2020 |
| 127. | Plot No. 5/50, Ramdev Complex, New 5 th Ward, Main Road, Mariyammahalli, Bellari-58322 | Office of the Labour Inspector, Hosapete Circle, Hosapete | HPT1/MAR /S/0004/201 9 | March 27, 2019 | December 31, 2023 |

^{*}The Government of Andhra Pradesh has issued a notification dated February 13, 2019 vide which it has granted exemption to all shops and establishments in the State of Andhra Pradesh from renewal of registration under section 4 of the Andhra Pradesh Shops and Establishments Act, 1988 with effect from date of publication of the aforesaid notification. Accordingly, our Company is not required to apply for renewal of registration for this license.

7. Environment Related Licenses

| Sr. No | Type of License/ Approval | Issuing Authority | Reference / Registration / License No. | Applicabl e Act / Regulatio n | Date of Issue | Valid upto |
|-----------|---|---|--|--|--------------------|-------------------|
| Bicco | avolu Unit | | | | | |
| 1. | Consent order operate a facility for collection, reception, storage, treatment, transport and disposals of hazardous wastes | Member Secretary, APPCB | APPCB/VSP/KKD/33 5/CFO/HO/ 2016 | Water Act, Air Act and Hazardous Wastes Rules | February 28, 2017 | December 31, 2021 |
| 2. | Consent and authorization order to operate the industrial plant to discharge the effluents. | Member Secretary, APPCB | APPCB/VSP/KKD/10 390/CFO/HO/2014- 2108 | Water Act, Air Act and Hazardous Wastes Rules | February 28, 2017 | December 31, 2021 |
| 3. | Certificate of membership for managing hazardous waste | Project Head, Coastal Waste Management Project | CWMP/EGD/KAL/41 1 | - | June 7, 2018 | June 6, 2019 |
| 4. | Licence to procure sulphur | District Revenue Officer & Addl. District Magistrate East Godavari District | Rev- CSECOAA(ren)/48/2 017-JA(C3)-CLO-EG | Arms Act and Rules | April 26, 2017 | March 5, 2020 |
| 5. | Licence to store petroleum in tanks | Petroleum and Explosives Safety | P/SC/AP/14/7599(P36 0332) | Petroleum Act, 1934 | August 12, 2016 | December 31, 2020 |

| Sr. No | Type of License/ Approval | Issuing Authority | Reference / Registration / License No. | Applicabl e Act / Regulatio n | Date of Issue | Valid upto |
|-----------|---|--|---|--|------------------------|-------------------|
| | | Organisation, Ministry of Commerce & Industry | | | | |
| 6. | Certificate for use of a boiler (Regn. No.AP-5019) | Andhra Pradesh Boiler Inspection Department | 41/2018-19 | Indian Boiler Act | May 2, 2018 | May 1, 2019 |
| 7. | Certificate for use of a boiler (Regn. No.AP/S-91) | Andhra Pradesh Boiler Inspection Department | 28/2018-19 | Indian Boiler Act | June 2, 2018 | June 1, 2019 |
| Balai | bhadrapuram Unit | | | | | |
| 8. | Consent and hazardous waste authorization order | Joint Chief Environmental Engineer, APPCB, zonal office, Vishakhapatnam | Consent order: 5663/APPCB/ZO- VSP/CFO/ 2017-61 | Water Act, Air Act and Hazardous Wastes Rules | April 6, 2017 | April 30, 2027 |
| Kopp | al Unit | | | | | |
| 9. | Combined consent order for discharge of effluents and emissions | KSPCB | AW-301405 | Water Act and Air Act | Septembe r 26, 2016 | June 30, 2021 |
| 10. | Combined consent order for discharge of effluents and emissions | KSPCB | AW-301406 | Water Act and Air Act | Septembe r 26, 2016 | June 30, 2021 |

8. Quality Certifications

| Sr. No | Type of License/Approval | Issuing Authority | Reference / Registration / License No. | Date of Issue | Valid upto |
|-----------|--|--|--|---------------------|-------------------|
| Bala | bhadrapuram, Biccavolu and Koppa | l Unit | | | |
| 1. | Certificate of registration for operating as Environmental Management System as per EMS 14001:2015 for manufacturing and supply of pesticides, fertilizers, chemicals APIs and animal nutrients | HYM International Certification Pvt Ltd | E9186414044 | July 31, 2018 | July 30, 2021 |
| 2. | Certificate of registration for operating as occupational health and safety management system as per OHSAS 18001:2007 for manufacturing and supply of pesticides, fertilizers, chemicals APIs and animal nutrients | HYM International Certification Pvt Ltd | OHSAS9186414029 | July 31, 2018 | July 30, 2021 |
| Bala | bhadrapuram and Biccavolu Unit | | | | |
| 3. | Certificate of registration for operating as Quality Management System as per ISO 9001:2015 for manufacturing and supply of pesticides, fertilizers, chemicals, bulk drugs and animal nutrients | HYM International Certification Pvt Ltd | Q91864141138 | October 22, 2018 | October 21, 2021 |
| Bicco | avolu Unit | | | | |
| 4. | Certification marks license as per IS 5470:2002 for the product Dicalcium Phosphate Animal Feed Grade | Bureau of Indian Standards | CM/L-0006950586 | August 1, 2018 | July 31, 2019 |
| 5. | Certification marks license as per IS 1664:2002 for the product | Bureau of Indian Standards | CM/L-0006983504 | December 1, 2018 | November 30, 2019 |

| Sr. | Type of License/Approval | Issuing | Reference / | Date of Issue | Valid upto |
|------|----------------------------------|-----------|------------------------|---------------|------------|
| No | | Authority | Registration / License | | |
| | | | No. | | |
| Bala | bhadrapuram, Biccavolu and Koppa | ıl Unit | | | |
| | Mineral Mixture supplementing | | | | |
| | cattle feed type I and II | | | | |

9. Licenses/Approvals applied for but yet not been approved / granted:

- 1. Application dated November 19, 2018 made by the Company to the Department of Factories and Boilers, Ballari for renewal of factory licence (MYKPL-69) for Unit situate at Koppal, Karnataka.
- 2. Application dated January 24, 2019 to the District Fire Officer, Kakinada for renewal of NOC bearing number C3/M/37/2015 for transportation of Suphur for Biccavolu plant.
- 3. Our Company has made applications to the respective authorities for renewal of the following Business related licenses:

| Sr. No. | Type of License/App roval | Issuing Authority | Reference /Registration/ License No. | Valid up to | Applica tion date | | | |
|------------|---------------------------------|-------------------------------------|---|-------------|-------------------------|--|--|--|
| Koppal | | | | | | | | |
| 1. | NOC for | Additional Deputy Commissioner | REV/06/PTM/C.No-16810/ | November | Novemb | | | |
| | transportation | and Additional District Magistrate, | 2014-15 | 20, 2018 | er 2, | | | |
| | of 7000 mts | Koppal | | | 2018 | | | |
| | of sulphur | | | | | | | |
| 2. | NOC for | Office of the Chief Fire Officer, | No.17:CFO/NOC/HSD/2019 | January 24, | March | | | |
| | storage of | Karnataka Fire and Emergency | | 2020 | 19, 2019 | | | |
| | 40KL furnace | Services Kalaburagi Zone, | | | | | | |
| | oil tank | Kalaguragi | | | | | | |

4. Our Company has made applications to the respective agriculture department for renewal of license to sell stock or exhibit for the sale of distribution of insecticides in Koppal, Karnataka, whose details are provided hereunder:

| Sr. No. | Premises | Issuing Authority | | Reference /Registration/ License No. | Valid up to | | Applica tion date |
|------------|--|--------------------------------|----------|---|-------------------|-----|-------------------------|
| 1. | Door no. 5/935, Opp APMC 1 st gate, Rona Road, Gajendragada, Gadag Dist, Karnataka - 582114 | District Agriculture Off | icer | JDAG/INL/RON/R- 1/61/2017-18 | January 3 2019 | 31, | January 30, 2019 |
| 2. | Door no.7/4/16&17, Ward No. 5, Jalahalli - 584116 | District Agriculture Koppal | Officer, | 230-D-229:2016-17 | January 3 2019 | 31, | January 30, 2019 |
| 3. | Door no.1334/3, Ass No. 2395/3 (Third Shutter), Kampli, Hospet Tq, Bellary Dist, Karnataka - 583132 | District Agriculture Koppal | Officer, | HOS:245 | January 3 2019 | 31, | February 6, 2019 |
| 4. | Door no. 8, Ward No. 13, Near New Bus Stand, Kampli Road, Kurugodu, Bellary district, Karntaka - 583116 | District Agriculture Koppal | Officer, | Tech/INS/ACT-BEL-1378 | January 3 2019 | 31, | January 24, 2019 |

| Sr. No. | Premises | Issuing Authority | Reference /Registration/ License No. | Valid up to | Applica tion date |
|------------|---|---|---|--------------------|-------------------------|
| 5. | Sri Lakshmi Venkateswara Complex, Opp Govt Hospital, Adoni Road, Siruguppa-583 | District Agriculture Officer, Koppal | Tech/INS/ACT-SIR-505 | December -31, 2018 | January 24, 2019 |

5. Our Company has made applications to the respective agriculture department for renewal of license to sell stock or exhibit for the sale of distribution of insecticides in West Godavari district, Eluru, whose details are provided hereunder:

| Sr. No. | Premises | Issuing Authority | Reference /Registration/ License No. | Valid up to | Applicati on date |
|------------|---|--|---|------------------|----------------------|
| 1. | Door no. 10-1- 60, Tadepalligude m, West Godavari District | Joint Director of Agriculture West Godavari District, Eluru | C2/564/2015-16 | January 31, 2019 | January 28, 2019 |
| 2. | Door no. 26- 210/1, Penugonda, West Godavari District | Joint Director of Agriculture West Godavari District, Eluru | C1/481/2015-16 | January 31, 2019 | January 28, 2019 |
| 3. | Door no. 3- 131, main road, Nallajerla, West Godavari District | Joint Director of Agriculture West Godavari District, Eluru | C2/563/2015-16 | January 31, 2019 | January 28, 2019 |

6. Our Company has made applications to the respective agriculture department for renewal of license to sell stock or exhibit for the sale of distribution of insecticides in Krishna District, Eluru whose details are provided hereunder:

| Sr. No. | Premises | Issuing Authority | Reference /Registration/ License No. | Valid up to | Application date |
|------------|---|--|--|----------------------|-------------------|
| 1. | Door no. 12/233, Gudivada, Krishna District | Joint Director of Agriculture Krishna District, Machilipatnam | PP II/52/15-16 | January 31, 2019 | December 26, 2018 |
| 2. | Door no. 1- 85/4, Khambhampa du, Krishna District | Joint Director of Agriculture Krishna District, Machilipatnam | PP II/42/15-16 | December 31, 2018 | December 26, 2018 |
| 3. | Door no. 25/497, fort road, Machilipatna m, Krishna District | Joint Director of Agriculture Krishna District, Machilipatnam | PL NO. 76/15-16 | December 31, 2018 | December 26, 2018 |
| 4. | Door no. 4- 41B, Mylavaram, Krishna District | Joint Director of Agriculture Krishna District, Machilipatnam | PL. NO. 92/15-16 | December 31, 2018 | December 26, 2018 |

| Sr. No. | Premises | Issuing Authority | Reference /Registration/ License No. | Valid up to | Application date |
|------------|---|--|--|----------------------|----------------------|
| 5. | Door no. 17- 15, Nandigama, Krishna District | Joint Director of Agriculture Krishna District, Machilipatnam | PL NO. 87/15-16 | December 31,2018 | December 26, 2018 |
| 6. | Door no. 11- 28, 29-1, Nuzvid, Krishna District | Joint Director of Agriculture Krishna District, Machilipatnam | PL.NO.PP.II/49/15-16 | December 31,2018 | December 26, 2018 |
| 7. | Door no. 22/112, 17/134, Pamarru, Krishna District | Joint Director of Agriculture Krishna District, Machilipatnam | PL. NO. PP II/39/15- 16 | December 31,2018 | December 26, 2018 |
| 8. | Door no. 7/104-2, Pedana, Krishna District | Joint Director of Agriculture Krishna District, Machilipatnam | PL NO.89/15-16 | December 31,2018 | December 26, 2018 |
| 9. | Door no. 15/9, Tiruvuru, Krishna District | Joint Director of Agriculture Krishna District, Machilipatnam | PP II/40//15-16 | December 31,2018 | December 26, 2018 |
| 10. | Door no. 8- 168/2, Vissannapeta, Krishna District | Joint Director of Agriculture Krishna District, Machilipatnam | PL. NO. PP II/45/15- 16 | December 31,2018 | December 26, 2018 |
| 11. | Door no. 10- 257, 10-258, Vatsavai, Krishna District | Joint Director of Agriculture Krishna District, Machilipatnam | PL. NO. 84/15-16 | December 31, 2018 | December 26, 2018 |
| 12. | Door no. 5- 188, Gudlavalleru, Krishna District | Joint Director of Agriculture Krishna District, Machilipatnam | PL. NO.II/ 44/15-16 | December 31, 2018 | December 26, 2018 |
| 13. | Door no. 9- 125, Jaggayyapeta, Krishna District | Joint Director of Agriculture Krishna District, Machilipatnam | PL. NO. 85/15-16 | December 31,2018 | December 26, 2018 |
| 14. | Door no. 7- 100/2, Kuchipudi, Krishna District | Joint Director of Agriculture Krishna District, Machilipatnam | PL.NO.88/15-16 | December 31,2018 | December 26, 2018 |
| 15. | Door no. 2- 22Q,Chakkapa lli, Krishna District | Joint Director of Agriculture Krishna District, Machilipatnam | PL.NO.PPII/18-16-17 | December 31, 2018 | December 26, 2018 |
| 16. | Door no.7- 32/1,Challapal li, Krishna District | Joint Director of Agriculture Krishna District, Machilipatnam | 25-16-17 | December 31,2018 | December 26, 2018 |
| 17. | Door no.2- 71/A,G. Konduru, Krishna District | Joint Director of Agriculture Krishna District, Machilipatnam | 44-16-17 | December 31,2018 | December 26, 2018 |

| Sr. No. | Premises | Issuing Authority | Reference /Registration/ License No. | Valid up to | Application date |
|------------|---|--|--|------------------|----------------------|
| 18. | Door no.3-156 & 3- 157,Mopidevi, Krishna District | Joint Director of Agriculture Krishna District, Machilipatnam | 45/16-17 | December 31,2018 | December 26, 2018 |
| 19. | Door no.1- 299A,Pedako mira, Krishna District | Joint Director of Agriculture Krishna District, Machilipatnam | PL.NO.PPII/16/16-17 | December 31,2018 | December 26, 2018 |
| 20. | Door no.2- 53D,2-26B & 2- 26,Sriharipura m, Krishna District | Joint Director of Agriculture Krishna District, Machilipatnam | PL.NO.PPII/04/16-17 | December 31,2018 | December 26, 2018 |
| 21. | Door no.8- 308,Vuyyuru, Krishna District | Joint Director of Agriculture Krishna District, Machilipatnam | PL.NO.PPII/03/16-17 | December 31,2018 | December 26, 2018 |

7. Our Company has made applications to the respective agriculture department for renewal of license to carry on the business of a dealer in seeds in Eluru district, whose details are provided hereunder:

| Sr. No. | Premises | Reference/ Registration/ License No. | Valid upto | Application date |
|------------|----------------------------------|--------------------------------------|------------------|------------------|
| 1. | Door No. 18-7-7/1 and 18-1-5/A, | | August 20, 2018 | July 23, |
| | Kovvali Vari Veedi, Tanuku, West | /4762 | | 2018 |
| | Godavari | | | |
| 2. | Door No. 12-69, Dharmajigudem, | WGD/07/JDA/SD/2015/ | September 19, | September |
| | Lingapalem, Chintalapudi, West | 5060 | 2018 | 18, 2018 |
| | Godavari | | | |
| 3. | Door no.7-88/A, Main Road, | WGD/28/JDA/SD/2016/ | February 4, 2019 | February 4, |
| | Duvva, Tanuku, West Godavari | 6400 | | 2019 |

8. Our Company has made applications to the respective agriculture department for renewal of license to carry on the business of a dealer in seeds in Krishna district, whose details are provided hereunder:

| Sr. No. | Premises | Reference/ Registration/ License No. | Valid upto | Application date |
|------------|--------------------------|--------------------------------------|------------------|------------------|
| 1. | Door No. 22-112, Pamarru | KRI/39/JDA/SD/2015/ 5535 | October 26, 2018 | October 27, |
| | | | | 2018 |

9. Our Company has made applications to the respective agriculture department for renewal of license to carry on the business of a dealer in seeds in Koppal, whose details are provided hereunder:

| Sr. No. | Premises | Reference/ Registration/ License No. | Valid upto | | Applica date | tion |
|------------|---------------------------|--------------------------------------|------------|-----|-----------------|------|
| 1. | Door no.537/538/54,Potnal | 315-M-281/2016-17 | December | 31, | June | 18, |
| | | | 2018 | | 2018 | |

10. Our Company has made applications to the respective agriculture department for renewal of license to carry on the business of selling fertilizers as retail dealer under Fertilizer (Control) Order, 1985:

| Sr. | Premises | Issuing Authority | Reference/ Registration/ License | No. | Valid | Application |
|-----|-------------------|-----------------------|----------------------------------|----------------|-------------|-------------|
| No. | | | | | upto | date |
| We | st Godavari | | | | | |
| 1. | Door no. 13- 98 & | Assistant director of | WGD/41/ADA/FR/2016/19059 | March 23, 2019 | 9 March 12, | 2019 |
| | 99, Achanta, | Agriculture (R) | | | | |
| | Palakollu | Palakollu, WGDt. | | | | |
| 2. | Door no. 19-1-8, | Assistant director of | WGD/43/ADA/FR/2016/19060 | March 23, 2019 | 9 March 12, | 2019 |
| | Main Road, | Agriculture (R), | | | | |

| Sr. No. | Premises | Issuing Authority | Reference/ Registration/ License No. | Valid upto | Application date |
|------------|---|--|--------------------------------------|----------------------|----------------------|
| | Palakollu | Palakol, WGDt. | | | |
| Kris | hna | | | | |
| 1. | Door no. 22-112, Main Road, Pamarru | Assistant director of agriculture, Pamarru | KRI/39/ADA/FR/2015/18451 | November 27, 2018 | November 22, 2018 |
| 2. | Door no.8- 308,Main Road, Vuyyuru | Assistant director of agriculture, Gannavaram | KRI/28/ADA/FR/2016/19053 | March 21, 2019 | March 15, 2019 |
| | nataka | | TDV 450 | | |
| 1. | Door no.1334/3,2395/3, Kampli | Assistant Director of Agriculture | FRL-279 | August 21, 2018 | November 19, 2018 |
| 2. | Door no.537/538/54, Potnal | Assistant Director of Agriculture, Manvi | REN/ADA/TECH/FER/218/2016-17 | December 31, 2018 | January 14, 2019 |
| 3. | Door no.291/188, Shivapur, Koppal | Assistant Director of Agriculture | 08/2015-16 | December 3, 2018 | February 14, 2019 |
| 4. | Door no.7- 4/16&17, Jalahalli | Assistant Director of Agriculture | 293/2015-16 | December 31, 2018 | January 30, 2019 |

11. Our Company has made application to the respective Labour department for renewal of license acquired for depot under shops and establishment act, whose details are given hereunder:

| Sr. No. | Premises | Reference/ Registration/ License No. | Valid upto | Application date |
|------------|---|--------------------------------------|----------------|------------------|
| 1. | Certificate under Shops and Establishment Act for godown no-16, Guru Gobind Singh Marg, RK Warehouse, Alamgir, Ludhiana, Ludhiana East - 141116 | LUD08/201811/006 | March 31, 2019 | April 2, 2019 |

10. Licenses / Approvals which are required but not yet applied for:

NIL

11. Approvals in relation to our Subsidiary

A. Approvals obtained by our Subsidiary

Our Subsidiary is required to register under various tax laws and state specific tax laws such as the Income Tax Act, 1961, GST Act and professional tax. We have obtained the necessary licenses and approvals from the appropriate regulatory and governing authorities in relation to such tax laws. Further, in order to conduct our operations in India, we require various approvals and/ or licenses under various laws, rules and regulations. These approvals and/ or licenses include registration under the EPF Act, the Contract Labour Act, Air (Prevention and Control of Pollution) Act, 1981, Water (Prevention and Control of Pollution) Act, 1974 and other environmental clearances. Our Subsidiary are also required to register our offices under the state specific shops and establishment legislations. Our Subsidiary has obtained the necessary permits, licenses and approvals from the appropriate regulatory and governing authorities required in order to conduct our business operations in India.

B. Incorporation Details

1. Certificate of incorporation dated February 25, 2009 (U01119AP2009PTC062869) issued by RoC upon incorporation as "SAI SWARUPA SEEDS PRIVATE LIMITED";

C. Regulatory Approvals

- 1. Permanent Account Number (PAN) AANC95763J issued by Income Tax Department;
- 2. Tax Deduction and Collection Account Number (TAN) HYDS27337C issued by Income Tax Department;
- 3. Form 1 A TG Profession Tax Payer Registration Certificate (36276360672) issued by Commercial Taxes Department, Hyderabad on September 02, 2015;
- 4. Employee provident fund registration certificate bearing number NZ/WGL/0066496/000/0-1 dated December 18, 2013issued by Assistant Provident Fund Commissioner, S.R.O. Bellary under the provisions of Employees' Provident Fund and Miscellaneous Provisions Act, 1952.
- 5. Registration certificate of goods and services tax (Telangana) bearing number36AANCS5763J3ZN issued by the Government of India on November 10, 2017 valid until cancelled.
- 6. Registration certificate of goods and services tax (Madhya Pradesh) bearing number 23AANCS5763J1ZW issued by the Government of India on September 27, 2017.
- 7. Registration certificate of goods and services tax (Bihar) bearing number10AANCS5763J1Z3 issued by the Government of India on October 5, 2017.
- 8. Registration certificate of goods and services tax (Karnataka) bearing number29AANCS5763J1ZK issued by the Government of India on September 29, 2017.
- 9. Registration certificate of goods and services tax (Andhra Pradesh) bearing number37AANCS5763J1ZN issued by the Government of India on September 28, 2017.
- 10. Registration certificate of goods and services tax (Rajasthan) bearing number 08AANCS5763J1ZO issued by the Government of India on September 28, 2017.
- 11. Registration certificate of goods and services tax (Maharashtra) bearing number 27AANCS5763J1ZO issued by the Government of India on September 28, 2017.
- 12. Registration certificate of goods and services tax (Kerala) bearing number 32AANCS5763J1ZX issued by the Government of India on September 29, 2017.
- 13. Registration certificate of goods and services tax (Tamil Nadu) bearing number 33AANCS5763J1ZV issued by the Government of India on September 29, 2017.
- 14. Registration certificate of goods and services tax (Odisha) (21AANCS5763J2ZZ) issued by the Government of India on January 22, 2018.

D. Business Approvals

We are required to obtain consents, licenses, registrations, permissions and approvals for carrying out our present business activities which include, approvals for operating as a cultivator and breeder of all kinds of seedswhich require registrations under Factories Act, 1948, Fertilizer (Control) Order, 1985, Seeds (Control) Order, 1983, Legal Metrology Act, 2009, Petroleum Act and Rules, Food Safety and Standards Act, 2006, Contract Labour (Regulation and Abolition) Act, 1970. The requirement for such approvals may vary based on factors such as the legal requirement in the state in which the business of the Company is being undertaken.

We have obtained necessary consents, licenses, registrations, permissions and approvals from the governmental and other statutory and regulatory authorities that are required for carrying on our present business activities. In the event, that any of the approvals and licenses that are required for our business operations expire in the ordinary course of business, we apply for their renewal from time to time.

Some of the material approvals obtained by our Subsidiary to carry on its business are as under -

1. License to Work a Factory bearing registration number 26234 issued by the Inspector of Factories, Warangal, in November 2009.

- Renewal Certificate of Seed Processing Unit located in Ananthasagar, Warangal bearing number 1034
 (P), issued by Andhra Pradesh State Seed Certification Agency on January 01, 2018 until December 31,
 2020
- 3. Renewal of the Centralized Seed License as per the clause 5(1) of the Seed control order 1983 bearing no. WGL/10/ADDL.DA/CSL/2014/813 issued by Department of Agriculture, Govt. of Telangana on January 08, 2010 until January 07, 2022.
- Acknowledgement part I for the memorandum filed for manufacturing seed processing of 15,000 ton bearing number 280091200364 part I, issued by General Manager, DIC Warangal, on April 2, 2009 until cancelled or surrendered.
- 5. Acknowledgement part II for the memorandum filed for manufacturing seed processing of 15,000 ton bearing number 280091200106 part II, issued by General Manager, DIC Warangal, on January 8, 2010 until cancelled or surrendered.
- 6. Certificate for verification of machines with model no. IND/09/08/282 WEITRAN, bearing number 0480365, issued by the Legal Metrology Officer, Warangal (Urban) District on April 19, 2018 until April 18, 2019 under the Legal Metrology Act, 2009.
- Certificate for verification of machine ETL DS215 bearing serial number G21510266358, DS415 bearing serial numbers G41509229959, G41509245600, G1509245817 and ALTA bearing serial number 059032 issued by Legal Metrology Officer, Warangal (Urban) District on April 19, 2018 until April 18, 2019 under the Legal Metrology Act, 2009.
- 8. Certificate for verification of machine make Sonic bearing number 13527. 13528, 13529, 13539, 0712517 and ETL bearing number 059021 issued by Legal Metrology Officer, Warangal (Urban) District on April 19, 2018 until April 18, 2019 under the Legal Metrology Act, 2009.
- 9. Certificate for verification of machine make Unitech bearing number 1201105 and Sonic bearing serial number 14271, 14270, 0303201, 090991, 0712514 issued by Legal Metrology Officer, Warangal (Urban) District on April 19, 2018 until April 18, 2019 under the Legal Metrology Act, 2009.
- Letter approving the deration of CMD from 167 KVA to 100 KVA at door no. 3-140/K, Ananthasagar (V), Hasanparthy, Warangal bearing no. SE/OP/WGL/DE(T)/ADE(C)/AE/(C)/F.No.HT/D.No.1280/17 dated August 30, 2017, with effect from September 21, 2017, issued by the Northern Power Distribution Company of Telangana Limited.
- 11. License to carry for sale, processing, packaging and storage of seeds under Seeds (Control) Order, 1983 for the following:

| Sr. No. | Premises | Issuing Authority | Reference / Registration / License No. | Applicable Act / Regulation | Date of Issue | Valid Upto |
|------------|---|--|--|--------------------------------------|----------------------|--------------------|
| 1. | Dr.No:IV/534B, Koippally, Buildings, Kurichy, Grama Panchayat, Kurichy P.O. Kottayam District, Kerala | Principal Agricultural Officer, Government of Kerala | TA(2)2125/2017PAO 1 | The Seed (Control)Orde r, 1983 | March, 27, 2017 | March 26, 2020 |
| 2. | 288/1&288/2, Meyyanur Limited, Vidyamandir School Backside, Salem – 636004 | Directorate of Agriculture- Government of Tamilnadu | 3160/SLM/2013 | The Seed (Control) Order, 1983 | Septembe r 23, 2016 | September 22, 2019 |
| 4. | 3 – 140/K, Main Road, Ananthasagar, Hasnparthi, Warangal | Directorate of Agriculture- Government of | WGL/10/ADDL.DA/CSL/20 14/813 | The Seed (Control) Order, 1983 | February 14, 2019 | January 7, 2022 |

| Sr. No. | Premises | Issuing Authority | Reference / Registration / License No. | Applicable Act / Regulation | Date of Issue | Valid Upto |
|------------|---|--|--|--------------------------------------|---------------------|---------------------|
| | | Telangana | | | | |
| 5. | Flat No-57, Phase-1, Industrial Estate Cuttuck, Odisha | Joint Director of Agriculture, Orissa | OD/2016- 17/00025/DA&FP(O) | The Seed (Control) Order, 1983 | May 9, 2017 | May 8, 2020 |
| 6. | 315, Prem Trade Center Siyaganj, Maharani Road, Indore (M.P.) | Deputy Director of Agriculture Indore, M.P. | 1305 | The Seed (Control) Order, 1983 | January 03, 2014 | January 02, 2020 |
| 7. | C/o Sri Vinayaka Trading, Tulsyan Dal Mill, Ratu Road, Ranchi, Jharkhand | Director of Agriculture, Jharkhand | DA/S-13 | The Seed (Control) Order, 1983 | June 01, 2017 | May 31, 2020 |
| 8. | Godown No-A1, Transport nagar, Hanumangarh Road, Sriganganagar, Rajasthan-335001. | Additional Director Agriculture | 2016-17/17223-17268 | The Seed (Control) Order, 1983 | January 31, 2017 | January 30, 2020 |
| 9. | D.No 146-R New Grain market, Salem Tabri, Jalandhar By pass, Ludhiana | Directorate of Agriculture, Punjab | 1001 | The Seed (Control) Order, 1983 | June 20, 2017 | May 20, 2020 |
| 10. | D No. 3-128/6, Main Road, Biccavolu, Anaparthi, East Godavari | Joint Director of Agriculture, East Godavari | EGD/34/JDA/SD/2016/1174 2 | The Seed (Control) Order, 1983 | December 05, 2016 | December 04, 2019 |

Some of the environment related approvals obtained by our Company to carry on its business are as under –

- i. Acknowledgement and Consent issued confirming the Company not covered under Schedule No. IV & II of the Rule No. 32-A of the Water Rule 1994 & Rule No. 29-A of Air-Rule 1994 vide Lr. No. B/626/2009 issued by Department of Industries, Govt. of Andhra Pradesh on April 07, 2009.
- ii. NOC for permission to set up factory bearing registration number 1021/A1/2010 issued by the District Fire Officer, Warangal, State Disaster Response and Fire Services Department on June 9, 2010.
- iii. Permission to use ground water to the extent of 1500 kilo litres of water per day for industrial purposes vide memo no. Hg-II/6173/2012 dated October 25, 2012 issued by the Ground Water Department of the Government of Andhra Pradesh, based on the inspection report issued by Laxmi Consultancy Services, Consulting Geologists of Groundwater dated August 12, 2009.

12. Approvals which have expired and for which renewal applications have been made by our Company and our Subsidiary

- A. Application vide Ref License No: MYKPL 69 for Renewal of Factories & Boilers License made on November 19, 2018.
- B. Application for Renewal of recognition of M/s. Sri Sai Swarupa Seeds Private Limited in-house R&D Unit(s) bearing number TU/IV-RD/3713 made on March 27, 2019.
- C. Application for renewal of registration certificate of M/s. Sai Swarupa Seeds Private Limited for the purpose of availing customs duty exemption and Central Excise Duty Exemption bearing number TU/IV-RD/3713/2016 made on March 27, 2019.

13. Approvals required for which no application has been made by our Company and Subsidiary

A. Certificate of enrolment under the AP Professional Tax Act and Karnataka Professional Tax Act.

B. Electricity sanctions, pollution control department approvals, as required for setting up of (i) crop nutrient product manufacturing facility of NPK mixtures in the state of Tamil Nadu (ii) Modernization of our existing pesticides manufacturing facility at unit 1, Biccavolu, East Godavari, Andhra Pradesh and (iii) expansion of DCP,SSP, NPK manufacturing capacity at our existing plant at Koppal Karnataka.

14. Approvals in relation to intellectual property of our Company and Subsidiary

a) Our Company has made 79 applications for the registration of the trademarks of which, 1 trademark has been objected, 4 trademarks have been opposed, 72 trademarks have been registered and the following are pending applications with the Trademarks registry:

Applications:

| Sr. No. | Description | Application No. | Class | Date of Application |
|---------|-------------|-----------------|-------|---------------------|
| 1. | HUMID | 3012354 | 5 | July 20, 2015 |
| 2. | STUMP | 3012409 | 5 | July 20, 2015 |

Objected:

| Sr. No. | Description | Application No. | Class | Date of Application |
|---------|----------------|-----------------|-------|---------------------|
| 1. | WEEDKILL SUPER | 3012411 | 5 | July 20, 2015 |

Opposed:

| Sr. No. | Description | Application No. | Class | Date of Application |
|---------|--------------|-----------------|-------|---------------------|
| 1. | MALIK | 3012343 | 5 | July 20, 2015 |
| 2. | MEGAFURAN 3G | 3012450 | 5 | July 20, 2015 |
| 3. | MEGASTIN | 3012460 | 5 | July 20, 2015 |
| 4. | TRIZEB | 3017668 | 5 | July 20, 2015 |

Registered:

| Sr. No. | Description | Application No. | Class |
|---------|--|-----------------|-------|
| 1. | AJAY 14-35-14 | 3012448 | 1 |
| 2. | AJAY 20-20-0 | 3012445 | 1 |
| 3. | BIGPON | 3012355 | 1 |
| 4. | COUNT Difenoconazole 25% E.C. SYSTEMIC FUNGICIDE | 3012420 | 5 |
| 5. | CROPVIT | 3012366 | 5 |
| 6. | DILUBOR | 3012419 | 1 |
| 7. | Growgreen | 3012353 | 5 |
| 8. | Jivan | 3012415 | 1 |
| 9. | KOSMITE | 3012344 | 5 |
| 10. | Mefol | 3012454 | 5 |
| 11. | MEGAMIX | 3012456 | 1 |
| 12. | MEGACHLOR BUTACHLOR 50% EC | 3012394 | 5 |
| 13. | Metamil MZ 72WP | 3012384 | 5 |
| 14. | MOTOX- 10G | 3012458 | 5 |
| 15. | MR.GREEN | 3012380 | 5 |
| 16. | Mr.Green | 3012382 | 5 |
| 17. | Mr Bon INSECTICIDE | 3012393 | 5 |
| 18. | Offender | 3012378 | 5 |
| 19. | Prety Fit | 3012375 | 5 |
| 20. | QUARIDE | 3012369 | 5 |
| 21. | RUDE | 3012364 | 5 |
| 22. | SHETHAF VALIDAMYCIN 3% L | 3012391 | 5 |
| 23. | Sticky Universal Spreader-sticker Activator | 3012400 | 1 |
| 24. | SuperClaim Emamectin Benzoate 5% SG | 3012405 | 5 |
| 25. | TOP 4G | 3012402 | 5 |
| 26. | TOP SP INSECTICIDE | 3012401 | 5 |
| 27. | Two in One | 3012413 | 5 |
| 28. | ABHAYA CAL MIX | 3017661 | 31 |
| 29. | Cyperfan (WITH DEVICE) | 3017665 | 5 |
| 30. | Megamag | 3017675 | 1 |
| 31. | SAVE | 3017677 | 5 |

| 32. | Admit | 3012358 | 5 |
|---------|--|-----------------|-------|
| 33. | AJAY 17-17-17 | 3012447 | 1 |
| 34. | AJAY 19-19-19 | 3012446 | 1 |
| 35. | AJAY 22-0-11 | 3012444 | 1 |
| 36. | AKRAMAN | 3012361 | 5 |
| 37. | Avian | 3012356 | 5 |
| 38. | Cocxy | 3012359 | 5 |
| 39. | FAST | 3012352 | 5 |
| 40. | FLORISE | 3012349 | 5 |
| 41. | ISOLONE | 3012348 | 5 |
| 42. | JODI 505 | 3012346 | 5 |
| 43. | MEga Min Technical | 3012453 | 1 |
| 44. | MALIK-DP | 3012365 | 5 |
| 45. | BLASTER TRICYCLAZOLE 75% W.P. | 3012396 | 5 |
| 46. | MEGA MIX F1 | 3012463 | 1 |
| 47. | MEGA MIX F6 | 3012462 | 1 |
| 48. | MEGA NEEM 0.15% | 3012461 | 5 |
| 49. | Megasulf | 3012449 | 5 |
| 50. | 'MELUX-GR QUINALPHOS 5% Gr | 3012385 | 5 |
| 51. | FLOWERS MORE FERTILIZERS | 3012383 | 1 |
| 52. | Mr Bon Plus | 3012381 | 5 |
| 53. | MU-ON | 3012379 | 5 |
| 54. | PROCOL PROPINEB 70% WP | 3012374 | 5 |
| 55. | Progent S.C | 3012372 | 5 |
| 56. | PROGENT | 3012373 | 5 |
| 57. | Shourya INSECTICIDE | 3012389 | 5 |
| 58. | THIOPHANATE METHYL 70% WP SIGMA | 3012388 | 5 |
| 59. | SONA | 3012387 | 5 |
| 60. | Sona PLUS | 3012397 | 5 |
| 61. | SUCKER Metribuzin 70% WP | 3012410 | 5 |
| 62. | METALAXYL 35% W.S. | 3012403 | 5 |
| 63. | Thiamex Thiamethoxam 25% WG | 3012404 | 5 |
| Sr. No. | Description | Application No. | Class |
| 64. | ABHAYA Chelated Feed Mix (DEVICE OF COW) | 3017662 | 31 |
| 65. | Armor | 3017664 | 5 |
| 66. | Laurel | 3017669 | 5 |
| 67. | Jivan N.P.K 00:52:34 | 3017670 | 1 |
| 68. | Jivan N.P.K 20:20:20 | 3017672 | 1 |
| 69. | Jivan N.P.K 19:19:19 | 3017671 | 1 |
| 70. | Mega M-45 | 3017673 | 5 |
| 71. | MEGA NEEM | 3017674 | 5 |
| 72. | PRESTIGE | 3012376 | 5 |
| | | | |

b) Our Subsidiary has made 14 applications for registration of trademarks of which, 1 trademark has been objected, 1 trademark has been opposed, and 12 trademarks have been registered:

Objected:

| Sr. No. | Description | Application No. | Class | Date of Application |
|---------|--------------------------|-----------------|-------|---------------------|
| 1. | APURVA RES-PADDY SAMPADA | 3065048 | 31 | September 28, 2015 |

Opposed:

| Sr. No. | Description | Application No. | Class | Date of Application |
|---------|-------------|-----------------|-------|---------------------|
| 1. | ASMH 777 | 3065053 | 31 | September 28, 2015 |

Registered:

| Sr. No. | Description | Application No. | Class |
|---------|----------------------------|-----------------|-------|
| 1. | APURVA SIRI (WITH DEVICE) | 3065049 | 31 |
| 2. | APURVA KAVYA | 3065052 | 31 |
| 3. | APURVA TEJA (WITH DEVICE) | 3065056 | 31 |
| 4. | APURVA SEEDS (WITH DEVICE) | 3065044 | 31 |

| 5. | APURVA SEEDS (WITH DEVICE) | 3065045 | 35 | |
|-----|----------------------------|---------|----|--|
| 6. | APURVA SEEDS | 3065046 | 35 | |
| 7. | APURVA SEEDS | 3065047 | 31 | |
| 8. | APURVA Pruthvi-2 | 3065050 | 31 | |
| 9. | APURVA SEEDS Nag-45 | 3065051 | 31 | |
| 10. | APU 2222 | 3065054 | 31 | |
| 11. | APURVA SAMPADA | 3501606 | 29 | |
| 12. | Soumya-96 APURVE SEEDS | 3065055 | 31 | |

Our Company and Subsidiary has obtained necessary consents, licenses, registrations, permissions and approvals from the government and other statutory and regulatory authorities that are required for carrying on our present business activities. In the event, that any of the approvals and licenses that are required for our business operations expire in the ordinary course of business, we apply for their renewal from time to time

OTHER REGULATORY AND STATUTORY DISCLOSURES

Authority for the Issue

The Issue of Equity Shares has been authorised by a resolution of our Board of Directors at its meeting held on November 10, 2017 and by a special resolution of the Shareholders at their meeting held on January 20, 2018 under Section 62 (1)(c) of the Companies Act.

Each of the Selling Shareholders have confirmed, severally, that the Equity Shares proposed to be offered and sold by themin the Offer for Sale are eligible to be offered for sale under Regulation 26(6) of the SEBI ICDR Regulations and are free from any lien, charge, encumbrance or contractual transfer restrictions. The Selling Shareholders have also confirmed that they are the legal and beneficial owners of the Equity Shares being offered under the Offer for Sale. Each Selling Shareholder has severally and not jointly confirmed on its own behalf and not on behalf of any other Selling Shareholder that it has not been prohibited from dealing in securities market.

The Selling Shareholders have consented to transfer their respective portion of the Offered Shares to the Share Escrow Account, pursuant to the Offer for Sale as set out below:

| Sr. No. | Name of Selling Shareholder | Authorisation letter dated | Number of shares held as on the date of this Red Herring Prospectus | Number of shares tendered for OFS |
|------------|-----------------------------------|-------------------------------|---|---|
| 1 | Vanaja Tetala | January 18, 2018 | 1,929,060 | Upto 1,234,500 |
| 2 | Naveen Reddy Tetala | January 18, 2018 | 1,849,200 | Upto 1,183,500 |
| 3 | Venkata Dhana Reddy Karri | January 18, 2018 | 1,191,660 | Upto 763,000 |
| 4 | Venkata Dhanasekhar Reddy Karri | January 18, 2018 | 1,191,660 | Upto 763,000 |
| 5 | Mahalakshmi Kovvuri | January 18, 2018 | 901,380 | Upto 577,000 |
| 6 | Sridevi Kovvuri | January 18, 2018 | 992,520 | Upto 635,000 |
| 7 | Basivi Reddy Gudimetla | January 18, 2018 | 1,802,760 | Upto 1,154,000 |
| 8 | Vijaya Bhaskara Reddy Gudimetla | January 18, 2018 | 1,769,430 | Upto 1,132,500 |
| 9 | Sudhakar Reddy Karri | January 18, 2018 | 1,101,660 | Upto 705,000 |
| 10 | Adi Reddy Karri | January 18, 2018 | 1,101,660 | Upto 705,000 |
| 11 | Bhaskara Raghu Rama Reddy Kovvuri | January 18, 2018 | 1,010,520 | Upto 647,000 |
| 12 | Venkata Lakshmi Sathi | January 18, 2018 | 667,680 | Upto 427,500 |
| 13 | Rama Reddy Sathi | January 18, 2018 | 567,540 | Upto 363,500 |
| 14 | Vijaya Reddy Kovvuri | January 18, 2018 | 2,670,720 | Upto 1,709,500 |
| | To | · | Upto 12,000,000 | |

The Selling Shareholders have, severally and not jointly, specifically confirmed that the Equity Shares, proposed to be offered and sold by each of the Selling Shareholders in the Offer for Sale have been held by such Selling Shareholders for a period of at least one year prior to the filing of the Draft Red Herring Prospectus, and that Equity Shares proposed to be offered and sold by it are free from any lien, charge, encumbrance or contractual transfer restrictions. Each of the Selling Shareholder has also confirmed that it is the legal and beneficial owners of the Equity Shares being offered under the Offer for Sale.

In-principle Listing Approvals

Our Company has received in-principle approvals from BSE and NSE for listing of the Equity Shares pursuant to letters dated April 25, 2018 and May 4, 2018, respectively.

Prohibition by SEBI and other Government Authorities

Our Company, our Promoters, our Directors, the members of the Promoter Group, the Group Entities, Subsidiary, the persons in control of our Company and the Selling Shareholders have not been debarred from accessing or operating in capital markets or restrained from buying or selling or dealing in securities under any order or direction passed by SEBI or any other regulatory or government authority.

The companies, with which our Promoters, Directors or persons in control of our Company are or were associated as promoter, directors or persons in control have not been debarred from accessing capital markets under any order or direction passed by SEBI or any other regulatory or government authority.

None of our Directors or the entities that our Directors are associated with are engaged in securities market related business and are registered with SEBI.

Prohibition by RBI

Our Company, Selling Shareholders, Subsidiary, Directors, CFO, Promoters and the relatives of the promoters (as defined under the Companies Act) and Group Entities have confirmed that they have not been identified as wilful defaulters by the RBI or any other government authority and there are no violations of securities laws committed by them in the past and no prosecution or other proceedings for any such alleged violation is pending against them.

Eligibility for this Issue

Our Company is eligible for the Issue in accordance with the eligibility criteria provided in Regulation 26(1) of the SEBI ICDR Regulations, and as calculated from the restated consolidated financial information prepared in accordance with the Companies Act and restated in accordance with the SEBI ICDR Regulations:

- our Company has net tangible assets of at least ₹ 30 million in each of the preceding three full years i.e. Fiscal 2018, 2017, and 2016 (of 12 months each) of which not more than 50% are held in monetary assets;
- our Company has a minimum average pre-tax operating profit of ₹ 150 million, during the three most profitable years out of the immediately preceding five yearsi.e. Fiscal 2018, 2017, 2016, 2015, and 2014;
- our Company has a pre-Issue net worth of at least ₹ 10 million in each of the three preceding full years (i.e. Fiscal 2018, 2017, and 2016);
- the aggregate of the proposed Issue size and all previous issues in the same financial year does not exceed five times the pre-Issue net worth of our Company as per the audited balance sheet of the preceding Fiscal (i.e. FY 2017-2018); and
- Our Company has not changed its name within the last one year in a manner suggesting change in activities.

Our Company's pre-tax operating profit, net worth, net tangible assets and monetary assets derived from the Restated Financial Statements included in this Red Herring Prospectus as at and for the Fiscal 2018, 2017, 2016, 2015, and 2014 are set forth below:

Standalone basis

(₹ in million except percentage values)

| Particulars | Fiscal 2018 | Fiscal 2017 | Fiscal 2016 | Fiscal 2015 | Fiscal 2014 |
|--|-------------|-------------|-------------|-------------|-------------|
| Pre-Tax Operating Profit (1) | 802.55 | 726. 66 | 831.73 | 836.33 | 921.83 |
| Net Worth (2) | 2,155.45 | 1,877.41 | 1,658.42 | 1,497.18 | 1,273.92 |
| Net Tangible assets (3) | 2,535.58 | 2,212.94 | 2,005.99 | 1,800.06 | 1,551.44 |
| Monetary assets (4) | 145.86 | 158.06 | 185.68 | 183.04 | 175.92 |
| Monetary assets as a percentage of the net tangible assets (4/3) (%) | 5.75 | 7.14 | 9.26 | 10.17 | 11.34 |

Consolidated basis

(₹ in million except percentage values)

| Particulars | Fiscal 2018 | Fiscal 2017 | Fiscal 2016 | Fiscal 2015 | Fiscal 2014 |
|---------------------|-------------|-------------|-------------|-------------|-------------|
| Pre-Tax Operating | 835.18 | 756. 41 | 858.34 | 858.35 | 944.62 |
| Profit (1) | 033.10 | | | | |
| Net Worth (2) | 2,233.04 | 1,930.92 | 1,701.59 | 1,532.39 | 1,299.24 |
| Net Tangible assets | 2.606.31 | 2,270.42 | 2,053.13 | 1,839.03 | 1,580.02 |
| (3) | 2,000.51 | | | | |

| Particulars | Fiscal 2018 | Fiscal 2017 | Fiscal 2016 | Fiscal 2015 | Fiscal 2014 |
|-----------------------|-------------|-------------|-------------|-------------|-------------|
| Monetary assets (4) | 146.37 | 159.61 | 187.66 | 185.27 | 177.02 |
| Monetary assets as a | | 7.03 | 9.14 | 10.07 | 11.20 |
| percentage of the net | 5.62 | | | | |
| tangible assets | 3.02 | | | | |
| (4/3)(%) | | | | | |

Notes:

- (1) Pre-tax operating profits comprise of profit from operations before finance expenses, other income and exceptional items
- (2) 'Net worth' has been defined as the aggregate of the paid up share capital, share premium account, and reserves and surplus (excluding revaluation reserve) as reduced by the aggregate of the miscellaneous expenditure (to the extent not adjusted or written-off) and the debit balance of the profit and loss account.
- (3) 'Net tangible assets' has been defined as the aggregate of tangible fixed assets, capital work-in progress, non-current investments, long-term and short-term loans and advances, trade receivables, inventories, cash and bank balances, other current and non-current assets (excluding deferred tax assets), long-term and short-term borrowings, trade payables (excluding deferred tax liabilities), long term and short-term provisions and other long-term and current liabilities. It excludes intangible assets as defined in Indian Accounting Standard 38 (IndAS 38) issued by the Institute of Chartered Accountants of India
- (4) Monetary assets comprise of cash on hand, bank balances (including the deposit accounts and interest accrued thereon) and quoted investments.

In accordance with Regulation 26(4) of the SEBI ICDR Regulations, our Company shall ensure that the number of Allottees under the Issue shall be not less than 1,000, otherwise, the entire application money will be refunded forthwith.

Pursuant to Rule 19(2)(b)(i) of the SCRR, the Issue is being made for at least 25% of the post-Issue paid-up Equity Share capital of our Company. The Issue is being made through a Book Building Process in accordance with the provisions of Regulation 26(1) of the SEBI ICDR Regulations, wherein upto 25% of the Net Issue shall be allotted on a proportionate basis to QIBs. Our Company and the Selling Shareholders, in consultation with the BRLM may allocate up to 60% of the QIB Portion to Anchor Investors at the Anchor Investor Issue Price, on a discretionary basis, out of which at least one-third will be available for allocation to domestic Mutual Funds subject to valid bids being received at or above the Anchor Investor Issue Price. Such number of Equity Shares representing 5% of the QIB Portion (excluding Anchor Investor Portion) shall be available for allocation on a proportionate basis to Mutual Funds only, and the remaining QIB Portion shall be available for allocation on a proportionate basis to all QIBs, including Mutual Funds, subject to valid Bids being received at or above Issue Price. Further, not less than 35% of the Net Issue shall be available for allocation on a proportionate basis to Non Institutional Investors and not less than 40% of the Net Issue shall be available for allocation to Retail Individual Bidders, subject to valid Bids being received from them at or above the Issue Price, subject to availability of Equity Shares, each Retail Individual Bidders shall be Allotted not less than the minimum Bid Lot, and the remaining Equity Shares, if available, shall be allotted to all Retail Individual Bidders on a proportionate basis. For further details, please refer to the chapter "Issue Procedure" on page 536 of this Red Herring Prospectus.

Our Company is in compliance with conditions specified in Regulation 4(2) of the SEBI ICDR Regulations to the extent applicable.

DISCLAIMER CLAUSE OF SEBI

AS REQUIRED, A COPY OF THE DRAFT RED HERRING PROSPECTUS HAS BEEN SUBMITTED TO SEBI. IT IS TO BE DISTINCTLY UNDERSTOOD THAT SUBMISSION OF THE DRAFT RED HERRING PROSPECTUS TO SEBI SHOULD NOT, IN ANY WAY, BE DEEMED OR CONSTRUED TO MEAN THAT THE SAME HAS BEEN CLEARED OR APPROVED BY SEBI. SEBI DOES NOT TAKE ANY RESPONSIBILITY EITHER FOR THE FINANCIAL SOUNDNESS OF ANY SCHEME OR THE PROJECT FOR WHICH THIS ISSUE IS PROPOSED TO BE MADE OR FOR THE CORRECTNESS OF THE STATEMENTS MADE OR OPINIONS EXPRESSED IN THE DRAFT RED HERRING PROSPECTUS. THE BOOK RUNNING LEAD MANAGER, PL CAPITAL MARKETS PRIVATE LIMITEDHAS CERTIFIED THAT THE DISCLOSURES MADE IN THE DRAFT RED

HERRING PROSPECTUS ARE GENERALLY ADEQUATE AND ARE IN CONFORMITY WITH THE SEBI (ISSUE OF CAPITAL AND DISCLOSURE REQUIREMENTS) REGULATIONS, 2009, AS FOR THE TIME BEING IN FORCE. THIS REQUIREMENT IS TO FACILITATE INVESTORS TO TAKE AN INFORMED DECISION FOR MAKING AN INVESTMENT IN THE PROPOSED ISSUE.

IT SHOULD ALSO BE CLEARLY UNDERSTOOD THAT WHILE THE COMPANY IS PRIMARILY RESPONSIBLE FOR THE CORRECTNESS, ADEQUACY AND DISCLOSURE OF ALL RELEVANT INFORMATION IN THE DRAFT RED HERRING PROSPECTUS, THE BOOK RUNNING LEAD MANAGER, PL CAPITAL MARKETS PRIVATE LIMITED IS EXPECTED TO EXERCISE DUE DILIGENCE TO ENSURE THAT THE COMPANY DISCHARGES ITS RESPONSIBILITY ADEQUATELY IN THIS BEHALF AND TOWARDS THIS PURPOSE, THE BOOK RUNNING LEAD MANAGER, PL CAPITAL MARKETS PRIVATE LIMITED HAS FURNISHED TO SEBI A DUE DILIGENCE CERTIFICATE DATED MARCH 23, 2018, WHICH READS AS FOLLOWS:

WE, THE UNDER NOTED BOOK RUNNING LEAD MANAGER TO THE ABOVE MENTIONED FORTHCOMING ISSUE STATE AS FOLLOWS:

- 1. WE HAVE EXAMINED VARIOUS DOCUMENTS INCLUDING THOSE RELATING TO LITIGATION LIKE COMMERCIAL DISPUTES, TAX PROCEEDINGS, ETC. AND OTHER MATERIAL IN CONNECTION WITH THE FINALISATION OF THE THE DRAFT RED HERRING PROSPECTUS DATED MARCH 23, 2018 ("DRHP") PERTAINING TO THE SAID ISSUE;
- 2. ON THE BASIS OF SUCH EXAMINATION AND THE DISCUSSIONS WITH THE COMPANY, ITS DIRECTORS AND OTHER OFFICERS, OTHER AGENCIES, AND INDEPENDENT VERIFICATION OF THE STATEMENTS CONCERNING THE OBJECTS OF THE ISSUE, PRICE JUSTIFICATION AND THE CONTENTS OF THE DOCUMENTS AND OTHER PAPERS FURNISHED BY THE ISSUER, WE CONFIRM THAT:
 - A. THE DRHP FILED WITH SEBI IS IN CONFORMITY WITH THE DOCUMENTS, MATERIALS AND PAPERS RELEVANT TO THE ISSUE:
 - B. ALL THE LEGAL REQUIREMENTS RELATING TO THE ISSUE AS ALSO THE REGULATIONS, GUIDELINES, INSTRUCTIONS, ETC. FRAMED/ ISSUED BY SEBI, THE CENTRAL GOVERNMENT AND ANY OTHER COMPETENT AUTHORITY IN THIS BEHALF HAVE BEEN DULY COMPLIED WITH; AND
 - C. THE DISCLOSURES MADE IN THE DRHP ARE TRUE, FAIR AND ADEQUATE TO ENABLE THE INVESTORS TO MAKE A WELL INFORMED DECISION AS TO THE INVESTMENT IN THE PROPOSED ISSUE AND SUCH DISCLOSURES ARE IN ACCORDANCE WITH THE REQUIREMENTS OF THE COMPANIES ACT, 1956, THE COMPANIES ACT, 2013, THE SECURITIES AND EXCHANGE BOARD OF INDIA (ISSUE OF CAPITAL AND DISCLOSURE REQUIREMENTS) REGULATIONS, 2009 AND OTHER APPLICABLE LEGAL REQUIREMENTS.
- 3. WE CONFIRM THAT BESIDES OURSELVES, ALL THE INTERMEDIARIES NAMED IN THE DRHP ARE ALSO REGISTERED WITH SEBI AND THAT TILL DATE SUCH REGISTRATIONS ARE VALID NOTED FOR COMPLIANCE
- 4. WE HAVE SATISFIED OURSELVES ABOUT THE CAPABILITY OF THE UNDERWRITERS TO FULFILL THEIR UNDERWRITING COMMITMENTS. NOTED FOR COMPLIANCE
- 5. WE CERTIFY THAT WRITTEN CONSENT FROM THE PROMOTERS HAS BEEN OBTAINED FOR INCLUSION OF THEIR SPECIFIED SECURITIES AS PART OF THE PROMOTERS' CONTRIBUTION SUBJECT TO LOCK-IN AND THE SPECIFIED SECURITIES PROPOSED TO FORM PART OF THE PROMOTERS' CONTRIBUTION SUBJECT TO LOCK-IN, SHALL NOT BE DISPOSED/SOLD/TRANSFERRED BY THE PROMOTERS DURING THE PERIOD STARTING FROM THE DATE OF FILING THE DRHP WITH SEBI TILL THE DATE OF COMMENCEMENT OF LOCK-IN PERIOD AS STATED IN THE DRHP.

- 6. WE CERTIFY THAT REGULATION 33 OF THE SECURITIES AND EXCHANGE BOARD OF INDIA (ISSUE OF CAPITAL AND DISCLOSURE REQUIREMENTS) REGULATIONS 2009, WHICH RELATES TO SPECIFIED SECURITIES INELIGIBLE FOR COMPUTATION OF PROMOTERS CONTRIBUTION, HAS BEEN DULY COMPLIED WITH AND APPROPRIATE DISCLOSURES AS TO THE COMPLIANCE WITH THE SAID REGULATION HAVE BEEN MADE IN THE DRHP.
- 7. WE UNDERTAKE THAT SUB-REGULATION (4) OF REGULATION 32 AND CLAUSE (C) AND (D) OF SUB-REGULATION (2) OF REGULATION 8 OF THE SECURITIES AND EXCHANGE BOARD OF INDIA (ISSUE OF CAPITAL AND DISCLOSURE REQUIREMENTS) REGULATIONS 2009 SHALL BE COMPLIED WITH. WE CONFIRM THAT ARRANGEMENTS HAVE BEEN MADE TO ENSURE THAT PROMOTERS' CONTRIBUTION SHALL BE RECEIVED AT LEAST ONE DAY BEFORE THE OPENING OF THE ISSUE. WE UNDERTAKE THAT AUDITORS' CERTIFICATE TO THIS EFFECT SHALL BE DULY SUBMITTED TO SEBI. WE FURTHER CONFIRM THAT ARRANGEMENTS HAVE BEEN MADE TO ENSURE THAT PROMOTERS' CONTRIBUTION SHALL BE KEPT IN AN ESCROW ACCOUNT WITH A SCHEDULED COMMERCIAL BANK AND SHALL BE RELEASED TO THE COMPANY ALONG WITH THE PROCEEDS OF THE PUBLIC ISSUE NOT APPLICABLE.
- 8. WE CERTIFY THAT THE PROPOSED ACTIVITIES OF THE COMPANY FOR WHICH THE FUNDS ARE BEING RAISED IN THE PRESENT ISSUE FALL WITHIN THE 'MAIN OBJECTS' LISTED IN THE OBJECT CLAUSE OF THE MEMORANDUM OF ASSOCIATION OR OTHER CHARTER OF THE ISSUER AND THAT THE ACTIVITIES WHICH HAVE BEEN CARRIED OUT UNTIL NOW ARE VALID IN TERMS OF THE OBJECT CLAUSE OF ITS MEMORANDUM OF ASSOCIATION COMPLIED WITH
- 9. WE CONFIRM THAT THE NECESSARY ARRANGEMENTS WILL BE MADE TO ENSURE THAT THE MONEYS RECEIVED PURSUANT TO THIS ISSUE ARE KEPT IN A SEPARATE BANK ACCOUNT AS PER THE PROVISIONS OF SUB-SECTION (3) OF SECTION 40 OF THE COMPANIES ACT, 2013 AND THAT SUCH MONEYS SHALL BE RELEASED BY THE SAID BANK ONLY AFTER PERMISSION IS OBTAINED FROM THE STOCK EXCHANGES MENTIONED IN THE DRHP. WE FURTHER CONFIRM THAT THE AGREEMENT TO BE ENTERED INTO BETWEEN THE BANKERS TO THE ISSUE AND THE ISSUER SPECIFICALLY CONTAINS THIS CONDITION NOTED FOR COMPLIANCE.
- 10. WE CERTIFY THAT A DISCLOSURE HAS BEEN MADE IN THE DRHP THAT THE INVESTORS SHALL BE GIVEN AN OPTION TO GET THE SHARES IN DEMAT OR PHYSICAL MODE. NOT APPLICABLE. UNDER SECTION 29 OF THE COMPANIES ACT, 2013, EQUITY SHARES IN THE ISSUE HAVE TO BE ISSUED IN DEMATERIALISED FORM ONLY:
- 11. WE CERTIFY THAT ALL THE APPLICABLE DISCLOSURES MANDATED IN THE SECURITIES AND EXCHANGE BOARD OF INDIA (ISSUE OF CAPITAL AND DISCLOSURE REQUIREMENTS) REGULATIONS 2009 HAVE BEEN MADE IN ADDITION TO THE DISCLOSURES WHICH, IN OUR VIEW, ARE FAIR AND ADEQUATE TO ENABLE THE INVESTOR TO MAKE A WELL INFORMED DECISION.
- 12. WE CERTIFY THAT THE FOLLOWING DISCLOSURES HAVE BEEN MADE IN THE DRHP:
 - A. AN UNDERTAKING FROM THE COMPANY THAT AT ANY GIVEN TIME THERE SHALL BE ONLY ONE DENOMINATION FOR THE EQUITY SHARES OF THE COMPANY; AND
 - B. AN UNDERTAKING FROM THE COMPANY THAT IT SHALL COMPLY WITH SUCH DISCLOSURE AND ACCOUNTING NORMS AS SPECIFIED BY SEBI FROM TIME TO TIME.
- 13. WE UNDERTAKE TO COMPLY WITH THE REGULATIONS PERTAINING TO ADVERTISEMENT IN TERMS OF THE SECURITIES AND EXCHANGE BOARD OF INDIA (ISSUE OF CAPITAL AND DISCLOSURE REQUIREMENTS) REGULATIONS 2009 WHILE MAKING THE ISSUE. NOTED FOR COMPLIANCE.

- 14. WE ENCLOSE A NOTE EXPLAINING HOW THE PROCESS OF DUE DILIGENCE HAS BEEN EXERCISED BY US IN VIEW OF THE NATURE OF CURRENT BUSINESS BACKGROUND OF THE ISSUER, SITUATION AT WHICH THE PROPOSED BUSINESS STANDS, THE RISK FACTORS, PROMOTER'S EXPERIENCE, ETC..
- 15. WE ENCLOSE A CHECKLIST CONFIRMING REGULATION-WISE COMPLIANCE WITH THE APPLICABLE PROVISIONS OF THE SECURITIES AND EXCHANGE BOARD OF INDIA (ISSUE OF CAPITAL AND DISCLOSURE REQUIREMENTS) REGULATIONS 2009, CONTAINING DETAILS SUCH AS THE REGULATION NUMBER, ITS TEXT, THE STATUS OF COMPLIANCE, PAGE NUMBER OF THE DRHP WHERE THE REGULATION HAS BEEN COMPLIED WITH AND OUR COMMENTS, IF ANY.
- 16. WE ENCLOSE A STATEMENT ON 'PRICE INFORMATION OF PAST ISSUES HANDLED BY MERCHANT BANKERS (WHO ARE RESPONSIBLE FOR PRICING THIS ISSUE)', AS PER FORMAT SPECIFIED BY SEBI.
- 17. WE CERTIFY THAT THE PROFITS FROM RELATED PARTY TRANSACTIONS HAVE ARISEN FROM LEGITIMATE BUSINESS TRANSACTIONS. COMPLIED WITH TO THE EXTENT OF THE RELATED PARTY TRANSACTION REPORTED IN ACCORDANCE WITH ACCOUNTING STANDARD-18 AS DISCLOSED IN SECTION TITLED "FINANCIAL STATEMENTS" INCLUDED IN THE DRHP.
- 18. WE CERTIFY THAT THE ENTITY IS ELIGIBLE UNDER 106Y(1) (A) OR (B) (AS THE CASE MAY BE) TO LIST ON THE INSTITUTIONAL TRADING PLATFORM, UNDER CHAPTER XC OF THESE REGULATIONS. (IF APPLICABLE) NOT APPLICABLE.

The filing of this Red Herring Prospectus does not, however, absolve our Company from any liabilities under Section 34 or Section 36 of the Companies Act, 2013 or from the requirement of obtaining such statutory or other clearances as may be required for the purpose of the Issue. SEBI further reserves the right to take up, at any point of time, with the BRLM any irregularities or lapses in this Red Herring Prospectus and the Prospectus.

All legal requirements pertaining to the Issue will be complied with at the time of filing of the Red Herring Prospectus with the RoC in terms of Section 32 of the Companies Act, 2013. All legal requirements pertaining to the Issue will be complied with at the time of registration of the Prospectus with the RoC in terms of Sections 26 and 30 of the Companies Act, 2013.

Price Information of past issues handled by the BRLM

Summary statement of price information of past issues handled by PL Capital Markets Private Limited

| Sr. No. | Issue Name | Issue Size (₹ Cr) | Issue Price (₹) | Listing date | Opening price on listing date | +/- % change in closing price, [+/- % change in closing benchmark]- 30th calendar days from listing | +/- % change in closing price, [+/- % change in closing benchmark]-90th calendar days from listing | +/- % change in closing price, [+/- % change in closing benchmark]- 180th calendar days from listing |
|------------|---------------------------------|-------------------------|-----------------------|--------------------|--|---|--|--|
| 1. | Rajshree Polypack Limited | 35.52 | 120.00 | September 24, 2018 | 111.05 | -5.66% [-10.07%] | -9.95% [-3.95%] | -13.89%* [-6.30%]** |

^{*}For the 180th calendar day from listing date, March 23, 2019, it being a Saturday there was no trading. Hence, the closing price of the last day on which trading took place has been considered, i.e. March 20, 2019.

Notes:

- 1. Issue Size derived from Prospectus, as available.
- 2. The NIFTY NSE EMERGE is considered as the Benchmark Index.
- 3. Price on NSE EMERGE is considered for all of the above calculations.

^{**}For the 180th calendar day from listing date, March 23, 2019, it being a Saturday there was no trading. Hence, the closing price of the last day on which trading took place has been considered, i.e. March 22, 2019.

Track Record of past issues handled by BRLM

For details regarding the track record of the BRLM to the Issue as specified in Circular reference CIR/MIRSD/1/2012 dated January 10, 2012 issued by the SEBI, please refer to the website of the BRLM at www.plindia.com.

| Financial Year | Total No. of IPOs | Total Funds Raised (₹Crs.) | Nos. of IPOs trading at discount as on 30th calendar day from listing date | | Nos. of IPOs trading at premium as on 30th calendar day from listing date | | Nos. of IPOs trading at discount as on 180th calendar day from listing date* | | Nos. of IPOs trading at premium as on 180th calendar day from listing date | | | | | |
|-------------------|----------------------------|-------------------------------------|---|----------------|--|-------------|---|---|---|----------------|---|-------------|----------------|---------------------|
| | | | Over 50% | Between 25-50% | Less than 25% | Over 50% | Between 25-50% | | | Between 25-50% | | Over 50% | Between 25-50% | Less than 25% |
| 2016 – 17 | - | - | - | - | - | - | - | - | - | - | - | - | - | - |
| 2017 - 18 | - | - | - | - | - | - | - | - | - | - | - | - | - | - |
| 2018-19 | 1 | 35.52 | - | - | 1 | - | - | _ | - | - | 1 | - | - | - |

^{*} For the 180th calendar day from listing date, March 23, 2019, it being a Saturday there was no trading. Hence, the closing price of the last day on which trading took place has been considered, i.e. March 20, 2019.

Disclaimer from our Company, the Selling Shareholders, our Directors and the Book Running Lead Manager

Our Company, our Directors, the Selling Shareholders and the Book Running Lead Manager accept no responsibility for statements made otherwise than in this Red Herring Prospectus or in the advertisements or any other material issued by or at instance of the abovementioned entities and anyone placing reliance on any other source of information, including our website, www.kpragrochem.com would be doing so at his or her own risk. Each Selling Shareholder assumes responsibility severally only for statements and undertakings in this Red Herring Prospectus specifically in relation to itself as a Selling Shareholder and the Equity Shares being offered by it through the Offer for Sale. The Selling Shareholders do not assume any responsibility for any other statement in this Red Herring Prospectus, including without limitation, any and all of the statements made by or relating to our Company or its business.

Investors/Bidders that apply in the Issue will be required to confirm and will be deemed to have represented to our Company, the Selling Shareholders, the Underwriters and the Book Running Lead Manager and their respective directors, officers, agents, affiliates and representatives that they are eligible under all applicable laws, rules, regulations, guidelines and approvals to acquire Equity Shares and will not offer, sell, pledge or transfer the Equity Shares to any person who is not eligible under applicable laws, rules, regulations, guidelines and approvals to acquire Equity Shares. Our Company, the Selling Shareholders, the Underwriters and the Book Running Lead Manager and their respective directors, officers, agents, affiliates and representatives accept no responsibility or liability for advising any investor on whether such investor is eligible to acquire Equity Shares.

The Book Running Lead Manager accept no responsibility, save to the limited extent as provided in the Issue Agreement entered into between the Book Running Lead Manager, our Company and the Selling Shareholders and the Underwriting Agreement to be entered into between the Underwriters, our Company and the Selling Shareholders.

Our Company, the Selling Shareholders and the Book Running Lead Manager shall make all information available to the public and investors at large and no selective or additional information would be available for a section of the investors in any manner whatsoever including at road show presentations, in research or sales reports or at bidding centres or elsewhere.

Caution

None amongst our Company, the Selling Shareholders or any member of the Syndicate is liable for any failure in downloading the Bids due to faults in any software/hardware system or otherwise and the blocking of application amount by RIB bank on receipt of instruction from the Sponsor Bank on account of any error, omission or non-compliance by various parties involved in, or any fault, malfunctioning or break-down in, or otherwise, in the UPI Mechanism.

The Book Running Lead Manager and their associates and affiliates may engage in transactions with, and perform services for, our Company, the Selling Shareholders and their respective group companies, affiliates or associates or third parties in the ordinary course of business and have engaged, or may in the future engage, in commercial banking and investment banking transactions with our Company, the Selling Shareholders and their respective group companies, affiliates or associates or third parties, for which they have received, and may in the future receive, compensation.

Disclaimer in Respect of Jurisdiction

This Issue is being made in India to persons resident in India (including Indian nationals resident in India who are competent to contract under the Indian Contract Act, 1872, HUFs, companies, corporate bodies and societies registered under the applicable laws in India and authorised to invest in shares, Indian Mutual Funds registered with SEBI, VCFs, AIFs, FVCIs, Indian financial institutions, commercial banks, regional rural banks, cooperative banks (subject to RBI permission), or trusts under applicable trust law and who are authorised under their constitution to hold and invest in shares, insurance companies registered with the IRDAI, permitted provident funds and pension funds, insurance funds set up and managed by the army, navy or air force of the Union of India and insurance funds set up and managed by the Department of Posts, India) and to FIIs, Eligible NRIs, FPIs and other eligible foreign investors (viz. bilateral and multilateral development financial institution). This Red Herring Prospectus does not, however, constitute an invitation to subscribe to shares offered hereby in any jurisdiction other than India to any person to whom it is unlawful to make an offer or invitation in such jurisdiction. Any person into whose possession this Red Herring Prospectus comes is required to inform himself or herself about, and to observe, any such restrictions. Any dispute arising out of the Issue will be subject to the jurisdiction of appropriate court(s) in Hyderabad only.

No action has been or will be taken to permit a public offering in any jurisdiction where action would be required for that purpose, except that the Draft Red Herring Prospectus has been filed with SEBI for its observations and Stock Exchanges. Accordingly, the Equity Shares, offered in the Issue may not be offered or sold, directly or indirectly, and this Red Herring Prospectus may not be distributed, in any jurisdiction, except in accordance with the legal requirements applicable in such jurisdiction.

The Equity Shares have not been and will not be registered, listed or otherwise qualified in any other jurisdiction outside India and may not be offered or sold, and Bids may not be made by persons in any such jurisdiction, except in compliance with the applicable laws of such jurisdiction.

The Equity Shares offered in the Issue have not been and will not be registered under the U.S. Securities Act, 1933 ("U.S. Securities Act") or any state securities laws in the United States, and unless so registered, may not be offered or sold within the United States, except pursuant to an exemption from, or in a transaction not subject to, the registration requirements of the U.S. Securities Act and in accordance with any applicable U.S. state securities laws. Accordingly, the Equity Shares are being offered and sold outside of the United States in "offshore transactions" in reliance on Regulation S under the U.S. Securities Act and the applicable laws of the jurisdiction where such offers and sales are made.

Bidders are advised to ensure that any single bid from them does not exceed the investment limits or maximum number of Equity Shares that can be held by them under applicable law.

Neither the delivery of this Red Herring Prospectus nor any sale hereunder shall, under any circumstances, create any implication that there has been no change in the affairs of our Company from the date hereof or that the information contained herein is correct as of any time subsequent to this date.

Disclaimer Clause of the BSE

"BSE Limited ("the Exchange") has given vide its letter dated April 25, 2018 permission to this Company to use the Exchange's name in this offer document as one of the stock exchanges on which this company's securities are proposed to be listed. The Exchange has scrutinized this offer document for its limited internal purpose of deciding on the matter of granting the aforesaid permission to this Company. The Exchange does not in any manners:-

- a. warrant, certify or endorse the correctness or completeness of any of the contents of this offer document; or
- b. warrant that this Company's securities will be listed or will continue to be listed on the Exchange; or

c. take any responsibility for the financial or other soundness of this Company, its promoters, its management or any scheme or project of this Company;

and it should not for any reason be deemed or construed that this offer document has been cleared or approved by the Exchange. Every person who desires to apply for or otherwise acquires any securities of this Company may do so pursuant to independent inquiry, investigation and analysis and shall not have any claim against the Exchange whatsoever by reason of any loss which may be suffered by such person consequent to or in connection with such subscription/ acquisition whether by reason of anything stated or omitted to be stated herein or for any other reason whatsoever."

Disclaimer Clause of the NSE

"As required, a copy of this Issue Document has been submitted to National Stock Exchange of India Limited (hereinafter referred to as NSE). NSE has given vide its letter Ref.: NSE/LIST/82 dated May 04, 2018 permission to the Issuer to use the Exchange's name in this Issue Document as one of the stock exchanges on which this Issuer's securities are proposed to be listed. The Exchange has scrutinized the draft offer document for its limited internal purpose of deciding on the matter of granting the aforesaid permission to this Issuer. It is to be distinctly understood that the aforesaid permission given by NSE should not in any way be deemed or construed that the offer document has been cleared or approved by NSE; nor does it in any manner warrant, certify or endorse the correctness or completeness of any of the contents of this offer document; nor does it warrant that this Issuer's securities will be listed or will continue to be listed on the Exchange; nor does it take any responsibility for the financial or other soundness of this Issuer, its promoters, its management or any scheme or project of this Issuer.

Every person who desires to apply for or otherwise acquire any securities of this Issuer may do so pursuant to independent inquiry, investigation and analysis and shall not have any claim against the Exchange whatsoever by reason of any loss which may be suffered by such person consequent to or in connection with such subscription /acquisition whether by reason of anything stated or omitted to be stated herein or any other reason whatsoever."

Filing

A copy of the Draft Red Herring Prospectus has been filed with SEBI at SEBI Southern Regional Office, Overseas Towers, 7th Floor, 756-L, Anna Salai, Chennai – 600 002, Tamil Nadu, India and shall be simultaneously filed online through SEBI Intermediary Portal at https://siportal.sebi.gov.in.

A copy of the Red Herring Prospectus, along with the documents required to be filed, will be delivered for registration to the RoC in accordance with Section 32 of the Companies Act, 2013, and a copy of the Prospectus required to be filed under Section 26 of the Companies Act, 2013 will be delivered for registration to the RoC at Office of the Registrar of Companies, 29-7-33, Vishnu Vardhana Rao Street, Suryaraopeta, Vijayawada – 500 002, Andhra Pradesh, India.

Listing

The Equity Shares issued through the Red Herring Prospectus are proposed to be listed on BSE and NSE. Applications will be made to the BSE and the NSE for permission to list the Equity Shares and for an official quotation of the Equity Shares of our Company. BSE shall be the Designated Stock Exchange.

If the permissions to deal in and for an official quotation of the Equity Shares are not granted by any of the Stock Exchanges mentioned above, our Company and the Selling Shareholder shall forthwith repay, without interest, all moneys received from the Bidders / Applicants in pursuance of the Red Herring Prospectus. Our Company shall ensure that all steps for the completion of the necessary formalities for listing and commencement of trading at all Stock Exchanges mentioned above are taken within 6 Working Days of the Bid/Issue Closing Date. Further, the Selling Shareholders confirm that they shall provide assistance to our Company and, the BRLM, as may be reasonably required and necessary, for the completion of the necessary formalities for listing and commencement of trading at all the Stock Exchanges where the Equity Shares are proposed to be listed within 6 Working Days of the Bid/Issue Closing Date.

Impersonation

Attention of the Bidders is specifically drawn to the provisions of sub-section (1) of Section 38 of the Companies Act, 2013 which is reproduced below:

"Any person who -

- a. makes or abets making of an application in a fictitious name to a company for acquiring, or subscribing for, its securities, or
- b. makes or abets making of multiple applications to a company in different names or in different combinations of his name or surname for acquiring or subscribing for its securities; or
- c. otherwise induces directly or indirectly a company to allot, or register any transfer of, securities to him, or to any other person in a fictitious name,

shall be liable for action under section 447."

The liability prescribed under Section 447 of the Companies Act, 2013 includes imprisonment for a term of not less than six months extending up to 10 years (provided that where the fraud involves public interest, such term shall not be less than three years) and fine of an amount not less than the amount involved in the fraud, extending up to three times of such amount.

Consents

Consents in writing of: (a) Each of the Selling Shareholders; our Directors; our Company Secretary and Compliance Officer; the Legal Counsel to the Issue, bankers/lenders to our Company; (b) ICRA Limited, in relation to their report "Indian Fertiliser and Agri-Inputs Sector: March 2019" dated March 28, 2019; and (c) BRLM; Escrow Collection Bank(s)*; Refund Bank(s)*; Syndicate Members*; BRLM; Monitoring Agency*; the Registrar and the Share Escrow Agent* to act in their respective capacities, have been obtained and will be filed along with a copy of the Red Herring Prospectus with the RoC and such consents have not been withdrawn up to the time of delivery of the Red Herring Prospectus for registration with the RoC.

*The aforesaid will be appointed prior to filing of the Red Herring Prospectus with RoC and their consents as above would be obtained prior to the filing of the Red Herring Prospectus with RoC.

We have received written consent dated April 9, 2019 from our Statutory Auditor, M/s MM REDDY & Co., Chartered Accountants, to include their name as required under section 26(1)(a)(v) of the Companies Act in this Red Herring Prospectus and as "expert" as defined under section 2(38) and Section 26 (5) of the Companies Act, in respect of the report on restated standalone and consolidated financial information, each dated March 20, 2019, and the statement of tax benefits dated April 9, 2019, respectively included in this Red Herring Prospectus and such consent have not been withdrawn as on the date of this Red Herring Prospectus.

Expert to the Issue

Except as stated below, our Company has not obtained any expert opinions:

Our Company has received written consent on April 9, 2019 from the Statutory Auditor namely, M/s. MM REDDY & Co., Chartered Accountants to include their name as required under Section 26 of the Companies Act, 2013 in this Red Herring Prospectus and as "expert" as defined under section 2(38) of the Companies Act, 2013 in respect of the reports on restated standalone and consolidated financial informations, each dated March 20, 2019, and the statement of tax benefits dated April 9, 2019, respectively included in this Red Herring Prospectus and such consent has not been withdrawn as on the date of this Red Herring Prospectus. However, the term "expert" shall not be construed to mean an "expert" as defined under the U.S. Securities Act.

Issue Expenses

The total expenses of the Issue are estimated to be approximately ₹ [•] million. The expenses of this Issue include, among others, underwriting and management fees, selling commissions, printing and distribution expenses, legal fees, processing fee to the SCSBs for processing ASBA Bid cum Application Forms procured by the Syndicate Members and submitted to the SCSBs and Registrar to the Issue, statutory advertisement expenses, registrar and depository fees and listing fees. For further details of Issue expenses, please refer to the

chapter titled "Objects of the Issue" on page 117 of this Red Herring Prospectus.

Any payments by our Company in relation to the Issue on behalf of the Selling Shareholders shall be reimbursed by the Selling Shareholders to our Company on a pro-rata basis in proportion to the Equity Shares being offered for sale by the Selling Shareholders in the Issue.

Fees Payable to the Syndicate Members

The total fees payable to the Syndicate (including underwriting commission and selling commission and reimbursement of their out-of-pocket expense) will be as per the Issue Agreement dated March 15, 2018, Syndicate agreement and the Underwriting Agreement, copies of which shall be available for inspection at our Registered Office, from 10.00 am to 5.00 p.m. on Working Days from the date of filing the Red Herring Prospectus until the Bid/Issue Closing Date. For details, see "Objects of the Issue" on page 117 of this Red Herring Prospectus.

Commission payable to SCSBs and Registered Brokers

For details of the commission payable to the SCSBs and Registered Brokers, please refer to the chapter titled "Objects of the Issue" on page 117 of this Red Herring Prospectus.

Fees Payable to the Registrar to the Issue

The fees payable to the Registrar to the Issue, including fees for processing of Bid cum Application Forms, data entry, printing of Allotment Advice, refund order, preparation of refund data on magnetic tape and printing of bulk mailing register, will be as per the agreement dated February 23, 2018signed among our Company, the Selling Shareholders and the Registrar to the Issue, a copy of which shall be made available for inspection at our Registered Office on Working Days.

Previous Rights and Public Issues during the Last Five Years

There have been no public issues undertaken by our Company during the five years preceding the date of the Draft Red Herring Prospectus. Further, other than as disclosed in the chapter titled "Capital Structure" on page 97 of this Red Herring Prospectus, our Company has not undertaken any previous rights issue.

Previous Issues of Shares otherwise than for Cash

Except as disclosed in the chapter titled "*Capital Structure*" on page 97 of this Red Herring Prospectus, our Company has not issued any securities for consideration other than cash.

Underwriting commission, brokerage and selling commission on previous issues

Since this is the initial public offering of the Equity Shares, no sum has been paid or is payable as commission or brokerage for subscribing to or procuring for, or agreeing to procure subscription for any of the Equity Shares of our Company since inception.

Previous capital issue in the preceding three years by listed group companies, subsidiary and associates of our Company

Our Subsidiary is not listed on any Stock Exchange. Further, none of our Group Entities are listed on any stock exchange in India or overseas as on the date of the Draft Red Herring Prospectus and this Red Herring Prospectus.

Promise versus Performance - Previous Issues of our Company

Our Company has not undertaken any public issue in the 10 years immediately preceding the date of the Draft Red Herring Prospectus.

Performance vis- à-vis Objects: last Issue of group companies/subsidiaries / associate companies

None of our Group Entities/ Subsidiary have made any public issue in the 10 years immediately preceding the

date of the Draft Red Herring Prospectus.

Outstanding debentures or bond issues or redeemable preference shares

Our Company has no outstanding debentures or bonds or redeemable preference shares as of the date of this Red Herring Prospectus.

Partly Paid-Up Shares

As on the date of this Red Herring Prospectus, there are no partly paid up Equity Shares of our Company.

Stock Market Data for our Equity Shares of our Company

This being an initial public offering of our Company, the Equity Shares of our Company are not listed on any stock exchange as on the date of this Red Herring Prospectus, and accordingly, no stock market data is available for the Equity Shares.

Mechanism for redressal of investor grievances

The agreement dated February 23, 2018 between the Registrar to the Issue, the Selling Shareholders and our Company provides for retention of records with the Registrar to the Issue for a period of at least three years from the last date of dispatch of the letters of Allotment, demat credit and refund orders to enable the investors to approach the Registrar to the Issue for redressal of their grievances.

All grievances may be addressed to the Registrar to the Issue with a copy to the relevant Designated Intermediary to whom the Bid cum Application Form was submitted. The Bidder should give full details such as name of the sole or first Bidder, Bid cum Application Form number, UPI ID (if applicable), Bidder DP ID, Client ID, PAN, date of the submission of Bid cum Application Form, address of the Bidder, number of the Equity Shares applied for and the name and address of the Designated Intermediary where the Bid cum Application Form was submitted by the Bidder and ASBA Account number (for Bidders other than RIBs bidding through the UPI Mechanism) in which the amount equivalent to the Bid Amount was blocked or UPI ID in case of RIBs applying through the UPI Mechanism. All grievances relating to Bids submitted with Registered Brokers, may be addressed to the Stock Exchanges, with a copy to the Registrar to the Issue.

Further, the Bidder shall also enclose a copy of the Acknowledgment Slip received from the Designated Intermediaries in addition to the information mentioned hereinabove.

Anchor Investors are required to address all grievances in relation to the Issue to the BRLM.

The Registrar to the Issue shall obtain the required information from the SCSBs for addressing any clarifications or grievances of ASBA Bidders. Our Company, the BRLM and the Registrar to the Issue accept no responsibility for errors, omissions, commission or any acts of SCSBs including any defaults in complying with its obligations under applicable SEBI ICDR Regulations. Investors can contact the Compliance Officer or the Registrar to the Issue in case of any pre-Issue or post-issue related problems such as non-receipt of letters of Allotment, non-credit of Allotted Equity Shares in the respective beneficiary account, non-receipt of refund intimations and non-receipt of funds by electronic mode.

Disposal of Investor Grievances by our Company

We estimate that the average time required by our Company or the Registrar to the Issue or the relevant designated intermediary, for the redressal of routine investor grievances shall be 10 Working Days from the date of receipt of the complaint. In case of non-routine complaints and complaints where external agencies are involved, our Company will seek to redress these complaints as expeditiously as possible.

Our Company has appointed a Stakeholders' Relationship Committee comprising of Ms. Madhavi Vakalaas the chairman and Venkata Mukunda Reddy Karriand Rajasekhar Reddy Kovvurias members. For details, please refer to the chapter titled "Our Management - Committees of the Board- Stakeholder Relationship Committee" on page 222 of this Red Herring Prospectus.

Our Company has appointed Narayana Rao Poluri, Company Secretary of our Company as Compliance Officer

for the Issue and he may be contacted in case of any pre- Issue or post- Issue related problems at the following address:

K.P.R Agrochem Limited

Door No. 8 – 256 Tata Nagar, Balabhadrapuram East Godavari – 533 343 Andhra Pradesh, India

Telephone: +91 8857 237 367/236 767

Fax: +91 8857 237 333 **E-mail:** ipo@kprgroup.net

Disposal of investor grievances by listed companies under same management as our Company

There is no listed company under the same management as our Company.

Changes in Auditors during the last three financial years and reasons thereof

Pursuant to the resolution passed at the annual general meeting held on September 24, 2016, M/s. MM REDDY & Co., Chartered Accountants was appointed as the Auditors of our Company having peer review certification issued by the ICAI. Prior to that, M/s. Tukaram & Co., Chartered Accountants was the auditors of our Company from August 14, 2015 to September 23, 2016 and M/s. Kumar & Giri, Chartered Accountants was the auditors of our Company since September 28, 2009.

Capitalisation of Reserves or Profits

Our Company has not revalued its assets since inception and has not issued any Equity Shares by capitalizing any revaluation reserves.

Revaluation of Assets

Our Company has not re-valued its assets since incorporation.

SECTION VIII - ISSUE RELATED INFORMATION

TERMS OF THE ISSUE

The Equity Shares being issued and transferred pursuant to this Issue are subject to the provisions of the Companies Act, the SEBI ICDR Regulations, SCRA, SCRR, the SEBI Listing Regulations, the Memorandum of Association and Articles of Association of our Company, the abridged prospectus, the terms of the Red Herring Prospectus, the Prospectus, Bid-cum-Application Form, the Revision Form, the CAN, the Allotment Advice and other terms and conditions as may be incorporated in the Allotment Advice, and other documents/certificates that may be executed in respect of the Issue. The Equity Shares shall also be subject to laws as applicable, guidelines, notifications and regulations relating to the issue of capital and listing and trading of securities issued from time to time by SEBI, Government of India, Stock Exchanges, ROC, RBI and / or other authorities, as in force on the date of the Issue and to the extent applicable.

Ranking of Equity Shares

The Equity Shares being issued and transferred shall be subject to the provisions of the Companies Act, Memorandum and Articles of Association, and shall rank pari passu in all respects with the other existing shares of our Company including in respect of the rights to receive dividends, if any. The Allottees of the Equity Shares in the Issue shall be entitled to dividends and other corporate benefits, if any, declared by our Company after the date of Allotment. For further details, see the section titled "Main Provisions of the Articles of Association" on page 594 of this Red Herring Prospectus.

Mode of payment of dividend

Our Company shall pay dividends, if declared, to the shareholders of our Company in accordance with the Dividend policy of our Company, provisions of the Companies Act, the Memorandum of Association and Articles of Association and the SEBI Listing Regulations. The declaration and payment of dividends will be recommended by our Board of Directors and our shareholders, in their discretion, and will depend on a number of factors, including but not limited to our earnings, capital requirements and overall financial condition. For further details, see the chapter titled "Dividend Policy" on page 255 and section titled "Main provisions of the Articles of Association" on page 594 respectively, of this Red Herring Prospectus.

Face Value and Issue Price

The face value of each Equity Share is \ref{thmu} 10. The Issue Price of Equity Shares is \ref{thmu} per Equity Share. The Anchor Investor Issue Price is \ref{thmu} per Equity Share. The Issue Price shall be determined by our Company and the Selling Shareholders in consultation with the BRLM.

At any given point of time there shall be only one denomination of Equity Shares, subject to applicable law.

The Price Band, the minimum bid lot and the discount, if any, to the Retail Individual Bidders and Eligible Employees, will be decided by our Company in consultation with the BRLM. The Price Band, the minimum bid lot and discount, ifany, to the Retail Individual Bidders and Eligible Employees, will be published by our Company at least five Working Days prior to the Bid/Issue Opening Date, in all editions of English national daily newspaper, Financial Express, all editions of Hindi national daily newspaper, Jansatta, and Kakinada editions of Telugu daily newspaper, Neti Andhra, (Telugu being the regional language of Andhra Pradesh, where our Registered Office is located), each with wide circulation, and shall be made available to the Stock Exchanges for the purpose of uploading on their websites. The Price Band, along with the relevant financial ratios calculated at the floor Price and at the Cap Price shall be pre-filled in the Bid-cum-Application Form available at the website of the Stock Exchanges.

Compliance with SEBI rules and regulations

Our Company shall comply with the applicable disclosure and accounting norms as specified by SEBI from time to time.

Rights of the Equity Shareholder

Subject to the applicable laws, rules, regulations and guidelines and the Articles of Association of our Company,

the equity shareholders of our Company shall have the following rights:

- the right to receive dividend, if declared;
- the right to attend general meetings and exercise voting powers, unless prohibited by law;
- the right to vote on a poll either in person or by proxy;
- the right to receive offers for rights shares and be allotted bonus shares, if announced;
- the right to receive surplus on liquidation subject to any statutory and other preferential claims being satisfied:
- the right of free transferability of Equity Shares, subject to applicable law, including RBI rules and regulations, if any; and
- such other rights, as may be available to a shareholder of a listed public company under the Companies
 Act, the terms of the SEBI Listing Regulations, and the Memorandum of Association and Articles of
 Association of our Company.

For a detailed description of the main provisions of the Articles of Association such as those dealing with voting rights, dividend, forfeiture and lien, transfer and transmission and / or consolidation / splitting, please refer to the section titled "Main Provisions of the Articles of Association" on page 594 of this Red Herring Prospectus.

Market Lot and Trading Lot

Pursuant to Section 29 of the Companies Act, 2013, the Equity Shares shall be Allotted only in dematerialised form. As per the SEBI ICDR Regulations, the trading of the Equity Shares shall only be in dematerialised form. In this context, two agreements have been signed amongst our Company, the respective Depositories and the Registrar to the Issue:

- Agreement dated September 21, 2015 among CDSL, our Company and the Registrar to the Issue; and
- Agreement dated October 19, 2012 among NSDL, our Company and the Registrar to the Issue

Since trading of the Equity Shares is in dematerialized mode, the tradable lot is one Equity Share. Allocation and allotment of Equity Shares through the Issue will be done only in electronic form, in multiple of one Equity Share, subject to a minimum allotment of [•] Equity Shares. For details of allocation and allotment, please refer to the chapter titled "Issue Procedure" on page 536 of this Red Herring Prospectus.

Joint Holders

Subject to our Articles, where two or more persons are registered as the holders of any Equity Shares, they shall be deemed to hold the same as joint-tenants with benefits of survivorship.

Jurisdiction

Exclusive jurisdiction for the purpose of the Issue is with the competent courts/authorities atHyderabad, India.

The Equity Shares have not been and will not be registered under the U.S. Securities Act or any state securities laws in the United States, and unless so registered, may not be offered or sold within the United States, except pursuant to an exemption from, or in a transaction not subject to, the registration requirements of the U.S. Securities Act and in accordance with any applicable U.S. state securities laws. The Equity Shares are being offered and sold outside the United States in "offshore transactions" in reliance on Regulation S under the U.S. Securities Act and the applicable laws of the jurisdiction where such offers and sales are made.

Nomination Facility to the Investor

In accordance with Section 72 of the Companies Act, 2013 read with Companies (Share Capital and Debentures) Rules, 2014, the sole or First Bidder, along with other joint Bidder, may nominate any one person in whom, in the event of the death of sole bidder or in case of joint Bidders, death of all the Bidders, as the case may be, the Equity Shares allotted, if any, shall vest. A person, being a nominee, entitled to the Equity Shares by reason of the death of the original holder(s), shall in accordance with Section 72 of the Companies Act, be entitled to the same advantages to which he or she would be entitled if he or she were the registered holder of the Equity Share(s). Where the nominee is a minor, the holder(s) may make a nomination to appoint, in the prescribed manner, any person to become entitled to equity share(s) in the event of his or her death during the

minority. A nomination shall stand rescinded upon a sale/ transfer/ alienation of equity share(s) by the person nominating. A buyer will be entitled to make a fresh nomination in the manner prescribed. Fresh nomination can be made only on the prescribed form available on request at our Company's Registered Office or to the Registrar and transfer agent of our Company.

Any person who becomes a nominee by virtue of the provisions of Section 72 of the Companies Act, 2013 shall upon the production of such evidence as may be required by the Board, elect either:

- 1. to register himself or herself as the holder of the Equity Shares; or
- 2. to make such transfer of the Equity Shares, as the deceased holder could have made.

Further, the Board may at any time give notice requiring any nominee to choose either to be registered himself or herself or to transfer the Equity Shares, and if the notice is not complied with within a period of ninety days, the Board may thereafter withhold payment of all dividends, bonuses or other monies payable in respect of the Equity Shares, if any, until the requirements of the notice have been complied with.

Since the allotment of Equity Shares in the Issue will be made only in dematerialized mode, there is no need to register a separate nomination with our Company. Nominations registered with respective depository participant of the applicant would prevail. If the investors require changing the nomination, they are requested to inform their respective depository participant.

Bidding Period

Bidders may submit their Bids only during the Bidding Period. The Bid/Issue Opening Date is Friday, June 28, 2019 and the Bid/Issue Closing Date is Tuesday, July 2, 2019. Our Company and the Selling Shareholders, in consultation with the BRLM, may consider closing the Bid/Issue Period for QIBs one Working Day prior to the Bid/Issue Closing Date in accordance with SEBI ICDR Regulations

Minimum Subscription

In the event our Company does not receive (i) a minimum subscription of 90% of the Fresh Issue, and (ii) a subscription in the Fresh Issue equivalent to minimum number of securities as specified in Rule 19(2)(b)(i) of the SCRR, including through devolvement of the Underwriters, as applicable, our Company shall forthwith refund the entire subscription amount received no later than 15 days from the Bid/Issue Closing Date, failing which, the directors of our Company who would be officers in default, shall jointly and severally be liable to repay that money with interest at the rate of 15% per annum.

The requirement for minimum subscription is not applicable to the Offer for Sale. In case of under subscription in the Issue, the Equity Shares in the Fresh Issue will be issued prior to the sale of Equity Shares in the Offer for Sale. Further, our Company and the Selling Shareholders, in consultation with the BRLM, reserve the right to not proceed with the Issue, for any reason, at any time, after the Bid/Issue Opening Date, but before the Allotment of the Equity Shares.

In case of non-receipt of minimum subscription, application money of Anchor Investors to be refunded shall be credited only to the bank account from which the subscription was remitted. Further, in accordance with Regulation 26(4) of the SEBI ICDR Regulations, our Company shall ensure that the number of prospective allottees to whom the Equity Shares will be Allotted will not be less than 1,000.

Arrangement for disposal of odd lot

Since our Equity Shares will be traded in dematerialised form only and the market lot for our Equity Shares will be one Equity Share, no arrangements for disposal of odd lots are required.

Retail Discount

The Retail Discount, if any, will be offered to Retail Individual Bidders at the time of making a Bid. Retail Individual Bidders bidding at a price within the Price Band can make the payment at the Bid Amount (which will be less Retail Discount) at the time of making a Bid. Retail Individual Bidders bidding at the Cut-Off Price have to ensure payment at the Cap Price, less Retail Discount, at the time of making a Bid. Retail Individual Bidders must ensure that the Bid Amount does not exceed ₹ 2,00,000. Retail Individual Bidders must mention

the Bid Amount while filling the Bid cum Application Form.

Employee Discount

The Employee Discount, if any, will be offered to Eligible Employees at the time of making a Bid. Eligible Employees bidding at a price within the Price Band can make the payment at the Bid Amount (which will be *less* Employee Discount), at the time of making a Bid. Eligible Employees bidding at the Cut-Off Price have to ensure payment at the Cap Price, *less* Employee Discount, at the time of making a Bid.

Restriction on Transfer of Equity Shares

Except for lock-in of pre-Issue equity shareholding, Promoters' minimum contribution, as detailed in the chapter "Capital Structure" on page 97 of this Red Herring Prospectus, and lock-in of Equity Shares Allotted to Anchor Investor for a period of 30 days from the date of Allotment and except as provided in the Articles of Association, there are no restrictions on transfers of Equity Shares. Further, there are no restrictions on transmission of Equity Shares and on their consolidation/splitting except as provided in the Articles of Association. Please refer to the section "Main Provisions of the Articles of Association" on page 594 of this Red Herring Prospectus.

Issue of Equity Shares in dematerialized form in the Issue

In accordance with the SEBI ICDR Regulations and Section 29 of the Companies Act, 2013, Equity Shares will be issued, transferred and Allotment shall be made only in the dematerialized form to the Allottees. Allottees will have the option to re-materialize the Equity Shares, if they so desire, as per the provisions of the Companies Act and the Depositories Act.

New Financial Instruments

As on the date of this Red Herring Prospectus, there are no outstanding warrants, new financial instruments or any rights, which would entitle the shareholders of our Company, including our Promoters, to acquire or receive any Equity Shares after the Issue.

Withdrawal of the Issue

Our Company and the Selling Shareholders, in consultation with the BRLM, reserves the right not to proceed with the Issue anytime after the Bid/Issue Opening Date but before the Allotment. In such an event, our Company would issue a public notice in the same newspapers, in which the pre-Issue advertisements were published, within two days of the Bid/Issue Closing Date, providing reasons for not proceeding with the Issue and the Stock Exchanges shall be informed promptly in this regard. The BRLM, through the Registrar to the Issue, shall notify the SCSBs to unblock the Bank Accounts of the ASBA Bidders within one Working Day from the date of receipt of such notification.

If our Company and the Selling Shareholders withdraw the Issue after the Bid/Issue Closing Date and thereafter determine that they will proceed with an initial public offering of the Company's Equity Shares, the Company shall file a fresh draft red herring prospectus with SEBI. Notwithstanding the foregoing, the Issue is also subject to obtaining (i) the final listing and trading approvals of the Stock Exchanges, which the Company shall apply for after the Allotment, and (ii) the final RoC approval of the Prospectus after it is filed with the RoC.

ISSUE STRUCTURE

Public Issue is of [•] Equity Shares of ₹ 10 each for cash at a price of ₹ [•] per Equity Share (including a share premium of ₹ [•] per Equity Share) aggregating up to ₹ [•] million (the "Issue"). The Issue consists of a Fresh Issue of [•] Equity Share aggregating up to ₹ 2,100.00 million and an Offer for Sale of up to 12,000,000 Equity Shares aggregating up to ₹ [•] million. The Issue comprises of a Net Issue of [•] Equity Shares to the Public and a reservation of [•] Equity Shares aggregating up to ₹ [•] million for subscription by Eligible Employees, not exceeding 5% of our post-Issue paid-up Equity Share capital. The Issue and the Net Issue will constitute [•] % and [•] % respectively, of the post-Issue paid-up Equity Share capital of our Company.

The Issue is being made through the Book Building Process:

| Particulars | Eligible Employees | QIBs ⁽¹⁾ | Non-Institutional Bidders | Retail Individual Bidders |
|---|--|--|---|--|
| Number of Equity Shares available for allocation ⁽²⁾ | Not more than [●] Equity Shares available for allocation | Upto [•] Equity Shares. | Not less than [●] Equity Shares or Net Issue less allocation to QIB Bidders and Retail Individual Bidders | Not less than [●] Equity Shares or Net Issue less allocation to QIB Bidders and Non Institutional Bidders |
| Percentage of Issue Size available for Allotment/Allocation | Approximately [●] % of the Net Issue | Upto 25% of the Net Issue shall be available for allocation to QIBs. However, 5% of the QIBcategory (excluding Anchor Investor Portion) shall be available for allocation proportionately to Mutual Funds only. Mutual Funds participating in the 5% Mutual Fund Portion will also be eligible for allocation in the remaining QIB Category. The unsubscribed portion in the Mutual Fund reservation will be available to other QIBs. | Not less than 35% of the Net Issue or the Issue less allocation to the QIB Bidders and Retail Individual Bidders | Not less than 40% of the Net Issue or the Issue less allocation to the QIB Bidders and Non Institutional Bidders |
| Basis of Allotment/Allocation if respective category is oversubscribed | Proportionate | Proportionate as follows: (excluding Anchor Investor Portion) (a) [•] Equity Shares shall be available for allocation on a proportionate basis to Mutual Funds; and (b) [•] Equity Shares shall be allotted on a proportionate basis to all QIBs including Mutual Funds receiving allocation as per (a) above. | Proportionate | Not less than the minimum Bid Lot (subject to availability of Equity Shares in the Retail Category), and the remaining available Equity Shares, if any, shall be allotted on a proportionate basis. For more details refer to the chapter "Issue Procedure" on page 536 of this Red Herring Prospectus |

| Particulars | Eligible Employees | QIBs ⁽¹⁾ | Non-Institutional Bidders | Retail Individual Bidders |
|----------------------------|--|--|--|---|
| | | [●] Equity Shares may be allocated on a discretionary basis to Anchor Investors | | |
| Minimum Bid | [●] Equity Shares and in multiples of [●] Equity Share thereafter. | Such number of Equity Shares that the Bid Amount exceeds ₹ 2,00,000 and in multiples of [•] Equity Shares thereafter | Such number of Equity Shares that the Bid Amount exceeds ₹ 2,00,000 and in multiples of [•] Equity Shares thereafter. | [●] Equity Shares and in multiples of [●] Equity Shares thereafter |
| Maximum Bid | Such number of Equity Shares so that the Bid Amount does not exceed ₹ 500,000 ^{(4) (5)} | Such number of Equity Shares in multiples of [•] Equity Shares so that the Bid does not exceed the Issue size, subject to applicable limits. | Such number of Equity Shares in multiples of [•] Equity Shares so that the Bid does not exceed the Issue size (excluding QIB portion), subject to applicable limits to the Bidder. | Such number of Equity Shares in multiples of [•] so as to ensure that the payment amount does not exceed ₹ 200,000. |
| Mode of Allotment | Through ASBA process Compulsorily in | Through ASBA process Compulsorily in | Through ASBA process Compulsorily in | Through ASBA process Compulsorily in |
| | dematerialised form. | dematerialized form | dematerialized form | dematerialized form |
| Bid Lot | [●] Equity Shares and in multiples of [●] Equity Shares thereafter. | [●] Equity Shares and in multiples of [●] Equity Shares thereafter | [●] Equity Shares and in multiples of [●] Equity Shares thereafter | [●] Equity Shares and in multiples of [●] Equity Shares thereafter |
| Allotment Lot | [•] Equity Shares and in multiples of one Equity Share thereafter. | [•] Equity Shares and in multiples of one thereafter | [•] Equity Shares and in multiples of one thereafter | [•] Equity Shares and in multiples of one thereafter |
| Trading Lot/ Market Lot | One Equity Share | One Equity Share | One Equity Share | One Equity Share |
| Who can Bid ⁽²⁾ | Eligible Employees | A mutual fund, venture capital investor registered with SEBI; a foreign institutional investor and subaccount (other than a sub-account which is a foreign corporate or foreign individual), registered with SEBI; FPIs other than Category III FPIs, FVCIs, AIFs, a public financial institution as defined in Section 2 (72) of the Companies Act, 2013; a scheduled commercial bank; a multilateral and bilateral development financial institution; a state industrial development corporation; an insurance company registered with the | Resident Indian individuals, HUFs (in the name of Karta), companies, corporate bodies, Eligible NRIs, Eligible QFIs, scientific institutions societies and trusts and any Category III FPIs registered with SEBI, which is a foreign corporate or foreign individual for Equity Shares such that the Bid Amount exceeds ₹ 200,000 in value | Resident Indian individuals (including HUF, applying through their Karta, minors applying through their natural guardian) and Eligible NRIs applying for Equity Shares such that the Bid Amount does not exceed ₹ 2,00,000 in value |

| Particulars | Eligible Employees | QIBs ⁽¹⁾ | Non-Institutional Bidders | Retail Individu Bidders | ıal |
|-------------------|-----------------------|------------------------------|------------------------------|----------------------------|-----|
| | 211111101000 | Insurance Regulatory | Diddelp | 2144015 | |
| | | and Development | | | |
| | | Authority (IRDA); | | | |
| | | provident funds with | | | |
| | | minimum corpus of ₹ | | | |
| | | 250 million: and | | | |
| | | pension funds with | | | |
| | | minimum corpus of ₹ | | | |
| | | 250 million: and | | | |
| | | National Investment | | | |
| | | Fund set up by | | | |
| | | resolution no. F.No. | | | |
| | | 2/3/2005-DDII dated | | | |
| | | November 23, 2005 | | | |
| | | of the Government of | | | |
| | | India published in the | | | |
| | | Gazette of India, | | | |
| | | Insurance funds set | | | |
| | | up and managed by | | | |
| | | army, navy or air | | | |
| | | force of the Union of | | | |
| | | India and Insurance | | | |
| | | funds set up and | | | |
| | | managed by the | | | |
| | | Department of Posts, | | | |
| | | Indiaand systemically | | | |
| | | important non – | | | |
| | | banking financial | | | |
| | | companies. | | | |
| Terms of Payment# | Full Bid Amount | shall be blocked by the SCSB | s in the bank account of | f the ASBA Bidder (otl | her |

Full Bid Amount shall be blocked by the SCSBs in the bank account of the ASBA Bidder (other than Anchor Investors) including UPI ID in case of RIBs, that is specified in the ASBA Form at the time of submission of the ASBA Form. (3)

- The Company and the Selling Shareholders in consultation withthe BRLM, may allocate up to 60% of the QIB Category to Anchor Investors at the Anchor Investor Issue Price, on a discretionary basis. One-third of the Anchor Investor Portion will be reserved for domestic Mutual Funds, subject to valid Bids being received at or above Anchor Investor Issue Price. For details, please refer to the chapter titled "Issue Procedure" on page 536 of this Red Herring Prospectus.
- This Issue is being made through the Book Building Process wherein upto 25% of the Net Issue will be available for allocation to QIBs on a proportionate basis, provided that the Anchor Investor Portion may be allocated on a discretionary basis. Further, not less than 35% of the Net Issue will be available for allocation on a proportionate basis to Non-Institutional Investors subject to valid Bids being received at or above the Issue Price. Further, not less than 40% of the Net Issue will be available for allocation to Retail Individual Bidders in accordance with SEBI ICDR Regulations, subject to valid Bids being received at or above the Issue Price. Further, [•] Equity Shares aggregating to ₹ [•] million will be available for allocation on a proportionate basis to Eligible Employees subject to valid Bids being received at or above the Issue Price.
- Full Bid Amount shall be payable by the Anchor Investors at the time of submission of the Bid cum Application Form. Any balance amount payable by the Anchor Investors, due to a difference between the Anchor Investor Issue Price and the Bid Amount paid by the Anchor Investors, shall be payable by the Anchor Investors within two Working Days of the Bid/Issue Closing Date.
- Eligible Employees Bidding in the Employee Reservation portion (if any) can Bid up to a Bid Amount of ₹ 500,000. However, a Bid by an Eligible Employee in the Employee Reservation Portion will be considered for allocation, in the first instance, for a Bid Amount of up to ₹ 200,000. In the event of under-subscription in the Employee Reservation Portion, the unsubscribed portion will be available for allocation and Allotment, proportionately to all Eligible Employees who have Bid in excess of ₹ 200,000 (net of Employee Discount), subject to the maximum value of Allotment made to such Eligible Employee not exceeding ₹ 500,000 (net of Employee Discount). Further, an Eligible Employee Bidding in the Employee Reservation Portion (if any) can also Bid under the Net Issue and such Bids will not be treated as multiple Bids. In the event of under-subscription in the Employee Reservation Portion (if any), the unsubscribed portion will be available for allocation and Allotment, proportionately to all Eligible Employees who have Bid in excess of ₹ 200,000 (net of Employee Discount), subject to the maximum value of Allotment made to such Eligible Employee not exceeding ₹ 500,000 (net of Employee Discount). The unsubscribed portion, if any, in the Employee Reservation Portion (after allocation over ₹ 200,000), shall be added to the Net Issue. In the event of undersubscription in the Net Issue, spill over to the extent of under-subscription shall be allowed from the Employee Reservation Portion. Subject to

valid Bids being received at or above the Issue Price, under-subscription (if any) in the Non-Institutional Portion or the Retail Portion would be allowed to be met with spill-over from other categories or a combination of categories at the discretion of our Company, in consultation with the BRLM and the Designated Stock Exchange, on a proportionate basis.

5. The Company and the Selling Shareholders in consultation with the BRLM, may, offer a discount to Retail Individual Bidders and Eligible Employees.

The SCSB shall be authorized to block such funds in the ASBA Account of the Bidder that are specified in the Bid cum Application Form.

Under- subscription, if any, in any category, except QIB Portion, would be met with spill-over from the other categories or a contribution of categories (including the Employee Reservation Portion) at the discretion of our Company in consultation with the BRLM and the Designated Stock Exchange. Our Company and the Selling Shareholders may in consultation with the BRLM offer a discount to Retail Individual Bidders ("Retail Discount") and Eligible Employees ("Employee Discount") in accordance with the SEBI ICDR Regulations.

Withdrawal of the Issue

Our Company and the Selling Shareholders, in consultation with the BRLM, reserve the right not to proceed with the Issue at any time after the Bid/Issue Opening Date but before Allotment. If our Company and the Selling Shareholders withdraw the Issue, our Company will issue a public notice within two days from the Bid/Issue Closing Date or such time as may be prescribed by SEBI, providing reasons for not proceeding with the Issue. The BRLM, through the Registrar to the Issue, will instruct the SCSBs to unblock the ASBA Accounts within one Working Day from the day of receipt of such instruction. The notice of withdrawal will be issued in the same newspapers where the pre-Issue advertisements have appeared and the Stock Exchanges will also be informed promptly.

If our Company and the Selling Shareholders withdraw the Issue after the Bid/ Issue Closing Date and thereafter determine that they will proceed with a public offering of Equity Shares, they will file a fresh draft red herring prospectus with SEBI and the Stock Exchanges.

Notwithstanding the foregoing, the Issue is also subject to obtaining (i) the final listing and trading approvals of the Stock Exchanges, which our Company will apply for only after Allotment and within six Working Days of the Bid Closing Date or such time period in accordance with SEBI ICDR Regulations; and (ii) the final RoC approval of the Prospectus.

Bid/Issue Period

| BID/ISSUE OPENS ON* | Friday, June 28, 2019 |
|--|--------------------------------------|
| BID/ ISSUE CLOSES ON** | Tuesday, July 2, 2019 |
| (FOR QIBS)** | Tuesday, July 2, 2019 |
| (FOR ALL OTHER BIDDERS) | Tuesday, July 2, 2019 |
| FINALISATION OF BASIS OF ALLOTMENT | On or about Friday, July 5, 2019 |
| INITIATION OF REFUNDS | On or about Monday, July 8, 2019 |
| CREDIT OF EQUITY SHARES TO DEPOSITORY ACCOUNTS | On or about Tuesday, July 9, 2019 |
| COMMENCEMENT OF TRADING | On or about Wednesday, July 10, 2019 |

^{*} Our Company and the Selling Shareholders, in consultation with the BRLM, may consider participation by Anchor Investors. The Anchor Investor Bidding Date shall be one Working Day prior to the Bid/Issue Opening Date.

This timetable, other than Bid/Issue Opening and Closing Dates, is indicative in nature and does not constitute any obligation or liability on our Company, the Selling Shareholders or the members of the Syndicate. While we will use best efforts to ensure that listing and trading of our Equity Shares on the Stock Exchanges commences within six Working Days of the Bid/ Issue Closing Date, the timetable may be subject to change for various reasons, including extension of the Bid/ Issue Period by our Company and the Selling Shareholders in consultation with the BRLM, due to the revision of the Price Band or any delays in receipt of final listing and trading approvals from the Stock Exchanges. The commencement of trading of the Equity Shares will be entirely at the discretion of the Stock Exchanges in accordance with applicable laws.

^{**} Our Company and the Selling Shareholders, in consultation with the BRLM, may decide to close the Bid/Issue Period for QIBs one Working Day prior to the Bid/Issue Closing Date, in accordance with the SEBI ICDR Regulations.

Except in relation to the Bids received from the Anchor Investors, Bids and any revision in Bids shall be accepted only between 10.00 a.m. and 5.00 p.m. (Indian Standard Time ("IST")) during the Bid/ Issue Period (except the Bid/ Issue Closing Date) at the bidding centres and the Designated Branches mentioned on the Bid cum Application Form or by members of the Syndicate at the specified location or by the Designated Intermediaries at the Broker Centre.

On the Bid/ Issue Closing Date, the Bids and any revision in the Bids shall be accepted only between 10.00 a.m. (IST) and 4.00 p.m. (IST) or such extended time as permitted by the Stock Exchanges, and as reported by the BRLM to the Stock Exchanges. On the Bid/ Issue Closing Date, extension of time may be granted by the Stock Exchanges only for uploading Bids received from Retail Individual Bidders after taking into account the total number of Bids received up to closure of timings for acceptance of Bid cum Application Forms as stated herein and reported by the BRLM to the Stock Exchanges. Due to the limitation of time available for uploading the Bids on the Bid/ Issue Closing Date, the Bidders are advised to submit the Bids one day prior to the Bid/ Issue Closing Date and, no later than 1.00 p.m. (Indian Standard Time) on the Bid/ Issue Closing Date. If a large number of Bids are received on the Bid/ Issue Closing Date, as is typically experienced in public issues, which may lead to some Bids not being uploaded due to lack of sufficient time to upload, such Bids that cannot be uploaded on the electronic bidding system will not be considered for allocation in the Issue. Our Company, the Selling Shareholders, the members of the Syndicate, the SCSBs and the Registered Brokers will not be responsible for any failure in uploading Bids due to faults in any hardware/software system or otherwise. Bids will be accepted only on the Working Days of the Bid/ Issue Period.

Our Company and the Selling Shareholders in consultation with the BRLM, reserve the right to revise the Price Band during the Bid/Issue Period, in accordance with the SEBI ICDR Regulations, provided that the Cap Price will be less than or equal to 120% of the Floor Price and the Floor Price will not be less than the face value of the Equity Shares. The revision in price brand shall not exceed 20% on either side i.e., the Floor Price can move up or down to the extent of 20% of the Floor Price and the Cap Price will be revised accordingly, but the floor price will not be less than the face vale of the Equity Shares.

In case of revision in the Price Band, the Bid/Issue Period will be extended for at least three additional Working Days after revision of Price Band subject to the Bid/Issue Period not exceeding 10 Working Days. Any revision in the Price Band and the revised Bid/Issue Period, if applicable, will be widely disseminated by notification to the Stock Exchanges, by issuing a press release and by indicating the change on the website of the members of the Syndicate and by intimation to SCSBs and the Designated Intermediaries.

In case of discrepancy in data entered in the electronic book vis-à-vis data contained in the Bid cum Application Form for a particular Bidder, the details as per the Bid file received from the Stock Exchanges shall be taken as the final data for the purpose of Allotment.

ISSUE PROCEDURE

All Bidders should review the General Information Document for Investing in public issues prepared and issued in accordance with the circular (CIR/CFD/DIL/12/2013) dated October 23, 2013 notified by SEBI and updated pursuant to the circular (CIR/CFD/POLICYCELL/11/2015) dated November 10, 2015, as amended as amended and modified by the circular (CIR/CFD/DIL/1/2016) dated January 1, 2016, and the circular (SEBI/HO/CFD/DIL/CIR/P/2016/26) dated January 21, 2016 notified by SEBI, ("General Information Document") included below under sub-section titled "— Part B— General Information Document", which highlights the key rules, processes and procedures applicable to public issues in general in accordance with the provisions of the Companies Act, the SCRA, the SCRR and the SEBI ICDR Regulations for all the Draft Red Herring Prospectus filed prior to November 10, 2018, to the extent applicable and the SEBI ICDR Regulations. The General Information Document has been updated to o reflect amendments to the SEBI ICDR Regulations and provisions of the Companies Act, 2013, to the extent applicable to a public issue and any other enactments and regulations. The General Information Document is also available on the websites of the Stock Exchanges and the BRLM. Please refer to the relevant portions of the General Information Document which are applicable to the Issue.

All Designated Intermediaries in relation to the Issue should ensure compliance with the SEBI circular (CIR/CFD/POLICYCELL/11/2015) dated November 10, 2015, as amended and modified by the SEBI circular (SEBI/HO/CFD/DIL/CIR/P/2016/26) dated January 21, 2016, in relation to clarifications on streamlining the process of public issue of equity shares and convertibles.

SEBI through its circular (SEBI/HO/CFD/DIL2/CIR/P/2018/138) dated November 01, 2018 and circular (SEBI/HO/CFD/DIL2/CIR/P/2019/50) dated April 3, 2019 has proposed to introduce an alternate payment mechanism using Unified Payments Interface ("UPI") and consequent reduction in timelines for listing in a phased manner. From January 1, 2019, the UPI mechanism for RIBs applying through Designated Intermediaries will be made effective along with the existing process and existing timeline of T+6 days. The same will continue for a period of three months or launch of five main board public issues, whichever is later ("UPI Phase I"). SEBI through its circular SEBI/HO/CFD/DIL2/CIR/P/2019/50 dated April 3, 2019 extend the timeline for implementation of UPI Phase I of the aforesaid Circular by 3 months i.e. till June 30, 2019. Thereafter, for application by RIBs through Designated Intermediaries, the existing process of physical movement of forms from Designated Intermediaries to SCSBs for blocking of funds will be discontinued and only the UPI mechanism with existing timeline of T+6 days will continue for a period of three months or launch of five main board public issues, whichever is later ("UPI Phase II"). Subsequently, the final reduced timeline will be made effective using the UPI mechanism for applications by RIBs ("UPI Phase III"), as may be prescribed by SEBI. This Issue will be under UPI Phase I.

Pursuant to the Securities and Exchange Board of India (Issue of Capital and Disclosure Requirements) (Fifth Amendment) Regulations, 2015, there have been certain changes in the issue procedure for initial public offerings including making ASBA process mandatory for all Bidders (except Anchor Investors), allowing registrar, share transfer agents, collecting depository participants and stock brokers to accept application forms. Further, SEBI, by its circular (CIR/CFD/POLICYCELL/11/2015) dated November 10, 2015, reduced the time taken for listing after the closure of an issue to six working days.

Please note that the information stated/covered in this chapter may not be complete and/or accurate and as such would be subject to modification/change. Our Company, the Selling Shareholders and the Syndicate would not be liable for any amendment, modification or change in applicable law, which may occur after the date of this Red Herring Prospectus. Bidders are advised to make their independent investigations and ensure that their Bids do not exceed the investment limits or maximum number of Equity Shares that can be held by them under applicable law or as specified in this Red Herring Prospectus and the Prospectus.

Part - A

Book Building Procedure

Pursuant to Rule 19(2)(b)(i) of the Securities Contracts (Regulation) Rules, 1957, as amended (the "SCRR"), the Issue is being made for at least 25% of the post-Issue paid-up Equity Share capital of our Company. This Issue is being made through the Book Building Process, wherein upto 25% of the Net Issue shall be allocated to QIBs on a proportionate basis, provided that our Company and the Selling Shareholders in consultation with the BRLM, may allocate upto 60% of the QIB portion to Anchor Investors at the Anchor Investor Issue Price, on a

discretionary basis, of which at least one third will be available for allocation to domestic Mutual Funds, subject to valid Bids being received from domestic Mutual Funds at or above the Anchor Investor Allocation Price. Further, 5% of the QIB Portion (excluding the Anchor Investor Portion) will be available for allocation on a proportionate basis to Mutual Funds only. The remainder will be available for allocation on a proportionate basis to all QIBs including Mutual Funds, subject to valid Bids being received at or above the Issue Price.

Further, not less than 35% of the Net Issue will be available for allocation on a proportionate basis to Non-Institutional Investors and not less than 40% of the Net Issue will be available for allocation on a proportionate basis to Retail Individual Bidders, in accordance with SEBI ICDR Regulations, subject to valid Bids being received at or above the Issue Price such that, subject to availability of Equity Shares, each Retail Individual Bidder shall be Allotted not less than the minimum Bid Lot, and the remaining Equity Shares, if available, shall be allotted to all Retail Individual Bidders on a proportionate basis. [●] Equity Shares aggregating up to ₹ [●] million shall be made available for allocation on a proportionate basis to the Eligible Employees bidding in the Employee Reservation Portion, subject to valid Bids being received at or above the Issue Price, net of Employee Discount, if any. However, the value of Allotment to any Eligible Employee shall not exceed ₹ 500,000. Allotment to an Eligible Employee in the Employee Reservation Portion may exceed ₹ 200,000 only in the event of an under subscription in the Employee Reservation Portion and such unsubscribed portion may be Allotted on a proportionate basis to Eligible Employees Bidding in the Employee Reservation Portion, subject to the total Allotment to an Eligible Employee not exceeding ₹ 500,000.

Subject to valid Bids being received at or above the Issue Price, undersubscription if any, in any category, except QIB Portion, would be allowed to be met with spill over from any other category or a combination of categories (including the Employee Reservation Portion) at the discretion of our Company in consultation with the BRLM and the Designated Stock Exchange. Under subscription, if any, in the Employee Reservation Portion will be added back to the Net Issue. Under subscription, if any, in the Net Issue would be allowed to be met with the Employee Reservation Portion.

The Equity Shares, on Allotment, shall be traded only in the dematerialized segment of the Stock Exchanges.

Unified Payments Interface

Bidders should note that the Equity Shares will be Allotted to all successful Bidders only in dematerialised form. The Bid cum Application Forms which do not have the details of the Bidders' depository account, including DP ID, Client ID and PAN and UPI ID (for RIB Bidders bidding using the UPI mechanism), shall be treated as incomplete and will be rejected. Bidders will not have the option of being Allotted Equity Shares in physical form.

Bid-cum-Application Form

All Bidders (other than Anchor Investors and RIBs bidding using the UPI Mechanism) are required to mandatorily participate in the Issue only through the ASBA process. Further Retail Individual Bidders may participate in the Issue through UPI by providing details about the bank account in the relevant space provided in the Bid cum Application Form and the Bid cum Application Forms that do not contain the UPI ID are liable to be rejected. Anchor Investors are not permitted to participate in the Issue through the ASBA process.

Copies of the ASBA Forms and the Abridged Prospectus will be available with the Designated Intermediaries at the Bidding Centres and the Registered Office of our Company. An electronic copy of the Bid-cum-Application Form will also be available on the websites of the SCSBs, the NSE (www.nseindia.com) and the BSE (www.bseindia.com) at least one day prior to the Bid/Issue Opening Date.Anchor Investor Application Forms shall be available at the office of the BRLM at least one day prior to the Anchor Investor Bid/Issue Period.

For Anchor Investors, the Bid cum Application Forms will be available at the offices of the BRLM.

Bidders (other than Anchor Investors) must compulsorily use the ASBA process to participate in the Issue. Anchor Investors are not permitted to participate in this Issue through the ASBA process.

Bidders (other than Anchor Investors and RIBs bidding using the UPI mechanism) must provide bank account details and authorisation by the ASBA bank account holder to block funds in their respective ASBA Accounts in the relevant space provided in the Bid cum Application Form and the Bid cum Application Form that does not

contain such detail are liable to be rejected.

RIB bidding using the UPI Mechanism must provide the UPI ID in the relevant space provided in the Bid cum Application Form and the Bid cum Application Form that does not contain the UPI ID are liable to be rejected.

Further, all such Bidders (other than Anchor Investors) shall ensure that their Bids are made on ASBA Forms bearing the stamp of a Designated Intermediary and submitted at the Bidding Centres only (except in case of electronic ASBA Forms) and the ASBA Forms not bearing such specified stamp are liable to be rejected. Additionally, ASBA Bidders must provide bank account details and authorization to block funds in the relevant space provided in the ASBA Form and ASBA Forms that do not contain such details are liable to be rejected. ASBA Bidders are also required to ensure that the ASBA Account has sufficient credit balance as an amount equivalent to the full Bid Amount can be blocked by the SCSB at the time of submitting the Bid.

The prescribed colour of the Bid-cum-Application Form for the various categories is as follows:

| Category | Colour of Bid-cum Application Form * |
|--|--------------------------------------|
| Resident Indians including resident QIBs, Non- Institutional Investors, Retail | White |
| Individual Bidders and Eligible NRIs applying on a non-repatriation basis | Willie |
| Non-Residents including FPIs and Eligible NRIs, applying on a repatriation | Blue |
| basis# | |
| Anchor Investors** | White |
| Eligible Employees bidding in the Employee Reservation Portion*** | Pink |

^{*}Excluding electronic Bid-cum-Application Form

Designated Intermediaries (other than SCSBs) shall submit/ deliver the Bid cum Application Form (except the Bid cum Application Form from a RIB bidding using the UPI mechanism) to the respective SCSB, where the Bidder has a bank account and shall not submit it to any non-SCSB bank or any Escrow Bank.

Who can Bid

In addition to the category of Bidders set forth under "Part B - General Information Document for Investing in Public Issues – Category of Investors Eligible to Participate in an Issue", the following persons are also eligible to invest in the Equity Shares under all applicable laws, regulations and guidelines, including:

- FPIs other than Category III foreign portfolio investor;
- Category III foreign portfolio investors, which are foreign corporates or foreign individuals only under the Non Institutional Investors (NIIs) category;
- Eligible Employees bidding in the Employee Reservation Portion; and
- Scientific and/or industrial research organisations authorised in India to invest in the Equity Shares.

Any other person eligible to Bid in this Issue, under the laws, rules, regulations, guidelines and polices applicable to them.

The Equity Shares offered in the Issue have not been and will not be registered under the U.S. Securities Act or any state securities laws in the United States, and unless so registered, may not be offered or sold within the United States, except pursuant to an exemption from, or in a transaction not subject to, the registration requirements of the U.S. Securities Act and in accordance with any applicable U.S. state securities laws. Accordingly, the Equity Shares are being offered and sold outside of the United States in "offshore transactions" in reliance on Regulation S under the U.S. Securities Act and the applicable laws of the jurisdiction where such offers and sales are made.

Participation by associates/ affiliates of Book Running Lead Manager and Syndicate Members

^{**}Bid-cum-Application Forms for Anchor Investors shall be available at the office of the BRLM

^{*}Electronic Bid cum Application forms will also be available for download on the website of NSE (www.nseindia.com) and BSE (www.bseindia.com).

^{***}The Bid cum Application Forms for Eligible Employees will be available only at our Registered Office.

The BRLM and the Syndicate Members shall not be allowed to participate by subscription in this Issue in any manner, except towards fulfilling their underwriting obligations. However, the associates and affiliates of the BRLM and the Syndicate Members may subscribe to or purchase the Equity Shares in the Issue, including in the QIB Portion or in the Non-Institutional Category as may be applicable to such Bidders, where the allocation is on a proportionate basis and such subscription may be on their own account or on behalf of their clients. All categories of investors, including associates or affiliates of the BRLM and Syndicate Members, shall be treated equally for the purpose of allocation to be made on a proportionate basis.

The BRLM and any persons related to the BRLM (other than the Mutual Fund sponsored by entities related to BRLM), or the Promoters and the Promoter Group cannot apply in the Issue under the Anchor Investor Portion.

Bids by Mutual Funds

With respect to Bids by Mutual Funds, a certified copy of their SEBI registration certificate must be lodged with the Bid cum Application Form. Failing this, our Company and the Selling Shareholders reserves the right to reject any Bid in whole or in part, in either case, without assigning any reason thereof.

Bids made by asset management companies or custodians of Mutual Funds shall specifically state names of the concerned schemes for which such Bids are made. In case of a Mutual Fund, a separate Bid can be made in respect of each scheme of the Mutual Fund registered with SEBI and such Bids in respect of more than one scheme of the Mutual Fund will not be treated as multiple Bids provided that the Bids clearly indicate the scheme concerned for which the Bid has been made.

No Mutual Fund scheme shall invest more than 10.00% of its net asset value in the equity shares or equity related instruments of any single company provided that the limit of 10.00% shall not be applicable for investments in index funds or sector or industry specific funds. No Mutual Fund under all its schemes should own more than 10.00% of any company's paid-up share capital carrying voting rights.

Bids by eligible NRIs

Eligible NRIs may obtain copies of Bid cum Application Form from the Designated Intermediaries. Eligible NRI Bidders bidding on a repatriation basis by using the Non-Resident Forms should authorize their SCSB to block their Non-Resident External ("NRE") accounts, or Foreign Currency Non-Resident ("FCNR") ASBA Accounts, and eligible NRI Bidders bidding on a non-repatriation basis by using Resident Forms should authorize their SCSB to block their Non-Resident Ordinary ("NRO") accounts for the full Bid Amount, at the time of the submission of the Bid cum Application Form.

Eligible NRIs Bidding on a repatriation basis are advised to use the Bid cum Application Form meant for Non-Residents (blue in colour).

Eligible NRIs Bidding on non-repatriation basis are advised to use the Bid cum Application Form for residents. (white in colour).

Pursuant to the provisions of the FEMA regulations, investments by NRIs under the Portfolio Investment Scheme ("PIS") is subject to certain limits, i.e., 10.00% of the paid-up equity share capital of the company. Such limit for NRI investment under the PIS route can be increased by passing a board resolution, followed by passing a special resolution by the shareholders, subject to prior intimation to the RBI. Our Company has not passed any such resolution to increase this limit.

Bids by FPIs and FIIs

In terms of the SEBI FPI Regulations, an FII which holds a valid certificate of registration from SEBI shall be deemed to be a registered FPI until the expiry of the block of three years for which fees have been paid as per the SEBI FII Regulations. Accordingly, such FIIs can participate in this Issue in accordance with Schedule 2 of the FEMA Regulations. An FII shall not be eligible to invest as an FII after registering as an FPI under the SEBI FPI Regulations. However, existing FIIs and their sub accounts may continue to buy, sell or deal in securities till the expiry of their existing SEBI registration. Further, a QFI who had not obtained a certificate of registration as an FPI could only continue to buy, sell or otherwise deal in securities until January 6, 2015. Hence, such QFIs who have not registered as FPIs under the SEBI FPI Regulations shall not be eligible to participate in this Issue.

In terms of the SEBI FPI Regulations, the purchase of Equity Shares and total holding by a single FPI or an investor group (which means the same set of ultimate beneficial owner(s) investing through multiple entities) must be below 10% of our post-Issue Equity Share capital. Further, in terms of the FEMA Regulations, the total holding by each FPI shall be below 10% of the total paid-up Equity Share capital of our Company and the total holdings of all FPIs put together shall not exceed 24% of the paid-up Equity Share capital of our Company. The aggregate limit of 24% may be increased up to the sectoral cap by way of a resolution passed by the Board of Directors followed by a special resolution passed by the Shareholders of our Company and subject to prior intimation to RBI. In terms of the FEMA Regulations, for calculating the aggregate holding of FPIs in a company, holding of all registered FPIs as well as holding of FIIs (being deemed FPIs) shall be included. The existing individual and aggregate investment limits an FII or sub account in our Company is 10% and 24% of the total paid-up Equity Share capital of our Company, respectively.

As per the circular issued by SEBI on November 24, 2014, these investment restrictions shall also apply to subscribers of offshore derivative instruments ("**ODIs**"). Two or more subscribers of ODIs having a common beneficial owner shall be considered together as a single subscriber of the ODI. In the event an investor has investments as a FPI and as a subscriber of ODIs, these investment restrictions shall apply on the aggregate of the FPI and ODI investments held in the underlying company.

Further, pursuant to the Master Directions on Foreign Investments in India issued by RBI dated January 4, 2018, as amended on April 6, 2018, the investments made by a SEBI registered FPI in a listed Indian company will be reclassified as FDI if the total shareholding increases to more than 10% of the total paid-up equity share capital on a fully diluted basis or 10% or more of the paid up value of each series of debentures or preference shares or warrants.

FPIs are permitted to participate in the Issue subject to compliance with conditions and restrictions which may be specified by the Government from time to time. FPIs who wish to participate in the Issue are advised to use the Bid cum Application Form for non-residents. FPIs are required to Bid through the ASBA process to participate in the Issue.

Subject to compliance with all applicable Indian laws, rules, regulations, guidelines and approvals in terms of Regulation 22 of the SEBI FPI Regulations, an FPI, other than Category III Foreign Portfolio Investors and unregulated broad based funds, which are classified as Category II Foreign Portfolio Investors by virtue of their investment manager being appropriately regulated, may issue or otherwise deal in offshore derivative instruments (as defined under the SEBI FPI Regulations as any instrument, by whatever name called, which is issued overseas by a FPI against securities held by it that are listed or proposed to be listed on any recognised stock exchange in India, as its underlying security) directly or indirectly, only if (i) such offshore derivative instruments are issued only to persons who are regulated by an appropriate regulatory authority; and (ii) such offshore derivative instruments are issued after compliance with 'know your client' norms. An FPI is also required to ensure that no further issue or transfer of any offshore derivative instrument is made by or on behalf of it to any persons that are not regulated by an appropriate foreign regulatory authority. Further, pursuant to a circular dated November 24, 2014 issued by the SEBI, FPIs are permitted to issue offshore derivative instruments only to subscribers that (i) meet the eligibility conditions setforth in regulation 4 of the SEBI FPI Regulations; and (ii) do not have "opaque structures", as defined under the SEBI FPI Regulations.

In case of bids made by FPIs, a verified true copy of the certificate of registration issued under the FPI Regulations is required to be attached along with the Bid cum Application form.

An FPI issuing offshore derivative instruments is also required to ensure that any transfer of offshore derivative instruments issued by or on its behalf, is carried out subject to inter alia the following conditions:

- (a) such offshore derivative instruments are transferred only to persons in accordance with Regulation 22(1) of the SEBI FPI Regulations; and
- (b) prior consent of the FPI is obtained for such transfer, except when the persons to whom the offshore derivative instruments are to be transferred to are pre-approved by the FPI.

All non-resident investors should note that refunds (in case of Anchor Investors), dividends and other distributions, if any, will be payable in Indian Rupees only and net of bank charges and commission.

Bids by SEBI registered VCFs, AIFs and FVCIs

The SEBI VCF Regulations and the SEBI FVCI Regulations inter alia prescribe the investment restrictions on the VCFs and FVCIs registered with SEBI. Further, the SEBI AIF Regulations prescribe, among others, the investment restrictions on AIFs. Accordingly, the holding by any individual VCF registered with SEBI in one venture capital undertaking should not exceed 25% of the corpus of the VCF. Further, VCFs and FVCIs can invest only up to 33.33% of the investible funds by way of subscription to an initial public offering.

Category I and II AIFs cannot invest more than 25% of the corpus in one investee company. A category III AIF cannot invest more than 10% of the investible funds in one investee company. A venture capital fund registered as a category I AIF, as defined in the SEBI AIF Regulations, cannot invest more than 1/3rd of its corpus by way of subscription to an initial public offering of a venture capital undertaking. Additionally, the VCFs which have not re-registered as an AIF under the SEBI AIF Regulations shall continue to be regulated by the SEBI VCF Regulations until the existing fund or scheme managed by the fund is wound up and such funds shall not launch any new scheme after the notification of the SEBI AIF Regulations.

All non-resident investors should note that refunds (in case of Anchor Investors), dividends and other distributions, if any, will be payable in Indian Rupees only and net of bank charges and commission, if any. Neither our Company, nor the Selling Shareholders nor the BRLM will be responsible for loss, if any, incurred by the Bidder on account of conversion of foreign currency.

Bids by provident funds/ pension funds

In case of Bids made by provident funds/pension funds, subject to applicable laws, with minimum corpus of ₹ 250 million, a certified copy of certificate from a chartered accountant certifying the corpus of the provident fund/ pension fund must be attached to the Bid cum Application Form. Failing this, our Company and Selling Shareholders reserves the right to reject any Bid, without assigning any reason thereof.

Bids by limited liability partnerships

In case of Bids made by limited liability partnerships registered under the Limited Liability Partnership Act, 2008, a certified copy of certificate of registration issued under the Limited Liability Partnership Act, 2008, must be attached to the Bid cum Application Form. Failing this, our Company and the Selling Shareholders reserves the right to reject any Bid without assigning any reason thereof.

Bids by Eligible Employeesapplying under the Employee Reservation Portion

The Bid must be for a minimum of [•] Equity Shares and in multiples of [•] Equity Shares thereafter so as to ensure that the Bid Amount payable by the Eligible Employee does not exceed ₹ 500,000 on a net (of Employee Discount, if any) basis. The Allotment in the Employee Reservation Portion will be on a proportionate basis. Eligible Employees under the Employee Reservation Portion may Bid at the Cut-off Price.

Bids under Employee Reservation Portion by Eligible Employees shall be:

- a. Made only in the prescribed Bid cum Application Form or Revision Form (i.e. pink colour form).
- b. The Bid must be for a minimum of [•] Equity Shares and in multiples of [•] Equity Shares thereafter so as to ensure that the Bid Amount payable by the Eligible Employee does not exceed ₹ 500,000 on a net (of Employee Discount, if any) basis. The maximum Bid in this category by an Eligible Employee cannot exceed ₹ 500,000 on a net (of Employee Discount, if any) basis.
- c. Allotment to an Eligible Employee in the Employee Reservation Portion will exceed ₹ 200,000 (which will be less Employee Discount) only in the event of an under-subscription in the Employee Reservation Portion and such unsubscribed portion may be Allotted on a proportionate basis to Eligible Employees Bidding in the Employee Reservation Portion, subject to the total Allotment to an Eligible Employee not exceeding ₹ 500,000 (which will be less Employee Discount).
- d. Eligible Employees should mention their employee number at the relevant place in the Bid cum Application Form.
- e. The Bidder should be an Eligible Employee as defined above. In case of joint bids, the first Bidder shall be an Eligible Employee.
- f. Only Eligible Employees would be eligible to apply in this Issue under the Employee Reservation Portion

- g. Bids by Eligible Employees will have to Bid like any other Bidder. Only those Bids, which are received at or above the Issue Price, would be considered for Allotment under this category.
- h. Eligible Employees can apply at Cut-off Price.
- i. Bid by Eligible Employees can be made also in the "Net Issue to the Public" and such Bids shall not be treated as multiple Bids.
- j. If the aggregate demand in this category is less than or equal to [●] Equity Shares at or above the Issue Price, full allocation shall be made to the Eligible Employees to the extent of their demand.
- k. Under-subscription, if any, in the Employee Reservation Portion will be added back to the Net Issue. In case of under-subscription in the Net Issue, spill over to the extent of under-subscription shall be permitted from the Employee Reservation Portion subject.

If the aggregate demand in this category is greater than [●] Equity Shares at or above the Issue Price, the allocation shall be made on a proportionate basis. For the method of proportionate basis of allocation, refer to "Issue Procedure- Allotment Procedure and "Basis of Allotment" on page 536 of this Red Herring Prospectus.

Bids under Power of Attorney

In case of Bids made pursuant to a power of attorney or by limited companies, corporate bodies, registered societies, FIIs, FPIs, Mutual Funds, Eligible QFIs, insurance companies, insurance funds set up by the army, navy or air force of the Union of India, insurance funds set up by the Department of Posts, India or the National Investment Fund, provident funds with a minimum corpus of ₹ 250 million and pension funds with a minimum corpus of ₹ 250 million and pension funds with a minimum corpus of ₹ 250 million (in each case, subject to applicable laws and in accordance with their respective constitutional documents), a certified copy of the power of attorney or the relevant resolution or authority, as the case may be, along with a certified copy of the memorandum of association and articles of association and/or bye laws, as applicable must be lodged along with the Bid cum Application Form. Failing this, our Companyand the Selling Shareholders reserves the right to accept or reject any Bid in whole or in part, in either case, without assigning any reasons thereof.

Bids by SCSBs

SCSBs participating in the Issue are required to comply with the terms of the SEBI circulars dated September 13, 2012 and January 2, 2013. Such SCSBs are required to ensure that for making applications on their own account using ASBA, they should have a separate account in their own name with any other SEBI registered SCSBs. Further, such account shall be used solely for the purpose of making application in public issues and clear demarcated funds should be available in such account for ASBA applications.

Bids by banking companies

In case of Bids made by banking companies registered with the RBI, certified copies of: (i) the certificate of registration issued by the RBI, and (ii) the approval of such banking company's investment committee are required to be attached to the Bid cum Application Form, failing which our Company and the Selling Shareholders reserves the right to reject any Bid by a banking company, without assigning any reason thereof.

The investment limit for banking companies in non-financial services companies as per the Banking Regulation Act, 1949, as amended (the "Banking Regulation Act"), and the Master Direction – Reserve Bank of India (Financial Services provided by Banks) Directions, 2016, is 10% of the paid-up share capital of the investee company or 10% of the banks' own paid-up share capital and reserves, whichever is less. Further, the aggregate investment by a banking company in subsidiaries and other entities engaged in financial and non-financial services company cannot exceed 20.00% of the bank's paid-up share capital and reserves. A banking company may hold up to 30% of the paid-up share capital of the investee company with the prior approval of the RBI provided that the investee company is engaged in non-financial activities in which banking companies are permitted to engage under the Banking Regulation Act.

A banking company would require a prior approval of RBI to make investment in a non-financial services company in excess of 10% of such investee company's paid up share capital as stated in the Reserve Bank of India (Financial Services provided by Banks) Directions, 2016. Further, the aggregate investment by a banking company in subsidiaries and other entities engaged in financial and non-financial services company cannot exceed 20% of the investee company's paid-up share capital and reserves.

Bids by insurance companies

In case of Bids made by insurance companies registered with the IRDA, a certified copy of certificate of registration issued by IRDA must be attached to the Bid cum Application Form. Failing this, our Company and the Selling Shareholders reserves the right to reject any Bid without assigning any reason thereof.

Insurance companies participating in this Issue, shall comply with all applicable regulations, guidelines and circulars issued by IRDA from time to time including the Insurance Regulatory and Development Authority (Investment) Regulations, 2016 ("IRDA Investment Regulations").

Bids by OCBs

In accordance with RBI regulations, OCBs cannot participate in the Issue.

Bids by Anchor Investors

In accordance with the SEBI ICDR Regulations, the key terms for participation by Anchor Investors are provided below.

- (i) Anchor Investor Application Forms will be made available for the Anchor Investor Portion at the office of the BRLM.
- (ii) The Bid must be for a minimum of such number of Equity Shares so that the Bid Amount exceeds ₹ 100.00 million. A Bid cannot be submitted for over 60.00% of the QIB Portion. In case of a Mutual Fund, separate Bids by individual schemes of a Mutual Fund will be aggregated to determine the minimum application size of ₹ 100.00 million.
- (iii) One-third of the Anchor Investor Portion will be reserved for allocation to domestic Mutual Funds, subject to valid Bids being received from domestic Mutual Funds at or above the Anchor Investor Allocation Price.
- (iv) Bidding for Anchor Investors will open one (1) Working Day before the Bid/Issue Opening Date, i.e., the Anchor Investor Bid/Issue Period, and will be completed on the same day.
- (v) Our Company and the Selling Shareholders, in consultation with the BRLM, will finalize allocation to the Anchor Investors on a discretionary basis, provided that the minimum number of Allottees in the Anchor Investor Portion will not be less than:
 - (a) maximum of two Anchor Investors, where allocation under the Anchor Investor Portion is up to ₹100.00 million:
 - (b) minimum of two and maximum of 15 Anchor Investors, where the allocation under the Anchor Investor Portion is more than ₹ 100.00 million but up to ₹ 2,500.00 million, subject to a minimum Allotment of ₹ 50.00 million per Anchor Investor; and
 - (c) in case of allocation above $\not\in$ 2,500.00 million under the Anchor Investor Portion, a minimum of five such investors and a maximum of 15 Anchor Investors for allocation up to $\not\in$ 2,500.00 million, and an additional 10 Anchor Investors for every additional $\not\in$ 250.00 million, subject to minimum allotment of $\not\in$ 50.00 million per Anchor Investor.
- (vi) Allocation to Anchor Investors will be completed within the Anchor Investor Bid/Issue Period. The number of Equity Shares allocated to Anchor Investors and the price at which the allocation is made will be made available in the public domain by the BRLM before the Bid/Issue Opening Date, through intimation to the Stock Exchanges.
- (vii) Anchor Investors cannot withdraw or lower the size of their Bids at any stage after submission of the Bid.
- (viii) If the Issue Price is greater than the Anchor Investor Allocation Price, the additional amount being the difference between the Issue Price and the Anchor Investor Allocation Price will be payable by the Anchor Investors on the Anchor Investor Pay-in Date specified in the CAN. If the Issue Price is lower than the Anchor Investor Allocation Price, Allotment to successful Anchor Investors will be at the higher price, i.e., the Anchor Investor Issue Price.

- (ix) Equity Shares Allotted in the Anchor Investor Portion will be locked in for a period of 30 days from the date of Allotment.
- (x) The BRLM, our Promoter, members of the Promoter Group or any person related to them (except for Mutual Funds sponsored by entities related to the BRLM) will not participate in the Anchor Investor Portion. The parameters for selection of Anchor Investors will be clearly identified by the BRLM, and made available as part of the records of the BRLM for inspection by SEBI.
- (xi) Bids made by QIBs under both the Anchor Investor Portion and the Net QIB Portion will not be considered multiple Bids.
- (xii) For more information, please refer "Issue Procedure Part B: General Information Document for Investing in Public Issues Section 7: Allotment Procedure and Basis of Allotment Allotment to Anchor Investor" on page 581 of this Red Herring Prospectus.

Payment by Anchor Investors into the Escrow Account

Anchor Investors are not permitted to Bid in the Issue through the ASBA process. Instead, Anchor Investors should transfer their Bid Amount (through direct credit, RTGS or NEFT) in the Escrow Account in favour of:

- a. In case of resident Anchor Investors: "KPR Agrochem Anchor Investor R"
- b. In case of Non-Resident Anchor Investors: "KPR Agrochem Anchor Investor NR"

Bidders should note that the escrow mechanism is not prescribed by SEBI and has been established as an arrangement between our Company, the Selling Shareholders, the Syndicate, the Escrow Collection Banks and the Registrar to the Issue to facilitate collections from the Bidders.

The above information is given for the benefit of Bidders. Our Company, our Directors, the officers of our Company, the Selling Shareholders and the members of the Syndicate are not liable for any amendments or modification or changes in applicable laws or regulations, which may occur after the date of this Red Herring Prospectus. Bidders are advised to make their independent investigations and ensure that the number of Equity Shares Bid for do not exceed the number of Equity Shares that can be held by them under applicable limits under laws or regulations.

Public announcement upon filing of the DRHP.

The Company, on the day following the date of, filing the Draft Red Herring Prospectus with SEBI, had made a public announcement in all editions of English national daily newspaper, Financial Express, all editions of Hindi national daily newspaper, Jansatta, and Kakinada editions of Telugu daily newspaper, Neti Andhra, (Telugu being the regional language of Andhra Pradesh, where our Registered Office is located), each with wide circulation, disclosing that the DRHP had been filed with SEBI and invited the public to give their comments to SEBI in respect of disclosures made in the Draft Red Herring Prospectus.

Pre- Issue Advertisement

Subject to Section 30 of the Companies Act, 2013, our Company shall, after registering the Red Herring Prospectus with the RoC, publish a pre-Issue advertisement, in the form prescribed by the SEBI ICDR Regulations, in all editions of English national daily newspaper, Financial Express, all editions of Hindi national daily newspaper, Jansatta, and Kakinada editions of Telugu daily newspaper, Neti Andhra, (Telugu being the regional language of Andhra Pradesh, where our Registered Office is located), each with wide circulation. In the pre-Issue advertisement, we shall state the Bid/Issue Opening Date, the Bid/Issue Closing Date and the QIB Bid/Issue Closing Date. This advertisement, subject to the provisions of Section 30 of the Companies Act, shall be in the format prescribed in Part A of Schedule XIII of the SEBI ICDR Regulations.

Information for Bidders

In addition to the instructions provided to Bidders set forth in the sub-section "Issue Procedure – Part B – General Information Document for Investing in Public Issues" on page 553 of this Red Herring Prospectus, Bidders are requested to note the following additional information in relation to the Issue.

- 1. The relevant Designated Intermediary will enter each Bid option into the electronic Bidding system as a separate Bid and generate an acknowledgement slip ("Acknowledgement Slip"), for each price and demand option and give the same to the Bidder. Therefore, a Bidder can receive up to three Acknowledgement Slips for each Bid cum Application Form. It is the Bidder's responsibility to obtain the Acknowledgment Slip from the relevant Designated Intermediary. The registration of the Bid by the Designated Intermediary does not guarantee that the Equity Shares shall be allocated/Allotted. Such Acknowledgement will be non-negotiable and by itself will not create any obligation of any kind. When a Bidder revises his or her Bid, he /she shall surrender the earlier Acknowledgement Slip and may request for a revised Acknowledgment Slip from the relevant Designated Intermediary as proof of his or her having revised the previous Bid.
- 2. In relation to electronic registration of Bids, the permission given by the Stock Exchanges to use their network and software of the electronic bidding system should not in any way be deemed or construed to mean that the compliance with various statutory and other requirements by our Company, the Selling Shareholders and/or the BRLM are cleared or approved by the Stock Exchanges; nor does it in any manner warrant, certify or endorse the correctness or completeness of compliance with the statutory and other requirements, nor does it take any responsibility for the financial or other soundness of our Company, the management or any scheme or project of our Company; nor does it in any manner warrant, certify or endorse the correctness or completeness of any of the contents of the Draft Red Herring Prospectus or the Red Herring Prospectus; nor does it warrant that the Equity Shares will be listed or will continue to be listed on the Stock Exchanges.
- 3. In the event of an upward revision in the Price Band, Retail Individual Bidders who had Bid at Cut-off Price could either (i) revise their Bid or (ii) shall make additional payment based on the cap of the revised Price Band (such that the total amount i.e., original Bid Amount plus additional payment does not exceed ₹ 200,000 if the Bidder wants to continue to Bid at Cut-off Price). The revised Bids must be submitted to the same Designated Intermediary to whom the original Bid was submitted. If the total amount (i.e., the original Bid Amount plus additional payment) exceeds ₹ 200,000, the Bid will be considered for allocation under the Non-Institutional Portion. If, however, the Retail Individual Bidder does not either revise the Bid or make additional payment and the Issue Price is higher than the cap of the Price Band prior to revision, the number of Equity Shares Bid for shall be adjusted downwards for the purpose of allocation, such that no additional payment would be required from the Retail Individual Bidder and the Retail Individual Bidder is deemed to have approved such revised Bid at Cut-off Price.
- 4. In the event of a downward revision in the Price Band, Retail Individual Bidders who have bid at Cut off Price may revise their Bid; otherwise, the excess amount paid at the time of Bidding would be unblocked after Allotment is finalised.
- 5. Any revision of the Bid shall be accompanied by instructions to block the incremental amount, if any, to be paid on account of the upward revision of the Bid.

Signing of the Underwriting Agreement and the RoC Filing

- 1. Our Company, the Selling Shareholders and the Syndicate intend to enter into an Underwriting Agreement after the finalisation of the Issue Price.
- 2. After signing the Underwriting Agreement, an updated Red Herring Prospectus will be filed with the RoC in accordance with applicable law, which then would be termed as the 'Prospectus'. The Prospectus will contain details of the Issue Price, the Anchor Investor Issue Price, Issue size, and underwriting arrangements and will be complete in all material respects.

General Instructions

In addition to the general instructions provided in the sub-section titled "Part B – General Information Document for Investing in Public Issues" on page 553 of this Red Herring Prospectus, Bidders are requested to note the additional instructions provided below.

Do's:

1. Check if you are eligible to apply as per the terms of this Red Herring Prospectus and under applicable law, rules, regulations, guidelines and approvals;

- 2. Ensure that you have Bid within the Price Band;
- 3. Read all the instructions carefully and complete the Bid cum Application Form;
- 4. Ensure that the details about the PAN, DP ID and Client ID are correct and the Bidders depository account is active, as Allotment of the Equity Shares will be in the dematerialised form only;
- 5. Ensure that your Bid cum Application Form bearing the stamp of a Designated Intermediary is submitted to the Designated Intermediary at the Bidding Centre within the prescribed time;
- 6. In case of joint Bids, ensure that the first applicant is the ASBA Account holder, and also signs the Bid cum Application Form (for all Bidders other than RIBs bidding using the UPI mechanism);
- 7. Ensure that you have mentioned the correct ASBA Account number (for all Bidders other than RIBs bidding using the UPI mechanism) in the Bid cum Application Form;
- 8. RIBs bidding using the UPI mechanism should ensure that the correct UPI ID is mentioned in the Bid cum Application Form;
- 9. RIBs bidding shall ensure that the bank, with which it has its bank account, where the funds equivalent to the application amount are available for blocking is UPI 2.0 certified by NPCI;
- 10. All Bidders (other than Anchor Investors) should submit their Bids through the ASBA process only;
- 11. Ensure that you request for and receive a stamped acknowledgement of the Bid cum Application Form for all your Bid options from the concerned Designated Intermediary;
- 12. Ensure that you have funds equal to the Bid Amount in the ASBA Account before submitting the Bid cum Application Form under the ASBA process to any of the Designated Intermediaries;
- 13. Ensure that you submit revised Bids to the same Designated Intermediary, through whom the original Bid was placed and obtain a revised acknowledgment;
- 14. With respect to Bids by SCSBs, ensure that you have a separate account in your own name with any other SCSB having clear demarcated funds for applying under the ASBA process and that such separate account (with any other SCSB) is used as the ASBA Account with respect to your Bid;
- 15. maintained with the SCSB before submitting the ASBA Form to any of the Designated Intermediaries;
- 16. With respect to non-ASBA Bids, ensure that the full Bid Amount is paid for the Bids and with respect to ASBA Bids, ensure funds equivalent to the Bid Amount are blocked;
- 17. Instruct your respective banks to not release the funds blocked in the ASBA Account under the ASBA process;
- 18. Submit revised Bids to the same Designated Intermediary, as applicable, through whom the original Bid was placed and obtain a revised Acknowledgement Slip;
- 19. Except for Bids (i) on behalf of the Central or State Governments and the officials appointed by the courts, who, in terms of a SEBI circular dated June 30, 2008, may be exempt from specifying their PAN for transacting in the securities market; (ii) Bids by persons resident in the state of Sikkim, who, in terms of a SEBI circular dated July 20, 2006; and (iii) any other category of Bidders, including without limitation, multilateral/ bilateral institutions, which are exempted from specifying, may be exempted from specifying their PAN for transacting in the securities market, for Bids of all values, ensure that you have mentioned your PAN allotted under the Income Tax Act in the Bid cum Application Form. The exemption for the Central or the State Government and officials appointed by the courts and for investors residing in the State of Sikkim is subject to (a) the Demographic Details received from the respective depositories confirming the exemption granted to the beneficiary owner by a suitable description in the PAN field and the beneficiary account remaining in "active status"; and (b) in the case of residents of Sikkim, the address as per the Demographic Details evidencing the same. All other applications in which PAN is not mentioned will be rejected;
- 20. Ensure that Anchor Investors submit their Anchor Investor Application Form only to the BRLM;

- 21. Ensure that the Demographic Details are updated, true and correct in all respects;
- 22. Ensure that thumb impressions and signatures other than in the languages specified in the Eighth Schedule to the Constitution of India are attested by a Magistrate or a Notary Public or a Special Executive Magistrate under official seal;
- 23. Ensure that the signature of the First Bidder in case of joint Bids, is included in the Bid cum Application Forms;
- 24. Ensure that the name(s) given in the Bid cum Application Form is/are exactly the same as the name(s) in which the beneficiary account is held with the Depository Participant. In case of joint Bids, the Bid cum Application Form should contain only the name of the First Bidder whose name should also appear as the first holder of the beneficiary account held in joint names;
- 25. Ensure that the correct investor category and the investor status is indicated in the Bid cum Application Form;
- 26. Ensure that in case of Bids under power of attorney or by limited companies, corporates, trust etc., relevant documents, including a copy of the power of attorney, are submitted;
- 27. Ensure that Bids submitted by any person outside India should be in compliance with applicable foreign and Indian laws;
- 28. Ensure that the depository account is active, the correct DP ID, Client ID and the PAN are mentioned in their Bid cum Application Form and that the name of the Bidder, the DP ID, Client ID and the PAN entered into the online IPO system of the Stock Exchanges by the relevant Designated Intermediary, as applicable, matches with the name, DP ID, Client ID and PAN available in the Depository database;
- 29. Ensure that where the Bid cum Application Form is submitted in joint names, the beneficiary account is also held in the same joint names and such names are in the same sequence in which they appear in the Bid cum Application Form;
- 30. Ensure that while Bidding through a Designated Intermediary, the Bid cum Application Form (other than for Anchor Investors) is submitted to a Designated Intermediary in a Bidding Centre and in case of Bidding through a Designated Intermediary (other than for Anchor Investors and RIBs bidding through the UPI mechanism) the SCSB where the ASBA Account, as specified in the ASBA Form, is maintained has named at least one branch at that location for the Designated Intermediary to deposit ASBA Forms (a list of such branches is available on the website of SEBI at www.sebi.gov.in) or such other websites as updated from time to time;
- 31. Ensure that you have correctly signed the authorisation/ undertaking box in the Bid cum Application Form or have otherwise provided an authorisation to the SCSB or Sponsor Bank, as applicable, via the electronic mode, for blocking funds in the ASBA Account equivalent to the Bid Amount mentioned in the Bid cum Application Form at the time of submission of the Bid;
- 32. For RIBs bidding using the UPI mechanism, ensure that you approve the Mandate Request generated by the Sponsor Bank to authorise blocking of funds equivalent to application amount and subsequent debit of funds in case of allotment, in a timely manner;
- 33. RIBs shall ensure that details of the Bid are reviewed and verified by opening the attachment in the UPI Mandate Request and then proceed to authorise the UPI Mandate Request using his/her UPI PIN. Upon the authorization of the mandate using his/her UPI PIN, an RIB may be deemed to have verified the attachment containing the application details of the RIB in the UPI Mandate Request and have agreed to block the entire Bid Amount under the UPI mechanism, as mentioned in the Bid Cum Application Form;
- 34. RIBs bidding using the UPI mechanism should mention valid UPI ID of only the Applicant (in case of single account) and of the first Applicant (in case of joint account) in the Bid cum Application Form;
- 35. RIBs bidding using the UPI mechanism, who have revised their Bids subsequent to making the initial Bid, should also approve the revised Mandate Request generated by the Sponsor Bank to authorise blocking of funds equivalent to the revised Bid Amount and subsequent debit of funds in case of

- allotment in a timely manner; and Bids by Eligible NRIs and HUFs for a Bid Amount of less than ₹ 200,000 would be considered under the Retail Portion, and Bids for a Bid Amount exceeding ₹ 200,000 would be considered under the Non-Institutional Portion, for the purposes of allocation in the Issue.
- 36. In relation to the ASBA Bids, ensure that you receive an acknowledgement from the Designated Branch of the Designated Intermediary, for the submission of your ASBA Form.

The Bid cum Application Form is liable to be rejected if the above instructions, as applicable, are not complied with.

Don'ts:

- 1. Do not Bid for lower than the minimum Bid size;
- 2. Do not Bid/revise Bid Amount to less than the Floor Price or higher than the Cap Price;
- 3. Do not Bid on another Bid cum Application Form or the Anchor Investor Application Form, as the case maybe, after you have submitted a Bid to a Designated Intermediary;
- 4. Do not pay the Bid Amount in cash, by money order, cheques or demand drafts or by postal order or by stock invest;
- 5. Do not send Bid cum Application Forms by post; instead submit the same to the Designated Intermediary only;
- 6. Anchor Investors should not Bid through the ASBA process;
- 7. Do not submit the Bid cum Application Forms to any non-SCSB bank or our Company;
- 8. Do not Bid on a physical ASBA Form that does not have the stamp of a Designated Intermediary;
- 9. Do not Bid at Cut-off Price in case of Bids by QIBs and Non-Institutional Investors;
- 10. Do not fill up the Bid cum Application Form such that the Equity Shares Bid for exceeds the Issue size and/or investment limit or maximum number of the Equity Shares that can be held under the applicable laws or regulations or maximum amount permissible under the applicable regulations or under the terms of this Red Herring Prospectus;
- 11. If you are a Non-Institutional Investor or a Retail Individual Bidder, do not submit your Bid after 3.00 pm on the Bid/Issue Closing Date;
- 12. If you are a QIB, do not submit your Bid after 3.00 p.m. on the QIB Bid/ Issue Closing Date;
- Do not instruct your respective banks to release the funds blocked in the ASBA Account under the ASBA process;
- 14. Do not Bid for a Bid Amount exceeding ₹ 200,000 for Bids by Retail Individual Bidders and ₹ 500,000 for Bids by Eligible Employees Bidding in the Employee Reservation Portion;
- 15. Do not submit the General Index Register (GIR) number instead of the PAN;
- 16. Do not submit incorrect UPI ID details if you are a RIB bidding through the UPI mechanism;
- 17. Do not submit incorrect details of the DP ID, Client ID and PAN or provide details for a beneficiary account which is suspended or for which details cannot be verified by the Registrar to the Issue;
- 18. Do not submit the Bid without ensuring that funds equivalent to the entire Bid Amount are available for blocking in the relevant ASBA Account;
- 19. Do not submit more than one Bid cum Application Form per ASBA Account;

- 20. Do not submit more than one Bid cum Application Form for each UPI ID in case of RIBs bidding through the Designated Intermediaries using the UPI mechanism. If you are an Eligible Employee bidding under the Employee Reservation Portion, do not use the UPI mechanism to submit a Bid;
- 21. Do not submit Bids to a Designated Intermediary at a location other than Specified Locations;
- 22. Do not withdraw your Bid or lower the size of your Bid (in terms of quantity of the Equity Shares or the Bid Amount) at any stage, if you are a QIB or a Non-Institutional Investor;
- 23. Do not submit Bids on plain paper or on incomplete or illegible Bid cum Application Forms or on Bid cum Application Forms in a colour prescribed for another category of Bidder;
- 24. Do not submit a Bid in case you are not eligible to acquire Equity Shares under applicable law or your relevant constitutional documents or otherwise;
- 25. Do not link the UPI ID with a bank account maintained with a bank that is not UPI 2.0 certified by the NPCI in case of Bids submitted by RIB Bidder using the UPI mechanism;
- 26. Do not Bid on another Bid cum Application Form and the Anchor Investor Application Form, as the case may be, after you have submitted a Bid to any of the Designated Intermediaries;
- 27. Do not Bid if you are not competent to contract under the Indian Contract Act, 1872 (other than minors having valid depository accounts as per Demographic Details provided by the depository);
- 28. Do not submit a Bid cum Application Form with third party ASBA bank account or third party UPI ID (in case of in case of Bids submitted by RIB Bidder using the UPI mechanism); and
- 29. Do not Bid if you are an OCB.

The Bid cum Application Form is liable to be rejected if the above instructions or any other condition mentioned in this Red Herring Prospectus, as applicable, is not complied with.

Instructions for completing the Bid Cum Application Form

In addition to the instructions for completing the Bid cum Application Form provided in the sub-section "Part B – General Information Document for Investing in Public Issues – Applying in the Issue – Instructions for filing the Bid cum Application Form/ Application Form" on page 558 of this Red Herring Prospectus, Bidders are requested to note the additional instructions provided below:

- Thumb impressions and signatures other than in the languages specified in the Eighth Schedule in the Constitution of India must be attested by a Magistrate or a Notary Public or a Special Executive Magistrate under official seal. Bids must be in single name or in joint names (not more than three, and in the same order as their Depository Participant details).
- 2. ASBA Bids must be made in a single name or in joint names (not more than three, and in the same order as their details appear with the Depository Participant), and completed in full, in BLOCK LETTERS in ENGLISH and in accordance with the instructions contained in the Red Herring Prospectus and in the ASBA Form.
- 3. Bids on a repatriation basis shall be in the names of FIIs or FPIs but not in the names of minors, OCBs, firms or partnerships and foreign nationals.

Designated Date and Allotment

- (a) Our Company will ensure that the Allotment and credit to the successful Bidder's depositary account will be completed within six Working Days, of the Bid/Issue Closing Date, or such period as may be prescribed by SEBI.
- (b) Equity Shares will be issued and Allotment shall be made only in the dematerialised form to the Allottees.

(c) Allottees will have the option to re-materialise the Equity Shares so Allotted as per the provisions of the Companies Act, 2013 and the Depositories Act.

Grounds for Technical Rejections

In addition to the grounds for rejection of Bids on technical grounds as provided in the sub-section "Part B – fin Public Issues – Issue Procedure in Book Built Issue – Rejection and Responsibility for Upload of Bids – Grounds for Technical Rejections" on page 577 of this Red Herring Prospectus, Bidders are requested to note that Bids may be rejected on the following additional technical grounds:

- 1. Bid submitted without instruction to the SCSB to block the entire Bid Amount;
- 2. Bids which do not contain details of the Bid Amount and the bank account details in the ASBA Form;
- 3. Bids submitted on a plain paper;
- 4. Bids by HUFs not mentioned correctly as provided in General Information Document for Investing in Public Issues Category of Investors Eligible to Participate in an Issue" on page 557:
- 5. ASBA Form submitted to a Designated Intermediary does not bear the stamp of the Designated Intermediary;
- 6. Bids submitted without the signature of the First Bidder or sole Bidder;
- 7. The ASBA Form not being signed by the account holders, if the account holder is different from the Bidder:
- 8. Bids by persons for whom PAN details have not been verified and whose beneficiary accounts are "suspended for credit" in terms of SEBI circular (reference number: CIR/MRD/DP/ 22 /2010) dated July 29, 2010;
- 9. GIR number furnished instead of PAN;
- 10. Bids by Retail Individual Bidders with Bid Amount for a value of more than ₹ 200,000;
 - 1. Bids by persons who are not eligible to acquire Equity Shares in terms of all applicable laws, rules, regulations, guidelines and approvals;
- 2. Bids by Bidders (who are not Anchor Investors) accompanied by cheques or demand drafts;
- 3. Bids accompanied by stockinvest, money order, postal order or cash;
 - 4. Bids uploaded by QIBs after 4.00 pm on the QIB Bid/Issue Closing Date and by Non-Institutional Bidders uploaded after 4.00 p.m. on the Bid/Issue Closing Date, and Bids by Retail Individual Bidders uploaded after 5.00 p.m. on the Bid/Issue Closing Date, unless extended by the Stock Exchanges.

Depository Arrangements

The Allotment of the Equity Shares in the Issue shall be only in a de-materialised form, (i.e., not in the form of physical certificates but be fungible and be represented by the statement issued through the electronic mode). In this context, two agreements had been signed amongst our Company, the respective Depositories and the Registrar to the Issue:

- 1. Agreement dated October 19, 2012 among NSDL, our Company and the Registrar to the Issue.
- 2. Agreement dated September 21, 2015 among CDSL, our Company and Registrar to the Issue.

Undertakings by our Company

We undertake as follows:

- 1. That if our Company and/or the Selling Shareholders do not proceed with the Issue after the Bid/Issue Closing Date, the reason thereof shall be given as a public notice to be issued by our Company within two days of the Bid/Issue Closing Date. The public notice shall be issued in the same newspapers where the pre-Issue advertisements were published. The Stock Exchanges on which the Equity Shares are proposed to be listed shall also be informed promptly;
- 2. That if our Company and/or the Selling Shareholders withdraw the Issue after the Bid/Issue Closing Date, our Company shall be required to file a fresh offer document with the RoC/ SEBI, in the event our Company subsequently decides to proceed with the Issue;

- 3. all steps for completion of the necessary formalities for listing and commencement of trading at all the Stock Exchanges where the Equity Shares are proposed to be listed are taken within six Working Days of the Bid/Issue Closing Date will be taken;
- 4. The Equity Shares proposed to be sold by it in the Issue shall be transferred to the successful bidders within the specified time in accordance with the instruction of the Registrar to the Issue;
- 5. That the complaints received in respect of the Issue shall be attended to by our Company expeditiously and satisfactorily;
- 6. If the Allotment is not made, application monies will be refunded/unblocked in the ASBA Accounts within 15 days from the Bid/Issue Closing Date or such lesser time as specified by SEBI, failing which interest will be due to be paid to the Bidders at the rate of 15.00% per annum for the delayed period;
- 7. That where refunds (wherever applicable) are made through electronic transfer of funds, a suitable communication shall be sent to the Bidders within 15 days from the Bid/Issue Closing Date or at such lesser time as may be specified by SEBI, giving details of the bank where refunds shall be credited along with the amount and expected date of electronic credit of refund;
- 8. That the allotment of Equity Shares/ unblocking orders confirmation to the Eligible NRIs shall be despatched within specified time;
- 9. That funds required for making refunds to unsuccessful Bidders as per the mode(s) disclosed shall bemade available to the Registrar to the Issue by our Company;
- 10. That our Company shall not have recourse to the Issue Proceeds until the final approval for listing and trading of the Equity Shares from all the Stock Exchanges where listing is sought has been received.
- 11. That no further issue of Equity Shares shall be made until the Equity Shares offered through the Red Herring Prospectus are listed or until the Bid monies are refunded/ unblocked on account of non-listing, under-subscription etc.
- 12. That, adequate arrangements shall be made to collect all Applications Supported by Blocked Amount and to consider them similar to non-ASBA applications while finalizing the Basis of Allotment; and
- 13. That it shall comply with such disclosure and accounting norms as specified by SEBI from time to time.
- 14. No further issue of the Equity Shares shall be made till the Equity Shares offered through the Red Herring Prospectus are listed or until the Bid monies are unblocked in ASBA Account/refunded on account of non-listing, under-subscription, etc.

Undertakings by the Selling Shareholders

Each of the Selling Shareholders undertake that:

- 1. The Equity Shares offered by it through the Offer for Sale are eligible to be offered through the Offer for Sale in terms of Regulation 26(6) of the SEBI ICDR Regulations, and are free and clear of any liens or encumbrances;
- 2. They are the legal and beneficial owner of, and have full title to, the Equity Shares being sold in the Issue and the Equity Shares are free and clear of any liens or encumbrances and shall be transferred to the investors within the time specified under applicable law;
- 3. Selling Shareholders shall deliver the Equity Shares being offered by it in the Offer for Sale into an escrow account atleast two days prior to the filing of the Red Herring Prospectus with the RoC;
- 4. They shall provide such reasonable support and extend such reasonable co-operation as may be required by our Company and the BRLM for the completion of the necessary formalities for listing and commencement of trading at all the Stock Exchanges where the Equity Shares are proposed to be listed

within six Working Days from the Bid/Issue Closing Date and in sending a suitable communication, where refunds are made through electronic transfer of funds, to the applicant within six Working Days from the Bid/Issue Closing Date, giving details of the bank where refunds shall be credited along with amount and expected date of electronic credit of refund. In case of delay, interest as per applicable law shall be paid by them to the extent of the offered shares;

- 5. if the Selling Shareholders do not proceed with the Issue after the Bid/ Issue Closing Date, the reason thereof shall be given by our Company as a public notice within two days of the Bid/ Issue Closing Date. The public notice shall be issued in the same newspapers where the pre- Issue advertisements were published. The stock exchanges on which the Equity Shares are proposed to be listed shall also be informed promptly. They shall extend all reasonable cooperation requested by our Company and the BRLM in this regard;
- 6. they shall not further transfer the Equity Shares offered in the Offer for Sale except in the Issue during the period commencing from submission of the Draft Red Herring Prospectus with SEBI until the final trading approvals from all the Stock Exchanges have been obtained for the Equity Shares Allotted/ to be Allotted pursuant to the Issue and shall not sell, dispose of in any manner or create any lien, charge or encumbrance on the Equity Shares offered by them in the Issue;
- 7. they shall take all such steps as may be required to ensure that the Equity Shares being sold by them pursuant to the Issue are available for transfer in the Issue within the time specified under applicable law.
- 8. they shall not have recourse to the proceeds of the Issue until final approval for trading of the Equity Shares from all Stock Exchanges where listing is sought has been received. All monies received out of the Issue shall be credited/transferred to a separate bank account other than the bank account referred to in sub-section (3) of Section 40 of the Companies Act, 2013

Utilization of Net Proceeds of the Issue

The Board of Directors of our Company certify that:

- 1. all monies received out of the Issue shall be transferred to a separate Bank Account other than the bank account referred to in Sub-Section (3) of Section 40 of the Companies Act, 2013;
- 2. details of all monies utilised out of the Issue referred in sub-item 1, shall be disclosed, and continue to be disclosed till the time any part of the Issue proceeds remains unutilised, under an appropriate head in the balance sheet of our Company indicating the purpose for which such monies have been utilised;
- 3. details of all unutilised monies out of the Issue referred in sub-item 1, if any shall be disclosed under an appropriate separate head in the balance sheet indicating the form in which such unutilised monies have been invested

Our Company alongwith the Selling Shareholders declare that all the monies received out of the Issue shall be credited/ transferred to a separate bank account other than the bank account referred to in sub-section (3) of Section 40 of the Companies Act, 2013.

Part B - General Information Document for Investing in Public Issues

This General Information Document highlights certain key rules, processes and procedures applicable to public issues in accordance with the provisions of the Companies Act, 2013, the Securities Contracts (Regulation) Act, 1956 ("SCRA"), the Securities Contracts (Regulation) Rules, 1957 ("SCRR") and Securities and Exchange Board of India (Issue of Capital and Disclosure Requirements) Regulations, 2009 for all the Draft Red Herring Prospectus filed prior to November 10, 2018 to the extent applicable and Securities and Exchange Board of India (Issue of Capital and Disclosure Requirements) Regulations, 2018 ("SEBI ICDR Regulations"). Bidders/Applicants should not construe the contents of this General Information Document as legal advice and should consult their own legal counsel and other advisors in relation to the legal matters concerning the Issue. For taking an investment decision, the Bidders/Applicants should rely on their own examination of the Issuer and the Issue, and should carefully read the Red Herring Prospectus/Prospectus before investing in the Issue.

SEBI through its circular no. SEBI/HO/CFD/DIL2/CIR/P/2018/138 dated November 1, 2018 and circular no. SEBI/HO/CFD/DIL2/CIR/P/2019/50 dated April 3, 2019 has proposed to introduce an alternate payment mechanism using Unified Payments Interface ("UPI") and consequent reduction in timelines in a phased manner. From January 1, 2019, the UPI mechanism for RIBs applying through Designated Intermediaries will be made effective along with the existing process and existing timeline of T+6 days. The same will continue for a period of three months or launch of five main board public issues, whichever is later ("UPI Phase I"). SEBI through its circular SEBI/HO/CFD/DIL2/CIR/P/2019/50 dated April 3, 2019 extend the timeline for implementation of UPI Phase I of the aforesaid Circular by 3 months i.e. till June 30, 2019. Thereafter, for application by RIBs through Designated Intermediaries, the existing process of physical movement of forms from Designated Intermediaries to SCSBs for blocking of funds will be discontinued and only the UPI mechanism with existing timeline of T+6 days will continue for a period of three months or launch of five main board public issues, whichever is later ("UPI Phase II"). Subsequently, the final reduced timeline will be made effective using the UPI mechanism for applications by RIBs ("UPI Phase III"), as may be prescribed by SEBI.

SECTION 1: PURPOSE OF THE GENERAL INFORMATION DOCUMENT (GID)

This document is applicable to the public issues undertaken through the Book-Building Process as well as to the Fixed Price Offers. The purpose of the "General Information Document for Investing in Public Issues" is to provide general guidance to potential Bidders/Applicants in IPOs and FPOs, and on the processes and procedures governing IPOs and FPOs, undertaken in accordance with the provisions of the SEBI ICDR Regulations.

Bidders/Applicants should note that investment in equity and equity related securities involves risk and Bidder/Applicant should not invest any funds in the Issue unless they can afford to take the risk of losing their investment. The specific terms relating to securities and/or for subscribing to securities in an Issue and the relevant information about the Issuer undertaking the Issue will be set out in the Red Herring Prospectus ("RHP")/Prospectus that will be filed by the Issuer with the Registrar of Companies ("RoC").

Bidders/Applicants should carefully read the entire RHP/Prospectus, the Bid cum Application Form/Application Form and the Abridged Prospectus of the Issuer in which they are proposing to invest through the Issue. In case of any difference in interpretation or conflict and/or overlap between the disclosure included in this document and the RHP/Prospectus, the disclosures in the RHP/Prospectus shall prevail. The RHP/Prospectus of the Issuer is available on the websites of stock exchanges, on the website(s) of the **BRLM** to the Issue and on the website of Securities and Exchange Board of India ("**SEBI**") at www.sebi.gov.in.

For the definitions of capitalized terms and abbreviations used herein Bidders/Applicants may refer to the section "Glossary and Abbreviations".

SECTION 2: BRIEF INTRODUCTION TO IPOs/FPOs

2.1 Initial public offer (IPO)

An IPO means an offer of specified securities by an unlisted Issuer to the public for subscription and may include an Offer for Sale of specified securities to the public by any existing holder of such securities in an unlisted Issuer.

2.2 Further public offer (FPO)

An FPO means an offer of specified securities by a listed Issuer to the public for subscription and may include Offer for Sale of specified securities to the public by any existing holder of such securities in a listed Issuer.

2.3 Other Eligibility Requirements

An Issuer proposing to undertake an IPO or an FPO is required to comply with various other requirements as specified in the SEBI ICDR Regulations, the SEBI LODR Regulations, the Companies Act, 2013 (to the extent notified and in effect), the SCRR, industry-specific regulations, if any, and other applicable laws for the time being in force.

For details in relation to the above, Bidders/Applicants may refer to the RHP/Prospectus.

2.4 Types of Public Issues – Fixed Price Issues and Book Built Issues

In accordance with the provisions of the SEBI ICDR Regulations, an Issuer can either determine the Issue Price through the Book Building Process ("Book Built Issue") or undertake a Fixed Price Issue ("Fixed Price Issue").

The cap on the Price Band should be less than or equal to 120% of the Floor Price. The Issuer shall announce the Price or the Floor Price or the Price Band through advertisement in all newspapers in which the pre-offer advertisement was given at least two Working Days before the Bid/Issue Opening Date, in case of an IPO and at least one Working Day before the Bid/Issue Opening Date, in case of an FPO and determine the Issue Price at a later date before registering the Prospectus with the Registrar of Companies.

The Floor Price or the Issue price cannot be lesser than the face value of the securities.

Bidders/Applicants should refer to the RHP/Prospectus or Issue advertisements to check whether the Issue is a Book Built Offer or a Fixed Price Offer.

2.5 OFFER PERIOD

The Issue may be kept open for a minimum of three Working Days (for all category of Bidders/Applicants) and not more than ten Working Days. Bidders/Applicants are advised to refer to the Bid cum Application Form and Abridged Prospectus or RHP/Prospectus for details of the Bid/ Issue Period. Details of Bid/ Issue Period are also available on the website of the Stock Exchange(s).

In case of a Book Built Issue, the Issuer may close the Bid/ Issue Period for QIBs one Working Day prior to the Bid/ Issue Closing Date if disclosures to that effect are made in the RHP.

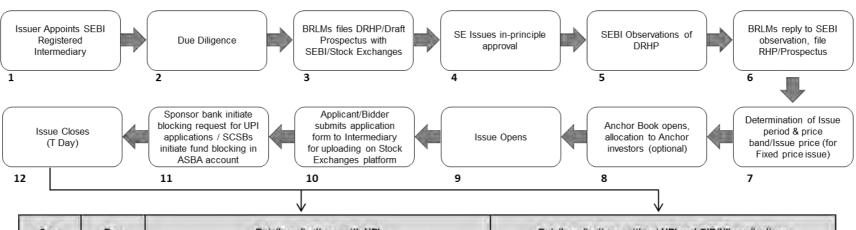
In case of revision in the Price Band in Book Built Issues, the Bid/Issue Period may be extended by at least three Working Days, subject to the total Bid/ Issue Period not exceeding 10 Working Days. For details of any revision of the Price Band, Bidders/Applicants may check the announcements made by the Issuer on the websites of the Stock Exchanges and the BRLM, and the advertisement in the newspaper(s) issued in this regard.

In case of *force majeure*, banking strike or similar circumstances, the Issuer may, for reasons to be recorded in writing, extend the bidding (Issue) period for a minimum period of three working days, subject to the total Bid/Issue Period not exceeding 10 Working Days.

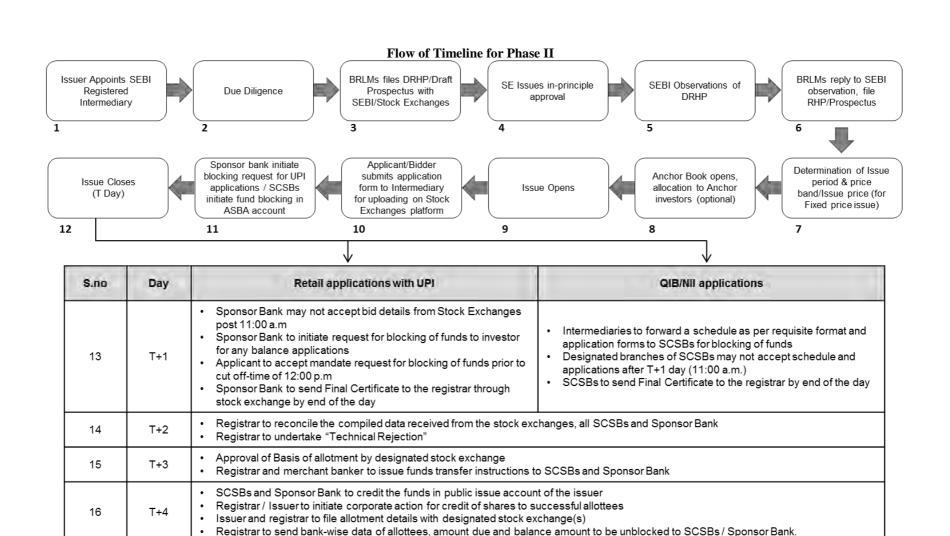
2.6 FLOWCHART OF TIMELINES

A flow chart of process flow in Fixed Price and Book Built Issues is as follows. Bidders/Applicants may note that this is not applicable for Fast Track FPOs.:

Flow of Timeline for Phase I



| S.no | Day | Retail applications with UPI | Retail applications without UPI and QIB/NII applications | | | | |
|------|-----|---|---|--|--|--|--|
| 13 | T+1 | Sponsor Bank to initiate request for blocking of funds to investor for any balance applications Sponsor Bank may not accept bid details from stock exchange post T+1 | Intermediaries to forward a schedule as per requisite format and application forms to SCSBs for blocking of funds Designated branches of SCSBs may not accept schedule and application post T+1 | | | | |
| 14 | T+2 | Applicant to accept mandate request for blocking of funds prior to cut off-time of 12:00 p.m Sponsor Bank to send Final Certificate to the registrar through stock exchange by end of the day | SCSBs to send Final Certificate to the registrar by end of the day | | | | |
| 15 | T+2 | Registrar to reconcile the compiled data received from the stock exchanges, all SCSBs and Sponsor Bank Registrar to undertake "Technical Rejection" | | | | | |
| 16 | T+3 | Approval of Basis of allotment by designated stock exchange Registrar and merchant banker to issue funds transfer instructions to SCSBs and Sponsor Bank | | | | | |
| 17 | T+4 | SCSBs and Sponsor Bank to credit the funds in public issue account of the issuer Registrar / Issuer to initiate corporate action for credit of shares to successful allottees Issuer and registrar to file allotment details with designated stock exchange(s) Registrar to send bank-wise data of allottees, amount due and balance amount to be unblocked to SCSBs / Sponsor Bank. | | | | | |
| 18 | T+5 | Registrar to receive confirmation of demat credit from depositories Issuer to make a listing application to stock exchanges Stock exchanges to issue commencement of trading notice | | | | | |
| 19 | T+6 | Trading commences | | | | | |



Registrar to receive confirmation of demat credit from depositories

Issuer to make a listing application to stock exchanges Stock exchanges to issue commencement of trading notice

· Trading commences

17

18

T+5

T+6

SECTION 3: CATEGORY OF INVESTORS ELIGIBLE TO PARTICIPATE IN AN ISSUE

Each Bidder/Applicant should check whether it is eligible to apply under applicable law. Furthermore, certain categories of Bidders/Applicants, such as NRIs, FPIs and FVCIs may not be allowed to Bid/Apply in the Issue or to hold Equity Shares, in excess of certain limits or in specific sectors as specified under applicable law. Bidders/Applicants are requested to refer to the RHP/Prospectus for more details.

Subject to the above, an illustrative list of Bidders/Applicants is as follows:

- Indian nationals resident in India who are competent to contract under the Indian Contract Act, 1872, in single or joint names (not more than three);
- Bids/Applications belonging to an account for the benefit of a minor (under guardianship);
- Hindu Undivided Families or HUFs, in the individual name of the *Karta*. The Bidder/Applicant should specify that the Bid is being made in the name of the HUF in the Bid cum Application Form/Application Form as follows: "Name of sole or first Bidder/Applicant: XYZ Hindu Undivided Family applying through XYZ, where XYZ is the name of the *Karta*". Bids/Applications by HUFs may be considered at par with Bids/Applications from individuals;
- Companies, corporate bodies and societies registered under applicable law in India and authorised to hold and invest in equity shares;
- OIBs:
- NRIs on a repatriation basis or on a non-repatriation basis subject to applicable law;
- Indian Financial Institutions, regional rural banks, co-operative banks (subject to RBI regulations and the SEBI ICDR Regulations and other laws, as applicable);
- FPIs other than Category III foreign portfolio investors Bidding under the OIBs category;
- FPIs which are Category III foreign portfolio investors Bidding under the NIIs category;
- Trusts/societies registered under the Societies Registration Act, 1860, or under any other law relating to trusts/societies and who are authorised under their respective constitutions to hold and invest in equity shares:
- National Investment Fund set up by resolution no. F. No. 2/3/2005-DD-II dated November 23, 2005 of the GoI published in the Gazette of India;
- Limited liability partnerships registered under the Limited Liability Partnership Act, 2008;
- Any other person eligible to Bid/Apply in the Issue, under the laws, rules, regulations, guidelines and policies applicable to them and under Indian laws; and
- As per the existing regulations, OCBs are not allowed to participate in an Issue.

SECTION 4: APPLYING IN THE ISSUE

Book Built Issue: Bidders should only use the specified Bid cum Application Form bearing stamp of a Designated Intermediary as available or downloaded from the websites of the Stock Exchanges.

Bid cum Application Forms are available with the Designated Intermediaries at the Bidding Centres and at the registered office of the Issuer. Electronic Bid cum Application Forms will be available on the websites of the Stock Exchanges at least one day prior to the Bid/Issue Opening Date. For further details regarding availability of Bid cum Application Forms, Bidders may refer to the RHP/Prospectus and advertisements in the newspaper(s). For Anchor Investors, Bid cum Application Forms shall be available at the offices of the BRLM(s).

Fixed Price Issue: Applicants should only use the specified Bid cum Application Form bearing the stamp of the Designated Intermediary as available or downloaded from the websites of the Stock Exchanges. Application Forms will also be available with the Designated Branches of the SCSBs and at the registered office of the Issuer. For further details regarding availability of Application Forms, Applicants may refer to the Prospectus. Bidders/Applicants should ensure that they apply in the appropriate category. The prescribed color of the Bid cum Application Form for various categories of Bidders/Applicants is as follows:

| Category | Color of the Bid cum Application Form |
|---|---------------------------------------|
| Resident Indian, Eligible NRIs applying on a non-repatriation basis | White |
| NRIs applying on a repatriation basis, FPIs on a repatriation basis | Blue |
| Anchor Investors (where applicable) & Bidders/Applicants Bidding/applying in the reserved | As specified by the Issuer |
| category | |

| Category | Color of the Bid cum Application Form |
|-------------------|---------------------------------------|
| Reserved Category | As specified by the Issuer |

Securities issued in an IPO can only be in dematerialized form in accordance with Section 29 of the Companies Act, 2013. Bidders/Applicants will not have the option of getting the Allotment of specified securities in physical form.

4.1 INSTRUCTIONS FOR FILLING THE BID CUM APPLICATION FORM/ APPLICATION FORM

Bidders/Applicants may note that Bid cum Application Form not filled completely or correctly as per instructions provided in this GID, the RHP/Prospectus and the Bid cum Application Form/Application Form are liable to be rejected.

Instructions to fill each field of the Bid cum Application Form can be found on the reverse side of the Bid cum Application Form.

The samples of the Bid cum Application Form for resident Bidders and the Bid cum Application Form for non-resident Bidders are reproduced below:

Application Form for Residents

| | FORM Contact Per | ser rossersons Fax | Outroscopius Company | Tel: •xxxxxxxxxxxxxxxxxxxxxxxxxxxxxxxxxxxx | Fax xxxxxxxxxxxxxxxx | FOR RESIDENT INDIAN INVESTORS, INCL.) RESIDENT GIBS, NOVAINSTITUTIONAL BID RETAIL INDIVIDUAL BIDDERS AND ELIGIBE ARRIVANC ON A NOW REPORTED THOSE RE- |
|--|--|--|--|--|---|--|
| | | Corp | orate Identity Number: xxxxxxx | BUILT OFFER | Bid cum Application Form No. | APPLYING ON A NON-REPATRIATION BY |
| SYNDICATE ME | MIRERSSTAMPA CODE | - REGISTERED BROKERS | CRICOPORTA STAMP & COD | I. NAME & CI | INTACT DETAILS OF | SOLE FIRST BIDDER |
| | | | | Mr./Ms./M/s. | | |
| Law Water Co. | UB-AGENT'S STAME & CODE | COLD DE LEG | H STAMP & CODE | | | |
| at behavior 3 | DE TOEST SSESSIE & COME | SCSN SIGNAL | II SECUPACEDIA | Address | | |
| | | | | | Ema | 1 1 1 1 1 1 1 1 |
| RANKER | ANCH SERIAL NO. | SCSR 8 | ERIAL NO. | | T) code) / Mobile | |
| | | | | 2 PAN OF SOI | E/FIRST BIDDER | |
| 1. BIDDER'S | DEPOSITORY AFCOU | NT DUTAILS | SSDL CDSL | | | 6. INVESTOR STATUS |
| | | | | 7-7 | | ☐ Individual(s) - IND |
| Day William | 0.000, 100, 100, 200 | Mah Milyan Man Ingara | | | | Hinda Undivided Family - HUF* Bodies Corporate - CO Systemically Important NBFCs |
| | 8 digit DP ID followed by 8 | | | | | Banks & Financial Institutions - FI |
| Bid Options | NS (ONLY BETAIL IND No. of Equity Shares B (Bids must be in m Bid Lot as adver | kid (In Figures) | Price per Equi | ty Share (₹)/ "Cut-off of ₹ 1/- only) (in Figures | only) Indi | National Investment Fund - NIF ill Insurance Companies - IC vidual Insurance Funds ler Venture Capital Funds (VCF) |
| Options | *1-1-1-1-1 | TABLET | 1 1 1 | | Plane V (et) Non | In- Alternative Investment Fund - AIF Other QIBs - OTH |
| Option L | | 1 1 1 | | | Stitu Bide | tional Non Resident Induan - NRI (Non repatriation basis) All entities other than QIBs. Bodies |
| (OR) Option 2 | | | 111 | X | QIB | Corporates and Individuals - NOH |
| (OR) Option 3 | 1-1-1-1 | | IIVI | IVII | | HUF should apply only through Karta (Applie HUF would be traited on par with individual). |
| | FTAILS IN CAPITALLE | TTERS | | | PAYMENT OPTION: | ■ FULL PAYMENT ■ PART PAYMENT |
| Amount blocke | d (₹ in figures) | | (₹ in w | ords) | 1 1 1 1 1 | |
| Bank A/c No. Bank Name & | Branch | | | | | |
| 730 | | | | | | |
| OR. UPI fd (Maximum 45 characters) | | | | | | |
| UPI fd (Maximum 45 characters) WE US BHALF UF IDOT AND HOUSEY ASSEE AND CO | EDUES, PANTEBERY CONTENTIAL TO ANDRE THE THORSE INCESTINGUES INCESTINGUES BEIDE BEIDE STORE FROM THE SECONDARY AS CO. 18 | EIC MB | SIGNATURE OF ASI | BANK ACCOUS BANK RECORDS) | ST HOLDER(S) | I EANDAL INGOMEDIN DECEMBE FOR DESIGN OF POLICE SISSE ENCORT SAME OND LAT SYNDIC ATT MEMBER A CHARLES FORD BACK SYNDIC ATT MEMBER A CHARLES FORD BACK (A)Ammening Co. pplanel of Ref to Nink Extra longs. |
| UPT fd (Maximum 45 characters) WE AND BIRDLEY MORE AND CO | R DESOLE/FORST RIND | EN NB J/We auth 1) 2) | SIGNATURE DI ASI CAS PER orise the SCSB to do all acts | BACK RECORDS BANK RECORDS BANK RECORDS BASE RECORDS BASE RECORDS BASE RECORDS BASE RECORDS BASE RECORDS | C the application in the Offer. | SYNDICALL MEMBER - REGISTEROU BROD SCSS - CDF - BLASTAMP |
| UPI fd (Maximum 45 characters) WE AN EHIALS OF HIDD IND HOUSE VARIET AND CO. 8.5 STGEN AT LUI | , 2018 | ER JAWE auth 1) 2) 3) | Ackin | BANK ACCORDS BANK ACCORDS BANK RECORDS) LIST OF THE PROPERTY TO THE BANK RECORDS BA | C the application in the Offer. Bid cum Application | SYNDICALL MEMBER - REGISTEROU BROD SCSS - CDF - BLASTAMP |
| UPT fd (Maximum 45 characters) WE AND BIRDLEY MORE AND CO | , 2018 | ER NB I/We auth 1) 2) 3) | Ackin | BANK ACCOUNT BANK ACCOUNT BANK ACCOUNT BANK ACCOUNT BANK ACCOUNT BANK ACCOUNT TO MAKE | or Hand Line and CLUAR ST HOLOLOGISIS (c the application in the Offer area Application Form No. | SENDER SALVENSKOSELER* SENDER STEINER MERGER (BERGSFERER) BREIS SENDER STEINER (BLASTFARER) (Althornistigling upband at Bot in Ninda ber hange, s |
| UPT fd (Maximum 45 characters) WE AND BIRDLEY MORE AND CO | , 2018 | ER JAWE auth 1) 2) 3) | Ackin | BANK ACCORDS BANK ACCORDS BANK RECORDS) LIST OF THE PROPERTY TO THE BANK RECORDS BA | C the application in the Offer. Bid cum Application | SENDER SALVENSKOSELER* SENDER STEINER MERGER (BERGSFERER) BREIS SENDER STEINER (BLASTFARER) (Althornistigling upband at Bot in Ninda ber hange, s |
| UPT fd (Maximum 45 characters) THE AS BRIGHT OF JUDGE AS SEGNATION BASSEGNATION LOGO LOGO | , 2018 | ER JAWE auth 1) 2) 3) | Ackin | BANK ACCORDS BANK ACCORDS BANK RECORDS) LIST OF THE PROPERTY TO THE BANK RECORDS BA | or Hand Line and CLUAR ST HOLOLOGISIS (c the application in the Offer area Application Form No. | SENDER SALVENSKOSELER* SENDER STEINER MERGER (BERGSFERER) BREIS SENDER STEINER (BLASTFARER) (Althornistigling upband at Bot in Ninda ber hange, s |
| UPI id (Maximum 45 characters) 11 10 a BRILL 19 PRO- NO REPRESENTED TO PRO- STATE OF THE PRO- STATE OF THE PRO- BY STGS ATTULE Date: LOGO DPID CLID Amount blocke | , 2018 AVI | ER JAWE auth 1) 2) 3) | Ackin | BANK ACCOUNT BANK | or Hand Line and CLUAR ST HOLOLOGISIS (c the application in the Offer area Application Form No. | SENDER SALVENSKOSELER* SENDER STEINER MERGER (BERGSFERER) BREIS SENDER STEINER (BLASTFARER) (Althornistigling upband at Bot in Ninda ber hange, s |
| UPI Id (Maximum 45 characters) 11 - 10 a BRIAS (18 page) 12 - 10 a BRIAS (18 page) 13 - 10 a BRIAS (18 page) 14 - 10 a BRIAS (18 page) 15 - 10 a BRIAS (18 page) 16 - 10 a BRIAS (18 page) 17 - 10 a BRIAS (18 page) 18 - 10 a BRIAS (18 page) 18 - 10 a BRIAS (18 page) 19 - 10 a BRIAS (18 page) 10 a BRIA | , 2018 AVI | ER JAWE auth 1) 2) 3) | SIGNATURE OF ASI | BANK ACCOUNT BANK | or Hand Line and CLUAR ST HOLOLOGISIS (c the application in the Offer area Application Form No. | SYDDI SALVANIS ON BERT STEEL BUT BUT SYNDIG STEEL BUT BUT SYNDIG STEEL BUT BUT SYNDIG STEEL BUT |
| UPI fd (Maximum 45 characters) VE 30 SERVA UP 1001- NO SERVA VIA PROPERTOR OF 1001- NO SERVA VIA PROPERTOR OF 1001- NO SERVA VIA PROPERTOR OF 1001- BAS SEGGE AT DEL Date : LOGO DPID CLID CLID Amount blocke Bank Name & I Received from M. | AND THE PROOFS INSTRUMENT REPORT OF SOLE / FIRST REPORT OF SOLE / FI | ER NB I/We auth 1) 2) 3) YZ LIMITED PUBLIC OFFER | ASBABank Ar No UP | BANK ACCOUNT BANK | or Hand Line and CLUAR ST HOLOLOGISIS (c the application in the Offer area Application Form No. | SYDDI SALVANIS ON BERT STEEL BUT BUT SYNDIG STEEL BUT BUT SYNDIG STEEL BUT BUT SYNDIG STEEL BUT |
| UPI fd (Maximum 45 characters) via as senita 9 ppois via as senita | AND THE PROOFS INSTRUMENT REPORT OF SOLE / FIRST REPORT OF SOLE / FI | ER JAWE auth 1) 2) 3) | ASBA Bank Ac No. UP | BANK ACCOUN BANK ACCOUN BANK RECORDS) FIRST THE THE THE THE THE THE THE THE THE TH | or Hand Line and CLUAR ST HOLOLOGISIS (c the application in the Offer area Application Form No. | SYDDI SALVANIS ON BERT STEEL BUT BUT SYNDIG STEEL BUT BUT SYNDIG STEEL BUT BUT SYNDIG STEEL BUT |
| UPT fd (Maximum 45 characters) WE SO BEHAL UP JUDGO BE SO STOCK AT UR BY STOCK AT UR BY STOCK AT UR CLID DPID CLID Amount blocke Bank Name & 1 Received from Mo | , 2018 2018 AVAILABLE THE TROOPS OF THE TR | ER RB I/We auth I) 2) 3) YZ LIMITED PUBLIC OFFER | ASBA Bank Ar; No. UP | BANK RECORDS) BANK RECORDS) BANK RECORDS) BASIN RECORDS) BASIN RECORDS) BASIN RECORDS | or HoloLoures in the Offer Bid cum Application Form No. PAN of Sole / 1 | SYDDI SALVANIS ON BERT STEEL BUT BUT SYNDIG STEEL BUT BUT SYNDIG STEEL BUT BUT SYNDIG STEEL BUT |
| UPT fd (Maximum 45 characters) WE SO BEHAL UP JUDGO BE SO STOCK AT UR BY STOCK AT UR BY STOCK AT UR CLID DPID CLID Amount blocke Bank Name & 1 Received from Mo | AND THE PROOFS INSTRUMENT REPORT OF SOLE / FIRST REPORT OF SOLE / FI | ER RB I/We auch 1) 2) 3) YZ LIMITED PUBLIC OFFER | ASBA Bank Ar; No. UP | BANK ACCOUN BANK ACCOUN BANK RECORDS) FIRST THE THE THE THE THE THE THE THE THE TH | or HoloLoures in the Offer Bid cum Application Form No. PAN of Sole / 1 | SYNDICATE MEMBER ACCUSTORED BATH SYNDICATE MEMBER ACCUSTORED BATH SYNDICATE MEMBER ACCUSTORED BATH SYNDICATE MEMBER ACCUSTORED BATH (A) Ammening Bag applant or Bot in Number Learning. First Bidder Stamp & Signature of SCSB Bra |
| UPT fd (Maximum 45 characters) WE SO BEHAL UP JUDGO BE SO STOCK AT UR BY STOCK AT UR BY STOCK AT UR CLID DPID CLID Amount blocke Bank Name & 1 Received from Mo | , 2018 | ER RB I/We auth I) 2) 3) YZ LIMITED PUBLIC OFFER | ASBA Bank Ar; No. UP | BANK RECORDS) BANK RECORDS) BANK RECORDS) BASIN RECORDS) BASIN RECORDS) BASIN RECORDS | or HoloLoures in the Offer Bid cum Application Form No. PAN of Sole / 1 | SYNDICATE MEMBER ACCUSTORED BATH SYNDICATE MEMBER ACCUSTORED BATH SYNDICATE MEMBER ACCUSTORED BATH SYNDICATE MEMBER ACCUSTORED BATH (A) Ammening Bag applant or Bot in Number Learning. First Bidder Stamp & Signature of SCSB Bra |
| UPT fd (Maximum 45 characters) WE SO BEHAL UP JUDGO BE SO STOCK AT UR BY STOCK AT UR BY STOCK AT UR CLID DPID CLID Amount blocke Bank Name & 1 Received from Mo | , 2018 | ER RB I/We auth I) 2) 3) YZ LIMITED PUBLIC OFFER | ASBA Bank Ar; No. UP | BANK RECORDS) BANK RECORDS) BANK RECORDS) BASIN RECORDS) BASIN RECORDS) BASIN RECORDS | or the application in the Offer Bid cum Application Form No. PAN of Sole / I | SYNDICATE MEMBER ACCUSTORED BATH SYNDICATE MEMBER ACCUSTORED BATH SYNDICATE MEMBER ACCUSTORED BATH SYNDICATE MEMBER ACCUSTORED BATH (A) Ammening Bag applant or Bot in Number Learning. First Bidder Stamp & Signature of SCSB Bra |
| UPI Id (Maximum 45 characters) WHE SE BEHALS UP FOR 1997 WHE SE BEHALS UP FOR 1997 BY SERVING PROPERTY OF THE SERVING PROPE | , 2018 ZV INITIAL d (₹ in figures) Branch Mr/Ms/M/s. bite Option 1 | ER RB I/We auth I) 2) 3) YZ LIMITED PUBLIC OFFER | ASBA Bank Ar; No. UP | BANK RECORDS) BANK RECORDS) BANK RECORDS) BASIN RECORDS) BASIN RECORDS) BASIN RECORDS | or the application in the Offer Bid cum Application Form No. PAN of Sole / I | SYNDIC 311 MF MBH R. JERGYFEREN BRD SYNDIC 311 MF MBH R. JERGYFEREN BRD SYNDIC 311 MF MBH R. JERGYFEREN BRD SYNDIG 311 MF MBH R. JERGYFEREN BRD SYNDIGHT BRD RESTRICT BRD REST |

Application Form for Non-Residents

| LOGO | o. be Board of Directo | ine. | | | OOK BUILT OFFER | | Bid cum Application | | | ING ON A RI | | - |
|---|--|--|---|--|--|---|---|------------------|---|---|-----------------|---|
| | YZ LIMITED | irs | | ISIN: | XXXXXXXXX | | Form No. | | | | | |
| SYNDICATE M | EMBER'S STAMP & C | ODE RECESTORS | PRIOREIGNER | DP/RT4STAMP & C | OHE 1, NAME & | CUNTACT | DETAILS O | FSOLE | FIRST BI | DDER | | |
| | | | | | Mr./Ms./M/s | s | 1111 | | | | | |
| | | | | | | | | | | | | |
| SUB-BROKER'S | SUB-AGENT'S STAME & (| cone ses | BBRANCHST | AMP & CODE | Address | | | | | - | | |
| | | | | | - | | Em. | nil | | | | |
| DANE B | RANCH SERIAL NO. | _ | SCSB SERI | 0.20 | Tel. No. (wit | h STD code) | | | LaTa1 | Ye for | | 1 |
| 11-11-11 | | | A STORES | | 2. PAN OF | | | | | | | Í |
| | | | | | | | | | | | | |
| L BIDDER'S | DEPOSITORY AC | COUNT DETAIL | 5 | SSDL CD | SL | | | | | | | |
| | | | | | | | | 1 | | | -11- | |
| | | | | | | | | 1 | | | | = |
| | 8 digit DP ID followed | | | | | | | _ | | | | |
| 4, BID OPTIO | NS (ONLY RETAIL | | | | | | 100000 | EGORY | 6. INVES | TOR STA | | 91 |
| Did | (Bids must be | ares Bid (in Figures e in multiples of |) | (Price in multip | quity Share (₹)/ "Cu les of ₹ 1/- only) (In Fi | gures only) | | lividual | (Re | epatriation | hasis) | |
| Options | Bid Lot a | s advertised) | Bid | Price Retail | Discount Net | | t-off" | lder | | eign Ventu reign Portf | _ | |
| | | | | | | Plan | stit | n-In- utional | | gistered B | ilateral ar | nd |
| Option I | | | | | XII | 4 | Bio | lder | Fin | ancial Ins | titutions | |
| (OR) Option 2 | | | | 1 | | 1 | QI | В | OTH O | ners (Plea | se Specif | y) |
| (OR) Option 3 | | | | | | 1/1 | | | | | | |
| | DETAILS (IN CAPITA | ALLETTERS] | | | | PAY | MENT DPHON | HEER E | LPAYMENT | PARTE | VENENT | |
| | ed (₹ in figures) | | | (₹ is | words) | | | - | | , , | | - |
| ASBA Bank A/e No. | all the state of the | | | | | | | | | 1 1 | | |
| Bank Name & | Branch | | | | | | | | | | | |
| | | | | | | | | | | | | |
| OR UPI (Maximum | | 11111 | 7777 | | | 1111 | | 11 | | | | |
| OR | | | Ш | | | Ш | | | | | | |
| OR UPI (Maximum 45 characters) | AT BIDDERS, IF ANTI HEXEBY COATES | RM TRAT STEFFUNE BEAD AND NOT AS GIVEN OF ENLEAR STEF | -UNIVERSITION THE TENSION REPORT \$5 | S AND CONCURDING THE TIES AND CONCURDING THE TIES | AND | THE ATTACHED ABOUT | GED PROSPECTUS AND TO LING UP THE BAD CLAM A | EE GENERAL IN | FORMATION DIXTON | ENT HUIL ENVESTI | NG IN POBLIC E | ati |
| OR UPI (Maximum 45 characters) THE UN SHIBLE UP IND AND HERESY AFREE AND C | NT BIDLESS, IF ANTI HEREBY CONTE | | 10000000 | NATURE OF | ASBA BANK ACC | OUNTHOL | Facility (see | - | DICATE MEM | BER KEG | sterom re | _ |
| OR UPI (Maximum 45 characters) THE UN SHIBLE UP IND AND HERESY AFREE AND C | | | NB. 510 | NATURE OF A | ASBA HANK ACC ER BANK RECOR | OUNT HOLI (DS) | DER(S) | -858 | DICATE MEM | DER KEGE | STERRED RE | (t)k |
| OR UPI (Maximum 45 characters) THE UN SHIBLE UP IND AND HERESY AFREE AND C | NT BIDLESS, IF ANTI HEREBY CONTE | кирен | NB. 510 | NATURE OF A | ASBA BANK ACC | OUNT HOLI (DS) | DER(S) | -858 | DICALL MEM | DER KEGE | STERRED RE | Юĸ |
| OR UPI (Maximum 45 characters) THE UN SHIBLE UP IND AND HERESY AFREE AND C | NT BIDLESS, IF ANTI HEREBY CONTE | RIODER | J/We authorise | NATURE OF A | ASBA HANK ACC ER BANK RECOR | OUNT HOLI (DS) | DER(S) | -858 | DICALL MEM | DER KEGE | STERRED RE | Юĸ |
| OR LIPI (Maximum 45 characters) WE ON BRIGHT OF THE AND TRUESY ARRESTMENT 85 STGSVATTU | NT BIDLESS, IF ANTI HEREBY CONTE | KIDBER | MB. 510 J/We authorise I) | NATURE OF A | ASBA HANK ACC ER BANK RECOR | OUNT HOLI (DS) | DER(S) | -858 | DICALL MEM | DER KEGE | STERRED RE | Юĸ |
| OR UPI (Maximum 45 characters) THE UN SHIBLE UP IND AND HERESY AFREE AND C | OF EDUSA, IF ANTIBERTY COMP INVARIATE SHOOTS INVESTIGE BE OF SOLE/FIRST) | KIDBER | J/We authorise 1) 2) | NATURE OF A | ASBA HANK ACC ER BANK RECOR | OUNT HOLI (DS) | DER(S) | -858 | DICALL MEM | DER KEGE | STERRED RE | Юĸ |
| OR LIPI (Maximum 45 characters) WE ON BRIGHT OF THE AND TRUESY ARRESTMENT 85 STGSVATTU | OF EDUSA, IF ANTIBERTY COMP INVARIATE SHOOTS INVESTIGE BE OF SOLE/FIRST) | виовен | #B. 510 1/We authorise 1) 2) 3) | TNATURE DIA (AS PI the SCSB to do all | ANBA HANK ACC ER BANK RECOR RCIS 18 IIC RECESSITY S | OUNT HOLD OUNT HOLD o make the appli | DIR(S) cation in the Offer. Bid cum | -858 | DICALL MEM | DER KEGE | STERRED RE | Юĸ |
| OR UPI (Maximum 45 characters) WE 808 BIRAL UP DON MAN RELEW ARE NOT 84 SIGN ATUI Date: | OF BUJESC B ANY DRAIN Y COMP DAY AND THE BUJEST IN CREATED. (IF OF SOLE/FIRST) , 2018 | NODER | MB. SIC J/We authorise 1) 2) 3) | ACTURE DE ACTURE SUSB to do all | ANBA IIANK ACCER BANK RECOM REIS IS IIC (ICCESSITY) II TEAR HERE | OUNT HOLE DS) o make the appli lip for gistered | OTHE(S) ration in the Offer. | -858 | DICALL MEM | DER KEGE | STERRED RE | Юĸ |
| OR UPI (Maximum 45 characters) WE 808 BIRAL UP DON MAN RELEW ARE NOT 84 SIGN ATUI Date: | OF BUJESC B ANY DRAIN Y COMP DAY AND THE BUJEST IN CREATED. (IF OF SOLE/FIRST) , 2018 | виовен | MB. SIC J/We authorise 1) 2) 3) | ACTURE DE ACTURE SUSB to do all | ASBA BANK RECOM acts as are necessary to TEAR HERE = knowledgement S dicate Member/Re | OUNT HOLD DS) a make the applia- ing for- gistered RTA | Bid cum Application Form No. | SVN | DICATI MEMI SCSS : sunwintglag nyaw | DER KEGE | STERRED RE | Юĸ |
| OR UPI (Maximum 45 characters) WE 808 BIRAL UP DON MAN RELEW ARE NOT 84 SIGN ATUI Date: | OF BUJESC B ANY DRAIN Y COMP DAY AND THE BUJEST IN CREATED. (IF OF SOLE/FIRST) , 2018 | NODER | MB. SIC J/We authorise 1) 2) 3) | ACTURE DE ACTURE SUSB to do all | ASBA BANK RECOM acts as are necessary to TEAR HERE = knowledgement S dicate Member/Re | OUNT HOLD DS) a make the applia- ing for- gistered RTA | DIR(S) DIR(S) Bid cum Application | SVN | DICATI MEMI SCSS : sunwintglag nyaw | DER KEGE | STERRED RE | (t)k |
| OR UPI (Maximum 45 characters) AR 108 callast 50 mm AND REFERVALEE AND C 85 STGSVATTU Date: | OF BUJESC B ANY DRAIN Y COMP DAY AND THE BUJEST IN CREATED. (IF OF SOLE/FIRST) , 2018 | NODER | MB. SIC J/We authorise 1) 2) 3) | ACTURE DE ACTURE SUSB to do all | ASBA BANK RECOM acts as are necessary to TEAR HERE = knowledgement S dicate Member/Re | OUNT HOLD DS) a make the applia- ing for- gistered RTA | Bid cum Application Form No. | SVN | DICATI MEMI SCSS : sunwintglag nyaw | DER KEGE | STERRED RE | Юĸ |
| OR UPI (Maximum 45 characters) ALE OS GILAGES PRO AND REFERVARIET AND CE 85 STGN ATTU | OF BUJESC B ANY DRAIN Y COMP DAY AND THE BUJEST IN CREATED. (IF OF SOLE/FIRST) , 2018 | NODER | MB. SIC J/We authorise 1) 2) 3) | ACTURE DE ACTURE SUSB to do all | ASBA HANK ACCESSITY IN THE RESERVENCE OF THE RECESSITY IN THE RESERVENCE OF THE RESE | OUNT HOLD DS) a make the applia in fore gistered RTA | Bid cum Application Form No. | First Bid | DICATI MEMI SCSS : sunwintglag nyaw | DER ARKEI CDF / DLAS of at Bart In St | STERRED INSTANT | (OK |
| OR UPI (Maximum 45 characters) ALE OS GILAGES PRO AND REFERVARIET AND CE 85 STGN ATTU | of EULES, IP ANTI-DRIPY CONTRIBUTION TO BE REPORTED FOR STRUCTURE FOR STRUCTURE TO BE REPORTED FOR STRUCTURE | NODER | MB. SIC J/We authorise 1) 2) 3) | SACURE OF (AS PERCENT) The SCSB to do all services of the SCS | ASBA HANK ACCESSITY IN THE RESERVENCE OF THE RECESSITY IN THE RESERVENCE OF THE RESE | OUNT HOLD DS) a make the applia in fore gistered RTA | Bid cum Application Form No. | First Bid | DIC SEE MEAN SCORE MAN GEORGE STATE | DER ARKEI CDF / DLAS of of Hort In St | STERRED INSTANT | COK |
| OR UPI (Maximum 45 characters) INE AN BRIGHT UP 10% MS REEDY SHEE AND Date: LOGO DPID CLID Amount blocke Bank Name & | THESE BANDES INCOME. TO BOLD FIRST , 2018 INTER LNIF ed (* in figures) | NODER | MB. SIC J/We authorise 1) 2) 3) | SACURE OF (AS PERCENT) The SCSB to do all services of the SCS | ASBA HANK ACCESSITY IN THE RESERVENCE OF THE RECESSITY IN THE RESERVENCE OF THE RESE | OUNT HOLD DS) a make the applia in fore gistered RTA | Bid cum Application Form No. | First Bid | DIC SEE MEAN SCORE MAN GEORGE STATE | DER ARKEI CDF / DLAS of of Hort In St | STERRED INSTANT | COK |
| OR UPI (Maximum 45 characters) THE MS SHIAK SP INS AND REFER AREE AND C SS STORY ATTEL LOGO DPID CLID Amount blocket | JEDUSS, PANTIBLEY CANDENSIAN THE BOOK SUCCESSION OF SUCCES | NODER | MB. SIC J/We authorise 1) 2) 3) | SACURE OF (AS PERCENT) The SCSB to do all services of the SCS | ASBA HANK ACCESSITY IN THE RESERVENCE OF THE RECESSITY IN THE RESERVENCE OF THE RESE | OUNT HOLD DS) a make the applia in fore gistered RTA | Bid cum Application Form No. | First Bid | DIC SEE MEAN SCORE MAN GEORGE STATE | DER ARKEI CDF / DLAS of of Hort In St | STERRED INSTANT | COK |
| OR UPI (Maximum 45 characters) ALE OS SHARL OF THE AND REFER ARE AND C BS SIGN ATTI Date: LOGO DPID CLID Amount blocke Bank Name & Received from | JEDUSS, PANTIBLEY CANDENSIAN THE BOOK SUCCESSION OF SUCCES | NODER | HR. SIC I/We authorise 1) 2) 3) ITED OFFER - NE | SACURE OF (AS PERCENT) The SCSB to do all services of the SCS | ASBA HANK ACCESSITY IN THE RESERVENCE OF THE RECESSITY IN THE RESERVENCE OF THE RESE | OUNT HOLD DS) a make the applia in fore gistered RTA | Bid cum Application Form No. 2N of Sole / | First Bid | dder Stamp & Si | DER ARKEI CDF / DLAS of of Hort In St | STERRED INSTANT | COK |
| OR UPI (Maximum 45 characters) AE 108 minut 19 min Min 108 minut 19 min Min 108 minut 19 min Min 108 minut 19 min Minut 108 minut 19 min Minut 10 minut 19 minut Minut 10 | JEDUSS, PANTIBLEY CANDENSIAN THE BOOK SUCCESSION OF SUCCES | XYZ LIM FIAL PUBLIC | HR. SIC I/We authorise 1) 22) 33) TED OFFER - NE | ASBA Bank A/e No. | ASBA HANK ACCESSIFY IS TEAR HERE - kunswledgement Statuster SCSB/CDP | OUNT HOLDS) DS) o make the apple lip for gistered RFA | Bid cum Application Form No. | First Bid | dder Stamp & Si | DER ARKEI CDF / DLAS of of Hort In St | STERRED INSTANT | *************************************** |
| OR UPI (Maximum 45 characters) AE 108 minut 19 min Min 108 minut 19 min Min 108 minut 19 min Min 108 minut 19 min Minut 108 minut 19 min Minut 10 minut 19 minut Minut 10 | TRUES, PANTIBLED UND PROBLEM TO SOLE / TRUST) , 2018 INTE dd (* in figures) Branch Mr/Ms/M/s. | XYZ LIM FIAL PUBLIC | HR. SIC I/We authorise 1) 22) 33) TED OFFER - NE | ASBA Bank A/e No. | ASBA HANK RECORD AND R | OUNT HOLDS) DS) o make the apple lip for gistered RFA | Bid cum Application Form No. | First Bid | dder Stamp & Si | DER ARKEI CDF / DLAS of of Hort In St | STERRED INSTANT | COK |
| OR UPI (Maximum 45 characters) AE 108 minut 19 min Min 108 minut 19 min Min 108 minut 19 min Min 108 minut 19 min Minut 108 minut 19 min Minut 10 minut 19 minut Minut 10 | TRIFE , 2018 , 2018 LINER , 2018 Configures) Branch Mr/Ms/M/s. Optic (Egony Shares | XYZ LIM FIAL PUBLIC | HR. SIC I/We authorise 1) 22) 33) TED OFFER - NE | ASBA Bank A/e No. | ASBA HANK ACCESSIFY IS TEAR HERE - kunswledgement Statuster SCSB/CDP | OUNT HOLDS) DS) o make the apple lip for gistered RFA | Bid cum Application Form No. | First Bid | dder Stamp & Si | DER ARKEI CDF / DLAS of of Hort In St | STERRED INSTANT | COK |
| OR UPI (Maximum 45 characters) AE 108 minut 19 min Min 108 minut 19 min Min 108 minut 19 min Min 108 minut 19 min Minut 108 minut 19 min Minut 10 minut 19 minut Minut 10 | TRIFE , 2018 , 2018 LINER , 2018 Configures) Branch Mr/Ms/M/s. Optic (Egony Shares | XYZ LIM FIAL PUBLIC | HR. SIC I/We authorise 1) 22) 33) TED OFFER - NE | ASBA Bank A/e No. | ASBA HANK ACCESSIFY IS TEAR HERE - kunswledgement Statuster SCSB/CDP | OUNT HOLDS) DS) o make the apple lip for gistered RFA | Bid cum Application Form No. | First Blo | dder Stamp & Si | UUR - REGE COP- ULA - Marin - Marin - | TAMP | COK |
| OR UPI (Maximum de Scharacters) AND RELEVA BILLAS DE RICK ATTU DATE : LOGO DPID CLID Amount blocke Bank Name & Received from Telephone / Mo | , 2018 JENES, P. MITHEREDY CANDINGS TO THE DIF SOLE/ LIBERTY , 2018 LINER , 2018 LINER Granch Mr./Ms./M/s. Optic (Egony Shares | XYZ LIM FIAL PUBLIC | HR. SIC I/We authorise 1) 22) 33) TED OFFER - NE | ASBA Bank A/e No. | ASBA HANK ACCESSIFY IS TEAR HERE - kunswledgement Statuster SCSB/CDP | OUNT HOLDS) DS) o make the apple lip for gistered RFA | Bid cum Application Form No. | First Bi | DIC 411 MEAL 55 - 86 mwirdging spher dder Stamp & Si | UUR - REGE COP- ULA - Marin - Marin - | TAMP | COK |

Specific instructions for filling various fields of the Resident Bid cum Application Form and Non-Resident Bid cum Application Form and samples are provided below.

4.1.1 FIELD NUMBER 1: NAME AND CONTACT DETAILS OF THE SOLE/FIRST BIDDER/APPLICANT

- (a) Bidders/Applicants should ensure that the name provided in this field is exactly the same as the name in which the Depository Account is held.
- (b) Mandatory Fields: Bidders/Applicants should note that the name and address fields are compulsory and e-mail and/or telephone number/mobile number fields are optional. Bidders/Applicants should note that the contact details mentioned in the Bid-cum Application Form/Application Form may be used to dispatch communications including letters notifying the unblocking of the bank accounts of Bidders (other than Anchor Investors) in case the communication sent to the address available with the Depositories are returned undelivered or are not available. The contact details provided in the Bid cum Application Form may be used by the Issuer, Designated Intermediaries and the Registrar to the Issue only for correspondence(s) related to an Issue and for no other purposes.
- (c) **Joint Bids/Applications**: In the case of Joint Bids/Applications, the Bids /Applications should be made in the name of the Bidder/Applicant whose name appears first in the Depository account. The name so entered should be the same as it appears in the Depository records. The signature of only such first Bidder/Applicant would be required in the Bid cum Application Form/Application Form and such first Bidder/Applicant would be deemed to have signed on behalf of the joint holders. All communications may be addressed to such first Bidder/Applicant and may be dispatched to his or her address as per the Demographic Details received from the Depositories.
- (d) **Impersonation**: Attention of the Bidders/Applicants is specifically drawn to the provisions of sub-section (1) of Section 38 of the Companies Act, 2013 which is reproduced below:

"Any person who:

- (a) makes or abets making of an application in a fictitious name to a company for acquiring, or subscribing for, its securities; or
- (b) makes or abets making of multiple applications to a company in different names or in different combinations of his name or surname for acquiring or subscribing for its securities; or
- (c) otherwise induces directly or indirectly a company to allot, or register any transfer of, securities to him, or to any other person in a fictitious name,

shall be liable for action under Section 447."

The liability prescribed under Section 447 of the Companies Act, 2013 includes imprisonment for a term which shall not be less than six months extending up to 10 years (provided that where the fraud involves public interest, such term shall not be less than three years) and fine of an amount not less than the amount involved in the fraud, extending up to three times of such amount.

(e) Nomination Facility to Bidder/Applicant: Nomination facility is available in accordance with the provisions of Section 72 of the Companies Act, 2013. For Allotment of the Equity Shares in dematerialized form, there will be no separate nomination as the nomination registered with the Depository may prevail. For changing nominations, the Bidders/Applicants should inform their respective DP.

4.1.2 FIELD NUMBER 2: PAN OF SOLE/FIRST BIDDER/APPLICANT

- (a) PAN (of the sole/ first Bidder/Applicant) provided in the Bid cum Application Form/Application Form should be exactly the same as the PAN of the person(s) in whose name the relevant beneficiary account is held as per the Depositories' records.
- (b) PAN is the sole identification number for participants transacting in the securities market

irrespective of the amount of transaction except for Bids/Applications on behalf of the Central or State Government, Bids/Applications by officials appointed by the courts and Bids/Applications by Bidders/Applicants residing in Sikkim ("PAN Exempted Bidders/Applicants"). Consequently, all Bidders/Applicants, other than the PAN Exempted Bidders/Applicants, are required to disclose their PAN in the Bid cum Application Form/Application Form, irrespective of the Bid/Application Amount. A Bid cum Application Form/Application Form without PAN, except in case of PAN Exempted Bidders/Applicants, is liable to be rejected. Bids/Applications by the Bidders/Applicants whose PAN is not available as per the Demographic Details available in their Depository records, are liable to be rejected.

- (c) The exemption for the PAN Exempted Bidders/Applicants is subject to (a) the Demographic Details received from the respective Depositories confirming the exemption granted to the beneficial owner by a suitable description in the PAN field and the beneficiary account remaining in "active status"; and (b) in the case of residents of Sikkim, the address as per the Demographic Details evidencing the same.
- (d) Bid cum Application Forms/Application Forms which provide the General Index Register Number instead of PAN may be rejected.
- (e) Bids/Applications by Bidders whose demat accounts have been 'suspended for credit' are liable to be rejected pursuant to the circular issued by SEBI on July 29, 2010, bearing number CIR/MRD/DP/22/2010. Such accounts are classified as "Inactive demat accounts" and Demographic Details are not provided by depositories.

4.1.3 FIELD NUMBER 3: BIDDERS/APPLICANTS DEPOSITORY ACCOUNT DETAILS

- (a) Bidders/Applicants should ensure that DP ID and the Client ID are correctly filled in the Bid cum Application Form/Application Form. The DP ID and Client ID provided in the Bid cum Application Form/Application Form should match with the DP ID and Client ID available in the Depository database, otherwise, the Bid cum Application Form/Application Form is liable to be rejected.
- (b) Bidders/Applicants should ensure that the beneficiary account provided in the Bid cum Application Form/Application Form is active.
- (c) Bidders/Applicants should note that on the basis of the PAN, DP ID and Client ID as provided in the Bid cum Application Form/Application Form, the Bidder/Applicant may be deemed to have authorized the Depositories to provide to the Registrar to the Issue, any requested Demographic Details of the Bidder/Applicant as available on the records of the depositories. These Demographic Details may be used, among other things, for any correspondence(s) related to the Issue.
- (d) Bidders/Applicants are, advised to update any changes to their Demographic Details as available in the records of the Depository Participant to ensure accuracy of records. Any delay resulting from failure to update the Demographic Details would be at the Bidders/Applicants' sole risk.

4.1.4 FIELD NUMBER 4: BID OPTIONS

- (a) Price or Floor Price Band, minimum Bid Lot and Discount (if applicable) may be disclosed in the Prospectus /RHP by the Issuer. The Issuer is required to announce the Floor Price or Price Band, minimum Bid Lot and Discount (if applicable) by way of an advertisement in at least one English, one Hindi and one regional newspaper, with wide circulation at the place where the Issuer's registered office is situated, at least two Working Days before Bid/ Issue Opening Date in case of an IPO, and at least one Working Day before Bid/ Issue Opening Date in case of an FPO.
- (b) The Bidders may Bid at or above Floor Price or within the Price Band for IPOs /FPOs undertaken through the Book Building Process. In the case of Alternate Book Building Process for an FPO, the Bidders may Bid at Floor Price or any price above the Floor Price (For further details Bidders may refer to (Section 5.6 (e))
- (c) **Cut-Off Price:** Retail Individual Bidders or Employees or Retail Individual Shareholders in the Shareholder Reservation Portion (if any) can Bid at the Cut-off Price indicating their

- agreement to Bid for and purchase the Equity Shares at the Issue Price as determined at the end of the Book Building Process. Bidding at the Cut-off Price is prohibited for QIBs and NIIs and such Bids from QIBs and NIIs are liable to be rejected.
- (d) **Minimum Application Value and Bid Lot**: The Issuer in consultation with the BRLM may decide the minimum number of Equity Shares for each Bid to ensure that the minimum application value is within the range of ₹ 10,000 to ₹15,000. The minimum Bid Lot is accordingly determined by an Issuer on the basis of such minimum application value.
- (e) Allotment: The Allotment of specified securities to each RIB shall not be less than the minimum Bid Lot, subject to availability of shares in the Retail Category, and the remaining available shares, if any, shall be Allotted on a proportionate basis. For details of the minimum Bid Lot, Bidders may refer to the RHP/Prospectus or the advertisement regarding the Price Band published by the Issuer.

4.1.4.1 Maximum and Minimum Bid Size

- (a) The Bidder may Bid for the desired number of Equity Shares at a specific price. Bids by Retail Individual Bidders and Retail Individual Shareholders must be for such number of shares so as to ensure that the Bid Amount less Discount (as applicable), payable by the Bidder does not exceed ₹ 200,000.
 - In case the Bid Amount exceeds ₹ 200,000 due to revision of the Bid or any other reason, the Bid may be considered for allocation under the Non-Institutional Category, with it not being eligible for Discount, then, such Bid may be rejected if it is at the Cut-off Price.
 - The maximum bid Amount under the Employee Reservation Portion by an Eligible Employee could not exceed ₹ 500,000. However, the initial Allotment to an Eligible Employee in the Employee Reservation Portion could not exceed ₹ 200,000. Only in the event of an undersubscription in the Employee Reservation Portion post the initial Allotment, such unsubscribed portion may be Allotted on a proportionate basis to Eligible Employees Bidding in the Employee Reservation Portion, for a value in excess of ₹ 200,000, subject to the total Allotment to an Eligible Employee not exceeding ₹ 500,000.
- (b) For NRIs, a Bid Amount of up to ₹ 200,000 may be considered under the Retail Category for the purposes of allocation and a Bid Amount exceeding ₹ 200,000 may be considered under the Non-Institutional Category for the purposes of allocation.
- (c) Bids by QIBs and NIIs must be for such minimum number of shares such that the Bid Amount exceeds ₹ 200,000 and in multiples of such number of Equity Shares thereafter, as may be disclosed in the Bid cum Application Form and the RHP/Prospectus, or as advertised by the Issuer, as the case may be. Non-Institutional Bidders and QIBs are not allowed to Bid at 'Cutoff Price'.
- (d) RIBs may revise or withdraw their bids until the Bid/Issue Closing Date. QIBs and NII's cannot withdraw or lower their Bids (in terms of quantity of Equity Shares or the Bid Amount) at any stage after bidding and all categories of investors are required to pay the Bid Amount upon submission of the Bid.
- (e) In case the Bid Amount reduces to ₹ 200,000 or less due to a revision of the Price Band, Bids by the Non-Institutional Bidders who are eligible for allocation in the Retail Category would be considered for allocation under the Retail Category.
- (f) For Anchor Investors, if applicable, the Bid Amount shall be least ₹ 10 crores. One-third of the Anchor Investor Portion shall be reserved for domestic Mutual Funds, subject to valid Bids being received from domestic Mutual Funds at or above the price at which allocation is being done to other Anchor Investors. Bids by various schemes of a Mutual Fund shall be aggregated to determine the Bid Amount. A Bid cannot be submitted for more than 60% of the QIB Category under the Anchor Investor Portion. Anchor Investors cannot withdraw their Bids or lower the size of their Bids (in terms of quantity of Equity Shares or the Bid Amount) at any stage after the Anchor Investor Bid/ Issue Period and are required to pay the Bid Amount at the time of submission of the Bid. In case the Anchor Investor Issue Price is lower than the Issue Price, the balance amount shall be payable as per the pay-in-date mentioned in the revised CAN. In case the Issue Price is lower than the Anchor Investor Issue Price, the amount in excess of the Issue Price paid by the Anchor Investors shall not be refunded to them.
- (g) A Bid by QIB bidder cannot be submitted for more than the Issue size.
- (h) A Bid by NII bidder cannot be submitted for more than the Issue size excluding QIB portion.
- (i) The maximum Bid by any Bidder including QIB Bidder should not exceed the investment

- limits prescribed for them under the applicable laws.
- (j) The price and quantity options submitted by the Bidder in the Bid cum Application Form may be treated as optional bids from the Bidder and may not be cumulated. After determination of the Issue Price, the number of Equity Shares Bid for by a Bidder at or above the Issue Price may be considered for Allotment and the rest of the Bid(s), irrespective of the Bid Amount may automatically become invalid. This is not applicable in case of FPOs undertaken through Alternate Book Building Process (For details of Bidders may refer to (Section 5.6 (e)).

4.1.4.2 Multiple Bids

- (a) Bidder should submit only one Bid cum Application Form. Bidders shall have the option to make a maximum of Bids at three different price levels in the Bid cum Application Form and such options are not considered as multiple Bids.
 - Submission of a second Bid cum Application Form to either the same or to another Designated Intermediary and duplicate copies of Bid cum Application Forms bearing the same application number shall be treated as multiple Bids and are liable to be rejected.
- (b) Bidders are requested to note the following procedures may be followed by the Registrar to the Issue to detect multiple Bids:
 - i. All Bids may be checked for common PAN as per the records of the Depository. For Bidders other than Mutual Funds, Bids bearing the same PAN may be treated as multiple Bids by a Bidder and may be rejected.
 - ii. For Bids from Mutual Funds, submitted under the same PAN, as well as Bids on behalf of the PAN Exempted Bidders/Applicants, the Bid cum Application Forms may be checked for common DP ID and Client ID. Such Bids which have the same DP ID and Client ID may be treated as multiple Bids and are liable to be rejected.
- (c) The following Bids may not be treated as multiple Bids:
 - i. Bids by Eligible Employees and Retail Individual Shareholders in their respective Reservation Portion as well as Bids made by them in the Net Issue portion in the public category.
 - Separate Bids by Mutual Funds in respect of more than one scheme of the Mutual Fund provided that the Bids clearly indicate the scheme for which the Bid has been made.
 - iii. Bids by Mutual Funds submitted with the same PAN but with different beneficiary account numbers, Client IDs and DP IDs.
 - iv. Bids by Anchor Investors under the Anchor Investor Portion and the QIB Category.

4.1.5 FIELD NUMBER 5 : CATEGORY OF BIDDERS

- (a) The categories of Bidders identified as per the SEBI ICDR Regulations for the purpose of Bidding, allocation and allotment in the Issue are RIBs, NIIs and QIBs.
- (b) Up to 60% of the QIB Category can be allocated by the Issuer, on a discretionary basis subject to the criteria of minimum and maximum number of Anchor Investors based on allocation size, to the Anchor Investors, in accordance with SEBI ICDR Regulations, with one-third of the Anchor Investor Portion reserved for domestic Mutual Funds subject to valid Bids being received at or above the Issue Price. For details regarding allocation to Anchor Investors, Bidders may refer to the RHP/Prospectus.
- (c) An Issuer can make reservation for certain categories of Bidders/Applicants as permitted under the SEBI ICDR Regulations. For details of any reservations made in the Issue, Bidders/Applicants may refer to the RHP/Prospectus.
- (d) The SEBI ICDR Regulations specify the allocation or Allotment that may be made to various categories of Bidders in an Issue depending upon compliance with the eligibility conditions. Details pertaining to allocation are disclosed on the reverse side of the Revision Form. For Issue specific details in relation to allocation Bidder/Applicant may refer to the RHP/Prospectus.

4.1.6 FIELD NUMBER 6: BIDDER STATUS

(a) Each Bidder/Applicant should check whether it is eligible to apply under applicable law and ensure that any prospective Allotment to it in the Issue is in compliance with the investment

- restrictions under applicable law.
- (b) Certain categories of Bidders/Applicants, such as NRIs, FPIs and FVCIs may not be allowed to Bid/Apply in the Issue or hold Equity Shares exceeding certain limits specified under applicable law. Bidders/Applicants are requested to refer to the RHP/Prospectus for more details.
- (c) Bidders/Applicants should check whether they are eligible to apply on non-repatriation basis or repatriation basis and should accordingly provide the investor status. Details regarding investor status are different in the Resident Bid cum Application Form and Non-Resident Bid cum Application Form.
- (d) Bidders/Applicants should ensure that their investor status is updated in the Depository records.

4.1.7 FIELD NUMBER 7: PAYMENT DETAILS

- (a) Bidders are required to enter either the ASBA Bank account details or the UPI ID in this field. In case the Bidder doesn't provide any of the ASBA Bank account details or the UPI ID then the application would be rejected. For application submitted to Designated Intermediaries (other than SCSBs), Bidder providing both the ASBA Bank account details as well as the UPI ID, the UPI ID will be considered for processing of the application.
- (b) The full Bid Amount (net of any Discount, as applicable) shall be blocked based on the authorization provided in the Bid cum Application Form. If the Discount is applicable in the Issue, the RIBs and Retail Individual Shareholders and Employees Bidding in the Employee Reservation Portion (if any) should indicate the full Bid Amount in the Bid cum Application Form and the payment shall be blocked for the Bid Amount net of Discount. Only in cases where the RHP/Prospectus indicates that part payment may be made, such an option can be exercised by the Bidder. In case of Bidders specifying more than one Bid Option in the Bid cum Application Form, the total Bid Amount may be calculated for the highest of three bid options at net price, i.e. Bid price less Discount offered, if any.
- (c) RIBs bidding at Cut-off price, the amount shall be blocked based on the Cap Price.
- (d) All QIB and NII Bidders (other than Anchor Investors) can participate in the Offer only through the ASBA mechanism.
- (e) RIBs submitting their applications through Designated Intermediaries (other than SCSBs) can participate in the Offer through the UPI mechanism, through their UPI ID linked with their bank account.
- (f) Bid Amount cannot be paid in cash, cheque, demand draft, through money order or through postal order.

4.1.7.1. Instructions for Anchor Investors:

- (a) Anchor Investors shall submit their Bids only with any of the BRLM to the Issue.
- (b) Payments should be made either by direct credit, RTGS, NACH or NEFT.
- (c) The Anchor Escrow Bank(s) shall maintain the monies in the Anchor Escrow Account for and on behalf of the Anchor Investors until the Designated Date.

4.1.7.2. Payment instructions for Bidders (other than Anchor Investors)

(a) **RIBs bidding through Designated Intermediaries** should note that with the introduction of UPI as a payment mechanism, there are four channels of making applications in public issues available to them in Phase I (i.e. from January 1, 2019 till June 30, 2019). The four channels for making applications in public issues available to RIBs bidding through Designated Intermediaries are as follows:

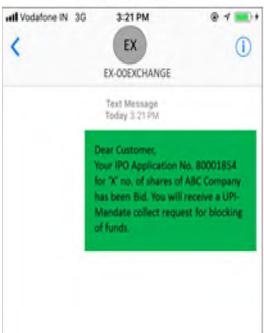
| Channel I | Channel II | Channel III | Channel IV | | |
|---------------------------|---------------------------|----------------------------|----------------------------|--|--|
| RIBs may submit the Bid | RIBs may submit the Bid | RIBs may submit the Bid | RIBs may submit the Bid | | |
| cum Application Form | cum Application Form | cum Application Form | cum Application Form | | |
| with ASBA as the sole | online using the facility | with any of the | with any of the | | |
| mechanism for making | of linked online trading, | Designated | Designated Intermediaries | | |
| payment either | demat and bank account | Intermediaries, along with | (other than SCSBs) and | | |
| physically (at the branch | (3-in-1 type accounts) | details of his/her ASBA | use his/her UPI ID for the | | |
| of the SCSB) or online. | provided by Registered | Account for blocking of | purpose of blocking of | | |

| Channel I | Channel II | Channel III | Channel IV |
|---------------------------|------------|----------------------------|------------|
| For such applications the | Brokers. | funds. | funds. |
| existing process of | | For such applications the | |
| uploading the bid and | | Designated Intermediary | |
| blocking of funds in the | | will upload the bid in the | |
| RIBs' account by the | | stock exchange bidding | |
| SCSB would continue. | | platform and forward the | |
| | | application form to | |
| | | Designated Branch of the | |
| | | concerned SCSB for | |
| | | blocking of funds. | |


For Phase II and Phase III, RIBs will have the option to use only Channel I, Channel II and Channel IV (as described above) for making applications in a public issue.

Please see below a graphical illustrative process of the investor receiving and approving the UPI Mandate Request:

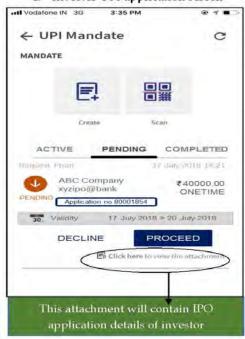
Illustrative SMS



Block request SMS to investor



1. Investor UPI application screen



Block request intimation through UPI application



2. Sample of IPO details in attachment



3. Post verification of details above



4. Pre-confirmation page



- (b) QIB and NII Bidders may submit the Bid cum Application Form either
 - (i) to SCSB in physical or electronic mode through the internet banking facility offered by an SCSB authorizing blocking of funds that are available in the ASBA account specified in the Bid cum Application Form, or
 - (ii) in physical mode to any Designated Intermediary.
- (c) Bidders must specify the Bank Account number, or the UPI ID, as applicable, in the Bid cum Application Form. The Bid cum Application Form submitted by a Bidder and which is accompanied by cash, demand draft, cheque, money order, postal order or any mode of payment other than blocked amounts in the ASBA Account, may not be accepted.
- (d) Bidders should note that application made using third party UPI ID or ASBA Bank account are liable to be rejected.
- (e) Bidders shall note that for the purpose of blocking funds under ASBA facility clearly demarcated funds shall be available in the ASBA Account.
- (f) Bidders should submit the Bid cum Application Form only at the Bidding Centers, i.e. to the respective member of the Syndicate at the Specified Locations, the SCSBs, the Registered Broker at the Broker Centres, the RTA at the Designated CRTA Locations or CDP at the Designated CDP Locations.
- (g) **Bidders bidding through Designated Intermediaries** other than a SCSB, should note that ASBA Forms submitted to such Designated Intermediary may not be accepted, if the SCSB where the ASBA Account, as specified in the Bid cum Application Form, is maintained has not named at least one branch at that location for such Designated Intermediary, to deposit ASBA Forms.
- (h) **Bidders bidding directly through the SCSBs** should ensure that the Bid cum Application Form is submitted to a Designated Branch of a SCSB where the ASBA Account is maintained.
- (i) Upon receipt of the Bid cum Application Form, the Designated Branch of the SCSB may verify if sufficient funds equal to the Bid Amount are available in the ASBA Account, as mentioned in the Bid cum Application Form.
- (j) If sufficient funds are available in the ASBA Account, the SCSB may block an amount equivalent to the Bid Amount mentioned in the Bid cum Application Form and for application directly submitted to SCSB by investor, may enter each Bid option into the electronic bidding system as a separate Bid.
- (k) If sufficient funds are not available in the bank account, the application is liable to be rejected.
- (l) Upon submission of a completed Bid cum Application Form each Bidder (not being a RIB who has opted for the UPI payment mechanism and provided a UPI ID with the Application Form) may be deemed to have agreed to block the entire Bid Amount and authorized the Designated Branch of the SCSB to block the Bid Amount specified in the Bid cum Application Form in the ASBA Account maintained with the SCSBs. For details regarding blocking of Application Amount for RIBs who have provided a UPI ID with the Application

- Form please refer to paragraph 4.1.7.4.
- (m) The Bid Amount may remain blocked in the aforesaid ASBA Account until finalisation of the Basis of Allotment and consequent transfer of the Bid Amount against the Allotted Equity Shares to the Public Issue Account, or until withdrawal or failure of the Issue, or until withdrawal or rejection of the Bid, as the case may be.
- (n) SCSBs bidding in the Issue must apply through an Account maintained with any other SCSB; else their Bids are liable to be rejected.

4.1.7.3 Unblocking of ASBA Account

- (a) Once the Basis of Allotment is approved by the Designated Stock Exchange, the Registrar to the Issue may provide the following details to the controlling branches of each SCSB or the Sponsor Bank, as the case may be, along with instructions to unblock the relevant ASBA Accounts and for successful applications transfer the requisite money to the Public Issue Account designated for this purpose, within the specified timelines: (i) the number of Equity Shares to be Allotted against each Bid, (ii) the amount to be transferred from the relevant ASBA Account to the Public Issue Account, for each Bid, (iii) the date by which funds referred to in (ii) above may be transferred to the Public Issue Account, (iv) the amount to be unblocked, if any, in case of partial allotments and (v) details of rejected ASBA Bids, if any, along with reasons for rejection and details of withdrawn or unsuccessful Bids, if any, to enable the SCSBs or the Sponsor Bank, as the case may be, to unblock the respective ASBA Accounts.
- (b) On the basis of instructions from the Registrar to the Issue, the SCSBs or the Sponsor Bank, as the case may be, may transfer the requisite amount against each successful Bidder to the Public Issue Account and may unblock the excess amount, if any, in the ASBA Account.
- (c) In the event of withdrawal or rejection of the Bid cum Application Form and for unsuccessful Bids, the Registrar to the Issue may give instructions to the SCSB or to the Sponsor Bank to revoke the mandate and, as the case may be, to unblock the Bid Amount in the relevant account within sixWorking Days of the Bid/ Issue Closing Date.

4.1.7.4 Additional Payment Instructions for RIBs bidding through Designated Intermediaries (other than SCSBs) using the UPI mechanism

- (a) Before submission of the application form with the Designated Intermediary (other than SCSBs), an RIB shall download the mobile app for UPI and create a UPI ID (xyz@bankname) of not more than 45 characters with its bank and link it to his/ her bank account where the funds equivalent to the application amount is available.
- (b) RIBs shall ensure that the bank, with which it has its bank account, where the funds equivalent to the application amount is available for blocking has been notified as Issuer Banks for UPI. A list of such banks is available at
 - https://www.sebi.gov.in/sebiweb/other/OtherAction.do?doRecognisedFpi=yes&intmId=40
- (c) RIBs shall mention his / her UPI ID along with the bid details in the Bid cum Application Form in capital letters and submit the Bid cum Application Form to any of the Designated Intermediaries (other than SCSBs).
- (d) The Designated Intermediary (other than SCSBs) upon receipt of the Bid cum Application Form will upload the bid details along with UPI ID in the stock exchange bidding platform.
- (e) Once the bid has been entered into the Stock Exchange bidding platform, the stock exchange will validate the PAN and Demat Account details of the RIB with the Depository. The Depository will validate the aforesaid details on a real time basis and send a response to the stock exchange which will be shared by the stock exchange with the respective Designated Intermediary through its bidding platform, for corrections, if any.
- (f) Once the bid details have been validated by the Depository, the stock exchange will, on a continuous basis, electronically share the bid details along with the UPI ID of the concerned RIB with the Sponsor Bank appointed by the Issuer.
- (g) The Sponsor Bank will validate the UPI ID of the RIB before initiating the Mandate request.
- (h) The Sponsor Bank after validating the UPI ID will initiate a UPI Mandate Request for valid UPI ID on the RIB which will be electronically received by the RIB as an SMS / intimation on his / her mobile number / mobile app associated with the UPI ID linked account. The RIB shall ensure that the details of the Bid are correct by opening the attachment in the UPI Mandate Request and then proceed to authorise the UPI Mandate Request using his/her UPI

PIN. Upon the authorization of the mandate using his/her UPI PIN, an RIB may be deemed to have verified the attachment containing the application details of the RIB in the UPI Mandate Request and have agreed to block the entire Bid Amount and authorized the Sponsor Bank to block the Bid Amount mentioned in the Bid Cum Application Form and subsequent debit in case of allotment.

- (i) Upon successful validation of the block request by the RIB, the said information would be electronically received by the RIB's bank, where the funds, equivalent to the application amount would get blocked in the UPI Linked Bank Account of the RIB. Intimation regarding confirmation of such blocking of funds in the UPI Linked Bank Account of the RIB would also be received by the RIB. Information on the block status request would be shared with the Sponsor Bank which in turn would share it with the stock exchange which in turn would share it with the Registrar in the form of a file for the purpose of reconciliation and display it on the stock exchange bidding platform for the information of the Designated Intermediary.
- (j) RIBs may continue to modify or withdraw the Bid till the closure of the Bidding Period. For each modification of the Bid, the RIB will submit a revised Bid and will receive a new UPI Mandate Request from the Sponsor Bank to be validated as per the process indicated above.
- (k) RIBs to check the correctness of the details on the mandate received before approving the Mandate Request.
- (l) Post closure of the Issue, the stock exchange will share the Bid details with the Registrar along with the final file received from the Sponsor Bank containing status of blocked funds or otherwise, along with the ASBA Account details with respect to applications made by RIBs using UPI ID.

4.1.7.5 **Discount (if applicable)**

- (a) The Discount is stated in absolute rupee terms.
- (b) Bidders applying under RIB category, Retail Individual Shareholder and Employees under Employee Reservation Portion are only eligible for discount. For Discounts offered in the Offer, Bidders may refer to the RHP/Prospectus.
- (c) The Bidders entitled to the applicable Discount in the Issue may block their ASBA Account for an amount that is net of Discount,if applicable.

Bidder (other than employees) may note that in case the net amount blocked (post Discount) is more than two lakh Rupees, the Bidding system automatically considers such applications for allocation under Non-Institutional Category. These applications are neither eligible for Discount nor fall under Retail Category.

4.1.8 FIELD NUMBER 8: SIGNATURES AND OTHER AUTHORISATIONS

- (a) Only the First Bidder/Applicant is required to sign the Bid cum Application Form/Application Form. Bidders/Applicants should ensure that signatures are in one of the languages specified in the Eighth Schedule to the Constitution of India.
- (b) If the ASBA Account is held by a person or persons other than the Bidder/Applicant, then the Signature of the ASBA Account holder(s) is also required.
- (c) The signature has to be correctly affixed in the authorization/undertaking box in the Bid cum Application Form/Application Form, or an authorisation has to be provided to the SCSB or using the UPI to the Sponsor Bank, via the electronic mode, for blocking funds in the ASBA Account equivalent to the Bid Amount mentioned in the Bid cum Application Form/Application Form.
- (d) Bidders/Applicants must note that Bid cum Application Form/Application Form without signature of Bidder/Applicant and /or ASBA Account holder is liable to be rejected.

4.1.9 ACKNOWLEDGEMENT AND FUTURE COMMUNICATION

- (a) Bidders should ensure that they receive the Acknowledgment slip or the acknowledgement number duly signed and stamped by a Designated Intermediary, as applicable, for submission of the Bid cum Application Form.
- (b) All communications in connection with Bids/Applications made in the Issue should be addressed as under:

- i. In case of queries related to Allotment, non-receipt of Allotment Advice, credit of Allotted Equity Shares, unblocking of funds, the Bidders/Applicants should contact the Registrar to the Issue.
- ii. In case of Bids submitted to the Designated Branches of the SCSBs, the Bidders/Applicants should contact the relevant Designated Branch of the SCSB.
- iii. In case of queries relating to uploading of Syndicate ASBA Bids, the Bidders/Applicants should contact the relevant Syndicate Member.
- iv. In case of queries relating to uploading of Bids by a Designated Intermediary, the Bidders/Applicants should contact the relevant Designated Intermediary.
- v. In case of queries relating to uploading of Bids through the UPI Mechanism, the Bidders/Applicants should contact the Designated Intermediary.
- vi. Bidder/Applicant may contact the Company Secretary and Compliance Officer or BRLM(s) in case of any other complaints in relation to the Issue.
- (c) The following details (as applicable) should be quoted while making any queries
 - i. full name of the sole or First Bidder/Applicant, Bid cum Application Form number, Applicants'/Bidders' DP ID, Client ID, PAN, number of Equity Shares applied for, amount paid on application.
 - ii. name and address of the Designated Intermediary, where the Bid was submitted along with the acknowledgment slip from Designated Intermediary or
 - iii. Bids, ASBA Account number or the UPI ID (for RIBs who make the payment of Bid Amount through the UPI mechanism) linked to the ASBA Account where the Bid Amount was blocked

For further details, Bidder/Applicant may refer to the RHP/Prospectus and the Bid cum Application Form.

4.2 INSTRUCTIONS FOR FILING THE REVISION FORM

- (a) During the Bid/Issue Period, any Bidder/Applicant (other than QIBs and NIIs, who can only revise their bid upwards) who has registered his or her interest in the Equity Shares at a particular price level is free to revise his or her Bid within the Price Band using the Revision Form, which is a part of the Bid cum Application Form.
- (b) RIB may revise their Bids or withdraw their bids until Bid/Issue Closing date.
- (c) Revisions can be made in both the desired number of Equity Shares and the Bid Amount by using the Revision Form.
- (d) The Bidder/Applicant can make this revision any number of times during the Bid/ Issue Period. However, for any revision(s) in the Bid, the Bidders/Applicants will have to use the services of the same Designated Intermediary through which such Bidder/Applicant had placed the original Bid. It is clarified that RIBs whose original Bid is made using the UPI mechanism, can make revision(s) to their Bid using the UPI mechanism only, whereby each time the Sponsor Bank will initiate a new UPI Mandate Request. Bidders/Applicants are advised to retain copies of the blank Revision Form and the Bid(s) must be made only in such Revision Form or copies thereof.

A sample revision form is reproduced below:

[THE REMAINDER OF THIS PAGE IS INTENTIONALLY LEFT BLANK]

| LOGO | To, The Board of Directors XYZ LIMITED | 100% BOOK B ISIN: XXX | | Application Form No. | |
|---|--|--|--|--|---|
| SYNDICATE A | EMBER'S STAMP & CODE REGISTERED BROKER (SCSR) | ODE: REASTAMP & COMM | Mr./Ms./M/s. | INTACT DETAILS OF S | OLE FIRST BIDDER |
| | | | LIDIT | | |
| SUE-BROKER'S | SUB-AGENT'S STAMP & CODE SCSB BRANCH ST | AMP & CODE | Address | | 2 2 2 2 2 2 2 |
| | | | Tel. No. (with ST | D code) / Mobile | |
| III NEE | RANCH SERIAL NO. SCSB SERI | 11 8/6 | Z. PAN OF SOL | E / FIRST BIDDUR | |
| BASK | RANCH SERIAL NO. SCSB SERI | M. NO. | 3. BIDDER'S BE | POSITORY ACCOUNT I | DETAILS NSDL |
| | | | For NSDL enter 8 | digit DP ID followed by 8 dig | git Client ID / For CDSL enter 16 digit Cl |
| | | PLEASE CHA | | | |
| Bid | PER LAST BID OR REVISION) No. of Equity Shares Bid | | Price per l | | ff" (Price in multiples of ₹ 1/- only) |
| Options | (Bids must be in multiples of Bid Lot as adv (In Figures) | ertised) | Bid Price | (In Figur Retail Discount | |
| Option I | 4 1 7 1 10 12 13 13 | 100 | 2 2 1 | | (Please |
| (OR) Option 2 | JED THO | | | | |
| (OR) Option 3 5. TO (REVI | SED BID) (ONLA RETAIL INDIVIDUAL BIDDEN | S CAN BID AT *CL | I-OFF") | | |
| Bid Options | No. of Equity Shares Bid | | | | T' (Price in multiples of ₹ 1/- only) |
| Options | (Bids must be in multiples of Bid Lot as adv (In Figures) | ertised) | Bid Price | (In Figure | Net Price "Cut |
| Option I | 4 - 1 - 1 - 1 - 1 - 1 - 1 - 1 - 1 - 1 - | | | | (Please |
| (OR) Option 2 | AEVISED III | 1 1 | | | |
| (OR) Option 3 | | | | | VIIV |
| | DETAILS (IN CAPITAL LETTERS) | 1.1.1.1.1 | | T OPTION : FULL PAY | MENT PART PAYMENT |
| ASBA | tount Blocked (₹ in figures) | | (₹ in words) | | |
| Bank A/c No. | | | | | |
| Bank Name | | | 11111 | | |
| 45 characters) | | | | | |
| TIKE (ON BEHALF OF HEILERY ACREE AND O | ORT REDUCES, IF ANY IGREEN CONFIRM THAT WE HAVE READ AND INDESSTOOD THE T NERWITH HERMES UNDESTANDED AS GIVEN OVERLEAS, INDICONDENSES OF REPUBLIE OF KINT HEIDE | XMS AND CONDITIONS OF THIS RID RE U.S. IF ANY LEGILIBY CONFIRM THAT I | EVISION FORM AND THE ATTACES WE HAVE ISAD THE INSTRUCTION | T) AREDGED PRESPICTES AND THE GENERA S FOR FILLING UP THE SED REVISION FORM | I. Information doctment for investing in Public Estats (INSE OVERLEAD. |
| TA, SIGNATE | RE OF SOLE FIRST BROOFE 7B. SIG | NATURE OF ASBA IAS PER B | BANK ACCOUN | T HOLDER(s) | SYNDICATE MEMBER REGISTERED BE 5CSB (CDP) BTA STAMP (Acknowledging uphad to Atack Lychage system) |
| | | the SCSB to do all acts as | | | is Stock Lychnoge system) |
| | 2) | | | | |
| Date : | , 2018 3) | TE/ | AR HERE | | |
| | XYZ LIMITED | | owledgement Slip | Bid cum Application | |
| LOGO | BID REVISION FORM - INITIAL PUBLIC OF | | ite Member/ Regis r/SCSR/CDP/RTA | Form No. | _ |
| LOGO | | Carlot Street St | | | |
| | | | | PAN of Sole / Fir | st Bidder |
| DPID | | | | PAN of Sole / Fir | st Bidder |
| DPID | | | | PAN of Sole / Fin | |
| DPID CLID | nount Blocked (₹) | ASBA Bank A/c No/UPI to | | PAN of Sole / Fin | Stamp & Signature of SCSB Bra |
| DPID CLID Additional At Bank Name & | Branch | | | PAN of Sole / Fir | |
| DPID CLID Additional At Bank Name & Received from | Branch Mr./Ms./M/s. | | | PAN of Sole / Fir | |
| DPID CLID Additional At Bank Name & | Branch Mr./Ms./M/s. | ASBA Bank A C No. UPI to | | PAN of Sole / Fir | |
| DPID CLID Additional At Bank Name & Received fror Telephone / M | Branch | ASBA Bank A & No / UPI to | AR HERE —— | fember / Name of Sole | Stamp & Signature of SCSB Bra |
| DPID CLID Additional At Bank Name & Received fror Telephone / M | Branch Mr/Ms/M/s obile Email Option 1 Option 2 Option 3 (Equity Shares | ASBA Bank A & No / UPI to | d AR HERE — - | fember / Name of Sole | Stamp & Signature of SCSB Bra |
| DPID CLID Additional At Bank Name & Received from Telephone / M | Branch Mr/Ms/M/s obile Email Option 1 Option 2 Option 3 (Equity Shares | ASBA Bank A & No / UPI to | AR HERE —— | fember / Name of Sole | Stamp & Signature of SCSB Bra |

Instructions to fill each field of the Revision Form can be found on the reverse side of the Revision Form. Other than instructions already highlighted at paragraph 4.1 above, point wise instructions regarding filling up various fields of the Revision Form are provided below:

4.2.1 FIELDS 1, 2 AND 3: NAME AND CONTACT DETAILS OF SOLE/FIRST BIDDER/APPLICANT, PAN OF SOLE/FIRST BIDDER/APPLICANT & DEPOSITORY ACCOUNT DETAILS OF THE BIDDER/APPLICANT

Bidders/ Applicants should refer to instructions contained in paragraphs 4.1.1, 4.1.2 and 4.1.3.

4.2.2 FIELD 4 & 5: BID OPTIONS REVISION 'FROM' AND 'TO'

- (a) Apart from mentioning the revised options in the Revision Form, the Bidder/Applicant must also mention the details of all the bid options given in his or her Bid cum Application Form or earlier Revision Form. For example, if a Bidder/Applicant has Bid for three options in the Bid cum Application Form and such Bidder/Applicant is changing only one of the options in the Revision Form, the Bidder/Applicant must still fill the details of the other two options that are not being revised, in the Revision Form. The Designated Intermediaries may not accept incomplete or inaccurate Revision Forms.
- (b) In case of revision, Bid options should be provided by Bidders/Applicants in the same order as provided in the Bid cum Application Form.
- (c) In case of revision of Bids by RIBs and Retail Individual Shareholders, such Bidders/Applicants should ensure that the Bid Amount, subsequent to revision, does not exceed ₹ 200,000. In case the Bid Amount exceeds ₹ 200,000 due to revision of the Bid or for any other reason, the Bid may be considered, subject to eligibility, for allocation under the Non-Institutional Category, not being eligible for Discount (if applicable) and such Bid may be rejected if it is at the Cut-off Price. The Cut-off Price option is given only to the RIBs, Employees and Retail Individual Shareholders indicating their agreement to Bid for and purchase the Equity Shares at the Issue Price as determined at the end of the Book Building Process.
- (d) In case of revision of Bids by Employees, such Bidders/Applicants should ensure that the Bid Amount, subsequent to revision, does not exceed ₹ 500,000.
- (e) If, however, the RIB does not either revise the Bid or make additional payment and the Issue Price is higher than the cap of the Price Band prior to revision, the number of Equity Shares Bid for shall be adjusted downwards for the purpose of allocation, such that no additional payment would be required from the RIB and the RIB is deemed to have approved such revised Bid at Cut-off Price.
- (f) In case of a downward revision in the Price Band, RIBs and Bids by Employees under the Reservation Portion, who have bid at the Cut-off Price could either revise their Bid or the excess amount paid at the time of Bidding will be unblocked.

4.2.3 FIELD 6: PAYMENT DETAILS

- (a) All Bidders/Applicants are required to authorize blocking of the full Bid Amount (less Discount (if applicable) at the time of submitting the Bid Revision Form. In case of Bidders/Applicants specifying more than one Bid Option in the Bid cum Application Form, the total Bid Amount may be calculated for the highest of three bid options at net price, i.e. Bid price less discount offered, if any.
- (b) Bidder/Applicant may issue instructions to block the revised amount based on cap of the revised Price Band (adjusted for the Discount (if applicable) in the ASBA Account of UPI Linked Bank Account, to the same Designated Intermediary through whom such Bidder/Applicant had placed the original Bid to enable the relevant bank to block the additional Bid Amount, if any.

In case the total amount (i.e., original Bid Amount less discount (if applicable) plus additional payment) exceeds ₹200,000, the Bid may be considered for allocation under the Non-Institutional Category in terms of the RHP/ Prospectus, provided that in case of a Bid by an Employee Bidding in the Employee Reservation Portion, a Bid exceeding ₹ 500,000 will be considered for allocation under the Non-institutional Category in terms of the Red Herring Prospectus/Prospectus. If, however, the Bidder/Applicant does not either revise the Bid or make additional payment and the Issue Price is higher than the cap of the Price Band prior to revision, the number of Equity Shares Bid for, where possible, may be adjusted downwards for the purpose of Allotment, such that additional amount is required blocked and the

Bidder/Applicant is deemed to have approved such revised Bid at the Cut-off Price.

(c) In case of a downward revision in the Price Band, RIBs, Employees and Retail Individual Shareholders, who have bid at the Cut-off Price, could either revise their Bid or the excess amount paid at the time of Bidding may be unblocked after the finalisation of basis of allotment.

4.2.4 FIELD 7: SIGNATURES AND ACKNOWLEDGEMENTS

Bidders/ Applicants may refer to instructions contained at paragraphs 4.1.8 and 4.1.9 for this purpose.

- 4.3 INSTRUCTIONS FOR FILING APPLICATION FORM IN ISSUES MADE OTHER THAN THROUGH THE BOOK BUILDING PROCESS (FIXED PRICE OFFER)
- 4.3.1 FIELDS 1, 2, 3: NAME AND CONTACT DETAILS OF SOLE/FIRST BIDDER/APPLICANT, PAN OF SOLE/FIRST BIDDER/APPLICANT & DEPOSITORY ACCOUNT DETAILS OF THE BIDDER/APPLICANT

Applicants should refer to instructions contained in paragraphs 4.1.1, 4.1.2 and 4.1.3.

4.3.2 FIELD 4: PRICE, APPLICATION QUANTITY & AMOUNT

- (a) The Issuer may mention Price or Price Band in the draft Prospectus. However a prospectus registered with RoC contains one price or coupon rate (as applicable).
- (b) **Minimum Application Value and Bid Lot**: The Issuer in consultation with the Book Running Lead Manager to the Issue (LM) may decide the minimum number of Equity Shares for each Bid to ensure that the minimum application value is within the range of ₹ 10,000 to ₹ 15,000. The minimum Lot size is accordingly determined by an Issuer on basis of such minimum application value.
- (c) Applications by RIBs and Retail Individual Shareholders, must be for such number of shares so as to ensure that the application amount less Discount (as applicable), payable does not exceed ₹ 200,000.
- (d) Applications by Employees must be for such number of shares that the application amount less Discount (as applicable), payable does not exceed ₹ 500,000.
- (e) Applications by other investors must be for such minimum number of shares such that the application amount exceeds ₹ 200,000 and in multiples of such number of Equity Shares thereafter, as may be disclosed in the application form and the Prospectus, or as advertised by the Issuer, as the case may be.
- (f) An application cannot be submitted for more than the Issue size.
- (g) The maximum application by any Applicant should not exceed the investment limits prescribed for them under the applicable laws.
- (h) **Multiple Applications:** An Applicant should submit only one Application Form. Submission of a second Application Form to either the same or other SCSB and duplicate copies of Application Forms bearing the same application number shall be treated as multiple applications and are liable to be rejected.
- (i) For details regarding the procedures to be followed by the Registrar to detect multiple applications, Applicants should refer to paragraphs 4.1.4.2(b) and 4.1.4.2(c).

4.3.3 FIELD NUMBER 5 : CATEGORY OF APPLICANTS

- (a) The categories of applicants identified as per the SEBI ICDR Regulations for the purpose of Bidding, allocation and Allotment in the Issue are RIBs, individual applicants other than RIB's and other investors (including corporate bodies or institutions, irrespective of the number of specified securities applied for).
- (b) An Issuer can make reservation for certain categories of Applicants permitted under the SEBI ICDR Regulations. For details of any reservations made in the Issue, applicants may refer to the Prospectus.
- (c) The SEBI ICDR Regulations specify the allocation or Allotment that may be made to various categories of applicants in an Issue depending upon compliance with the eligibility conditions. Details pertaining to allocation are disclosed on reverse side of the Revision Form. For Issue specific details in relation to allocation applicant may refer to the Prospectus.

4.3.4 FIELD NUMBER 6: INVESTOR STATUS

Applicants should refer to instructions contained in paragraphs 4.1.6.

4.3.5 FIELD 7: PAYMENT DETAILS

- (a) Bidders are required to enter either the ASBA Bank account details or the UPI ID in this field. In case the Bidder doesn't provide any of the ASBA Bank account details or the UPI ID then the application would be rejected. For application submitted to Designated Intermediaries (other than SCSBs), Bidder providing both the ASBA Bank account details as well as the UPI ID, the UPI ID will be considered for processing of the application.
- (b) All Applicants (other than Anchor Investors) are required to make use of ASBA for applying in the Issue.
- (c) RIBs applying through Designated Intermediaries (other than SCSBs) may make use of the UPI mechanism for applying in the Issue.
- (d) Application Amount cannot be paid in cash, cheques or demand drafts through money order or through postal order or through stock invest.

4.3.11.1 Payment instructions for Applicants

Applicants should refer to instructions contained in paragraphs 4.1.7.2.

4.3.11.2 Unblocking of ASBA Account

Applicants should refer to instructions contained in paragraphs 4.1.7.3.

4.3.11.3 Additional Payment Instructions for RIBs bidding through Designated Intermediaries (other than SCSBs) using the UPI mechanism

Applicants should refer to instructions contained in paragraphs 4.1.7.4.

4.3.11.4 **Discount** (if applicable)

Applicants should refer to instructions contained in paragraphs 4.1.7.5.

4.3.12 FIELD NUMBER 8: SIGNATURES AND OTHER AUTHORISATIONS & ACKNOWLEDGEMENT AND FUTURE COMMUNICATION

Applicants should refer to instructions contained in paragraphs 4.1.8 & 4.1.9.

4.4 SUBMISSION OF BID CUM APPLICATION FORM/ REVISION FORM/APPLICATION FORM

4.4.11 Bidders/Applicants may submit completed Bid-cum-application form / Revision Form in the following manner:-

| Mode of Application | Submission of Bid cum Application Form |
|-------------------------|--|
| Anchor Investors | To one of the Book Running Lead Managers at the Specified Locations mentioned |
| Application Form | in the Bid cum Application Form |
| | |
| All Applications (other | (a) To members of the Syndicate in the Specified Locations or Registered Brokers |
| than Anchor Investors) | at the Broker Centres or the CRTAs at the Designated RTA Locations or the |
| | CDPs at the Designated CDP Locations; and |
| | (b) To the Designated Branches of the SCSBs where the ASBA Account is |
| | maintained |

- (a) Bidders/Applicants should submit the Revision Form to the same Designated Intermediary through which such Bidder/Applicant had submitted the original Bid.
- (b) Upon submission of the Bid-cum-Application Form, the Bidder/Applicant will be deemed to have authorized the Issuer to make the necessary changes in the RHP and the Bid cum Application Form as would be required for filing Prospectus with the Registrar of Companies (RoC) and as would be required by the RoC after such filing, without prior or subsequent notice of such changes to the relevant Bidder/Applicant.
- (c) Upon determination of the Issue Price and filing of the Prospectus with the RoC, the Bid-cum-Application Form will be considered as the application form.

SECTION 5: ISSUE PROCEDURE IN BOOK BUILT ISSUE

Book Building, in the context of the Issue, refers to the process of collection of Bids within the Price Band or above the Floor Price and determining the Issue Price based on the Bids received as detailed in Schedule XI of SEBI ICDR Regulations, 2009. The Issue Price is finalised after the Bid/Issue Closing Date. Valid Bids received at or above the Issue Price are considered for allocation in the Issue, subject to applicable regulations and other terms and conditions.

5.1 SUBMISSION OF BIDS

- (a) During the Bid/Issue Period, ASBA Bidders/Applicants may approach any of the Designated Intermediary to register and submit their Bids. Anchor Investors who are interested in subscribing for the Equity Shares should approach one of the BRLM on the Anchor Investor Bidding Date to register and submit their Bid.
- (b) In case of Bidders/Applicants (excluding NIIs and QIBs) bidding at Cut-off Price, the Bidders/Applicants may instruct the SCSBs or the Sponsor Bank, as applicable, to block Bid Amount based on the Cap Price less discount (if applicable).
- (c) For details of the timing on acceptance and upload of Bids in the Stock Exchanges Platform Bidders/Applicants are requested to refer to the RHP.

5.2 ELECTRONIC REGISTRATION OF BIDS

- (a) The Designated Intermediary may register the Bids using the on-line facility of the Stock Exchanges. The Designated Intermediaries can also set up facilities for off-line electronic registration of Bids, subject to the condition that they may subsequently upload the off-line data file into the on-line facilities for Book Building on a regular basis before the closure of the issue.
- (b) On the Bid/ Issue Closing Date, the Designated Intermediaries may upload the Bids till such time as may be permitted by the Stock Exchanges.
- (c) Only Bids that are uploaded on the Stock Exchanges Platform would be considered for allocation/ Allotment. In Phase II, the Designated Intermediaries are given time till 1:00 pm on the day following the Bid/ Issue Closing Date to modify select fields uploaded in the Stock Exchange Platform during the Bid/ Issue Period after which the Stock Exchange(s) send the bid information to the Registrar to the Issue for further processing.

5.3 BUILD UP OF THE BOOK

- (a) Bids received from various Bidders/Applicants through the Designated Intermediaries may be electronically uploaded on the Bidding Platform of the Stock Exchanges' on a regular basis. The book gets built up at various price levels. This information may be available with the BRLM at the end of the Bid/ Issue Period.
- (b) Based on the aggregate demand and price for Bids registered on the Stock Exchanges Platform, a graphical representation of consolidated demand and price as available on the websites of the Stock Exchanges may be made available at the Bidding centres during the Bid/Issue Period.

5.4 WITHDRAWAL OF BIDS

- (a) RIBs can withdraw their Bids until Bid/ Issue Closing Date. In case a RIB wishes to withdraw the Bid, the same can be done by submitting a request for the same to the concerned Designated Intermediary, who shall do the requisite, including unblocking of the funds in the ASBA Account.
- (b) The Registrar to the Issue shall give instruction to the SCSB or the Sponsor Bank, as applicable, for unblocking the ASBA Account upon or after the finalization of basis of Allotment. QIBs and NIIs can neither withdraw nor lower the size of their Bids at any stage.

5.5 REJECTION & RESPONSIBILITY FOR UPLOAD OF BIDS

- (a) The Designated Intermediaries are individually responsible for the acts, mistakes or errors or omission in relation to
 - i. the Bids accepted by the Designated Intermediary;
 - the Bids (including the UPI ID, as applicable) uploaded by the Designated Intermediary;
 and
 - iii. the Bid cum application forms accepted but not uploaded by the Designated Intermediaries.
- (b) The BRLM and their affiliate Syndicate Members, as the case may be, may reject Bids if all the information required is not provided and the Bid cum Application Form is incomplete in any respect.
- (c) The SCSBs or the Sponsor Bank, as applicable, shall have no right to reject Bids, except in case of unavailability of adequate funds in the ASBA Account or on technical grounds.
- (d) In case of QIB Bidders, only the (i) SCSBs (for Bids other than the Bids by Anchor Investors); and (ii) Book Running Lead Managers and their affiliate Syndicate Members (only in the specified locations) have the right to reject bids. However, such rejection shall be made at the time of receiving the Bid and only after assigning a reason for such rejection in writing.
- (e) All bids by QIBs, NIIs & RIBs Bids can be rejected on technical grounds listed herein.

5.5.1 GROUNDS FOR TECHNICAL REJECTIONS

Bid cum Application Forms/Application Form can be rejected on the below mentioned technical grounds either at the time of their submission to any of the Designated Intermediaries, or at the time of finalisation of the Basis of Allotment. Bidders/Applicants are advised to note that the Bids/Applications are liable to be rejected, *inter-alia*, on the following grounds, which have been detailed at various places in this GID:-

- (a) Bid/Application by persons not competent to contract under the Indian Contract Act, 1872, as amended, (other than minors having valid Depository Account as per Demographic Details provided by Depositories);
- (b) Bids/Applications of Bidders (other than Anchor Investors) accompanied by cash, draft, cheques, money order or any other mode of payment other than amounts blocked in the Bidders' ASBA Account;
- (c) Bids/Applications by OCBs;
- (d) In case of partnership firms, Bid/Application for Equity Shares made in the name of the firm. However, a limited liability partnership can apply in its own name;
- (e) In case of Bids/Applications under power of attorney or by limited companies, corporate, trust etc., relevant documents have not been submitted along with the Bid cum application form/Application Form;
- (f) Bids/Applications by persons prohibited from buying, selling or dealing in the shares directly or indirectly by SEBI or any other regulatory authority;
- (g) Bids/Applications by any person outside India if not in compliance with applicable foreign and Indian laws;
- (h) DP ID and Client ID not mentioned in the Bid cum Application Form/Application Form;
- (i) ASBA Account number or UPI ID not mentioned or incorrectly mentioned in the Bid cum Application Form/Application Form;
- (j) PAN not mentioned in the Bid cum Application Form/Application Form except for Bids/Applications by or on behalf of the Central or State Government and officials appointed by the court and by the investors residing in the State of Sikkim, provided such claims have been verified by the Depository Participant;
- (k) In case no corresponding record is available with the Depositories that matches the DP ID, the Client ID and the PAN;
- (l) Bids/Applications for lower number of Equity Shares than the minimum specified for that category of investors;
- (m) Bids/Applications at a price less than the Floor Price & Bids/Applications at a price more than the Cap Price;
- (n) Bids/Applications at Cut-off Price by NIIs and QIBs;
- (o) The amounts mentioned in the Bid cum Application Form/Application Form does not tally with the amount payable for the value of the Equity Shares Bid/Applied for;
- (p) Bids/Applications for amounts greater than the maximum permissible amounts prescribed by the regulations;

- (q) Submission of Bid cum Application Forms/Application Form using third party UPI ID or ASBA Bank Account;
- (r) Submission of more than one Bid cum Application Form per UPI ID and bank account by RIBs bidding through Designated Intermediaries (except for RIBs applying as Retail Individual Shareholder also);
- (s) Bids/Applications for number of Equity Shares which are not in multiples of Equity Shares as specified in the RHP;
- (t) Multiple Bids/Applications as defined in this GID and the RHP/Prospectus;
- (u) Bids not uploaded in the Stock Exchanges bidding system.
- (v) Bid cum Application Forms/Application Forms are not delivered by the Bidders/Applicants within the time prescribed as per the Bid cum Application Forms/Application Form, Bid/Issue Opening Date advertisement and as per the instructions in the RHP and the Bid cum Application Forms;
- (w) Bank account mentioned in the Bid cum Application Form (for Bidders applying through the non-UPI mechanism) may not be an account maintained by SCSB. Inadequate funds in the ASBA Account to block the Bid/Application Amount specified in the Bid cum Application Form/ Application Form at the time of blocking such Bid/Application Amount in the ASBA Account;
- (x) In case of Bids by RIBs (applying through the UPI mechanism), the UPI ID mentioned in the Bid cum Application Form is linked to a third party bank account;
- (y) In case of Bids by RIBs (applying through the UPI mechanism), the UPI ID is not mentioned in the Bid cum Application Form;
- (z) In case of Anchor Investors, Bids/Applications where sufficient funds are not available in Escrow Accounts as per final certificate from the Anchor Escrow Bank;
- (aa) Where no confirmation is received from SCSB or the Sponsor Bank, as applicable, for blocking of funds;
- (bb) Bids/Applications by QIB and NII Bidders (other than Anchor Investors) not submitted through ASBA process;
- (cc) Bid cum Application Form submitted to Designated Intermediaries at locations other than the Bidding Centers or to the Anchor Escrow Bank (assuming that such bank is not a SCSB where the ASBA Account is maintained), to the issuer or the Registrar to the Offer;
- (dd) Bids/Applications not uploaded on the terminals of the Stock Exchanges;
- (ee) Bids/Applications by SCSBs wherein a separate account in its own name held with any other SCSB is not mentioned as the ASBA Account in the Bid cum Application Form/Application Form;
- (ff) The UPI Mandate is not approved by Retail Individual Bidder; and
- (gg) The original Bid/Application is made using the UPI mechanism and revision(s) to the Bid/Application is made using ASBA either physically or online through the SCSB, and *vice-versa*.
- (hh) Bidders are required to enter either the ASBA Bank account details or the UPI ID in the Bid cum Application Form. In case the Bidder doesn't provide any of the ASBA Bank account details or the UPI ID then the application would be rejected. For application submitted to Designated Intermediaries (other than SCSBs), Bidder providing both the ASBA Bank account details as well as the UPI ID, the UPI ID will be considered for processing of the application.
- (ii) RIBs shall ensure that the bank, with which it has its bank account, where the funds equivalent to the application amount is available for blocking has been notified as Issuer Banks for UPI.

 A list of such banks is available at https://www.sebi.gov.in/sebiweb/other/OtherAction.do?doRecognisedFpi=yes&intmId=40
- (jj) The latest/revised UPI Mandate is not approved by Bidder in case of revision of bid;

5.6 BASIS OF ALLOCATION

(a) The SEBI ICDR Regulations specify the allocation or Allotment that may be made to various categories of Bidders/Applicants in an Issue depending on compliance with the applicable eligibility conditions. Certain details pertaining to the percentage of Issue size available for allocation to each category is disclosed overleaf of the Bid cum Application Form and in the RHP / Prospectus. For details in relation to allocation, the Bidder/Applicant may refer to the RHP / Prospectus.

- (b) Under-subscription in any category (except QIB category) is allowed to be met with spill-over from any other category or combination of categories at the discretion of the Issuer and in consultation with the BRLM and the Designated Stock Exchange and in accordance with the SEBI ICDR Regulations. Unsubscribed portion in QIB Category is not available for subscription to other categories.
- (c) In case of under subscription in the Net Issue, spill-over to the extent of such undersubscription may be permitted from the Reserved Portion to the Net Issue. For allocation in the event of an under-subscription applicable to the Issuer, Bidders/Applicants may refer to the RHP.

(d) Illustration of the Book Building and Price Discovery Process

Bidders should note that this example is solely for illustrative purposes and is not specific to the Issue; it also excludes Bidding by Anchor Investors.

Bidders can bid at any price within the price band. For instance, assume a price band of ₹ 20 to ₹ 24 per share, issue size of 3,000 equity shares and receipt of five bids from Bidders, details of which are shown in the table below. The illustrative book given below shows the demand for the equity shares of the issuer at various prices and is collated from bids received from various investors.

| Bid Quantity | Bid Amount (₹) | Cumulative Quantity | Subscription | |
|--------------|----------------|----------------------------|--------------|--|
| 500 | 24 | 500 | 16.67% | |
| 1,000 | 23 | 1,500 | 50.00% | |
| 1,500 | 22 | 3,000 | 100.00% | |
| 2,000 | 21 | 5,000 | 166.67% | |
| 2,500 | 20 | 7,500 | 250.00% | |

The price discovery is a function of demand at various prices. The highest price at which the Issuer is able to Issue the desired number of equity shares is the price at which the book cuts off, i.e., ₹ 22.00 in the above example. The issuer, in consultation with the Book Running Lead Managers, may finalise the Issue Price at or below such cut-off price, i.e., at or below ₹ 22.00. All bids at or above this Issue Price and cut-off bids are valid bids and are considered for allocation in the respective categories.

(e) Alternate Method of Book Building

In case of FPOs, Issuers may opt for an alternate method of Book Building in which only the Floor Price is specified for the purposes of Bidding ("Alternate Book Building Process"). The Issuer may specify the Floor Price in the RHP or advertise the Floor Price at least one Working Day prior to the Bid/ Issue Opening Date. QIBs may Bid at a price higher than the Floor Price and the Allotment to the QIBs is made on a price priority basis. The Bidder with the highest Bid Amount is allotted the number of Equity Shares Bid for and then the second highest Bidder is Allotted Equity Shares and this process continues until all the Equity Shares have been allotted. RIBs, NIIs and Employees are Allotted Equity Shares at the Floor Price and allotment to these categories of Bidders is made proportionately. If the number of Equity Shares Bid for at a price is more than available quantity then the Allotment may be done on a proportionate basis. Further, the Issuer may place a cap either in terms of number of specified securities or percentage of issued capital of the Issuer that may be Allotted to a single Bidder, decide whether a Bidder be allowed to revise the bid upwards or downwards in terms of price and/or quantity and also decide whether a Bidder be allowed single or multiple bids.

SECTION 6: ISSUE PROCEDURE IN FIXED PRICE ISSUE

Applicants may note that there is no Bid cum Application Form in a Fixed Price Issue. As the Issue Price is mentioned in the Fixed Price Issue therefore on filing of the Prospectus with the RoC, the Application so submitted is considered as the application form.

Applicants may only use the specified Application Form for the purpose of making an Application in terms of the Prospectus which may be submitted through the Designated Intermediary.

ASBA Applicants may submit an Application Form either in physical form to the Designated Intermediaries or

in the electronic form to the SCSB or the Designated Branches of the SCSBs authorising blocking of funds that are available in the ASBA Account specified in the Application Form only. The Application Form is also made available on the websites of the Stock Exchanges at least one day prior to the Bid/Issue Opening Date.

In a Fixed Price Issue, allocation in the net offer to the public category is made as follows: minimum fifty per cent to Retail Individual Bidders; and remaining to

- (i) individual investors other than Retail Individual Bidders; and
- (ii) other Applicants including corporate bodies or institutions, irrespective of the number of specified securities applied for. The unsubscribed portion in either of the categories specified above may be allocated to the Applicants in the other category.

For details of instructions in relation to the Application Form, Bidders/Applicants may refer to the relevant section of the GID.

SECTION 7: ALLOTMENT PROCEDURE AND BASIS OF ALLOTMENT

The Allotment of Equity Shares to Bidders/Applicants other than Retail Individual Bidders and Anchor Investors may be on proportionate basis. For Basis of Allotment to Anchor Investors, Bidders/Applicants may refer to RHP/Prospectus. No Retail Individual Bidders will be allotted less than the minimum Bid Lot subject to availability of shares in Retail Individual Bidder Category and the remaining available shares, if any will be Allotted on a proportionate basis. The Issuer is required to receive a minimum subscription of 90% of the Fresh Issue (excluding any Offer for Sale of specified securities). However, in case the Issue is in the nature of Offer for Sale only, then minimum subscription may not be applicable.

7.1 ALLOTMENT TO RIBs

Bids received from the RIBs at or above the Issue Price may be grouped together to determine the total demand under this category. If the aggregate demand in this category is less than or equal to the Retail Category at or above the Issue Price, full Allotment may be made to the RIBs to the extent of the valid Bids. If the aggregate demand in this category is greater than the allocation in the Retail Category at or above the Issue Price, then the maximum number of RIBs who can be Allotted the minimum Bid Lot will be computed by dividing the total number of Equity Shares available for Allotment to RIBs by the minimum Bid Lot ("Maximum RIB Allottees"). The Allotment to the RIBs will then be made in the following manner:

- (a) In the event the number of RIBs who have submitted valid Bids in the Issue is equal to or less than Maximum RIB Allottees; (i) all such RIBs shall be Allotted the minimum Bid Lot; and (ii) the balance available Equity Shares, if any, remaining in the Retail Category shall be Allotted on a proportionate basis to the RIBs who have received Allotment as per (i) above for the balance demand of the Equity Shares Bid by them (i.e. who have Bid for more than the minimum Bid Lot).
- (b) In the event the number of RIBs who have submitted valid Bids in the Issue is more than Maximum RIB Allottees, the RIBs (in that category) who will then be Allotted minimum Bid Lot shall be determined on the basis of draw of lots.

7.2 ALLOTMENT TO NIIs

Bids received from NIIs at or above the Issue Price may be grouped together to determine the total demand under this category. The Allotment to all successful NIIs may be made at or above the Issue Price. If the aggregate demand in this category is less than or equal to the Non-Institutional Category at or above the Issue Price, full Allotment may be made to NIIs to the extent of their demand. In case the aggregate demand in this category is greater than the Non-Institutional Category at or above the Issue Price, Allotment may be made on a proportionate basis up to a minimum of the Non-Institutional Category.

7.3 ALLOTMENT TO QIBs

For the Basis of Allotment to Anchor Investors, Bidders/Applicants may refer to the SEBI ICDR Regulations or RHP / Prospectus. Bids received from QIBs Bidding in the QIB Category (net of Anchor Portion) at or above the Issue Price may be grouped together to determine the total demand under this category. The QIB Category may be available for Allotment to QIBs who have Bid at a price that is equal to or greater than the Issue Price. Allotment may be undertaken in the following manner:

- (a) In the first instance allocation to Mutual Funds for up to 5% of the QIB Category may be determined as follows: (i) In the event that Bids by Mutual Fund exceeds 5% of the QIB Category, allocation to Mutual Funds may be done on a proportionate basis for up to 5% of the QIB Category; (ii) In the event that the aggregate demand from Mutual Funds is less than 5% of the QIB Category then all Mutual Funds may get full allotment to the extent of valid Bids received above the Issue Price; and (iii) Equity Shares remaining unsubscribed, if any and not allocated to Mutual Funds may be available for allotment to all QIBs as set out at paragraph 7.4(b) below;
- (b) In the second instance, allotment to all QIBs may be determined as follows: (i) In the event of oversubscription in the QIB Category, all QIBs who have submitted Bids above the Issue Price may be Allotted Equity Shares on a proportionate basis for up to 95% of the QIB Category; (ii) Mutual Funds, who have received allocation as per (a) above, for less than the number of Equity Shares Bid for by them, are eligible to receive Equity Shares on a proportionate basis along with other QIBs; and (iii) Under-subscription below 5% of the QIB Category, if any, from Mutual Funds, may be included for allocation to the remaining QIBs on a proportionate basis.

7.4 ALLOTMENT TO ANCHOR INVESTOR (IF APPLICABLE)

- (a) Allocation of Equity Shares to Anchor Investors at the Anchor Investor Issue Price will be at the discretion of the issuer in consultation with the BRLM, subject to compliance with the following requirements:
 - i. not more than 60% of the QIB Category will be allocated to Anchor Investors;
 - ii. one-third of the Anchor Investor Portion shall be reserved for domestic Mutual Funds, subject to valid Bids being received from domestic Mutual Funds at or above the price at which allocation is being done to other Anchor Investors; and
 - iii. allocation to Anchor Investors shall be on a discretionary basis and subject to:
 - a maximum number of two Anchor Investors for allocation up to ₹ 10 crores;
 - a minimum number of two Anchor Investors and maximum number of 15 Anchor Investors for allocation of more than ₹ 10 crores and up to ₹ 250 crores, subject to minimum allotment of ₹ 5 crores per such Anchor Investor; and
 - a minimum number of five Anchor Investors and maximum number of 15 Anchor Investors for allocation of more than ₹ 250 crores and an additional 10 Anchor Investors for every additional ₹ 250 crores or part thereof, subject to minimum allotment of ₹ 5 crores per such Anchor Investor.
- (b) An Anchor Investor shall make an application of a value of at least ₹100 million in the Issue.
- (c) A physical book is prepared by the Registrar on the basis of the Bid cum Application Forms received from Anchor Investors. Based on the physical book and at the discretion of the Issuer in consultation with the BRLM(s), selected Anchor Investors will be sent a CAN and if required, a revised CAN.
- In the event that the Issue Price is higher than the Anchor Investor Issue Price: Anchor Investors will be sent a revised CAN within one day of the Pricing Date indicating the number of Equity Shares allocated to such Anchor Investor and the pay-in date for payment of the balance amount. Anchor Investors are then required to pay any additional amounts, being the difference between the Issue Price and the Anchor Investor Issue Price, as indicated in the revised CAN within the pay-in date referred to in the revised CAN. Thereafter, the Allotment Advice will be issued to such Anchor Investors.

(e) In the event the Issue Price is lower than the Anchor Investor Issue Price: Anchor Investors who have been Allotted Equity Shares will directly receive Allotment Advice.

7.5 BASIS OF ALLOTMENT FOR QIBs (OTHER THAN ANCHOR INVESTORS), NIIs AND RESERVED CATEGORY IN CASE OF OVER-SUBSCRIBED ISSUE

In the event of the Issue being over-subscribed, the Issuer may finalise the Basis of Allotment in consultation with the Designated Stock Exchange in accordance with the SEBI ICDR Regulations.

The allocation may be made in marketable lots, on a proportionate basis as explained below:

- (a) Bidders may be categorized according to the number of Equity Shares applied for;
- (b) The total number of Equity Shares to be Allotted to each category as a whole may be arrived at on a proportionate basis, which is the total number of Equity Shares applied for in that category (number of Bidders in the category multiplied by the number of Equity Shares applied for) multiplied by the inverse of the over-subscription ratio;
- (c) The number of Equity Shares to be Allotted to the successful Bidders may be arrived at on a proportionate basis, which is total number of Equity Shares applied for by each Bidder in that category multiplied by the inverse of the over-subscription ratio;
- (d) In all Bids where the proportionate Allotment is less than the minimum Bid Lot decided per Bidder, the Allotment may be made as follows: the successful Bidders out of the total Bidders for a category may be determined by a draw of lots in a manner such that the total number of Equity Shares Allotted in that category is equal to the number of Equity Shares calculated in accordance with (b) above; and each successful Bidder may be Allotted a minimum of such Equity Shares equal to the minimum Bid Lot finalised by the Issuer;
- (e) If the proportionate Allotment to a Bidder is a number that is more than the minimum Bid Lot but is not a multiple of one (which is the marketable lot), the decimal may be rounded off to the higher whole number if that decimal is 0.5 or higher. If that number is lower than 0.5 it may be rounded off to the lower whole number. Allotment to all Bidders in such categories may be arrived at after such rounding off; and
- (f) If the Equity Shares allocated on a proportionate basis to any category are more than the Equity Shares Allotted to the Bidders in that category, the remaining Equity Shares available for allotment may be first adjusted against any other category, where the Allotted Equity Shares are not sufficient for proportionate Allotment to the successful Bidders in that category. The balance Equity Shares, if any, remaining after such adjustment may be added to the category comprising Bidders applying for minimum number of Equity Shares.

7.6 DESIGNATED DATE AND ALLOTMENT OF EQUITY SHARES

- (a) **Designated Date:** On the Designated Date, the Escrow Bank shall transfer the funds represented by allocation of Equity Shares to Anchor Investors from the Escrow Accounts, as per the terms of the Cash Escrow Agreement, into the Public Offer Account with the Bankers to the Issue. The balance amount after transfer to the Public Issue Account shall be transferred to the Refund Account. Payments of refund to the Bidders applying in the Anchor Investor Portion shall be made from the Refund Account as per the terms of the Cash Escrow Agreement and the RHP. On the Designated Date, the Registrar to the Issue shall instruct the SCSBs or the Sponsor Bank, as applicable, to transfer funds represented by allocation of Equity Shares from ASBA Accounts into the Public Issue Account.
- (b) Issuance of Allotment Advice: Upon approval of the Basis of Allotment by the Designated Stock Exchange, the Registrar shall upload the same on its website. On the basis of the approved Basis of Allotment, the Issuer shall pass necessary resolutions and undertake corporate actions to facilitate the Allotment and credit of Equity Shares to successful Bidders/Applicants. Bidders/Applicants are advised to instruct their Depository Participant to accept the Equity Shares that may be allotted to them pursuant to the

Issue.

Pursuant to confirmation of such corporate actions, the Registrar will dispatch Allotment Advice to the Bidders/Applicants who have been Allotted Equity Shares in the Offer.

- (c) The dispatch of Allotment Advice shall be deemed a valid, binding and irrevocable contract.
- (d) Issuer will ensure that: (i) the Allotment of Equity Shares; and (ii) credit of shares to the successful Bidders/Applicants Depository Account will be completed within five Working Days of the Bid/ Offer Closing Date.

SECTION 8: INTEREST AND REFUNDS

8.1 COMPLETION OF FORMALITIES FOR LISTING & COMMENCEMENT OF TRADING

The Issuer may ensure that all steps for the completion of the necessary formalities for listing and commencement of trading at all the Stock Exchanges are taken within six Working Days of the Bid/Offer Closing Date.

8.2 GROUNDS FOR REFUND

8.2.1 NON RECEIPT OF LISTING PERMISSION

An Issuer makes an application to the Stock Exchange(s) for permission to deal in/list and for an official quotation of the Equity Shares. All the Stock Exchanges from where such permission is sought are disclosed in RHP/Prospectus. The Designated Stock Exchange will be disclosed in the RHP/Prospectus with which the Basis of Allotment may be finalised.

If the Issuer fails to make application to the Stock Exchange(s) and obtain permission for listing of the Equity Shares, in accordance with the provisions of Section 40 of the Companies Act, 2013, the Issuer may be punishable with a fine which shall not be less than $\stackrel{?}{\underset{?}{$\sim}}$ 5 lakhs but which may extend to $\stackrel{?}{\underset{?}{$\sim}}$ 50 lakhs and every officer of the Issuer who is in default shall be punishable with imprisonment for a term which may extend to one year or with fine which shall not be less than $\stackrel{?}{\underset{?}{$\sim}}$ 50,000 but which may extend to $\stackrel{?}{\underset{?}{$\sim}}$ 3 lakhs, or with both.

If the permissions to deal in and for an official quotation of the Equity Shares are not granted by any of the Stock Exchange(s), the Issuer may forthwith take steps to refund, without interest, all moneys received from the Bidders/Applicants in pursuance of the RHP/Prospectus.

If such money is not refunded to Bidders within the prescribed time after the Issuer becomes liable to repay it, then the Issuer and every director of the Issuer who is an officer in default may, on and from such expiry of such period, be liable to repay the money, with interest at such rate, as disclosed in the RHP/Prospectus.

8.2.2 NON RECEIPT OF MINIMUM SUBSCRIPTION

If the Issuer does not receive a minimum subscription of 90% of the Net Offer (excluding any offer for sale of specified securities), including devolvement to the Underwriters, as applicable, the Issuer may forthwith, take steps to unblock the entire subscription amount received within six Working Days of the Bid/ Offer Closing Date and repay, without interest, all moneys received from Anchor Investors. This is further subject to the compliance with Rule 19(2)(b) of the SCRR. In case the Offer is in the nature of Offer for Sale only, then minimum subscription may not be applicable. In case of under-subscription in the Offer, the Equity Shares in the Fresh Issue will be issued prior to the sale of Equity Shares in the Offer for Sale.

If there is a delay beyond the prescribed time after the Issuer becomes liable to pay or unblock the amount received from Bidders, then the Issuer and every director of the Issuer who is an officer in default may on and from expiry of prescribed time period under applicable laws, be jointly and severally liable to repay the money, with interest at the rate of 15% per annum in accordance with the Companies (Prospectus and Allotment of Securities) Rules, 2014, as amended.

8.2.3 MINIMUM NUMBER OF ALLOTTEES

The Issuer may ensure that the number of prospective Allottees to whom Equity Shares may be allotted may not be less than 1,000 failing which the entire application monies may be refunded forthwith.

8.2.4 IN CASE OF ISSUES MADE UNDER COMPULSORY BOOK BUILDING

In case an Issuer not eligible under Regulation 26(1) of the SEBI ICDR Regulations, 2009 comes for an Issue under Regulation 26(2) of SEBI (ICDR) Regulations, 2009 but fails to Allot at least 75% of the Net Issue to QIBs, in such case full subscription money is to be refunded.

8.3 MODE OF REFUND

- 1. **In case of ASBA Bids:** Within six Working Days of the Bid/Offer Closing Date, the Registrar to the Offer may give instructions to SCSBs or in case of Bids by RIBs applying through the UPI mechanism to the Sponsor Bank, to revoke the mandate and for unblocking the amount for unsuccessful Bids or for any excess amount blocked on Bidding.
- 2. **In case of Anchor Investors:** Within six Working Days of the Bid/Offer Closing Date, the Registrar to the Offer may dispatch the refund orders for all amounts payable to unsuccessful Anchor Investors.
- 3. In case of Anchor Investors, the Registrar to the Offer may obtain from the depositories the Bidders' bank account details, including the MICR code, on the basis of the DP ID, Client ID and PAN provided by the Anchor Investors in their Bid cum Application Forms for refunds. Accordingly, Anchor Investors are advised to immediately update their details as appearing on the records of their depositories. Failure to do so may result in delays in dispatch of refund orders or refunds through electronic transfer of funds, as applicable, and any such delay may be at the Anchor Investors' sole risk and neither the Issuer, the Registrar to the Offer, the Escrow Collection Banks, or the Syndicate, may be liable to compensate the Anchor Investors for any losses caused to them due to any such delay, or liable to pay any interest for such delay. Please note that refunds shall be credited only to the bank account from which the Bid Amount was remitted to the Escrow Bank.
- 4. In the case of Bids from Eligible NRI Bidders and FPIs, refunds, if any, may generally be payable in Indian Rupees only and net of bank charges and/or commission. If so desired, such payments in Indian Rupees may be converted into U.S. Dollars or any other freely convertible currency as may be permitted by the RBI at the rate of exchange prevailing at the time of remittance and may be dispatched by registered post. The Company may not be responsible for loss, if any, incurred by the Bidder/Applicant on account of conversion of foreign currency.

8.3.1 Electronic mode of making refunds for Anchor Investors

The payment of refund, if any, may be done through various electronic modes as mentioned below:

- i. NACH—National Automated Clearing House is a consolidated system of ECS. Payment of refunds would be done through NACH for Anchor Investors having an account at any of the centres specified by the RBI where such facility has been made available. This would be subject to availability of complete bank account details including Magnetic Ink Character Recognition (MICR) code wherever applicable from the depository. The payment of refunds through NACH is mandatory for Anchor Investors having a bank account at any of the centres where NACH facility has been made available by the RBI (subject to availability of all information for crediting the refund through NACH including the MICR code as appearing on a cheque leaf, from the depositories), except where the applicant is otherwise disclosed as eligible to get refunds through NEFT or Direct Credit or RTGS;
- ii. **NEFT**—Payment of refund may be undertaken through NEFT wherever the branch of the Anchor Investors' bank is NEFT enabled and has been assigned the Indian Financial System

Code ("IFSC"), which can be linked to the MICR of that particular branch. The IFSC may be obtained from the website of RBI as at a date prior to the date of payment of refund, duly mapped with MICR numbers. Wherever the Anchor Investors have registered their nine-digit MICR number and their bank account number while opening and operating the demat account, the same may be duly mapped with the IFSC of that particular bank branch and the payment of refund may be made to the Anchor Investors through this method. In the event NEFT is not operationally feasible, the payment of refunds may be made through any one of the other modes as discussed in this section;

- iii. **Direct Credit**—Anchor Investors having their bank account with the Refund Banker may be eligible to receive refunds, if any, through direct credit to such bank account; and
- iv. RTGS—Anchor Investors having a bank account with a bank branch which is RTGS enabled as per the information available on the website of RBI and whose refund amount exceeds ₹ 0.2 million, shall be eligible to receive refund through RTGS, provided the Demographic Details downloaded from the Depositories contain the nine digit MICR code of the Anchor Investor's bank which can be mapped with the RBI data to obtain the corresponding IFSC. Charges, if any, levied by the Anchor Escrow Bank for the same would be borne by our Company. Charges, if any, levied by the Anchor Investor's bank receiving the credit would be borne by the Anchor Investor;

Please note that refunds through the abovementioned modes shall be credited only to the bank account from which the Bid Amount was remitted to the Escrow Bank.

For details of levy of charges, if any, for any of the above methods, Bank charges, if any, for cashing such cheques, pay orders or demand drafts at other centers etc. Bidders/Applicants may refer to RHP/Prospectus.

8.4 INTEREST IN CASE OF DELAY IN ALLOTMENT OR REFUND

The Issuer may pay interest at the rate of 15% per annum if refund orders, as applicable, are not dispatched or if, in a case where the refund or portion thereof is made in electronic manner, the refund instructions have not been given to the clearing system in the disclosed manner/instructions for unblocking of funds in the ASBA Account are not dispatched within the six Working Days of the Bid/Offer Closing Date.

The Issuer may pay interest at 15% per annum for any delay beyond 6 days from the Bid/ Offer Closing Date, if Allotment is not made.

SECTION 9: GLOSSARY AND ABBREVIATIONS

Unless the context otherwise indicates or implies, certain definitions and abbreviations used in this document may have the meaning as provided below. References to any legislation, act or regulation may be to such legislation, act or regulation as amended from time to time. In case of inconsistency in the description of a term mentioned herein below and the description ascribed to such term in the Red Herring Prospectus/Prospectus, the description as ascribed to such term in the Red Herring Prospectus shall prevail.

| Term | Description |
|---|---|
| Allotment/Allot/Allotted | The allotment of Equity Shares pursuant to the Offer to successful Bidders/Applicants |
| Allotment Advice | Note or advice or intimation of Allotment sent to the Bidders/Applicants who have been Allotted Equity Shares after the Basis of Allotment has been approved by the designated Stock Exchanges |
| Allottee | A Bidder/Applicant to whom the Equity Shares are Allotted |
| Anchor Escrow Account | Account opened with the Anchor Collection Bank and in whose favour the Anchor Investors may transfer money through NEFT/RTGS/direct credit in respect of the Bid Amount when submitting a Bid. |
| Anchor Escrow Bank | Refer to definition of Banker(s) to the Issue |
| Anchor Investor | A Qualified Institutional Buyer, applying under the Anchor Investor Portion in accordance with the requirements specified in SEBI ICDR Regulations and the Red Herring Prospectus |
| Anchor Investor Portion | Up to 60% of the QIB Category which may be allocated by the Issuer in consultation with the BRLM, to Anchor Investors on a discretionary basis. One-third of the Anchor Investor Portion is reserved for domestic Mutual Funds, subject to valid Bids being received from domestic Mutual Funds at or above the price at which allocation is being done to Anchor Investors |
| Application Form | The form in terms of which the Applicant should make an application for Allotment in case of issues other than Book Built Issues, includes Fixed Price Offer |
| Application Supported by Blocked Amount /ASBA | An application, whether physical or electronic, used by Bidders/Applicants, other than Anchor Investors, to make a Bid and authorising an SCSB to block the Bid Amount in the specified bank account maintained with such SCSB and will include amounts blocked by RIBs using the UPI mechanism |
| ASBA Account | Account maintained with an SCSB which may be blocked by such SCSB or the account of the RIB Bidder blocked upon acceptance of UPI Mandate Request by RIBs using the UPI Mechanism to the extent of the Bid Amount of the Bidder/Applicant |
| Banker(s) to the Offer/ Anchor Escrow Bank(s)/Collecting Banker | The banks which are clearing members and registered with SEBI as Banker to the Offer with whom the Anchor Escrow Accounts for Anchor Investors may be opened, and as disclosed in the RHP/Prospectus and Bid cum Application Form of the Issuer |
| Basis of Allotment | The basis on which the Equity Shares may be Allotted to successful Bidders/Applicants under the Offer |
| Bid | An indication to make an offer during the Bid/Offer Period by a prospective Bidder pursuant to submission of Bid cum Application Form or during the Anchor Investor Bid/ Offer Date by the Anchor Investors, to subscribe for or purchase the Equity Shares of the Issuer at a price within the Price Band, including all revisions and modifications thereto. In case of issues undertaken through the fixed price process, all references to a Bid should be construed to mean an Application |
| Bid Amount | The highest value of the optional Bids indicated in the Bid cum Application Form and payable by the Bidder/Applicant upon submission of the Bid (except for Anchor Investors), less discounts (if applicable). In case of issues undertaken through the fixed price process, all references to the Bid Amount should be construed to mean the Application Amount |
| Bid/ Issue Closing Date | Except in the case of Anchor Investors (if applicable), the date after which the Designated Intermediaries may not accept any Bids for the Issue, which may be notified in an English national daily, a Hindi national daily and a regional language newspaper at the place where the registered office of the Issuer is situated, each with wide circulation. Applicants/Bidders may refer to the RHP/Prospectus for the Bid/Offer Closing Date |

| Term | Description |
|---|--|
| Bid/ Issue Opening Date | The date on which the Designated Intermediaries may start accepting Bids for the Issue, which may be the date notified in an English national daily, a Hindi national daily and a regional language newspaper at the place where the registered office of the Issuer is situated, each with wide circulation. Applicants/Bidders may refer to the RHP/Prospectus for the Bid/Offer Opening Date |
| Bid/Offer Period | Except in the case of Anchor Investors (if applicable), the period between the Bid/ Issue Opening Date and the Bid/Issue Closing Date inclusive of both days and during which prospective Bidders/Applicants (other than Anchor Investors) can submit their Bids, inclusive of any revisions thereof. The Issuer may consider closing the Bid/ Offer Period for QIBs one working day prior to the Bid/Offer Closing Date in accordance with the SEBI ICDR Regulations. Applicants/Bidders may refer to the RHP/Prospectus for the Bid/Offer Period |
| Bid cum Application Form | An application form, whether physical or electronic, used by Bidders, other than Anchor Investors, to make a Bid and which will be considered as the application for Allotment in terms of the Red Herring Prospectus and the Prospectus |
| Bidder/Applicant | Any prospective investor who makes a Bid/Application pursuant to the terms of the RHP/Prospectus and the Bid cum Application Form. In case of issues undertaken through the fixed price process, all references to a Bidder/Applicant should be construed to mean an Bidder/Applicant |
| Book Built Process/Book Building Process/Book Building Method | The book building process as provided under SEBI ICDR Regulations, in terms of which the Offer is being made |
| Book Running Lead Manager(s)/BRLM(s)/Lead Manager(s)/Lead Manager/LM | The Book Running Lead Manager to the Offer as disclosed in the RHP/Prospectus and the Bid cum Application Form of the Issuer. In case of issues undertaken through the fixed price process, all references to the Book Running Lead Manager should be construed to mean the Book Running Lead Manager or BRLM |
| Broker Centres | Broker centres notified by the Stock Exchanges, where Bidders/Applicants can submit the Bid cum Application Forms to a Registered Broker. The details of such broker centres, along with the names and contact details of the Registered Brokers are available on the websites of the Stock Exchanges |
| Business Day | Monday to Saturday (except 2 nd and 4 th Saturday of a month and public holidays) |
| CAN/Confirmation of Allotment Note | The note or advice or intimation sent to each successful Bidder/Applicant indicating the Equity Shares which may be Allotted, after approval of Basis of Allotment by the Designated Stock Exchange |
| Cap Price | The higher end of the Price Band, above which the Offer Price and the Anchor Investor Offer Price may not be finalised and above which no Bids may be accepted |
| Cash Escrow Agreement | Agreement to be entered into among the Issuer, the Registrar to the Offer, the BRLM, the Anchor Escrow Bank and the Refund Bank(s) for collection of the Bid Amounts from Anchor Investors and where applicable, remitting refunds of the amounts collected to the Anchor Investors on the terms and conditions thereof |
| Client ID | Client Identification Number maintained with one of the Depositories in relation to demat account |
| Collecting Depository Participant or CDPs | A depository participant as defined under the Depositories Act, 1996, registered with SEBI and who is eligible to procure Bids at the Designated CDP Locations in terms of circular no. CIR/CFD/POLICYCELL/11/2015 dated November 10, 2015 issued by SEBI |
| Collecting Registrar and Share Transfer Agents or CRTAs | Registrar and share transfer agents registered with SEBI and eligible to procure Bids at the Designated RTA Locations in terms of the Circular on Streamlining of Public Issues |
| Cut-off Price | Offer Price, finalised by the Issuer in consultation with the BRLM, which can be any price within the Price Band (inclusive of the floor price and cap price). Only RIBs, Retail Individual Shareholders and employees are entitled to Bid at the Cut-off Price. No other category of Bidders/Applicants are entitled to Bid at the Cut-off Price |
| DP | Depository Participant |
| DP ID | Depository Participant's Identification Number |
| Depositories | National Securities Depository Limited and Central Depository Services (India) Limited |
| Demographic Details | Details of the Bidders/Applicants including the Bidder/Applicant's address, name of the Applicant's father/husband, investor status, occupation and bank account details |

| Bidders/Applicants (excluding Anchor Investors) and a list of which is available of https://www.sebi.gov.in/sebis/webtort/OtherAction.do/doRecognised-yes Designated CDP Locations Such locations of the CDPs where Bidders can submit the Bid cum Application For to Collecting Depository Participants eligible to accept Bid cum Application Forms available on the respective websites of the Stock Exchanges (www.bscindia.com) Designated Date The data on which funds are transferred by the Anchor Escrow Bank from the ASB Account, and the amounts blocked by the SCSBs are transferred from the ASB Account, as the case may be, to the Public Offer Account or the Refund Account, appropriate, after the Prospectus is filed with the RoC, following which the board directors may Allot Equity Shares to successful Bidders/Applicants in the Fresh Offer Account or the Refund Account, and interest in the RoC, following which the board directors may Allot Equity Shares to successful Bidders/Applicants in the Fresh Offer Sale Designated Intermediaries Collecting Agent Designated Intermediaries Collecting Agent Syndicate Members, sub-syndicate/Agents, SCSBs, Registered Brokers, Brokers, to CDPs and CRTAs, who are authorized to collect Bid cum Application Forms from the Bidders, in relation to the Offer Designated RTA Locations The details of such Designated RTA Locations, along with names and contact details the CRTAs eligible to accept Bid cum Application Forms are available on the respective websites of the Stock Exchanges Discount to the Issue Price Hard Locations, along with names and contact details the CRTAs eligible to accept Bid cum Application Forms are available on the respective websites of the Stock Exchanges (twww.bscindia.com and www.meindia.com) The details of such Designated RTA Locations, along with names and contact details the CRTAs eligible to accept Bid cum Application Forms for the Regulations and including, in case of Fixed Price Price Price Price Bid Members and Cartas and Exchange Board of the Regulatio | Term | Description |
|--|----------------------------|--|
| to Collecting Depository Participants. The details of such Designated CDP Locations, along with names and contact details the Collecting Depository Participants eligible to accept Bid cum Application Forms available on the respective websites of the Stock Exchanges (www.bscindia.com a www.mscindia.com) Designated Date The date on which funds are transferred by the Anchor Escrow Bank from the Anch Escrow Account and the amounts blocked by the SCSBs are transferred from the ASB Accounts, as the case may be, to the Public Offer Account or the Refund Account, appropriate, after the Prospectus is filed with the RoCf, following which the board directors may Allot Equity Shares to successful Bidders/Applicants in the Fresh Off may give delivery instructions for the transfer of the Equity Shares constituting to Offer for Sale Designated Intermediaries Collecting Agent Syndicate Members, sub-syndicate/Agents, SCSBs, Registered Brokers, Brokers, ECDPs and CRTAs, who are authorized to collect Bid cum Application Forms from the Bidders, in relation to the Offer Designated RTA Locations Designated Stock The details of such Designated RTA Locations, along with names and contact details the CRTAs eligible to accept Bid cum Application Forms are available on the respective websites of the Stock Exchanges (swww.bseindia.com and www.mseindia.com) Designated Stock The designated stock exchange as disclosed in the RHP/Prospectus of the Issuer Exchange Discount Discount to the Issue Price that may be provided to Bidders/Applicants in accordan with the SEBI ICDR Regulations. The draft prospectus Employees Eligible Employees First Bidder/Applicant For Gurther details, Bidder/Applicant may refer to the RHP/Prospectus of a new company, persons in the permanent and full time employment of the process/Fixed Price Method First Bidder/Applicant First Bidder/Applicant Foreign Currency Non-Resident Account First Bidder/Applicant Foreign Currency Non-Resident Account First Bidder/Applicant Foreign Currency Ron-Reside | Designated Branches | Such branches of the SCSBs which may collect the Bid cum Application Forms used by Bidders/Applicants (excluding Anchor Investors) and a list of which is available on https://www.sebi.gov.in/sebiweb/other/OtherAction.do?doRecognised=yes |
| the Collecting Depository Participants eligible to accept Bid cum Application Forms available on the respective websites of the Stock Exchanges (www.bseindia.com a www.nseindia.com) Designated Date The date on which funds are transferred by the Anchor Escrow Bank from the Anch Escrow Account and the amounts blocked by the SCSBs are transferred from the ASB Accounts, as the case may be, to the Public Offer Account or the Refund Account, appropriate, after the Prospectus is filed with the Roc, following which the board directors may Allot Equity Shares to successful Bidders/Applicants in the Fresh Off may give delivery instructions for the transfer of the Equity Shares constituting it Offer for Sale Designated Intermediaries Syndicate Members, sub-syndicate/Agents, SCSBs, Registered Brokers, Brokers, et CDPs and CRTAs, who are authorized to collect Bid cum Application Forms from the Bidders, in relation to the Offer Designated RTA Locations Such locations of the CRTAs where Bidders can submit the Bid cum Application Form to CRTAs. The details of such Designated RTA Locations, along with names and contact details the CRTAs eligible to accept Bid cum Application Forms are available on the respective websites of the Stock Exchanges (www.bseindia.com) and www.nseindia.com) Designated Stock Exchanges Discount Designated Stock Exchanges Discount to the Issue Price that may be provided to Bidders/Applicants in accordan with the SEBI ICDR Regulations. The draft prospectus filed with SEBI in case of Fixed Price Offers and which mention a price or a Price Band Employees of Eligible Employees of Eligible Employees of Account Foreign Currency Non-Resident Account First Bidder/Applicant First Bidder/Applicant First Bidder/Applicant The Bidder/Applicant whose name appears first in the Bid cum Application Form Revision Form Fixed Price Offer/Fixed Price The Bidder/Applicant whose name appears first in the Bid cum Application Form Priced Price Method The Fover process as provided under SEBI ICDR Regulati | Designated CDP Locations | Such locations of the CDPs where Bidders can submit the Bid cum Application Forms to Collecting Depository Participants. |
| Escrow Account and the amounts blocked by the SCSBs are transferred from the Abd Accounts, as the case may be, to the Public Offer Account or the Refund Account, appropriate, after the Prospectus is filed with the RoC, following which the board directors may Allot Equity Shares to successful Bidders/Applicants in the Fresh Offer for Sale Designated Intermediaries // Collecting Agent Syndicate Members, sub-syndicate/Agents, SCSBs, Registered Brokers, Brokers, ECDPs and CRTAs, who are authorized to collect Bid cum Application Forms from the Bidders, in relation to the Offer Designated RTA Locations Such locations of the CRTAs where Bidders can submit the Bid cum Application Forms from the CRTAs eligible to accept Bid cum Application Forms are available on the respective websites of the Stock Exchanges (www.bseindia.com and www.nseindia.com) Designated Stock The details of such Designated RTA Locations, along with names and contact details the CRTAs eligible to accept Bid cum Application Forms are available on the respective websites of the Stock Exchanges (www.bseindia.com and www.nseindia.com) Designated Stock The designated stock exchange as disclosed in the RHP/Prospectus of the Issuer Exchange Discount Discount to the Issue Price that may be provided to Bidders/Applicants in accordan with the SEBI ICDR Regulations. The draft prospectus filed with SEBI in case of Fixed Price Offers and which mention a price or a Price Band Employees of an Issuer as defined under SEBI ICDR Regulations and including, in ca of a new company, persons in the permanent and full time employment of a new company, persons in the permanent and full time employment of promoters. For further details, Bidder/Applicant may refer to the RHP/Prospectus Employees Reserved Portion Equity Shares reserved for the Eligible Employees Equity Shares Equity Shares reserved for the Eligible Employees Equity Shares Equity Shares reserved for the Eligible Employees Equity Shares reserved for the Eligible Employees Foreign Currency No | | The details of such Designated CDP Locations, along with names and contact details of the Collecting Depository Participants eligible to accept Bid cum Application Forms are available on the respective websites of the Stock Exchanges (www.bseindia.com and www.nseindia.com) |
| Collecting Agent | Designated Date | The date on which funds are transferred by the Anchor Escrow Bank from the Anchor Escrow Account and the amounts blocked by the SCSBs are transferred from the ASBA Accounts, as the case may be, to the Public Offer Account or the Refund Account, as appropriate, after the Prospectus is filed with the RoC, following which the board of directors may Allot Equity Shares to successful Bidders/Applicants in the Fresh Offer may give delivery instructions for the transfer of the Equity Shares constituting the Offer for Sale |
| The details of such Designated RTA Locations, along with names and contact details the CRTAs eligible to accept Bid cum Application Forms are available on the respective websites of the Stock Exchanges (www.bseindia.com and www.nseindia.com) Designated Stock Exchange Discount Discount to the Issue Price that may be provided to Bidders/Applicants in accordant with the SEBI ICDR Regulations. Draft Prospectus The draft prospectus filed with SEBI in case of Fixed Price Offers and which mention a price or a Price Band Employees / Eligible Employees of an Issuer as defined under SEBI ICDR Regulations and including, in cate of a new company, persons in the permanent and full time employment of the promoters. For further details, Bidder/Applicant may refer to the RHP/Prospectus Employees Reserved Portion Equity shares reserved for the Eligible Employees Equity Shares Equity Shares of the Issuer FCNR Account Foreign Currency Non-Resident Account First Bidder/Applicant The Bidder/Applicant whose name appears first in the Bid cum Application Form Revision Form Fixed Price Offer/Fixed Price Price Price Band, at or above which the Offer Price and the Anch Investor Offer Price may be finalised and below which no Bids may be accepted subject to any revision thereto FPIs Foreign Venture Capital Investors as defined under the Securities and Exchange Board of Independent of Foreign Portfolio Investors as defined and registered with SEBI under the SEI Investors or FVCIs Foreign Portfolio Investors as defined and registered with SEBI under the SEI Investors or FVCIs Foreign Portfolio Investors as defined and registered with SEBI under the SEI Investors or FVCIs Foreign Portfolio Investors as defined and registered with SEBI under the SEI Investors or FVCIs Foreign Portfolio Investors as defined and registered with SEBI under the SEI Investors or FVCIs Foreign Portfolio Investors) Regulations, 2000 FOR Initial public offering Foreign Venture Capital Investors or Regulations, 2000 FOR Initial public offering as app | /Collecting Agent | • |
| Designated Stock Exchange The designated stock exchange (www.bseindia.com and www.nseindia.com) | Designated RTA Locations | |
| Discount | | The details of such Designated RTA Locations, along with names and contact details of the CRTAs eligible to accept Bid cum Application Forms are available on the respective websites of the Stock Exchanges (www.bseindia.com and www.nseindia.com) |
| Draft Prospectus The draft prospectus filed with SEBI in case of Fixed Price Offers and which mention a price or a Price Band Employees / Eligible Employees of an Issuer as defined under SEBI ICDR Regulations and including, in ca of a new company, persons in the permanent and full time employment of the promoters. For further details, Bidder/Applicant may refer to the RHP/Prospectus Employees Reserved Portion Equity Shares Equity Shares Equity Shares of the Issuer FCNR Account Foreign Currency Non-Resident Account First Bidder/Applicant The Bidder/Applicant whose name appears first in the Bid cum Application Form Revision Form Revision Form Fixed Price Offer/Fixed Price Frocess/Fixed Price Method Floor Price The lower end of the Price Band, at or above which the Offer Price and the Anch Investor Offer Price may be finalised and below which no Bids may be accepte subject to any revision thereto FPIS Foreign Venture Capital (Foreign Portfolio Investors as defined under the Securities and Exchange Board of Index (Foreign Venture Capital Investors) Regulations, 2014 FPO Further public offering Foreign Venture Capital Investors as defined and registered with SEBI under the SEI Investors or FVCIs Foreign Venture Capital Investors) Regulations, 2000 IPO Initial public offering The Issuer proposing the initial public offering/further public offering as applicable The maximum number of RIBs who can be Allotted the minimum Bid Lot. This computed by dividing the total number of Equity Shares available for Allotment to RII by the minimum Bid Lot. | | The designated stock exchange as disclosed in the RHP/Prospectus of the Issuer |
| The draft prospectus filed with SEBI in case of Fixed Price Offers and which mention a price or a Price Band | Discount | Discount to the Issue Price that may be provided to Bidders/Applicants in accordance |
| Employees / Eligible Employees of an Issuer as defined under SEBI ICDR Regulations and including, in ca of a new company, persons in the permanent and full time employment of the promoters. For further details, Bidder/Applicant may refer to the RHP/Prospectus. Employees Reserved Portion Equity shares reserved for the Eligible Employees Equity Shares Equity Shares of the Issuer FCNR Account Foreign Currency Non-Resident Account First Bidder/Applicant The Bidder/Applicant whose name appears first in the Bid cum Application Form Revision Form Fixed Price Offer/Fixed Price Process/Fixed Price Method The lower end of the Price Band, at or above which the Offer Price and the Anch Investor Offer Price may be finalised and below which no Bids may be accepted subject to any revision thereto FPIs Foreign Portfolio Investors as defined under the Securities and Exchange Board of Ind (Foreign Portfolio Investors) Regulations, 2014 FPO Foreign Venture Capital Foreign Venture Capital Investors as defined and registered with SEBI under the SEI Investors or FVCIs (Foreign Venture Capital Investors) Regulations, 2000 IPO Initial public offering Issuer/Company The Issuer proposing the initial public offering/further public offering as applicable Maximum RIB Allottees The maximum number of RIBs who can be Allotted the minimum Bid Lot. This computed by dividing the total number of Equity Shares available for Allotment to RII by the minimum Bid Lot. | Draft Prospectus | The draft prospectus filed with SEBI in case of Fixed Price Offers and which may |
| Equity Shares | | Employees of an Issuer as defined under SEBI ICDR Regulations and including, in case of a new company, persons in the permanent and full time employment of the promoting companies excluding the promoters and immediate relatives of the |
| FCNR Account Foreign Currency Non-Resident Account The Bidder/Applicant whose name appears first in the Bid cum Application Form Revision Form Revision Form Fixed Price Offer/Fixed Price Process/Fixed Price Process/Fixed Price Method Floor Price The Fixed Price process as provided under SEBI ICDR Regulations, in terms of whith the Offer is being made The lower end of the Price Band, at or above which the Offer Price and the Anch Investor Offer Price may be finalised and below which no Bids may be accepted subject to any revision thereto FPIs Foreign Portfolio Investors as defined under the Securities and Exchange Board of Index (Foreign Portfolio Investors) Regulations, 2014 FPO Further public offering Foreign Venture Capital Investors as defined and registered with SEBI under the SEI (Foreign Venture Capital Investors) Regulations, 2000 IPO Initial public offering The Issuer proposing the initial public offering/further public offering as applicable Maximum RIB Allottees The maximum number of RIBs who can be Allotted the minimum Bid Lot. This computed by dividing the total number of Equity Shares available for Allotment to RIB by the minimum Bid Lot. MICR Magnetic Ink Character Recognition – nine-digit code as appearing on a cheque leaf | Employees Reserved Portion | Equity shares reserved for the Eligible Employees |
| First Bidder/Applicant The Bidder/Applicant whose name appears first in the Bid cum Application Form Revision Form Fixed Price Offer/Fixed Price Process/Fixed Price Method Floor Price The Fixed Price process as provided under SEBI ICDR Regulations, in terms of which the Offer is being made The lower end of the Price Band, at or above which the Offer Price and the Anch Investor Offer Price may be finalised and below which no Bids may be accepted subject to any revision thereto FPIs Foreign Portfolio Investors as defined under the Securities and Exchange Board of Ind (Foreign Portfolio Investors) Regulations, 2014 FPO Further public offering Foreign Venture Capital Investors as defined and registered with SEBI under the SEI (Foreign Venture Capital Investors) Regulations, 2000 IPO Initial public offering Issuer/Company The Issuer proposing the initial public offering/further public offering as applicable Maximum RIB Allottees The maximum number of RIBs who can be Allotted the minimum Bid Lot. This computed by dividing the total number of Equity Shares available for Allotment to RIB by the minimum Bid Lot. MICR Magnetic Ink Character Recognition – nine-digit code as appearing on a cheque leaf | Equity Shares | Equity Shares of the Issuer |
| Revision Form Fixed Price Offer/Fixed Price Process/Fixed Price Method Floor Price The Fixed Price process as provided under SEBI ICDR Regulations, in terms of which the Offer is being made The lower end of the Price Band, at or above which the Offer Price and the Anch Investor Offer Price may be finalised and below which no Bids may be accepted subject to any revision thereto FPIs Foreign Portfolio Investors as defined under the Securities and Exchange Board of Index (Foreign Portfolio Investors) Regulations, 2014 FPO Further public offering Foreign Venture Capital Investors as defined and registered with SEBI under the SEI (Foreign Venture Capital Investors) Regulations, 2000 IPO Initial public offering Issuer/Company The Issuer proposing the initial public offering/further public offering as applicable Maximum RIB Allottees The maximum number of RIBs who can be Allotted the minimum Bid Lot. This computed by dividing the total number of Equity Shares available for Allotment to RII by the minimum Bid Lot. MICR Magnetic Ink Character Recognition – nine-digit code as appearing on a cheque leaf | FCNR Account | Foreign Currency Non-Resident Account |
| Floor Price The lower end of the Price Band, at or above which the Offer Price and the Anch Investor Offer Price may be finalised and below which no Bids may be accepted subject to any revision thereto FPIs Foreign Portfolio Investors as defined under the Securities and Exchange Board of Ind (Foreign Portfolio Investors) Regulations, 2014 FPO Further public offering Foreign Venture Capital Investors as defined and registered with SEBI under the SEI Investors or FVCIs Investors or FVCIs Foreign Venture Capital Investors) Regulations, 2000 IPO Initial public offering Issuer/Company The Issuer proposing the initial public offering/further public offering as applicable Maximum RIB Allottees The maximum number of RIBs who can be Allotted the minimum Bid Lot. This computed by dividing the total number of Equity Shares available for Allotment to RII by the minimum Bid Lot. MICR Magnetic Ink Character Recognition – nine-digit code as appearing on a cheque leaf | First Bidder/Applicant | The Bidder/Applicant whose name appears first in the Bid cum Application Form or Revision Form |
| Investor Offer Price may be finalised and below which no Bids may be accepted subject to any revision thereto FPIs Foreign Portfolio Investors as defined under the Securities and Exchange Board of Index (Foreign Portfolio Investors) Regulations, 2014 FPO Further public offering Foreign Venture Capital Investors as defined and registered with SEBI under the SEI Investors or FVCIs (Foreign Venture Capital Investors) Regulations, 2000 IPO Initial public offering Issuer/Company The Issuer proposing the initial public offering/further public offering as applicable Maximum RIB Allottees The maximum number of RIBs who can be Allotted the minimum Bid Lot. This computed by dividing the total number of Equity Shares available for Allotment to RII by the minimum Bid Lot. MICR Magnetic Ink Character Recognition – nine-digit code as appearing on a cheque leaf | Process/Fixed Price Method | the Offer is being made |
| FPO Further public offering Foreign Venture Capital Investors as defined and registered with SEBI under the SEBI Investors or FVCIs (Foreign Venture Capital Investors) Regulations, 2000 IPO Initial public offering Issuer/Company The Issuer proposing the initial public offering/further public offering as applicable Maximum RIB Allottees The maximum number of RIBs who can be Allotted the minimum Bid Lot. This computed by dividing the total number of Equity Shares available for Allotment to RIB by the minimum Bid Lot. MICR Magnetic Ink Character Recognition – nine-digit code as appearing on a cheque leaf | Floor Price | Investor Offer Price may be finalised and below which no Bids may be accepted, |
| Foreign Venture Capital Investors as defined and registered with SEBI under the SEBI Investors or FVCIs (Foreign Venture Capital Investors) Regulations, 2000 IPO Initial public offering The Issuer proposing the initial public offering/further public offering as applicable Maximum RIB Allottees The maximum number of RIBs who can be Allotted the minimum Bid Lot. This computed by dividing the total number of Equity Shares available for Allotment to RIB by the minimum Bid Lot. MICR Magnetic Ink Character Recognition – nine-digit code as appearing on a cheque leaf | FPIs | <u> </u> |
| Investors or FVCIs (Foreign Venture Capital Investors) Regulations, 2000 IPO Initial public offering Issuer/Company The Issuer proposing the initial public offering/further public offering as applicable Maximum RIB Allottees The maximum number of RIBs who can be Allotted the minimum Bid Lot. This computed by dividing the total number of Equity Shares available for Allotment to RII by the minimum Bid Lot. MICR Magnetic Ink Character Recognition – nine-digit code as appearing on a cheque leaf | | * |
| Issuer/Company The Issuer proposing the initial public offering/further public offering as applicable Maximum RIB Allottees The maximum number of RIBs who can be Allotted the minimum Bid Lot. This computed by dividing the total number of Equity Shares available for Allotment to RII by the minimum Bid Lot. MICR Magnetic Ink Character Recognition – nine-digit code as appearing on a cheque leaf | - | (Foreign Venture Capital Investors) Regulations, 2000 |
| Maximum RIB Allottees The maximum number of RIBs who can be Allotted the minimum Bid Lot. This computed by dividing the total number of Equity Shares available for Allotment to RII by the minimum Bid Lot. MICR Magnetic Ink Character Recognition – nine-digit code as appearing on a cheque leaf | | • |
| computed by dividing the total number of Equity Shares available for Allotment to RII by the minimum Bid Lot. MICR Magnetic Ink Character Recognition – nine-digit code as appearing on a cheque leaf | Issuer/Company | The Issuer proposing the initial public offering/further public offering as applicable |
| | Maximum RIB Allottees | The maximum number of RIBs who can be Allotted the minimum Bid Lot. This is computed by dividing the total number of Equity Shares available for Allotment to RIBs by the minimum Bid Lot. |
| Mutual Fund A mutual fund registered with SEBI under the SEBI (Mutual Funds) Regulations, 1990 | MICR | Magnetic Ink Character Recognition - nine-digit code as appearing on a cheque leaf |
| | Mutual Fund | A mutual fund registered with SEBI under the SEBI (Mutual Funds) Regulations, 1996 |

| Term | Description | | | | |
|--|---|--|--|--|--|
| Mutual Funds Portion | 5% of the QIB Category (excluding the Anchor Investor Portion) available for allocation to Mutual Funds only, being such number of equity shares as disclosed in the RHP/Prospectus and Bid cum Application Form | | | | |
| NACH | National Automated Clearing House, which is a consolidated system of ECS. Payment of refund would be done through NACH for Applicants having an account at one of the centres specified by the RBI, where such facility has been made available. This would be subject to availability of complete bank account details including Magnetic Ink Character Recognition (MICR) code wherever applicable from the depository. The payment of refund through NACH is mandatory for Applicants having a bank account at any of the centres where NACH facility has been made available by the RBI (subject to availability of all information for crediting the refund through NACH including the MICR code as appearing on a cheque leaf, from the depositories), except where applicant is otherwise disclosed as eligible to get refunds through NEFT or Direct Credit or RTGS | | | | |
| NEFT | National Electronic Fund Transfer | | | | |
| NRE Account | Non-Resident External Account | | | | |
| NRI | NRIs from such jurisdictions outside India where it is not unlawful to make an offer or invitation under the Offer and in relation to whom the RHP/Prospectus constitutes an invitation to subscribe to or purchase the Equity Shares | | | | |
| NRO Account | Non-Resident Ordinary Account | | | | |
| Net Offer Non-Institutional Investors or NIIs | The Offer less reservation portion All Bidders/Applicants including FPIs which are Category III foreign portfolio investors, that are not QIBs or RIBs and who have Bid for Equity Shares for an amount of more than ₹ 200,000 (but not including NRIs other than Eligible NRIs) | | | | |
| Non-Institutional Investor Category | The portion of the Offer being such number of Equity Shares available for allocation to NIIs on a proportionate basis and as disclosed in the RHP/Prospectus and the Bid cum Application Form | | | | |
| Non-Resident | A person resident outside India, as defined under FEMA and includes Eligible NRIs, FPIs and FVCIs registered with SEBI | | | | |
| OCB/Overseas Corporate Body | A company, partnership, society or other corporate body owned directly or indirectly to the extent of at least 60% by NRIs including overseas trusts, in which not less than 60% of beneficial interest is irrevocably held by NRIs directly or indirectly and which was in existence on October 3, 2003 and immediately before such date had taken benefits under the general permission granted to OCBs under FEMA | | | | |
| Offer | Public issue of Equity Shares of the Issuer including the Offer for Sale, if applicable | | | | |
| Offer for Sale | Public offer of such number of Equity Shares as disclosed in the RHP/Prospectus through an offer for sale by the Selling Shareholders | | | | |
| Offer Price | The final price, less discount (if applicable) at which the Equity Shares may be Allotted to Bidders other than Anchor Investors, in terms of the Prospectus. Equity Shares will be Allotted to Anchor Investors at the Anchor Investor Offer Price. The Offer Price may be decided by the Issuer in consultation with the BRLM(s) | | | | |
| Other Investors | Investors other than RIBs in a Fixed Price Offer. These include individual applicants other than Retail Individual Bidders and other investors including corporate bodies or institutions irrespective of the number of specified securities applied for | | | | |
| PAN | Permanent Account Number allotted under the Income Tax Act, 1961 | | | | |
| Price Band | Price Band with a minimum price, being the Floor Price and the maximum price, being the Cap Price and includes revisions thereof. The Price Band and the minimum Bid lot size for the Offer may be decided by the Issuer in consultation with the Book Running Lead Manager(s) and advertised, at least two working days in case of an IPO and one working day in case of FPO, prior to the Bid/Offer Opening Date, in English national daily, Hindi national daily and regional language at the place where the registered office of the Issuer is situated, newspaper each with wide circulation | | | | |
| Pricing Date | The date on which the Issuer in consultation with the BRLM(s), finalise the Offer Price | | | | |
| Prospectus | The prospectus to be filed with the RoC in accordance with Section 26 of the Companies Act, 2013 after the Pricing Date, containing the Offer Price, the size of the Offer and certain other information | | | | |

| Term | Description |
|--|--|
| Public Offer Account | An account opened with the Banker to the Offer to receive monies from the Anchor Escrow Account and from the ASBA Accounts on the Designated Date |
| QIB Category | The portion of the Offer being such number of Equity Shares to be Allotted to QIBs on a proportionate basis |
| Qualified Institutional Buyers or QIBs | As defined under SEBI ICDR Regulations |
| RTGS | Real Time Gross Settlement |
| Red Herring Prospectus/RHP | The red herring prospectus issued in accordance with Section 32 of the Companies Act, 2013, which does not have complete particulars of the price at which the Equity Shares are offered and the size of the Offer. The RHP may be filed with the RoC at least three days before the Bid/ Offer Opening Date and may become a Prospectus upon filing with the RoC after the Pricing Date. In case of issues undertaken through the fixed price process, all references to the RHP should be construed to mean the Prospectus |
| Refund Account(s) | The account opened with Refund Bank(s), from which refunds to Anchor Investors, if any, of the whole or part of the Bid Amount may be made |
| Refund Bank(s) | Refund bank(s) as disclosed in the RHP/Prospectus and Bid cum Application Form of the Issuer |
| Refunds through electronic transfer of funds | Refunds through Direct Credit, NEFT, RTGS or ASBA, as applicable |
| Registered Broker | Stock Brokers registered with the Stock Exchanges having nationwide terminals, other than the members of the Syndicate |
| Registrar to the Offer/RTO | The Registrar to the Offer as disclosed in the RHP/Prospectus and Bid cum Application Form |
| Reserved Category/Categories | Categories of persons eligible for making application/Bidding under reservation portion |
| Reservation Portion | The portion of the Offer reserved for such category of eligible Bidders/Applicants as provided under the SEBI ICDR Regulations |
| Retail Individual Investors/RIBs | Investors who applies or bids for a value of not more than ₹200,000 (including HUFs applying through their karta and eligible NRIs and does not include NRIs other than Eligible NRIs. |
| Retail Individual Shareholders | Shareholders of a listed Issuer who applies or bids for a value of not more than ₹ 200,000. |
| Retail Category | The portion of the Offer being such number of Equity Shares available for allocation to RIBs which shall not be less than the minimum Bid Lot, subject to availability in RIB category and the remaining shares to be Allotted on proportionate basis. |
| Revision Form | The form used by the Bidders in an issue through Book Building Process to modify the quantity of Equity Shares and/or bid price indicated therein in any of their Bid cum Application Forms or any previous Revision Form(s) |
| RoC | The Registrar of Companies |
| SEBI | The Securities and Exchange Board of India constituted under the Securities and Exchange Board of India Act, 1992 |
| SEBI ICDR Regulations | The Securities and Exchange Board of India (Issue of Capital and Disclosure Requirements) Regulations, 2018, as amended |
| Self Certified Syndicate Bank(s) or SCSB(s) | The banks registered with the SEBI which offers the facility of ASBA and the list of which is available on the website of the http://www.sebi.gov.in/sebiweb/other/OtherAction.do? doRecognised=yes |
| Specified Locations | Bidding centres where the Syndicate shall accept Bid cum Application Forms, a list of which is included in the Bid cum Application Form |
| Sponsor Bank | The Banker to the Offer registered with SEBI which is appointed by the Issuer to act as a conduit between the Stock Exchanges and the National Payments Corporation of India in order to push the mandate collect requests and / or payment instructions of the RIBs into the UPI |
| Stock Exchanges/SEs | The stock exchanges as disclosed in the RHP/Prospectus of the Issuer where the Equity Shares Allotted pursuant to the Offer are proposed to be listed |
| Syndicate | The BRLM(s) and the Syndicate Member |
| Syndicate Agreement | The agreement to be entered into among the Issuer, and the Syndicate in relation to collection of Bid cum Application Forms by Syndicate Members |

| Term | Description |
|------------------------|--|
| Syndicate Member(s) | The Syndicate Member(s) as disclosed in the RHP/Prospectus |
| Underwriters | The Book Running Lead Manager(s) and the Syndicate Member(s) |
| Underwriting Agreement | The agreement amongst the Issuer, and the Underwriters to be entered into on or after the Pricing Date |
| UPI ID | ID created on Unified Payment Interface (UPI) for single-window mobile payment system developed by the National Payments Corporation of India (NPCI). |
| UPI Mandate Request | A request (intimating the RIB by way of a notification on the UPI application and by way of a SMS directing the RIB to such UPI application) to the RIB initiated by the Sponsor Bank to authorise blocking of funds on the UPI application equivalent to Bid Amount and subsequent debit of funds in case of Allotment |
| UPI PIN | Password to authenticate UPI transaction |
| Working Day | All days on which commercial banks in Mumbai are open for business. In respect of announcement of Price Band and Bid / Offer Period, Working Day shall mean all days, excluding Saturdays, Sundays and public holidays, on which commercial banks in Mumbai are open for business. In respect of the time period between the Bid/Offer Closing Date and the listing of the Equity Shares on the Stock Exchanges, Working Day shall mean all trading days of the Stock Exchanges, excluding Sundays and bank holidays, as per circulars issued by SEBI. |

COMPENSATION TO RETAIL INDIVIDUAL BIDDER

In terms of SEBI circular no. SEBI/HO/CFD/DIL2/CIR/P/2018/22 dated February 15, 2018, any ASBA Applicant/Bidder who is a Retail Individual Bidder, whose Bid cum Application Form has not been considered for Allotment due to the following factors:

- a) Failure on part of the SCSBs to make bids in the concerned Exchange system even after the amount has been blocked in the investors' bank account with such SCSB.
- b) Failure on part of the SCSB to process the ASBA applications even when they have been submitted within time.
- c) Any other failures on part of an SCSB which has resulted in the rejection of the application form.

shall be entitled to compensation by the SCSBs. Also, the said Applicants/Bidders have the option to seek redressal of the same within three (3) months of the date of listing of the Equity Shares of the Issuer, with the concerned SCSB. On receipt of such applications, the SCSB would be required to resolve the same within fifteen (15) days, failing which it would have to pay interest at the rate of fifteen percentage (15%) p.a. for any delay beyond the said period of fifteen (15) days.

In the cases of the issues which are subscribed between 90-100%, i.e. non oversubscribed issues, the applicants would be compensated for all the shares which they would have ben allotted.

Note: No compensation would be payable to the Applicants/Bidders who are Retail Individual Bidders in case the listing price is below the issue price.

The formula for calculation of minimum fair compensation is as follows:

| Compensation | = | (Listing price* - Issue | X | No of shares that would | X | Probability of allotment | |
|--------------|---|-------------------------|---|---------------------------|---|--------------------------|--|
| | | Price) | | have been allotted if bid | | of shares determined on | |
| | | | | was successful | | the basis of allotment | |

^{*}Listing price shall be taken as the highest of the opening prices on the day of listing across the recognized stock Exchanges

A reference chart for calculation of minimum compensation in case of non-allotment of specified securities to Retail Individual Bidders in an IPO is as under:

Example - Security A Issue Price: 300 Listing Price: 325 Minimum Bid lot: 20 shares

| | No. of Equity Shares applied in all valid applications | | No. of times Subscribed |
|----------|--|-----------|-------------------------|
| (A) | (B) | (C) | (D) = B/C |
| 2,00,000 | 3,28,00,000 | 35,00,000 | 9.37 |

In this case maximum possible allottees is 35,00,000/20 = 1,75,000

The basis of allotment is determined by Lead Manager in consultation with the Stock Exchanges as under:

| No. of Lots | No. of Shares at each lot | No. of retail Investors applying at each lot | Total No. of Shares applied for at each lot | No. of investors who shall receive minimum bid-lot (to be selected on lottery) | Allotment Ratio Determined | No. of shares allotted per allottee (minimum lot size) |
|----------------|---------------------------------|--|--|---|----------------------------------|---|
| A | В | С | D = (B*C) | E | F=E:C | G |
| 1. | 20 | 10,000 | 2,00,000 | 8,750 = | 7:8 | 20 |
| | | | | (175000/200000)*10000 | | |
| 2. | 40 | 10,000 | 4,00,000 | 8,750 | 7:8 | 20 |
| 3. | 60 | 10,000 | 6,00,000 | 8,750 | 7:8 | 20 |
| 4. | 80 | 10,000 | 8,00,000 | 8,750 | 7:8 | 20 |
| 5. | 100 | 20,000 | 20,00,000 | 17,500 | 7:8 | 20 |
| 6. | 120 | 20,000 | 24,00,000 | 17,500 | 7:8 | 20 |
| 7. | 140 | 15,000 | 21,00,000 | 13,125 | 7:8 | 20 |
| 8. | 160 | 20,000 | 32,00,000 | 17,500 | 7:8 | 20 |
| 9. | 180 | 10,000 | 18,00,000 | 8,750 | 7:8 | 20 |
| 10. | 200 | 15,000 | 30,00,000 | 13,125 | 7:8 | 20 |
| 11. | 220 | 10,000 | 22,00,000 | 8,750 | 7:8 | 20 |
| 12. | 240 | 10,000 | 24,00,000 | 8,750 | 7:8 | 20 |
| 13. | 260 | 10,000 | 26,00,000 | 8,750 | 7:8 | 20 |
| 14. | 280 | 5,000 | 14,00,000 | 4,375 | 7:8 | 20 |
| 15. | 300 | 15,000 | 45,00,000 | 13,125 | 7:8 | 20 |
| 16. | 320 | 10,000 | 32,00,000 | 8,750 | 7:8 | 20 |
| | Total | 2,00,000 | 3,28,00,000 | 1,75,000 | | |

In this case if the number of shares applied by an applicant whose bid was unsuccessful due to failure/error on part of SCSB is 20 shares or multiples thereof, then the minimum compensation is calculated as under:

Compensation = (₹325-₹300)*20*(7/8) = ₹437.50

RESTRICTION ON FOREIGN OWNERSHIP OF INDIAN SECURITIES

Foreign investment in Indian securities is regulated through the Industrial Policy, 1991 of the Government of India and FEMAand the circulars and notifications issued thereunder. While the Industrial Policy, 1991 prescribes the limits and the conditions subject to which foreign investment can be made in different sectors of the Indian economy, FEMA regulates the precise manner in which such investment may be made. The Union Cabinet, as provided in the Cabinet Press Release dated May 24, 2017, has given its approval for phasing out the FIPB. Accordingly, the process for foreign direct investment ("FDI") and approval from the Government of India will now be handled by the concerned ministries or departments, in consultation with the Department of Industrial Policy and Promotion, Ministry of Commerce and Industry, Government of India ("DIPP"), Ministry of Finance, Department of Economic Affairs, FIPB section, through a memorandum dated June 5, 2017 has notified the specific ministries handling relevant sectors.

The Government has, from time to time, made policy pronouncements on FDI through press notes and press releases. The DIPP issued the Consolidated FDI Policy Circular of 2017 ("FDI Circular 2017"), which, with effect from August 28, 2017, consolidated and superseded all previous press notes, press releases and clarifications on FDI issued by the DIPP that were in force and effect as on August 28, 2017. The Government proposes to update the consolidated circular on FDI policy once every year and therefore, FDI Circular 2017 will be valid until the DIPP issues an updated circular. As per the FDI Policy the cap for foreign investment in a financial services company regulated by a sectoral regulator (in our case, being SEBI), is 100% under the automatic route. However, downstream investments by aresident entity which is 'foreign-owned and controlled' within the meaning of the FDI Policy are treated as foreign investment for the purposes of the FDI Policy.

As per current foreign investment policies, the transfer of shares between an Indian resident and a non-resident does not require the prior approval of the RBI, provided that (i) the activities of the investee company are under the automatic route under the foreign direct investment policy and transfer does not attract provisions of the Takeover Regulations; (ii) the non-resident shareholding is within the sectoral limits under the FDI policy; and (iii) the pricing is in accordance with guidelines prescribed by SEBI / RBI.

As per the existing policy of the Government of India, OCBs cannot participate in this Offer.

The Equity Shares offered in the Issue have not been and will not be registered under the U.S. Securities Act, 1933 or any state securities laws in the United States, and unless so registered, may not be offered or sold within the United States, except pursuant to an exemption from, or in a transaction not subject to, the registration requirements of the U.S. Securities Act and in accordance with any applicable U.S. state securities laws. Accordingly, such Equity Shares are being offered and sold outside of the United States in "offshore transactions" in reliance on Regulation S under the U.S. Securities Act and the applicable laws of the jurisdiction where those offers and sales are made.

The Equity Shares have not been and will not be registered, listed or otherwise qualified in any other jurisdiction outside India and may not be offered or sold, and Bids may not be made by persons in any such jurisdiction, except in compliance with the applicable laws of such jurisdiction.

The above information is given for the benefit of the Bidders. Our Company, the Selling Shareholders and the BRLM are not liable for any amendments or modification or changes in applicable laws or regulations, which may occur after the date of this Red Herring Prospectus. Bidders are advised to make their independent investigations and ensure that the number of Equity Shares Bid for do not exceed the applicable limits under laws or regulations.

SECTION IX – MAIN PROVISIONS OF THE ARTICLES OF ASSOCIATION

Pursuant to the Companies Act and the SEBI ICDR Regulations, the main provisions of the Articles of Association relating to voting rights, dividend, lien, forfeiture, restrictions on transfer and transmission of Equity Shares or debentures and/or on their consolidation/splitting are detailed below. Certain defined terms used in the Articles of Association are set forth below. All other defined terms used in this section have the meaning given to them in the Articles of Association.

CAPITAL AND INCREASE AND REDUCTION IN CAPITAL

- 4(a) The Authorized Share Capital of the Company shall be such amount as may be mentioned in Clause V of Memorandum of Association of the Company from time to time.
- (b) subject to the provision of the Act and any other statutory enactment order/notification as may be in force from time to time and this Article, the company shall have power to issue all kinds of securities, (both shares or debt instruments of every kind) either convertible or non-convertible or partly convertible, either in India or outside India, and upon such terms and conditions the Board of Directors may impose in accordance with the provision of the Act or any statutory enactment / order / Guideline / regulation/ notification as may be in force from time to time.
- (c) Subject to the provisions of the Act, and any other statutory enactment/ order/ regulation/ guideline/ notification as may be in force from time to time and these Articles, the Company shall have power to issue fully convertible and / or partly convertible Warrants/ Options carrying right of conversion into equity shares at such time or during such period and in such manner as may be decided at the time of issue of warrants in accordance with the provisions of the said Act / other enactment / order/ regulation / guideline issued by the Securities and Exchange Board of India (SEBI) or other authority and in force from time to time and any resolution of the Company that may be passed in a General Meeting in that behalf.
- 5. Subject to the provisions of the Act, any preference shares may be issued on the terms that they are or at the option of the Company are liable to be redeemed on such terms and in such manner as the Company, before the issue of such shares, may by special resolution determine.
- 6. (a) The Directors shall in making the allotments duly observe the provisions of the Act.
- (b) The amount payable on application on each share shall not be less than 5 percent of the nominal amount of the share.
- (c) Nothing herein contained shall prevent the Directors from issuing fully paid-up shares either on payment of the entire nominal value thereof in cash or in satisfaction of any outstanding debt or obligation of the Company.
- 7. The Company in a General Meeting may, from time to time, increase the authorised Capital by the creation of new shares, such increase to be of such aggregate amount and to be divided into shares of such respective amounts as the resolution shall prescribe. The new shares shall be issued upon such terms and conditions and with such rights and privileges annexed thereto, as the resolution shall prescribe and in particular, such shares may be issued with a preferential or qualified right to dividends and in the distribution of assets of the Company, and with a right of voting at General Meetings of the Company in conformity with the Act. Whenever the Capital of the Company has been increased under the provisions of this Article the Directors shall comply with the provisions of the Act.
- 8. Except so far as otherwise provided by the conditions of issue or by these presents, any capital raised by the creation of new shares shall be considered as part of the existing capital and shall be, subject to the provisions herein contained with reference to the payment of calls and installments, forfeiture, lien, surrender, transfer and transmission, voting and otherwise.
- 9. Subject to the provisions of the Act, the Company in General Meeting may, from time to time by Special Resolution, reduce its Capital and any Capital Redemption, Reserve Account or Share Premium Account in any manner for the time being authorized by law, and in particular, capital may be paid off on the footing that It may be called up again or otherwise. This article is not to derogate any power, the Company would have, if it were omitted.

- 10. Subject to the provisions of the Act, the Company in a General Meeting may from time to time, sub-divide or consolidate its share. Subject as aforesaid, the Company in a General Meeting may cancel shares, which have not been taken or agreed to be taken by any person, and diminish the amount of its share capital by the amount of the shares so cancelled.
- 11. The Company in a General Meeting may convert any fully paid-up shares into stock and may at any time convert any stock into fully paid-up shares of any denomination. The provisions of clause 37 of Table "F" to Schedule I of the Companies Act, 2013 shall apply when shares are converted into stock aforesaid,

SHARES AND CERTIFICATES

The provisions of the foregoing Articles relating to issue of certificates shall mutatis mutandis apply to issue of certificates for any other securities including debentures (except where the Act otherwise requires) of the Company.

- 12. The Company shall cause to be kept a Register and Index of Members in accordance with the Act.
- 13.(a) Each share in the capital of the Company shall be distinguished by an appropriate number provided however that this provision shall not apply to the shares of the Company which are dematerialized or may be dematerialized in future or issued in dematerialized from and the shares which are dematerialized are to be in fungible form. No share shall be subdivided except in the manner; herein before mentioned in these Articles. Every forfeited or surrendered share shall continue to bear the number, if any, by which the same was originally distinguished.
- (b) Notwithstanding anything contained in these Articles, when the shares are dealt with in a Depository, the Company shall intimate the details of allotment of shares to the Depository immediately on allotment of such shares.
- 14. The Board shall observe the restrictions as to allotment of shares to the public contained in the Act, and shall cause to be made the returns as to allotment
- 15 Where it is proposed to increase the subscribed capital of the Company by allotment of further shares, then allotment of such further shares shall be made in accordance with the provisions of the Act / other enactment / order/ regulation / guideline issued by the Securities and Exchange Board of India (SEBI) or other authority and in force from time to time, as may be applicable to the Company from time to time.
- 16. Subject to provisions of these Articles and of the Act, the Shares shall be under the control of the Board, who may allot or otherwise dispose off the same to such persons on such terms and conditions and at such times as the Board thinks fit and with full power to allot shares of any class of the Company either, subject to the provisions of Sections 52 and 53 of the Companies Act, 2013, at a premium or at par or at a discount provided that option or right to call of shares shall not be given to any person except with the sanction of the Company in a General Meeting. The Board shall cause to be made the returns as to allotment.
- 17. In addition to and without derogating the powers for that purpose conferred on the Board under Articles 14 and 15, the Company in a General Meeting may, subject to the provisions of the Act, determine that any shares (whether forming part of the original capital or of any increased capital of the Company) shall be offered to such persons (whether members or not) in such proportion and on such terms and conditions and either, subject to compliance with the provisions of Sections 52 and 53 of the Companies Act, 2013, at a premium or at par or at a discount as such General Meeting shall determine and with full power to give any person (whether a member or not) the option to call for or be allotted shares of any class of the Company either, subject to the compliance with the provision of Section 52 and 53 of the Companies Act, 2013, at a premium or at a discount, such option being exercisable at such times and for such consideration as may be directed by such General Meeting of the Company. The General Meeting may make any other provision whatsoever for the issue, allotment or disposal of any shares.
- 18. Any application signed by or on behalf of an applicant for shares in the Company, followed by an allotment of any share shall be an acceptance of shares within the meaning of these Articles and every person who thus or otherwise accepts any shares and whose name is on the Register of Members shall, for the purpose of these Articles be a member.

- 19. The money if any, which the Board shall, on the allotment of any shares being made by them, require or direct to be paid by way of deposit, call or otherwise, in respect of any shares allotted by them, shall immediately on the inscription of the name of the allottee in the Register of Members as the name of the holder of such shares, become a debt due to and recoverable by the Company from the allottee thereof, and shall be paid by him accordingly.
- 20. Every member or his heirs, executors or administrator, shall pay to the Company the portion of the Capital represented by his share or shares which may, for the time being, remain unpaid thereon, in such amounts, at such time or times, and in such manner as the Board shall from time to time, in accordance with these Articles, require or fix for the payment thereof.
- 21. (a) Every member or allottee of shares shall be entitled, without payment, to receive one certificate specifying the name of the person in whose favour it is issued, the shares to which it relates and the amount paid-up thereon. Such certificate shall be issued only in pursuance of a resolution passed by the Board and on surrender to the Company of its letters of allotment or its fractional coupons of requisite value, save in cases of issues against letters of acceptance or of renunciation or in case of issue of bonus shares. Every such certificate shall be issued under the seal of the Company, which shall be affixed in the presence of two Directors or persons acting on behalf of the Directors under a duly registered Power of Attorney and the Secretary or some other persons appointed by the Board for the purpose and the two Directors or their Attorneys and the Secretary or other person shall sign the share certificate; provided that if the composition of the Board permits of it, at least one of the aforesaid two Directors shall be a person other than the Managing Director or a whole time Director, if any. For any further certificate the Board shall be entitled, but shall not be bound, to prescribe a charge not exceeding Rupee One. Particulars of every share certificate issued shall be entered in the Register of Members against the name of the person to whom it has been issued, indicating the data of issue.
- (b) Any two or more joint allottees of a share shall, for the purpose of this Article, be treated as a single member and the certificate of any share, which may be the subject of joint ownership may be delivered to any one of such joint owner on behalf of all of them. The Company shall comply with the provisions of the Act.
- (c) A Director may sign a share certificate by affixing his signature thereon by means of any machine, equipment or other mechanical means, such as engraving in metal or lithography, but not by means of a rubber stamp, provided that Directors shall be responsible for the safe custody of such machine equipment or other material used for the purpose.
- 22. (a) No certificate or any share or shares shall be issued either in exchange, for those which are sub-divided or consolidated or in replacement of those which are defaced, torn or old, decrepit, worn out, or where the cages on the reverse for recording transfers have been duly utilized, unless the certificate in lieu of which it is issued is surrendered to the Company.
- (b) When a new share certificate has been issued in pursuance of clause (a) of this Article, it shall state on the face of it and against the stub or counterfoil to the effect that it is "issued in lieu of Share Certificate No....... Sub-divided / replaced on consolidation of shares."
- (c) If a share certificate is lost or destroyed, a new certificate in lieu thereof shall be issued only with the prior consent of the Board and on payment of such fee, not exceeding Rupees Two as the Board may from time to time fix, and on such terms, if any, as to evidence and indemnify as to payment of out of pocket expenses incurred by the Company in investigating evidence, as the Board may think fit.
- (d) Where a new share certificate has been issued in pursuance of Clause (c) of this Article, it shall state on the face of it and against stub or counterfoil to the effect that is a "Duplicate issued in lieu of share certificate No......" The word "Duplicate" shall be stamped or punched in bold letters across the face of the share certificate.
- (e) Where a new share certificate has been issued in pursuance of clause (a) of this Article, particulars of every such certificate shall be entered in a Registered or Renewed or Duplicate certificate indicating against the names of the persons to whom the certificate is issued, the number and date of issue of the share certificate in lieu of which the new certificate is issued, and the necessary changes indicated in the Register of Members by suitable cross references in the "remarks" column.
- (f) All the blank forms to be issued of share certificate shall be printed and the printing shall be done on the

authority of a resolution of the Board. The blank forms to be consecutively machine numbered and the forms and the blocks, engravings, facsimiles and hues relating to the printing of such forms shall be kept in the custody of the Secretary or such other person as the Board may appoint for the purpose; and the Secretary or the other person aforesaid shall be responsible for rendering an account of these forms to the Board.

- (g) The Managing Director for the time being, or, if the Company has no Managing Director, every Director shall be responsible for the maintenance, preservation and safe custody of all books and documents relating to the issue of share certificates except the blank forms of share certificates referred to in clause (f) of this Article.
- (h) All books referred to in clause (g) of this Article shall be preserved in good order permanently.
- (i) Notwithstanding anything contained in these Articles, when the shares are dealt with in a Depository, no share certificates shall be issued by the Company. However, in respect of shares held in a Depository, the investor shall have the option to request the Company to issue share certificate in physical form at any time, subject to the provisions of the Depositories Act.
- 23. If any share stands in the names of two or more persons, the person first named in the Register of Members shall as regards receipt of dividends or bonus or service or notice and all or any other matter connected with the Company, except voting at meetings and the transfer of the shares, be deemed the sole holder thereof but the joint holders of a share shall be severally as well as jointly liable for the payment of all installments and calls due in respect of such share, and for all incidents thereof according to these Articles.
- 24. Unless otherwise expressly provided in these presents, and except as ordered by a Court of competent jurisdiction, or as by law required, the Company shall not be bound to recognize an equitable, contingent, future or partial interest in any share, or any right in respect of a share, other than an absolute right thereto in accordance with these Articles, in the person from time to time registered as the holder thereof, or whose name appears as the beneficial owner of shares, in the records of a Depository, but the Board shall be at liberty at their sole discretion to register any share in the joint names of any two or more persons or the survivor or survivors of them.
- 25. Every Member is entitled for sub-division/consolidation of share certificates for the shares held by him/her.
- 26. The company shall have power to buy its own shares, in compliance with section 68, 69 and 70 of the Companies Act, 2013 and the Regulations/guidelines issued by Securities and Exchange Board of India.
- 27A. (1) If at any time the share capital is divided into different classes of shares, the rights attached to any class (unless otherwise provided by the terms of issue of the shares of that class) may, subject to the provisions of the Act, and whether or not the Company is being wound up, be varied with the consent in writing of the such number of the holders of the issued shares of that class, or with the sanction of a resolution passed at a separate meeting of the holders of the shares of that class, as prescribed by the Act.
- (2) To every such separate meeting, the provisions of these Articles relating to General Meetings shall mutatis mutandis apply.
- 27B. The rights conferred upon the holders of the shares of any class issued with preferred or other rights shall not, unless otherwise expressly provided by the terms of issue of the shares of that class, be deemed to be varied by the creation or issue of further shares ranking pari passu therewith

UNDERWRITING AND BROKERAGE

28. Subject to provisions of Section 40 of the Companies Act, 2013 read with rules made thereunder, the Company may at any time pay a commission to any person in consideration of his subscribing or agreeing to subscribe (whether absolutely or conditionally) for any shares or debentures in the Company, or procuring or agreeing to procure subscription (whether absolute or conditional) for any share or debentures in the Company; but so that the commission shall not exceed in the case of shares, five percent of the price at which the shares are issued and in the case of debentures, two and a half percent of the price at which the debentures are issued. Such commission may be satisfied by payment of cash or allotment of fully or partly paid shares or partly in one way and partly in the other.

29. The Company may pay a reasonable sum for brokerage.

CALLS

- 30. The Board may, from time to time subject to the terms on which any shares may have been issued and subject to the conditions of allotment and a resolution passed at a meeting of the Board, (and not by circular resolution) make such calls as it thinks fit upon the Members in respect of all moneys unpaid on the shares held by them respectively, and each Member shall pay the amount of every call so made on him to the person or persons and at the times and places appointed by the Board. A call may be made payable by installments.
- 31. Thirty Days notice in writing of any call shall be given by the Company specifying the time and place of payment and the person or persons to whom such calls be made.
- 32. A call shall be deemed to have been made at the time when resolution authorising such call was passed at a meeting of the Board.
- 33. The joint holders of a share shall be jointly and severally liable to pay all calls in respect thereof.
- 34. The Board may, from time to time, at its discretion, extend the time fixed for the payment of any call, and may extend such times as to all or any of the Members who reside at a distance or other cause, the Board may deem fairly entitled to such extension but no Member shall be entitled to such extension save as a matter of grace and favour. A call may be revoked or postponed at the discretion of the Board.
- 35. If any Member fails to pay any call due from him on the day appointed for payment thereof or any such extension thereof as aforesaid, he shall be liable to pay interest on the same from the day appointed for payment thereof to the time of actual payment at such rate as shall from time to time be fixed by the Board not exceeding 15 percent per annum, but nothing in this Article shall render it obligatory for the Board to demand or recover any interest from any such Member.
- 36. Any sum, which by the terms of issue of a share becomes payable on allotment or at any fixed date, whether on account of the nominal value of the share or by way of the premium shall for the purposes of these. Articles be deemed to be a call duly made and of which due notice has been given and payable on the date which by the terms of issue became payable and in case of non-payment all relevant provisions of these Articles as to payment of interest and expenses, forfeiture or otherwise shall apply as if such sum had become payable by virtue of a call duly made and notified.
- 37. On the trial or hearing of any action or suit brought by the Company against any Member or his representatives for the recovery of any money claimed to be due to the Company in respect of his shares, it shall be sufficient to prove that the name of the Member in respect of whose shares the money is sought to be recovered appears entered on the Register of Members as the holder at or subsequently to the date at which the money sought to be recovered is alleged to have become due on the shares in respect of which such money is sought to be recovered; that the resolution making the call is duly recorded in the minute book; and that notice of such call was duly given to the Member or his representatives used in pursuance of these Articles; and it shall not be necessary to prove the appointment of the Directors who made such call nor that a quorum of Directors was present at the Board Meeting at which any call was made nor that the meeting at which any call was made duly convened or constituted nor any other matters whatsoever, but the proof of the mailers aforesaid shall be conclusive of the debt.
- 38. Neither the receipt by the Company of a portion of any money which shall from time to time be due from any Member to the Company in respect of his shares either by way of principal or interest nor any indulgence granted by the Company in respect of the payment of any such money, shall preclude the Company from there after proceeding to enforce a forfeiture of such shares as hereinafter provided.
- 39. (a) The Board may, if it thinks fit, agree to and receive from any Member willing to advance the same all or any part of the amounts of his shares beyond the sums actually called up; and upon the moneys so paid In advance or upon so much thereof, from time to time, and at any time thereafter as exceeds the amount of the calls then made upon and due in respect of the shares on account of which such advances are made, the Board may pay or allow interest at such rate not exceeding without the sanction of the Company in a General Meeting 15 percent per annum, as the Member paying the sum in advance and the Board agree upon provided that money paid in advance of calls shall not confer a right to dividend to participate in profits. The Board may agree to

repay at any time any amount so advanced or may at any time repay the same upon giving to the Member three months notice in writing.

(b) No member paying any such sum in advance shall be entitled to voting rights in respect of the money so paid by him until the same would, but for such payment, become presently payable.

LIEN

- 40. That fully paid shares shall be free from all lien and that in the case of partly paid shares the Issuer's lien shall be restricted to moneys called or payable at a fixed time in respect of such shares.
- 41. The Company shall have a first and paramount Lien upon every share not being fully paid-up and registered in the name of each Member (whether solely or jointly with others) and upon the proceeds of sale thereof for moneys called or payable at a fixed time in respect of such share whether the time for payment shall actually have arrived or not and no equitable interest in any share shall be created except upon the footing and conditions that Article 23 hereof is to have full effect. Such lien shall extend to all dividends from time to time declared in respect of such share, unless otherwise agreed, the registration of a transfer of share shall operate as a waiver of the Company's lien if any in such share.
- 42. For the purpose of enforcing lien, the Board may sell the share subject thereto in such manner as it shall think fit, and for that purpose may cause to be issued a duplicate certificate in respect of such shares and may authorize on of its members to execute a transfer thereof on behalf of and in the name of such Member. No sale shall be made until periods as aforesaid shall have arrived, and until notice in writing of the intention to sell shall have been served on such members or his representatives and default shall have been made by him or them in payment, fulfilment or discharge of such debts, liabilities for fourteen days after such notice.
- 43. The net proceeds of any such sale shall be received by the Company and applied in or towards payment of such part of the amount in respect of which the Lien exists as is presently payable and the residue, if any, shall subject to a like lien for sums not presently payable as existed upon the shares before the sale, be paid to the persons entitled to the shares immediately prior to the same.
- 44A. (1) To give effect to any such sale, the Board may authorize some person to transfer the shares sold to the purchaser thereof.
- (2) The purchaser shall be registered as the holder of the shares comprised in any such transfer.
- (3) The receipt of the Company for the consideration (if any) given for the share on the sake thereof shall (subject, if necessary, to execution of an instrument of transfer or a transfer by relevant system, as the case may be) constitute a good title to the share and the purchaser shall be registered as the holder of the share.
- (4) The purchaser shall not be bound to see to the application of the purchase money, nor shall his title to the shares be affected by any irregularity or invalidity in the proceedings with reference to the sale.
- 45B. In exercising its lien, the Company shall be entitled to tear the registered holder of any share as the absolute owner thereof and accordingly shall not (except as ordered by a court of competent jurisdiction or unless required by any statute) be bound to recognize any equitable or other person, whether a creditor of the registered holder or otherwise. The Company's lien shall prevail notwithstanding that it has received notice of any such claim.
- 46C. The provision of these Articles relating to lien shall mutatis mutandis apply to any other securities including debentures of the Company.

FORFEITURE OF SHARES

47. If any Member fails to pay the call money or installments of the call money on or before the day appointed for the payment of the same or any extension thereof as aforesaid, the Board may at any time thereafter during such time as the call or installment remains unpaid, give notice to him requiring him to pay the same together with any interest that may have accrued and all expenses that may have been incurred by the Company by reason of such non payment.

- 48. The notice shall name a day (not being less than fourteen days from the date of the notice) and a place on and at which such call or installment and such interest thereon at such rate not exceeding 9 percent per annum as the Board shall determine from the date on which such call or instalment ought to have been paid and expenses as aforesaid are to be paid. The notice shall also state that in the event of the non-payment at or before the time and at the place appointed, the shares in respect of which the call was made or installment is payable will be liable to be forfeited.
- 49. If the requirements of any such notice as aforesaid shall not be complied with, every or any share in respect of which such notice has been given, may at any time thereafter before payment of all calls or installments, interest and expenses due in respect thereof, be forfeited by a resolution of the Board to that effect. Such forfeiture shall include all dividends declared or any other moneys payable in respect of the forfeited shares and not actually paid before the forfeiture.
- 50. When any share shall have been so forfeited, notice of the forfeiture shall be given to the Member, in whose name it stood immediately prior to the forfeiture and an entry of the forfeiture with the date thereof, shall forthwith be made in the Registrar of Members but no forfeiture shall be in any manner invalidated by any omission or neglect to give such notice or to make any such entry as aforesaid.
- 51. Any share so forfeited shall be deemed to the property of the Company and may be sold or re-allotted or otherwise offered either to the original holder thereof or to any other person, upon such terms and in such manner as the Board shall think fit.
- 52. Any member whose shares have been forfeited shall cease to be a member in respect of the forfeited shares but shall, notwithstanding the forfeiture, be liable to pay and shall forthwith pay to the Company on demand all calls, installments, interest and expenses owning upon in respect of such shares at the time of the forfeiture, together with interest thereon from the time of the forfeiture until payment, at such rate not exceeding 9 percent per annum as the Board may determine and the Board may enforce the payment thereof, if it thinks fit.
- 53. The forfeiture of a share shall Involve extinction, at the time of the forfeiture, of all interest in and all claims and demands against the Company, in respect of the share and all other incidental to the share, except only of those right by these Articles are expressly saved.
- 54. A declaration in writing that the declarant is a Director or Secretary of the Company and that a share in the Company has been duly forfeited in accordance with these Articles on a date stated in the declaration shall be conclusive evidence of the facts stated as against all persons claiming to be entitled to the share.
- 55. Upon any sale after forfeiture or for enforcing a lien in purported exercise of the powers herein before given, the Board may appoint some person execute an instrument of transfer of the shares sold and cause the purchasers name to be entered in the Register of Members in respect of the shares sold and the purchaser shall not be bound to see the regularity of the proceedings or to the application of the purchase money, and after his name has been entered in the Register in respect of such shares, the validity of the sale shall not be impeached by any person and the remedy of any person aggrieved by the sale shall be in damages only and against the Company exclusively.
- 56. Upon any sale, re-allotment or other disposal under the provisions of the proceeding Articles, the certificates originally issued in respect of relative shares shall stand cancelled and become null and void and of no effect and the Board shall be entitled to issue a new certificate or certificates in respect of the said shares to the person entitled thereto.
- 57. The Board may at any time before any share so forfeited shall have been sold, re-allotted or otherwise disposed off, and null the forfeiture thereof upon such conditions as it thinks fit.

TRANSFER AND TRANSMISSION OF SHARES

- 58. The Company shall keep a "Register of Transfers" and therein shall so fairly and distinctly enter particulars of every transfer or transmission of any share.
- 59. The Board may decline to recognise any instrument of transfer unless-

- (a) "The instrument of transfer is in the common form as prescribed in rules made under sub-section (1) of section 56."
- (b) the instrument of transfer is accompanied by the certificate of the shares to which it relates, and such other evidence as the Board may reasonably require to show the right of the transferor to make the transfer; and
- (c) the instrument of transfer is in respect of only one class of shares.
- 60. Every such Instrument of transfer shall be executed by both the transferor and transferee and attested and the transferor shall be deemed to remain the holder of such share until the name of the transferee shall have been entered in the Register of Members in respect thereof.
- 61. The Board shall have power of giving not less than seven days previous notice by advertisement in a newspaper circulating in the District in which the Registered Office is situated to close the Register of Members or Register of Debenture-holders at such time or times and for such period or periods not exceeding thirty days at a time and not exceeding in the aggregate forty five days in each year.
- 62. Subject to the provisions of the Act and subject to Section 22-A of the Securities Contract (Regulations) Act; 1956; the Board without assigning any reasons for such refusal may within one month from the date on which the instrument of transfer was delivered to the Company decline to register any transfer of shares and in the case of shares not fully paid-up may refuse to register a transfer to a transferee of whom they did not approve, provided the registration of a transfer shall not be refused on the ground of the transferor being either alone or jointly with any other person or persons indebted to the Company on any account whatsoever except a lien on shares. If the Board refused to register any shares, the Company shall, within one month from the date on which the instrument of transfer was lodged with the Company, send to the transferee and the transferor notice of the refusal.
- 63. Where an application is made by the transferor alone and relates to partly paid shares, the transfer shall not be registered, unless the company gives the notice of the application, in such manner as may be prescribed, to the transferee and the transferee gives no objection to the transfer within two weeks from the receipt of notice.
- 64. In the case of the death of any one or more of the persons named in the Register of Members as the Joint holders of any share, the survivors shall be the only persons recognized by the Company as having any title to or interest in share, but nothing herein contained shall be taken to release the estate of a deceased Joint holder from any liability on shares held by him Jointly with any other person.
- 65. The executors or administrators or holders of a succession certificate or the legal representatives of a deceased Member (not being one of two or more joint holders) shall be the only persons recognized by the Company as haying any title to the shares registered in the name of such member and the Company shall not be bound to recognise such executors or administrators or holders of Succession Certificate or the legal representatives unless such executors or administrators or legal representatives shall have first obtained Probate or letters of Administration of succession Certificate, as the case may be, from a duly Constituted Court in the Union of India; provided that in any case where the Board in its absolute discretion thinks fit, it may dispense with production of probate or letters of Administration or Succession: certificate upon such terms as to indemnity or otherwise as the Board in its absolute discretion may think necessary, under Article 61 to register the name of any person who claims to be absolutely entitled to the shares in the name of deceased Member, as a Member.
- 66. No share shall in any circumstances be transferred to any minor, insolvent or person of unsound mind.
- 67. Subject to the provisions of Articles 59 and 60 any person becoming entitled to shares in consequences of the death, lunacy, bankruptcy, or insolvency of any Member or by any lawful means other than by a transfer in accordance with these Articles, may upon producing such evidence that he sustains the character in respect of which he proposed to act under this Article, of his title as the Board thinks sufficient, either be registered himself as the holder of the shares or elect to have some person nominated by him and approved by the Board registered as such holders. Provided nevertheless that if such person shall elect to have his nominee registered, he shall testify the election by executing in favour of his nominee an instrument of transfer in accordance with the provisions herein contained and until he does so, he shall not be freed from any liability in respect of the shares.

- 68. A person entitled to a share by transmission shall subject to the right of the Directors to retain such dividends or moneys as hereinafter provided, be entitled to receive and may give a discharge for any dividends or other moneys payable in respect of the shares.
- 69. Every instrument of transfer shall be presented to the Company duly stamped for registration accompanied by such evidence as the Board may be required to prove the title of the transferor and his right to transfer the shares, and every registered instrument of transfer shall remain in the custody of the Company until destroyed by the order of the Board.
- 70. Before the registration of a transfer, the certificate of the share to be transferred to, if no such certificate is in existence, a letter of allotment of such share, must be delivered to the Company along with, save as provided in the Act, a properly stamped and executed instrument of transfer.
- 71. The Company shall incur no liability or responsibility whatever in sequence of its registering or giving effect to any transfer of shares made or purporting to be made by any apparent legal owner thereof (as shown or appearing in the Registered of Members) to the prejudice of persons having or claiming any equitable right, title or interest to or in the said shares not withstanding that the Company may have had notice of such equitable right, title or interest or notice prohibiting registration of such transfer and may have entered such notice, or referred thereto in any book of the Company and the Company shall not be bound or required to regard or attend or give effect to any notice which may be given to it of any equitable right, title or interest or be under any liability whatsoever for refusing or neglecting to do so, though it may have been entered or referred to in some book of the Company; but the Company shall, nevertheless, be at liberty to regard and attend to any such notice and give effect thereto if the Board shall so think fit
- (a) Notwithstanding anything contained in these Articles, every holder of shares or debentures or other securities of the Company may, at any time, nominate, in the prescribed manner, a person to whom the shares or debentures or other security or securities held by such holder shall vest in the event of his death, and the provisions of the Act shall apply in respect of such nomination.
- (b) Nothing contained in the foregoing Articles shall apply to transfer of shares affected by the transferor, and the transferee both of whom are entered as beneficial owners in the records of a Depository. In the case of transfer or transmission of shares or other marketable securities where the Company has not issued any certificates and where such shares or securities are being held in any electronic form in a Depository, the provisions of the Depositories Act shall apply.
- (c) Except as otherwise expressly provided, the provisions contained in these presents shall be applicable to shares or other marketable securities held in a Depository, so far as they apply to shares or such securities in the physical form, subject however to the provisions of the Depositories Act and other regulations as may be applicable.
- (d) Notwithstanding anything contained in these Articles, the Company shall have the power to dematerialize its shares including preference Shares, Debentures and other securities, to dematerialise the same and to offer and issue new shares, debentures or other securities in a dematerialised form in accordance with the provisions of Depositories Act. The rights and obligations of the concerned parties in respect of the shares, debentures and other securities in the dematerialized form and all matters connected therewith and / or incidental thereto shall be governed by the provisions of the Depositories Act and relevant provisions of the Act. The Company shall cause to be kept a Register and Index of Members in accordance with the applicable provisions of the Act and the Depositories Act, with details of shares held in physical or dematerialised form in any media as may be permitted by law, including in any form of electronic media. The Company shall be entitled to keep in any state or country outside India, a branch Register of the Members resident in that state or country.

Provided further that a Register of index of beneficial owners maintained by a Depository under the applicable provisions of the Depositories Act, shall be deemed to be an Index of Members / of other securities, as the case may be, for the purpose of the Act.

(e) Notwithstanding anything contained herein, in the case of shares, whether preference and / or equity or other marketable securities, where the Company has not issued any certificates and where such shares or securities are being held in an electronic and fungible from in a Depository, generally the provisions of Depositories Act, shall apply.

- (f) All documents or notice to be served or given by Members on or to the Company or to any Officer thereof shall be served or given by sending it to the Company or Officer at the office by post or leaving it at the office, Provided that where the securities are held in a Depository, the records of the beneficial ownership may be served by such Depository on the Company by means of electronic mode or media.
- (g) No fee shall be charged for registration of transfer, transmission, Probate, Succession Certificate and letter of administration, Certificate of Death or Marriage, Power of Attorney or similar other document with the Company.

COPIES OF MEMORANDUM AND ARTICLES TO BE SENT TO MEMBERS

- 72. Copies of the Memorandum and Articles of Association of Company and other documents referred to in Section 17 of the Companies Act, 2013 shall be sent by the Company to every Member at his request within seven days on payment of ₹ 50/- (Rupees Fifty Only) per copy.
- 73 Subject to the provisions of the Companies Act, 2013 and rules made thereunder, the Company shall charge a fee of ₹ 50/- for inspection registers and returns mentioned in Section 88 and 92 of the Companies Act, 2013 inspection of registers and returns mentioned in Section 88 and 92 by persons other than member, debenture holder, other security holder or beneficial owner and also charge a fee of ₹ 10/- per page for giving copies of the registers or returns by member, debenture holder, other security holder or beneficial owner or to any other person.
- 74. Subject to the provisions of the Companies Act, 2013 and rules made thereunder, any member shall be entitled to be furnished, within seven working days after he has made a request in that behalf to the company, with a copy of any minutes of any general meeting, on payment of ₹ 10/- per page.
- 75. Subject to the provisions of the Companies Act, 2013 and rules made thereunder, the company shall provide extracts from such register maintained under Section 189 read with rules made thereunder to a member of the company on his request, within seven days from the date on which such request is made upon the payment of ₹ 10/- per page.
- 76. Subject to the provisions of the Companies Act, 2013 and rules made thereunder, the extracts from the register maintained under sub-section (9) of section 186 may be furnished to any member of the company on payment of ₹ 10/- per page.
- 77. Subject to the provisions of the Companies Act, 2013 and rules made thereunder, the company shall keep the register open at least for two hours in a day as may decided by the board from time to time.
- 78. Subject to the provisions of the Companies Act, 2013 and rules made thereunder, the company shall provide the copies under these Article 67 to 71 either in physical form or electronic mode.
- 79. Subject to the provisions of the Act, and of these Articles, the Board may, from time to time at its discretion, by a resolution passed at a meeting of the Board, accept deposits from Member, either in advance of calls or otherwise and generally raise or borrow or secure the payment or of any sum or sums of money for the Company, provided, however, where the moneys to be borrowed together with the moneys already (apart from temporary loans obtained from the Company's Bankers in the ordinary course of business) exceed the aggregate of the paid-up capital of the Company and its free reserves (not being reserves set apart for any specific purpose), the Board shall not borrow such moneys without the consent of the Company in General Meeting.
- 80. The payment or repayment of borrowed money as aforesaid may be secured in such manner and upon such terms and conditions in all respects as the board may think fit, and in particular by a resolution passed at a meeting of the Board (and not by circular resolution) by the issue of debenture or debenture stock of the Company, charged upon all or any part of the property of the Company (both present and future) including its uncalled capital for the time being and debentures, debenture stock and other securities may be made assignable free from any equities between the Company and the person to whom the same may be issued.
- 81. Any debentures may be issued at a discount, premium or otherwise and may be issued on condition that they shall be convertible into shares of any denomination and with any privileges and conditions as to redemption, surrender, drawing, allotment of shares and attending (but not voting) at General Meetings, appointment of Directors and otherwise. Debentures with the right to conversion into or allotment of shares shall be issued only

with the consent of a special resolution of the Company in a General Meeting.

- 82. The Board shall cause a proper record to be kept in accordance with the provisions of the Section 85 of the Companies Act, 2013 of all mortgages, debentures and charges specifically affecting the property of the Company; and shall cause the requirements of provisions of the Act that have to be duly complied with, so far as they shall have to be complied with by the Board.
- 83. The Company shall at any time it issues debentures, keep a Register and Index of Debentures holders in accordance with the Act.

MEETINGS OF MEMBERS

- 84. Every Annual General Meeting shall be called for a time during business hours on a day that is not a public holiday, and shall be held at the Office or at some other place within the City, town or village in which the Office is situated as the Board may determine and the notice calling the meeting shall specify it as the Annual General Meeting. The Company may in any one Annual General Meeting fix the time for its subsequent Annual General Meetings. Every Member shall be entitled to attend either in person or by proxy and the auditor of the Company shall have the right to attend and to be heard at any General Meeting which he attends on any part of the business which concerns him as an auditor. At every Annual General Meeting there shall be laid on the table the Directors Report and Audited Accounts and Balance Sheet, Auditor's Report, the Proxy Register with proxies and the Register of Directors share holdings which later Register shall remain open and accessible during the continuance of the Meeting. The Board shall prepare the annual list of members, summary of Share Capital, Balance Sheet and Profit and Loss Account and forward the same to the Registrar in accordance with the Act.
- 85. The Board may, whenever it thinks fit, call an extraordinary General Meeting and it shall do so upon a requisition in writing by any Member or Members holding in the aggregate not less than one tenth of such of the paid-up capital as at that date carried the right of voting in regard to the matter in respect of which the requisition has been made.
- 86. Any valid requisition so made by members must state the object or objects of the meetings proposed to be called, and must be signed by the requisitionists and be deposited at the Office; provide that such requisition may consist of several documents in like form each signed by one or more requisitionists.
- 87. Upon the receipt of any such requisition, the Board shall forthwith call an Extraordinary General Meeting and if it does not proceed within twenty-one days from the date of requisition being deposited at the Office to cause a meeting to be called on a day not later than forty five days from the date of deposit of the requisition, the meeting may be called and held by the requisitonists themselves within a period of three months from the date of the requisition.
- 88. Any meeting called under the foregoing Articles by the requisitionists shall be called in the same manner, as nearly as possible, as that in which meeting are to be called by the Board.
- 89. Twenty-one day's notice at the least for every General Meeting, Annual or Extraordinary and by whomsoever called, specifying the day, place and hour of meeting and the general nature of the business to be transacted there at, shall be given in the manner hereinafter provided to such persons who are under these Articles entitled to receive notice from the Company. Provided that in the case of Annual General Meeting with the consent in writing of all the members entitled to vote there at and in case of any other meeting with the consent of Members holding not less than 95 percent of such part of the paid-up share capital of the Company as gives right to vote at the meeting, a meeting may be convened by a shorter notice. In the case of an Annual General Meeting, if any business other than (I) the consideration of the accounts, balance, sheet and reports of the Board of Directors and Auditors, (II) the declaration of dividends, (III) the appointment of the Directors in place of those retiring, (IV) the appointment of and fixing of the remuneration of the Auditors, is to be transacted, and in case of any other meeting, there shall be annexed to the notice of the meeting a statement setting out all material facts concerning each such item of business including, in particular the nature of the concern or interest if any therein of every Director and the Manager, if any. Where any such items of business relate to or effects any other Company, the extent of share holding Interest in the other Company of every Director and the Manager, if any, of the Company shall also be set out in the statement if the extent of such shareholding interest is not less than twenty percent of the paid-up share capital of that other Company. Where any item of business consists of according of approval to any document by the meeting, the time and place

where the document can be inspected shall be specified in the statement aforesaid.

- 90. The accidental omission to any such notice given as aforesaid to any of the Members, or the non-receipt thereof, shall not invalidate any resolution passed at any resolution passed by any such meeting.
- 91. No General Meeting, Annual or Extraordinary, shall be competent to enter upon, discuss or transact any business which has not been mentioned in the notice or notices upon which it was convened.
- 92. The quorum for a General Meeting is as prescribed in Section 103 of the Companies Act, 2013. A body corporate being a Member shall be deemed to be personally present if it represented in accordance with Section 113 of the Companies Act, 2013.
- 93. If within half an hour from the time appointed for holding a meeting of the Company, a quorum shall not be present, the meeting if convened by or upon the requisition of Members stands dissolved, but in any other case the Meeting shall stand adjourned to the same day in the next week or if that day is public holiday until the next succeeding day which is not a public holiday at the same time and place or to such other day and at such other time and place within the city in which the Office is situated as the Board may determine and if at such adjourned Meeting a quorum is not present within a half an hour from the time appointed for holding the meeting the members present shall be the quorum and may transact the business for which the meeting was called.
- 94. The Chairman of the Board shall be entitled to take the chair at every General Meeting, whether Annual or Extraordinary. If there is no such Chairman or if he is not present within 15 minutes after the time appointed for holding such meeting or shall decline to take the chair any of the Directors present and willing to take the chair shall be the Chairman for that Meeting. If none of the Directors present are willing to take the chair, the members present may elect one of their members to be the Chairman of the Meeting.
- 95. No business shall be discussed at any General Meeting except the election of a Chairman, whilst the chair is vacant.
- 96. The Chairman with the consent of the meeting may adjourn any meeting from time to time and from place to place within the city in which the Office is situated but no business shall be transacted at any adjourned meeting other than the business left unfinished at the meeting from which the adjournment took place.
- 97. Subject to provisions of Act/ other enactment / order/ regulation / guideline issued by the Securities and Exchange Board of India (SEBI) or other authority and in force from time to time. At any general meeting, a resolution put to the vote of the meeting shall be decided on a show of hands, unless a poll is (before or on the declaration of the result on the show of hands), ordered to be taken by the Chairman, either of his motion or on a demand made by any member or members present in person or by proxy and holding not less than one tenth of the total voting power in respect of the resolution or, by any member or members present in person or by proxy, and holding shares in the Company conferring a right to vote on the resolution, being shares on which an aggregate sum of not less than ₹ 50,000/-, has been paid up and unless a poll is so demanded, a declaration by the Chairman that a resolution has, on a show of hands, been carried or carried unanimously or by a particular majority, or lost, and an entry to that effect in the Minute Book of the Company shall be conclusive evidence of the act, without proof of the number or proportion of the votes recorded in favour of or against that resolution.
- 98. In case of an equality of votes the Chairman shall either on a show of hands or at a poll, if any, have a casting vote in addition to the vote or votes, if any, which he may be entitled to as a Member.
- 99. The Proceedings of the Meetings shall be conducted in accordance with the Provisions of the Companies Act, 2013 read with rules made therein under and subject to other enactment / order/ regulation / guideline issued by the Securities and Exchange Board of India (SEBI) or other authority and in force from time to time

VOTE OF MEMBERS

100. No Member shall be entitled to vote either personally or by proxy at any General Meeting or meetings of a class of shareholders either upon a show of hands or upon a poll in respect of any shares registered in his name on which any call or other sums presently payable by him have not been paid or in regard to which the Company has exercised, any right of lien.

- 101. Subject to the provision of these Articles and without prejudice to any special privileges or restrictions as to voting for the time being attached to any class of shares for the time being forming part of the Capital of the Company, every member not disqualified by the last preceding Article shall be entitled to be present and to speak and vote at such meeting and on a show of hands every Member present in person shall have one vote and upon a poll, every member present in person or by proxy shall, subject to provisions of the Act, have one vote for every share held by him either alone or jointly with any other person or persons. Provided, however, if any preference shareholder be present at any meeting of the Company then save as provided in the Act, he shall only have a right to vote in respect of such preference share on resolution placed before the meeting which directly affect the rights attached to his preference shares.
- 102. On a poll taken at a meeting of the Company, a Member entitled to more than one vote, or his proxy or other person entitled to vote for him, as the case may be, need not, if he votes, use all his votes, or cast in the same way all the votes he uses.
- 103. A member of unsound mind or in respect of whom an order has been made by any Court having jurisdiction may vote, whether on a show hands or on a poll, by his committee or other legal guardian; and any such committee or guardian may, on poll, vote by proxy; if any Member be a minor, the vote in respect of his share or shares shall be by his guardian or any of his guardians, if more, than one, to be selected in case of dispute by the Chairman of the meeting.
- 104. If there be joint registered holders of any shares, any one of such persons may vote at any meeting or may appoint another person (whether member or not) as his proxy in respect of such shares as if he were solely entitled thereto, but the proxy so appointed shall not have any right to speak at the meeting and, if more than one or such joint holders be present at any meeting, that one of the said persons so present whose name stands higher on the Register of Members shall alone be entitled to speak and to vote in respect of such shares, but the other or others of the joint holders shall be entitled to be present at the meeting. Several executors or administrators of a deceased Member in whose name shares stands shall for the purpose of these Articles be deemed joint holders thereof.
- 105. Subject to the provisions of these articles, votes may be given either personally or by proxy. A body corporate being a member, may vote either by a proxy or by a representative duly authorised in accordance with Section 113 of the Companies Act, 2013, and such representative shall be entitled to exercise the same right and powers (including the right to vote by proxy), on behalf of the body corporate which he represents as that body could exercise if it were an individual member.
- 106. Any person entitled under Article 62 to transfer/transmission any shares may vote at General Meeting in respect thereof in the same manner as if he were a registered holder of such shares, provided that forty eight hours at least before the time of holding the meeting or adjourned meeting, as the case be at which he proposed to vote, he shall satisfy the Board of his right to transfer such shares and give such indemnity if any as the Board may require or the Board shall have previously admitted his right to vote at such meeting in respect thereof.
- 107. Every proxy (whether a member or not) shall be appointed in writing under the hand of the member or his appointed attorney, or if such appointer is a corporation under the Common Seal of the Corporation, or be signed by an officer or an attorney duly authorized by it, and any committee or guardian may appoint such proxy. The proxy so appointed shall not have any right to speak at meeting.
- 108. An instrument of proxy may appoint a proxy either for the purpose of a particular meeting specified in the instrument and any adjournment thereof or it may appoint for the purpose of every meeting of the Company or every meeting to be held before the date specified in the instrument and every adjournment of any such meeting.
- 109. No member present only by proxy shall be entitled to vote on a show of hands unless such Member is a body corporate present by proxy who is not himself a Member, in which case such proxy shall, have a vote on the show of hands as if he were a Member.
- 110. The instrument appointing a proxy and the power of attorney or other authority if any, under which it is signed, or a notarised certified copy of that power or authority, shall be deposited at the Office not later than forty eight hours before the time of holding the Meeting at which the person named in the instrument proposed to vote and in default the instrument of proxy shall not be treated as valid.

- 111. Every instrument of proxy whether for specified meeting or otherwise shall, as nearly as circumstances will admit, be in any of the forms set out in the Act or the rules made thereunder as may be applicable from time to time.
- 112. A vote given in accordance with the terms of an instrument of proxy shall be valid notwithstanding the previous death of the principal, or revocation of the proxy or of any power of attorney under which such proxy was signed, or the transfer of the share in respect of which the vote is given provided that no intimation in writing of the death, revocation or transfer shall have been received at the office before the meeting.
- 113. No objection shall be made to the validity of any vote except at the meeting or poll at which such vote shall be tendered and every vote whether given personally or by proxy not disallowed at such meeting or poll shall be deemed valid for all purposes of such meetings or poll whatsoever.
- 114. The Chairman of any meeting shall be the sole judge of the validity of every vote rendered at such meeting. The Chairman present at the taking of poll shall be the sole judge of the validity of every vote tendered at such poll.
- 115. (a) The Company shall cause minutes of all proceedings of every General Meeting to be kept in accordance with Section 118 of the Companies Act, 2013.
- (b) Any such minutes shall be evidence of the proceedings recorded therein.
- (c) The book containing the minutes of proceedings of General Meetings shall be kept at the Office and shall be open, during business hours, for such periods not being less in the aggregate than two hours in each days as the Director may determine, to the inspection of any Member without charge.

DIRECTORS

- 116. Until otherwise determined by General Meeting, the number of Directors shall neither be less than three nor more than fifteen inclusive of the ex-officio Directors. Nominee Directors, Technical Directors, Special Directors, Debenture Directors, Alternate Directors, Additional Directors, Co-opted, Executive, Administrative Directors and Corporation Directors, if any.
- 118. Subject to the provisions of the Act, the Directors shall have power at any time from time to time to appoint any qualified person as a Director either to fill a casual vacancy or as an addition to the board, but so that the total number of Directors shall not at any time exceed the maximum fixed as above. Any Director appointed to fill a casual vacancy shall hold office only up to the date upto which the Director in whose place he is appointed would have held office. Any person appointed as an additional Director shall hold office only upto conclusion of the next Annual General Meeting of the Company, but he shall be eligible for reappointment at such meeting.
- 119. No person not being a retiring Director shall be eligible for reappointment to the Office of Director at any General meeting unless he or some member intending to propose him has not less than 14 days before the meeting, left at the office of the Company, a notice in writing under his hand signifying his candidature for the Office of the Director or the intention of such member to propose him as a candidate for that office as, the case may be along with a deposit of $\[Tilde{\times}\]$ 1,00,000/- or such other sum as may be prescribed by law from time-to-time which amount shall be refunded to such person or as the case may be to such member if the person succeeds in getting elected as a Director.
- 119. The Directors of the Company may appoint an alternate Director to act as Director, (hereinafter called the original Director) during his absence for a period of not less than three months from the state in which meetings of the Board are ordinarily held. An alternate Director shall vacate office if any, when the Original Director returns to the state. If the term of office of the original Director is determined before he returns, to the state, any provision in the Act or in these Articles for the automatic reappointment of retiring Director in default or of another appointment shall apply to the original Director and not to the Alternate Director.
- 120 (i) Subject to the Provision of the Act, one third of the total number of Directors, as determined by the Board of Directors, shall not be liable for rotation.
- (ii) So long as the company owes any money to any financial institution or company or body, the latter shall be entitled to nominate its representative in the Board as per the financing agreement between it and the company

in this aspect.

- 121. No share qualification shall be necessary for any Director.
- 122. The fee payable to a Director for attending a meeting of the Board or Committee thereof shall be such sum as may have fixed by the Board from time to time within the limits prescribed by law or approved by the Central Government from time to time.
- 123. Subject to the provisions of the said Act:-
- (a) The Director shall also be paid such further remuneration, if any, as the Company in the General Meeting may determine from time to time by Special Resolution and such further remuneration shall be divided among the Directors in such proportion and manner as the Directors may agree to among themselves from time to time and in the absence of any such agreement, in proportion to their respective attendance at the Board Meetings during the year preceding the General Meeting.
- (b) If any Director being willing shall be called upon to live at any residence away from his usual place of residence on the Company's business, or to perform extra services (which expression shall include the work done by a Director in signing certificates of shares or debentures issued by the Company; or work done by him as Member of a Committee appointed by the Directors in terms of these Articles), the Directors may arrange with such Director for special remuneration for the extra services performed either by way of salary or commission or by way of participation in profits or by a fixed sum of money, and such remuneration may be either in addition to or in lieu of his remuneration provided vide Article 1193 (a).
- (c) A Director shall also be paid in addition to fee for attending meetings, a fair compensation to cover his traveling, lodging, boarding and other expenses incurred by him in the process of attending the meetings of the Board or Committee or General Meetings at a venue in the Municipal limits thereof he is not ordinarily a bonafide resident.
- (d) The directors shall be entitled to be repaid any travelling and other expenses incurred in connection with the business of the Company.
- 124. The continuing Director may act not withstanding any vacancy in their body, but if and so long as their number is reduced below the number fixed by the Articles of the Company as the necessary quorum of Directors, the continuing Directors or Director may act for the purpose of increasing the number of Directors to that number, or of summoning a General Meeting but for no other purpose.
- 125. (a) No person can be appointed as director if he is disqualified under Section 164 of the Companies Act, 2013.
- (b) The Office of a Director shall become vacant if attains disqualification as specified in Section 167 of the Companies Act, 2013.
- 126. Subject to the provisions of the Act, a Director or his relative, a firm in which such Director or relative is a partner, any other partner in such a firm or a private Company of which such Director is a member or Director, may enter into a contract with the Company for the sale, purchase or any supply of goods, materials or services or for underwriting the subscription of any shares or debentures of the Company, provided that the consent of the Directors is obtained by a resolution passed at a meeting of the Directors before the contract is entered into or within three months of the date on which it was entered into. No such consent, however, shall be necessary to any such contract or contracts for the purchase of goods and materials at prevailing market prices or for the sale, purchase or supply of materials or services in which either the Company or the Director firm, partner or private company as the case may be, regularly trades or does business provided that the value of such goods and costs of such services do not exceed Five Thousand Rupees in the aggregate, in any calendar year comprised in the period of the contract or contracts, the Directors so contracting or being so interested shall not be liable to the Company for any profit realized by any such contract or the fiduciary relation thereby established.
- 127. A Director who is in any way, whether directly or indirectly concerned or interested in a contract or arrangement entered into, or proposed contract or arrangement to be entered into by or on behalf of the Company shall disclose the nature of his concern or interest at Meeting of the Board in the manner provided in the Act; provided that it shall not be necessary for a Director to disclose, his concern or interest in any contract

or arrangements entered into or to be entered into with any other Company where any of the Directors, Company or any such other Company or two or more of them together hold not more than two percent of the paid up share capital in such other company or the company, as the case may be. A general notice given to the Board by the Director to the effect that he is a Director or Member of a specified body corporate or is a Member of specified firm and is to be regarded as concerned or interested in any contract or arrangement which may, alter after the date of the notice, be entered into with that body corporate or firm, shall be deemed to be a sufficient disclosure of concern or interest in relation to any contract or arrangement so made. Any such general notice shall expire at the end of the financial year in which it is given but may be renewed for a further period of one financial year at a time by a fresh notice given in the last month of the financial year in which it would have otherwise expired. No such general notice, and no renewal thereof shall be of effect unless, either it is given at a meeting of the Board or the Director concerned takes reasonable steps to secure that it is brought up and read and at the first meeting of the Board after it is given.

- 128. No Director shall as a Director, take any part in the discussion; or vote on any contract or arrangement entered into or to be entered Into by or on behalf of the Company; if he is in any way, whether directly or indirectly concerned or interested in such contract or arrangement, nor shall his presence count for the purpose of forming a quorum and the time of any such discussion or vote; and if he does vote, his vote shall be void, provided however, that nothing herein contained shall apply to:
- (a) any contract or indemnity against any loss which the Directors, or any one or more of them suffer by reason of becoming or being sureties or a surety for the Company.
- (b) any contract or arrangement entered into or to be entered into with a public company or a private company which is a subsidiary of a public company in which the interest of the Director consists solely;
- (I) In his being:-
- (a) a Director of such Company, and
- (b) the holder of not more than shares of such number or value therein as is requisite to qualify him for appointment as a Director thereof, he having been nominated as such Director by the Company, or
- (II) In his being a member holding not more than two percent of its paid-up share capital.
- 129. The Company shall keep a Register in accordance with Section 188 of the Companies Act, 2013 read with rules made thereunder.
- 130. Subject to the provisions of the Act a Director may be or become a Director of any Company promoted by the Company, or in which it may be Interested as a vendor, shareholder or otherwise, and no such Director shall be accountable for any benefits received as Director or shareholder of such Company.
- 131. "Subject to the provisions of Section 152 of the Companies Act, 2013 not less than two-thirds of the total number of Directors of the Company shall be persons whose period of office is liable to determination by retirement of Directors by rotation. For the purpose of this Article and Article total number of directors" shall not include independent directors appointed under Section 149 of the Companies Act, 2013.
- 132. At every Annual General Meeting of the Company; one-third of such of the Directors for the time being as are liable to retire by rotation or if their number is not three or a multiple of three the number against nearest to one-third shall retire from office.
- 133. Subject to the provisions of the Act, the Directors to retire by rotation under Article 128 at every Annual General Meeting shall be those who have been longest in office since their last appointment but as between persons who became Directors on the same day, those who are to retire shall, in default or and subject to any agreement among themselves, be determined by lot.
- 134. A retiring Director shall be eligible for re-election.
- 135. Subject to the provisions of the Act, the Company at the Annual General Meeting at which a Director retires in manner aforesaid may fill up the vacated office by electing the retiring Director or some other person thereto.

- 136. If the place of the retiring Director is not so filled up and the meeting has not expressly resolved not to fill the vacancy the meeting shall stand adjourned till the same day in the next week, at the same time, and place or if that day is a public holiday, till the next succeeding day which is not a public holiday, at the same time and place.
- 137. If at the adjourned meeting also, the place of the retiring Director is not filled up and that meeting also has not expressly resolved not to fill the vacancy the retiring director shall be deemed to have been re-appointed at the adjourned meeting unless:
- (I) at the meeting or at the previous meeting a resolution for the re-appointment of such Director has been put up to the meeting and lost
- (II) the retiring Director has by a notice in writing addressed to the Company or its Board of Directors expressed his unwillingness to be so re-appointed.
- (III) he is not qualified or is disqualified for appointment.
- (IV) a resolution, whether special or ordinary is required for the appointment or re-appointment by virtue of any provision of the Act; or,
- (V) the provision of Section 162 of the Companies Act, 2013 is applicable to the case.
- 138. (a) At every Annual General Meeting a motion shall not be made for the appointment of two or more persons as Directors of the Company by a single resolution unless a Resolution that it shall be so made has been first agreed to by the meeting without any vote being given against it.
- (b) A resolution moved In contravention of sub-Article (a) of this Article shall be void whether or not objection was taken at the time of being so moved; provided that where a Resolution so moved is passed, no provision for the automatic re-appointment of retiring Directors in default of another appointment, shall apply.
- (c) For the purpose of this Article a motion for approving a person's appointment or for maintaining a person for appointment shall be treated as a motion of his appointment.
- 139. A person who is not a retiring director shall subject to the provisions of the Act, be eligible for appointment to the office of Director at any General Meeting if he or some Member intending to propose him, has not less 14 days before the meeting left at the office of the Company a notice in writing under his name signifying his candidature for the office of Director or the intention of such member, to propose him as a candidate for that office as the case may be.
- 140. Subject to the provisions of the Act, the Company may, by ordinary resolution from time to time, increase or reduce the number of Directors and may alter their qualification. The Company may subject to the provisions of the Act remove any Director before the expiration of his period of office and appoint, another duly qualified person in his stead. The person so appointed shall hold office during such time as the Director in whose place he is appointed would have held the same if he had not been removed.
- 141 The Company shall keep at its registered office a Register containing the particulars of its Directors and other persons mentioned in Section 170 of the Companies Act, 2013 read with rules made thereunder and shall within the period of thirty days mentioned in the said Section, send to the Registrar a return containing the particulars specified, therein, and shall otherwise comply with the provisions of the said Sections in all respects.

MANAGING DIRECTOR AND WHOLE TIME DIRECTOR

142. Subject to the provision of the Act, the Board shall have the power to appoint from time to time any one or more of their body to the office of Managing Director and/or whole time Director for such period and on such terms and conditions as they deem fit. The Board may by resolution vest in such Managing Director / whole time Director such of the power vested in the Board as it deems fit, and such powers may be made exercisable for such period or periods upon such condition or restriction as it may determine. The remuneration of the Managing Director / whole time Director may be by way of monthly payment, participation in profits or by either or both of these methods or any other mode not expressly prohibited by the Act.

- 143. Subject to the provisions of Section 179 of the Companies Act, 2013 read with rules made thereunder, the Managing Director or Committee of Directors may be vested with such powers as the Board may determine by way of resolution.
- 144. The Company, shall not appoint or employ, or continue the appointment or employment of a person as Its Managing or Whole time, Director, who:-
- (a) is an un-discharged insolvent, or has at any time been adjudged insolvent;
- (b) suspends, or has at any time suspend with his creditors, or makes, or has at any time made, composition with them, or
- (c) is, or has at any time been convicted by a court of an offence involving moral turpitude.
- 145. The Managing Director and/or Whole time Director shall not, while he continues to hold that office be subject to retirement by rotation in accordance with Article 127, but he shall be subject to the same provisions as to resignation and removal as the other Directors and if he ceases to hold the office of Director he shall ipso facto and immediately cease to be the Managing Director and/or whole Whole-time Director.

CHIEF EXECUTIVE OFFICER, MANAGER, COMPANY SECRETARY OR CHIEF FINANCIAL OFFICER

- 146. Subject to the provisions of the Act,—
- (i) A Chief executive officer, manager, company secretary or chief financial officer may be appointed by the Board for such term, at such remuneration and upon such conditions as it thinks fit; and any chief executive officer, manager, company secretary or chief financial officer so appointed may be removed by means of a resolution of the Board.
- (ii) A director may be appointed as chief executive officer, manager, company secretary or chief financial officer.
- 147. A provision of the Act or these regulations requiring or authorising a thing to be done by or to a director and chief executive officer, manager, company secretary or chief financial officer shall not be satisfied by its being done by or to the same person acting both as director and as, or in place of, chief executive officer, manager, company secretary or chief financial officer.

PROCEEDINGS OF THE BOARD OF DIRECTORS

- 148. The Directors may meet together as a board for the despatch of business from time to time as provided in the Act. The Directors may adjourn and otherwise regulate their meetings as they think fit.
- 149. Subject to the provisions of the Act, the Chairman or Managing Director may, and the Secretary shall, upon the request of the Chairman, the Managing Director or any two Directors at any time, convene a meeting of the Roard
- 150. Subject to provisions of the Act, the quorum for a Meeting of the Board shall be one third of its total strength (excluding Directors, if any, whose places may be vacant at the time and any fraction contained in that one-third being rounded off as one), or two Directors, whichever is higher provided that where at any time the number of the interested Directors, exceeds or is equal two-thirds of the total strength, the number of the remaining Directors, that is to say; the number of Directors who are not present at the meeting being not less than two shall be the quorum during such time.

A meeting of a Board/committee can be held through electronic mode either by way of video conference or any other mode where the directors can participate without any intermediary and the chairman/secretary shall confirm the participation of the directors in the meeting who are not physically present. However, every director of the company must attend the meeting of the Board/committee of directors personally at least one meeting in a financial year of the company."

- 151. If a Meeting of the Board could not be held for want of quorum, then the meeting shall automatically stand adjourned to such other time as may be fixed by the Chairman not being later than seven days from the date originally fixed for the meeting.
- 152. Subject to the Provisions of Article 143, a Director may at any time, and the Secretary upon the request of a Director, shall convene a meeting of the Board.
- 153. The Board of Directors of the Company shall have the right to appoint one of the Directors of the company as Chairman of the Board. If no such Chairman is appointed or if at any meeting of the Board, the appointed Chairman is not present within fifteen minutes after the time fixed for holding the same, the Directors present may choose any of the Board Members to be the Chairman of the meeting.
- 154. Any resolution to be passed by the Board shall be with such requisite majority as per the provisions of the Companies Act, where the quorum as per the act is present.
- 155. A meeting of the Board for the time being at which a quorum is present shall be competent to exercise all or any of the authorities, powers and discretions which by or under the Act or these Articles are for the time being vested in or exercisable by the Board generally.
- 156. Subject to restrictions contained in Section 179 of the Companies Act, 2013 read with rules made thereunder the Board may delegate any of its powers to a Committee of the Board consisting of such member or members of as it thinks fit, and it may from time to time revoke and discharge any such committee of the Board either wholly or in part and either as to persons or purposes, by every Committee of the Board so formed shall in the exercise of the powers so delegated conform to any regulations that may front time to time be imposed on it by the Board. All acts done by any such Committee of the Board in conformity with such regulations and in fulfilment of the purposes of its appointment but not otherwise shall have the like force and effect as if done by the Board.
- 157. The meetings and the proceedings of any such committee of the Board consisting of two or more members shall be governed by the provisions herein contained for regulating the meeting and proceedings of the Board including the voting rights of the Chairman and the keeping of minutes thereof, so far as the same are applicable thereto and are not superseded by any regulations made by the Board under the last proceeding Article.
- 158. No resolution shall be deemed to have been duly passed by the Board or by the committee thereof by circulation unless the resolution has been circulated in draft, together with the necessary papers, if any, to all the Directors, or to all the members of the committee, at their respective addresses provided for such purpose and has been approved by a majority of such of the Directors or members of the Committee as are entitled to vote on the resolution.
- 159. All acts done by any meeting of the Board or by a Committee of the Board or by any person acting as a Director shall, notwithstanding that it shall afterwards be discovered that there was some defect in the appointment of such Directors or persons acting as aforesaid, or that they or any of them were disqualified or had vacated office or that the appointment of any of them had been terminated by virtue of any provisions contained in the Act or in the Articles be as valid as if every such person had been duly appointed and was qualified to be a Director and had not vacated office or his appointment has not been terminated. Provided that nothing in this Articles shall be deemed to have validity to acts done by Director after his appointment has been shown to the Company to be invalid or to have been terminated.
- 160. (a) The Company shall cause minutes of all proceedings of every meeting of the Board to be kept in accordance with Section 118 of the Companies Act, 2013 read with rules made thereunder.
- (b) Any such minutes shall be evidence of the proceedings recorded therein.
- 161. Subject to the provisions of the Act, the control of the Company shall be vested in the Board who shall be entitled to exercise all such powers and to do all such acts and things as the Company is authorized to exercise and do provided that the Board shall not exercise any power or do any act or thing which is directed or required, whether by the act or by any other statue or by the Memorandum of the Company or by these Articles or otherwise to be exercised or done by the Company in a General Meeting. Provided further that in exercising any such power or doing any such act or thing the Board shall be subject to the provisions in that behalf contained in the Act or any other Statue or in the Memorandum of the Company or in these Articles or any regulations not

inconsistent therewith and duly made thereunder including regulations made by the Company in General Meeting, but no regulation made by the Company in General Meeting, shall invalidate any prior act of the Board which could have been valid if that regulation had not been made.

162. Before recommending any dividend, the Board may from time to time set aside out of the profits of the Company such sums as they may think proper for depreciation or to Depreciation Fund or to an Insurance Fund or as a Reserve Fund or Sinking Fund or any Special Fund to meet contingencies or to repay debentures or debenture stock or for special dividends or for equalizing dividends or for repairing, improving, extending and maintaining any of the property of the Company and for such other purposes as the Board may in its absolute discretion, think conducive to the interest of the Company, and subject to Section 179 of the Companies Act, 2013 read with rules made thereunder, may from time to time invest the several sums to set aside or to a part thereof as required to be invested upon (other than shares of the Company) as it may think fit and from time to time may deal with and vary such investments and dispose off and apply and expand all or any part thereof for the benefit of the Company, in such manner and for such purposes as the Board in its absolute discretion, think conducive to the interest of the Company notwithstanding that the matter for which the Board apply or upon it expends the same or any part thereof, may be matters to or upon which the capital moneys of the Company might rightly be applied or expended, and may divide the Reserve Fund or division of Reserve Fund into such special funds as the Board may think fit with powers to transfer the whole or any portion of a Reserve Fund or division of Reserve Fund to another Reserve Fund or Reserve Fund and with full power to employ the assets constituting all or any of the above funds including Depreciation Fund in the business of the Company or in the purchase of repayment of debentures or debenture stock and without being bound to keep the same separate from the other assets and without being bound to pay interest on the same with power, however, to the Board at its discretion to pay or allow to the credit of such funds, interest at such rate as the Board may think proper not exceeding nine per cent per annum.

THE SEAL

- 163 (a) The Board shall provide a Common Seal for the purpose of the Company and shall have power from time to time to destroy the same and substitute a new Seal in lieu thereof, and the Board shall provide for the safe custody of the seal for the time being, and the Seal shall never be used except by the Authority of the Board or a previously authorised committee of the Board.
- (b) The Company shall also be at liberty to have on official seal in accordance with the Act for the use in any territory, district or place outside India.
- 164. The Seal of the Company shall not be affixed to any instrument except by the authority of a resolution of the Board or of a committee of the Board and except in the presence of any one director or the Managing Director, if any, or such other person as the Board/Committee may appoint for the purpose who shall sign every instrument to which the seal of the company is so affixed in his presence.

DIVIDENDS

- 165. The profits of the Company subject to any special rights relating thereto created or authorized to be created by these Articles and subject to the provisions of these Articles shall be devisable among the Members in proportion to the amount of Capital paid-up on the shares held by them respectively.
- 166. The Company in Annual General Meeting may declare dividends to be paid to Members according to their respective rights but no dividends shall exceed the amount recommended by the Board, but the Company in Annual General Meeting may declare smaller dividend.
- 167. No dividend shall be declared or paid otherwise than out of profits of the Financial Year arrived at after providing for depreciation in accordance with the provisions of the Act or out of the profits or the Company for any previous financial year or years arrived at after providing for depreciation in accordance with these provisions and remaining undistributed or out of both, provided that
- (a) If the Company has not provided for depreciation for any previous financial year, it shall before declaration or paying dividend for any financial year provide for such depreciation out of the profit of that financial year or out of the profits of any other previous financial year or years.
- (b) If the Company has incurred any loan in any previous financial year or years an amount which is equal to the

amount provided for depreciation for that year or those years whichever is less, shall be set off against the profits of the Company for the year which the dividend is proposed to be declared or paid or against the profits of the Company for any previous financial year or years arrived at in both cases after providing for depreciation in accordance with the provisions of the Act or against both.

- 168. The Board may from time to time pay to the Members such interim dividend as per their judgment of the financial position of the Company.
- 169. Where the capital is paid in advance of calls upon the footing that the same shall carry interest such capital shall not whilst carrying interest confer a right to participate in profits.
- 170. The Company shall pay dividends in proportion to the amount paid-up on each share where a large amount is paid-up on some shares than on others.
- 171. The Board may retain the dividends payable upon shares in respect of which any person is, under Articles 63, entitled to become a member or which any person under that Article is entitled to transfer, until such person shall become a Member in respect of such shares or shall duly transfer the same.
- 172. Any of the several persons who are registered as the joint holders of any share can give effectual receipts for all dividends or bonus and payments on account of dividends or bonus or other monies payable in respect of such share.
- 173. No member shall be entitled to receive payment of any interest or dividend in respect of his shares whilst any money may be due or owing from him to the Company in respect of such share or shares or otherwise, howsoever either alone or jointly with any other person or persons and the Board may deduct from the interest or dividend payable to any Member all sums of money so due from him to the Company.
- 174. A transfer of shares shall not pass the right to any dividend declared thereon before the registration of the transfer.
- 175. Unless otherwise directed, any dividend may be paid by cheque or warrant or by a pay slip or receipt having the force of cheque or warrant sent through the post to the registered address of the member or person entitled to in case of joint- holders to the one of them first named in the Register of Members in respect of the joint holding. Every such cheque or warrant shall be made payable to the order of the person to whom it is sent. The Company shall not be liable or responsible for any cheque or warrant or pay slip or receipt lost in transmission, or for any dividend lost to the Member or person entitled thereto by the forged endorsement of any cheque or warrant or the forged signature of any pay slip or receipt or the fraudulent recovery of the dividend by any other means.
- 176. No unpaid dividend shall bear interest as against the Company. No unclaimed dividend shall be forfeited by the Board before the claim becomes barred and the Company shall comply with all the provisions of the Act in respect of unclaimed or unpaid dividend.
- 177. Any Annual General Meeting declaring a dividend may on the recommendation of the Board make a call to the Members as such meeting fixes, so that the call on each Member shall not exceed the dividend payable to him, and so that the call be made payable at the same time as the dividend and the dividend may if so arranged between the Company and the Members, be set off against the call.
- 178. (a) The Board may resolve that any moneys, investments or other assets forming part of the undivided profits of the Company standing to the credit of the Reserve Fund or any Capital Redemption Reserve Account or in the hands of the Company and available for dividend (or representing premium received on the issue of shares and standing to the credit of the Share Premium Account) be capitalized and distributed amongst such of the shareholders as would be entitled to receive the same distributed by way of dividend and in the same proportions on the footing that they become entitled thereto as Capital Fund and that all or any part of such capitalized fund be applied on behalf of such shareholders in paying up in full, either at par or such premium as the resolution may provide, any un-issued shares or debentures or debenture-stock of the Company which shall be distributed accordingly in or towards payment of the uncalled liability on any issued shares or debentures or debenture-stock and that such distribution or payment shall be accepted by such shareholders in full satisfaction of their interest in the said capitalized sum PROVIDED THAT a share premium account and a Capital Redemption Reserve Account may, for the purpose of this Article, only be applied in the paying up of un-issued

shares to be issued to members as fully paid bonus shares.

- (b) A General Meeting may resolve that any surplus monies arising form the realisation of any capital assets of the Company or any investments representing the same, or any other undistributed profits of the Company is not subject to share for income tax to be distributed among the Members on the footing that they receive the same as capital.
- (c) For the purpose of giving effect to any resolution under the preceding paragraphs of these Articles, the Board may settle any difficulty which may arise in regard to the distribution as it thinks expedient and in particular may issue fractional certificate and may fix the value for distribution of any specific assets and may determine that such cash payment shall be made to any members upon the footing of the value so fixed or that fractions of less value than ₹ 10/- may be disregarded in order to adjust the rights of all parties and may vest any such cash or specific assets in trustees upon such trusts for the persons entitled to the dividend or capitalized fund as may seem expedient to the Board. Where requisite, a proper contract shall be delivered to the Registrar for registration in accordance with the Act, and the Board may appoint any person to sign such contract on behalf of the person entitled to the dividends or capitalized fund, and such appointment shall be effective.

ACCOUNTS

179. The Board shall from time to time determine whether and to what extent and at what times and places and under what conditions or regulations the accounts and books of the Company or any of them shall be open to the inspection of the Members not being Directors, and no Members (not being a Director) shall have any right of inspection to any account or book or document of the Company except conferred by law or authorized by the Board.

WINDING-UP

- 180. (a) If the Company shall be wound up, and the assets available for distribution among the Members are insufficient to repay the whole of the paid-up capital, such assets shall be distributed so that as nearly as may be the losses shall be borne by the Members in proportion to the capital paid-up or which ought to have been paid-up at the commencement of the winding up on the shares held by them respectively. And if in winding up, the assets available for distribution among the Members shall be more than sufficient to repay the whole of the capital paid-up at the time of winding up, the excess shall be distributed amongst the Members in proportion to the capital paid up at the commencement of the winding up or which ought to have been paid up on the shares held by them respectively. But this clause is to be without prejudice to the rights of the holders of shares issued upon special terms and conditions.
- (b) The liquidator or any winding-up (whether voluntary, under supervision or compulsory) may, with the sanction of a Special Resolution but subject to the rights attached to any preference share capital, divide among the contributors, any part of the assets of the Company and may, with the sanction, vest any part of the aspects of the Company in trustees upon such trusts for the benefits of the contributories as the Liquidator with the like sanction, shall think lit.

INDEMNITY AND RESPONSIBILITY

181. Subject to Section 197 read with rules made thereunder, every Officer including the Auditor or agent for the time being of the Company shall be indemnified out of the assets of the Company against liability incurred by him in defending the proceedings, whether civil or criminal in which judgment is given in his favour or in which he is acquitted or in connection with any application under Section 463 of the Companies Act, 2013 read with rules made thereunder in which relief is granted to him by the court.

SECTION X: OTHER INFORMATION

MATERIAL CONTRACTS AND DOCUMENTS FOR INSPECTION

The following contracts (not being contracts entered into in the ordinary course of business carried on by our Company or contracts entered into more than two (2) years before the date of filing of the Draft Red Herring Prospectus) which are or may be deemed material have been entered or are to be entered into by our Company. These contracts, copies of which will be attached to the copy of the Red Herring Prospectus will be delivered to the RoC for registration and also the documents for inspection referred to hereunder, may be inspected at the Registered Office of our Company located at Door No. 8-256, Tata Nagar, Balabhadrapuram – 533 343, Andhra Pradesh, India, from 10.00 a.m. to 5.00 p.m. on all Working Days (Monday to Friday) from the date of this Red Herring Prospectus until the Bid / Issue Closing Date:

A. Material Contracts to the Issue

- 1. Issue Agreement dated March 15, 2018 entered amongst our Company, the Selling Shareholders and the BRLM.
- 2. Registrar Agreement dated February 23, 2018 entered amongst our Company, the Selling Shareholders and the Registrar to the Issue.
- 3. Tripartite Agreement dated September 21, 2015 amongst CDSL, our Company and the Registrar to the Issue.
- 4. Tripartite Agreement dated October 19, 2012 amongst NSDL, our Company and the Registrar to the Issue.
- 5. Escrow Agreement dated May 20, 2019 amongst our Company, the Selling Shareholders, the BRLM, the Escrow Collection Bank(s), Sponsor Bank, Refund Bank(s) and the Registrar to the Issue.
- 6. Share Escrow Agreement dated May 20, 2019 amongst our Company, the Selling Shareholders, the BRLM and the Share Escrow Agent.
- 7. Syndicate Agreement dated May 30, 2019 amongst our Company, the Selling Shareholders, the BRLM, and the Syndicate Members.
- 8. Underwriting Agreement dated [•] amongst our Company, the Selling Shareholders, the Underwriters and the Registrar to the Issue.
- 9. Monitoring Agency Agreement dated May 4, 2019 between our Company and HDFC Bank Limited.

B. Material Documents

- 1. Certified true copies of the Memorandum and Articles of Association of our Company, as amended from time to time.
- 2. Certificates of Incorporation dated January 2, 2007.
- 3. Fresh certificate of incorporation dated December 19, 2008 consequent upon change of name on conversion to public limited company.
- 4. Certificate of incorporation dated September 21, 2015 pursuant to change of name from "K.P.R. Fertilizers Limited" to "K.P.R. Agrochem Limited".
- 5. Resolution of the Board dated November 10, 2017and EGM resolution dated January 20, 2018 authorizing the Issue.
- 6. Resolution of the Board of Director of our Company dated March 23, 2018, approving the Draft Red Herring Prospectus.

- 7. Resolution of the Board of Director of our Company dated June 11, 2019, approving this Red Herring Prospectus.
- 8. Resolution of the shareholders dated September 29, 2017 for re-appointment of Papa Reddy Kovvuri as the Chairman and Whole-time Director, Venkata Mukunda Reddy Karri as Managing Director and Rajasekhar Reddy Kovvuri as the whole-time Director of our Company.
- 9. Letters from Selling Shareholders approving the Offer for Sale:

| Sr. No. | Name of Selling Shareholder | Authorisation letter dated | Number of shares tendered for OFS |
|------------|----------------------------------|----------------------------|--------------------------------------|
| 1 | Vanaja Tetala | January 18, 2018 | Upto 1,234,500 |
| 2 | Naveen Reddy Tetala | January 18, 2018 | Upto 1,183,500 |
| 3 | Venkata Dhana Reddy Karri | January 18, 2018 | Upto 763,000 |
| 4 | Venkata Dhanasekhar Reddy Karri | January 18, 2018 | Upto 763,000 |
| 5 | Mahalakshmi Kovvuri | January 18, 2018 | Upto 577,000 |
| 6 | Sridevi Kovvuri | January 18, 2018 | Upto 635,000 |
| 7 | Basivi Reddy Gudimetla | January 18, 2018 | Upto 1,154,000 |
| 8 | Vijaya Bhaskara Reddy Gudimetla | January 18, 2018 | Upto 1,132,500 |
| 9 | Sudhakar Reddy Karri | January 18, 2018 | Upto 705,000 |
| 10 | Adi Reddy Karri | January 18, 2018 | Upto 705,000 |
| 11 | Bhaskara Raghu Rama ReddyKovvuri | January 18, 2018 | Upto 647,000 |
| 12 | Venkata Lakshmi Sathi | January 18, 2018 | Upto 427,500 |
| 13 | Rama Reddy Sathi | January 18, 2018 | Upto 363,500 |
| 14 | Vijaya Reddy Kovvuri | January 18, 2018 | Upto 1,709,500 |

- 10. Examination reports of our Statutory Auditor dated March 20, 2019 regarding the restated standalone and consolidated financial information of our Company for Fiscal ended 2014, 2015, 2016, 2017 and 2018 and for nine months period ended December 31, 2018, included in this Red Herring Prospectus.
- 11. Statement of Tax Benefits dated April 9, 2019 issued by our Statutory Auditor included in this Red Herring Prospectus.
- 12. Consents of Auditors, Directors, Bankers to our Company, Selling Shareholders, BRLM, Syndicate Members, Legal Counsel to the Issue, Escrow Collection Bank, Refund Bank(s), Share Escrow Agent, Chief Financial Officer, Company Secretary and Compliance Officer, Monitoring Agency and Registrar to the Issue, as referred to in their specific capacities.
- 13. Consent from ICRA dated March 28, 2019 to include their name in relation to their report titled "Indian Fertiliser and Agri-Inputs Sector: March 2019" in the form and context in which it appears in this Red Herring Prospectus.
- 14. No objection certificate dated January 17, 2018 issued by Andhra Bank for the Issue of our Company and prepayment and repayment of term loans availed by our Company from Andhra Bank.
- 15. Certificate dated April 9, 2019 issued by our Statutory Auditors regarding sources and deployment of funds.
- 16. Audited standalone and consolidated financial statement of our Company for the nine months period ended December 31, 2018.
- 17. Annual reports of our Company for the Fiscal ended March 31, 2014, 2015, 2016, 2017 and 2018.
- 18. Memorandum of Understanding dated April 10, 2007 between our Company and M/s. Mega Chemicals and Fertilisers, represented by its managing partner Rajasekhar Reddy Kovvuri.
- 19. Trademark License Agreement dated September 24, 2015, between our Company and KPRFoundation assigning the corporate logo of our Company.

- 20. Certificate dated April 9, 2019 issued by M/s. MM REDDY & Co., Chartered Accountants, certifying that the borrowings of our Company proposed to be repaid from the Net Proceeds have been utilized for the purposes for which they were availed.
- 21. In-principle listing approvals dated April 25, 2018 and May 4, 2018 from BSE and NSE respectively.
- 22. Due diligence Certificate dated March 23, 2018 addressed to SEBI from the BRLM.
- 23. SEBI observation letter number SRO/OW/P/2018/00019232/1 dated July 10, 2018.

Any of the contracts or documents mentioned in this Red Herring Prospectus may be amended or modified at any time if so required in the interest of our Company or if required by the other parties, without reference to the shareholders subject to compliance of the provisions contained in the Companies Act and other relevant statutes.

We, hereby certify and declare that, all the relevant provisions of the Companies Act and the rules, regulations and guidelines issued by the Government of India or the rules, regulations and guidelines issued by the Securities and Exchange Board of India established under Section 3 of the Securities and Exchange Board of India Act, 1992 as the case may be, have been complied with and no statement made in this Red Herring Prospectus is contrary to the provisions of the Companies Act, the Securities Contracts (Regulation) Act, 1956, the Securities and Exchange Board of India Act, 1992, each as amended or rules made there under or guidelines and regulations issued, as the case may be. We further certify that all the disclosures and statements made in this Red Herring Prospectus are true and correct.

| Signed | bv | the | Directors | of | our | Company |
|--------|----|-----|-----------|----|-----|---------|
| | | | | | | |

| Papa Reddy Kovvuri | Venkateswara Rao Gannamani | | | | |
|--|--|--|--|--|--|
| Chairman and Whole time Director | Non-Executive and Independent Director | | | | |
| | | | | | |
| Venkata Mukunda Reddy Karri | Madhavi Vakala | | | | |
| Managing Director | Non-Executive and Independent Director | | | | |
| | | | | | |
| Rajasekhar Reddy Kovvuri | Ranga Rao Gadde | | | | |
| Whole time Director and Executive Director | Non-Executive and Independent Director | | | | |

Signed by the Chief Operating Officer cum Chief Financial Officer of our Company

Kishan Gopal Tivari

Date: June 11, 2019

I, Bhaskara Raghu Rama Reddy Kovvuri, son of Veera Venkata Satyanarayana Reddy Kovvuri hereby confirm that all statements made and undertakings provided by me in this Red Herring Prospectus about and in relation to myself and the Equity Shares being offered by me in the Offer for Sale, are true and correct.

Signed by Bhaskara Raghu Rama Reddy Kovvuri

Date: June 11, 2019

I, Adi Reddy Karri, son of Sura Reddy Karri hereby confirm that all statements made and undertakings provided by me in this Red Herring Prospectus about and in relation to myself and the Equity Shares being offered by me in the Offer for Sale, are true and correct.

Signed by Adi Reddy Karri

Date: June 11, 2019

I, Venkata Lakshmi Sathi, wife of Rama Reddy Sathi hereby confirm that all statements made and undertakings provided by me in this Red Herring Prospectus about and in relation to myself and the Equity Shares being offered by me in the Offer for Sale, are true and correct.

Signed by Venkata Lakshmi Sathi

Date: June 11, 2019

I, Vanaja Tetala, wife of Naveen Reddy Tetala hereby confirm that all statements made and undertakings provided by me in this Red Herring Prospectus about and in relation to myself and the Equity Shares being offered by me in the Offer for Sale, are true and correct.

Signed by Vanaja Tetala

Date: June 11, 2019

I, Naveen Reddy Tetala, son of Subbarama Reddy Tetala hereby confirm that all statements made and undertakings provided by me in this Red Herring Prospectus about and in relation to myself and the Equity Shares being offered by me in the Offer for Sale, are true and correct.

Signed by Naveen Reddy Tetala

Date: June 11, 2019

I, Venkata Dhana Reddy Karri, son of Sura Reddy Karri hereby confirm that all statements made and undertakings provided by me in this Red Herring Prospectus about and in relation to myself and the Equity Shares being offered by me in the Offer for Sale, are true and correct.

Signed by Venkata Dhana Reddy Karri

Date: June 11, 2019

I, Venkata Dhanasekhar Reddy Karri, son of Satyanarayana Reddy Karri hereby confirm that all statements made and undertakings provided by me in this Red Herring Prospectus about and in relation to myself and the Equity Shares being offered by me in the Offer for Sale, are true and correct.

Signed by Venkata Dhanasekhar Reddy Karri

Date: June 11, 2019

I, Rama Reddy Sathi, son of Nari Reddy Sathi hereby confirm that all statements made and undertakings provided by me in this Red Herring Prospectus about and in relation to myself and the Equity Shares being offered by me in the Offer for Sale, are true and correct.

Signed by Rama Reddy Sathi

Date: June 11, 2019

I, Sridevi Kovvuri, wife of Bhaskara Raghurama Reddy Kovvuri hereby confirm that all statements made and undertakings provided by me in this Red Herring Prospectus about and in relation to myself and the Equity Shares being offered by me in the Offer for Sale, are true and correct.

Signed by Sridevi Kovvuri

Date: June 11, 2019

I, Basivi Reddy Gudimetla, son of Nagi Reddy Gudimetla hereby confirm that all statements made and undertakings provided by me in this Red Herring Prospectus about and in relation to myself and the Equity Shares being offered by me in the Offer for Sale, are true and correct.

Signed by Basivi Reddy Gudimetla

Date: June 11, 2019

I, Mahalakshmi Kovvuri, wife of Veera Venkata Satyanarayana Reddy Kovvuri hereby confirm that all statements made and undertakings provided by me in this Red Herring Prospectus about and in relation to myself and the Equity Shares being offered by me in the Offer for Sale, are true and correct.

Signed by Mahalakshmi Kovvuri

Date: June 11, 2019

I, Vijaya Bhaskara Reddy Gudimetla, son of Nagi Reddy Gudimetla hereby confirm that all statements made and undertakings provided by me in this Red Herring Prospectus about and in relation to myself and the Equity Shares being offered by me in the Offer for Sale, are true and correct.

Signed by Vijaya Bhaskara Reddy Gudimetla

Date: June 11, 2019

I, Sudhakar Reddy Karri, son of Satyanarayana Reddy Karri hereby confirm that all statements made and undertakings provided by me in this Red Herring Prospectus about and in relation to myself and the Equity Shares being offered by me in the Offer for Sale, are true and correct.

Signed by Sudhakar Reddy Karri

Date: June 11, 2019

I, Vijaya Reddy Kovvuri, wife of Venkata Anish Reddy Dorigillu, hereby confirm that all statements made and undertakings provided by me in this Red Herring Prospectus about and in relation to myself and the Equity Shares being offered by me in the Offer for Sale, are true and correct.

Signed by Vijaya Reddy Kovvuri

Date: June 11, 2019